

# ESSENTIAL OILS SMALL-SCALE PRODUCTION

Essential oils are steam volatile oils distilled from plant materials and represent the typical flavour and aroma of a particular plant. They are found in flowers, leaves, roots, seeds and barks and find use principally in perfumery and flavourings. The essential oil content of plant material is low, typically 1 to 3% of the plant weight. They are thus low-volume, very high value products. This makes them attractive crops for remote smallholders where high transport costs prevent the transport of lower value cash crops.

Essential oils contain a complex mix of components and it is this mix that gives the "note" that experts recognise. Table 1 shows the important constituents of some common essential oils.

Name	Part of plant used	<i>Botanical Name</i>	Important Constituents	Uses
Lemongrass and Citronella	Leaf	Cymbopogon spp	Citral Citronella Terpenes	Perfumery Disinfectant
Eucalyptus	Leaf	Eucalyptus globulus Eucalyptus citriodora Eucalyptus dives	Cineale Citronella Terpenes	
Cinnamon leaf	Leaf	Cinnamomum zeylanicum	Eugenol	Used to make artificial vanilla
Clove	Bud	Eugenia caryophyllus	Eugenol	Dentistry Flavouring
Turpentine		Pinus spp	Terpenes	Paints
Lavender	Flower	Lavendula intermedia	Linalol	Perfumery
Sandalwood	Wood	Santalum album	Sanatols	Perfumery
Nutmeg	Nut	Myristica fragrans	Myristicin	
Almond	Nut	Prunis communis	Benzaldehyde	
Coriander	Seed	Coriandrum sativum	Linalol Terpenes	

Table 1 - Essential oils

Practical Action, The Schumacher Centre for Technology and Development, Bourton on Dunsmore, Rugby, Warwickshire, CV23 9QZ, UK T +44 (0)1926 634400 | F +44 (0)1926 634401 | E infoserv@practicalaction.org.uk | W www.practicalaction.org The quality of the oil obtained from a particular species will be influenced by where it is grown and how it has been processed. New producers are likely to meet with resistance from buyers as this is a very conservative market depending to a great extent on trust regarding supply and quality. Producers and buyers also closely guard information and "secrets". Once established trading relationships are made, however, reliable markets can be gained.

Essential oils can be divided into two broad categories:

- Large volume oils which are usually distilled from leafy material such as lemon grass, citronella and cinnamon leaves. Lemon, lime and orange oils are also produced in very large amounts.
- Small volume oils which are usually distilled from fruits, seed, buds and, to a lesser extent, flowers, e.g. cloves, nutmeg, coriander, vetiver and flower oils.

## Harvesting

Correct harvesting is very important. The essential oil content varies considerably during the development of the plant and even the time of day. If the plant is harvested at the wrong time, the oil yield or its quality can be severely reduced.

Essential oils are usually contained in oil glands, or veins that are fragile. Poor handling will break these structures and release the oils resulting in losses. This is the reason a strong smell is given off when these plants are handled. Some examples of harvesting of common oils are:

- Citronella and lemongrass. The first harvest can take place 6-9 months after planting. Then the grass can then be harvested up to four times a year. If harvested too often, the productivity of the plant will be reduced and the plant may even die. If the plant is allowed to grow too large, the oil yield is reduced. For lemongrass it should be 1.2m high with 4-5 leaves. The grass should be harvested early in the morning as long as it is not raining. Harvesting can be done with machetes or simple knives.
- Cinnamon bark is harvested during the wet season since the rains facilitate the peeling of the bark. Harvesting involves the removal of bark from stems measuring 1.2-5 cm in diameter. This takes place early in the morning.
- Spices should be harvested correctly and at the correct stage of maturity. The main obstacle to correct harvesting is the crop being picked immature. This is usually due to fear of theft or the farmer requiring money urgently.
- **Flowers** such as ylang-ylang, should be picked very carefully and processed as soon as possible.

The preparation of the material for distillation varies. Some materials, and in particular flowers, should be distilled as quickly as possible. Many herbs are left to wilt, or are dried before distillation while barks, seeds and roots can be dried and stored for several months prior to distillation. Information on small scale drying systems can be found in the Practical Action Technical Briefs on drying.

As oil is lost during drying care needs to be taken and low temperatures used. Allowing leaves to dry in the shade or partial shade will result in less loss than direct sun drying. It is vital that the material is dried to a moisture content that is low enough to prevent the growth of moulds and typical moisture levels are shown in Table 2. The dried product should be stored in a cool place and protected from any pick-up of moisture.


Spice	Maximum final moisture content % (wet basis)	
Масе	6.0	
Nutmeg, cloves	8.0	
Turmeric, coriander	9.0	
Cinnamon	11.0	
Pepper, pimento, chillies, ginger	12.0	
Cardamom	13.0	

Table 2: moisture contents for various spices

#### Distillation

This section examines the three common methods of distilling essential oils first examining the stills used and then condensers and oil separation methods.

• Water distillation is the simplest and cheapest distillation method. Two stills are shown in Figure 1 below.



This small still has a combined condenser on the top of it, shown in section. Cold water is put into the open pan and condensation collects in the dome.

The plant material is totally immersed in water and boiled. The steam and oil vapour is condensed and the oil is separated from the water using the system described below. The stills used are simple and find wide use amongst smallholder farmers, They are often heated over an open fire, which if not carefully controlled, may result in local overheating and

Hose to carry vapour to the condenser (not connected)

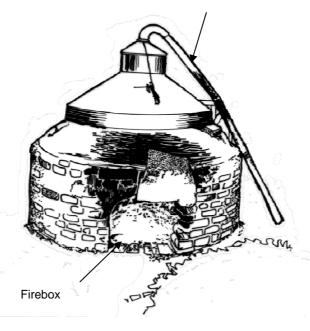


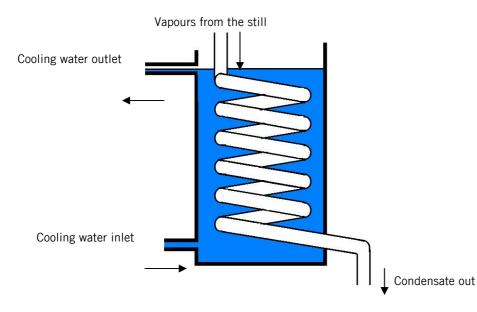
Figure 1: Simple water stills

Vapour to

burning of the charge. The quality of the oils produced in such traditional stills can be improved if they are heated by steam generated in a separate boiler. This, however, requires more expenditure in capital equipment. Water distillation remains the recommended method for barks, such as cinnamon and sandlewood, and certain flowers.

Baffle Water-steam distillation is an improvement condenser of simple water distillation. The charge Still head of plant material is supported on a mesh clamps or grill above boiling water as shown in Figure 2. The water is boiled, either over a fire or by steam from a boiler using a steam coil or jacket. This system greatly reduces local overheating and burning of the charge. It is important that the charge is packed evenly and not too tightly into the still. Over-packing will result in back-pressure Plant and the steam finding channels through the material charge leaving zones that have not been extracted. Support grid Water Drain valve Steam distillation is the most advanced Heat method and depends on live steam being supplied from an external boiler. The charge is again supported on a mesh above the base of the still and above a steam coil as shown in Figure 3. The principle advantage of this method is that "dry steam" is used which results in reduced distillation times and hence greater outputs. All still bodies should be insulated to reduce heat losses and fuel consumption. In some cases they are mounted on frames that allow them to be inverted in order to rapidly remove the hot charge Open steam after distillation. This reduces "turn round times" ring and increases daily outputs. delivering dry steam  $\neg \otimes$ Modern still bodies are usually made from stainless steel while traditional systems use mild steel. For the reasons described below, in many cases, the use of expensive stainless steel is not necessary. Condensers Steam containing the essential oil vapour leaves the still via a head, known as a gooseneck, and passes to a condenser as shown in Figure 4. Simple condensers consist of a metal coil in a tank of flowing cold water. Ideally the coil of the condenser should be constructed from an inert material such as stainless steel in order to prevent the oil chemically reacting with mild steel. In many traditional stills the gooseneck and condenser coil were constructed from copper or brass that had been internally tinned to provide a reasonably inert surface. It is very important that the condensed steam (water) leaving the condenser is thoroughly cooled. If it is still warm there will

be a loss of essential oil.



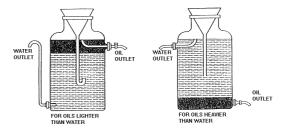


#### **Oil separation**

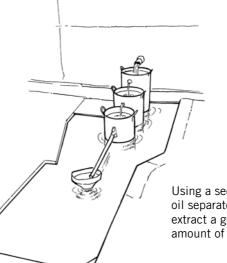
The final step in the distillation of essential oils is the separation from the water flowing from the condenser using a special flask called a Florentine. This is a very important stage as small quantities of oils of very high value are being handled and maximum efficiency is the key to profitability.

Most essential oils are lighter than water and float to the surface of the Florentine. Some oils, however, are denser than water and sink to the bottom. For this reason two types of Florentine are used as shown in Figure 5. It is common practice to link several Florentines together. Most of the oil will separate in the first flask but some will pass over with the water to the second, third etc. separates the oil from the water. This is usually done by letting the mixture settle in a large container made of glass. If the oil is heavier than water, the oil is collected from the bottom of the container, and if lighter from the top.

If the water is cloudy after separation, it should be returned to the distillation unit and redistilled. This is called 'cohabitation'.







Using a sequence of oil separators will extract a greater amount of oil.

At the end of the distillation the oil and water in the Florentines is placed in a large laboratory separating funnel (Figure 6) and allowed stand for several hours after which the water can be run off. At is stage a small plug of cotton wool is often placed in the outlet of the funnel. As the oil runs through the plug any final traces of water are removed.

The oil should be stored in brown glass bottles or drums, tightly closed and with the minimum possible headspace as oxygen in the air reacts with many oils.

### References and further reading

*Minor Oil Crops FAO Agricultural Services Bulletin 94*, B. Axtell, FAO,1992 *Essential oil distillation* Food chain No 24, ITDG, 1999 *Quality Control of Essential Oils: Series on Aromatic Plants of Sri Lanka Booklet No 4*, Ceylon Institute of Scientific & Industrial Research (CISIR), 1981

# Useful addresses

CISIR is now called the Industrial Technology Institute (ITI)

ITI 363 Bauddhaloka Mawatha Colombia 7 Tel: +94 (1)698 624 /697 994 Fax: +94 (1) 698 624/697 E-mail: <u>info@iti.lk</u> Website: <u>http://www.iti.il</u>

#### **Equipment suppliers**

Please note this is a selective list of suppliers and does not imply endorsement by Practical Action.

Hauber Macanuda Rua Araranguá, 41-Bairro América - 89204-310 Joinville-SC-Brasil Tel: (47) 423-0232 Fax: (47) 422-6706 Website: www.macanuda.com.br E-Mail: macanuda@macanuda.com.br / macanuda@tutopia.com.br Manufacture a large range of small-scale equipment including: distillation equipment with capacities from 30 litres to 900 litres, refractometers, fruit pulping equipment etc.

Newhouse Manufacturing Co., Inc. 1048 North Sixth Street Redmond, OR 97756 USA Tel: +1 541 548 1055, E-mail: <u>info@newhouse-mfg.com</u> Producers of the Newhouse Mini-still.

Texarome Inc P.O. Box 159 1.5 miles East Hwy. 337 Leakey, Texas 78873, USA Tel: + 1 830 232-6079 or toll free (800) 544-1363 Fax: +1 830 232-5716 E-mail: <u>texarome@hctc.net</u> Producers of essential oil stills and essential oils

ohn Dore & Co. Ltd 282 Chessington Road, Ewell Epsom, Surrey, KT19 9XG United Kingdom Tel: + 44 (0)20 83931629 Fax: + 44 (0)20 87867627 Website: http://www.johndore.co.uk

John Dore & Co. Ltd supplies copper and stainless steel fabrications comprising: distillation plant for potable alcohol, essential oil stills, water stills, caramel pans, tanks and heat exchangers.

Sté de Fabrication Alambics Armagnacais et Charentais (SOFAC) Z.I. Route de Nérac 32100 Condom France Tel: + 33 5 62 28 00 13 Fax: + 33 5 62 28 36 51 Manufacture distillation still for essential oils and alcohol.

Chemac Equipments PVT Ltd. M.J.D'Souza Compound, Saphed Pool, Saki Naka, Mumbai - 400 072 India Tel: +91 (0)22 2851 0777 / 859 2352. Fax: +91 (0)22 2851 6986 Website: <u>http://www.chemacequipments.com/</u> Steam Distillation Units with a throughput of 50 litres up to 20 000.

Alvan Blanch Chelworth Malmesbury Wiltshire SN16 9SG United Kingdom Tel: +44 (0) 666 577333 Fax: +44 (0) 666 577339 E-mail: <u>info@alvanblanch.co.uk</u> Website: <u>http://www.alvanblanch.co.uk</u> Essential Oil Distillation Plant used to extract oil from a variety of crops, herbs and spices using the method of distillation. Capacity: 130-420 kg/hour.

Practical Action The Schumacher Centre for Technology and Development Bourton-on-Dunsmore Rugby, Warwickshire, CV23 9QZ United Kingdom Tel: +44 (0)1926 634400 Fax: +44 (0)1926 634401 E-mail: <u>inforserv@practicalaction.org.uk</u> Website: <u>http://practicalaction.org/practicalanswers/</u>

Practical Action is a development charity with a difference. We know the simplest ideas can have the most profound, life-changing effect on poor people across the world. For over 40 years, we have been working closely with some of the world's poorest people - using simple technology to fight poverty and transform their lives for the better. We currently work in 15 countries in Africa, South Asia and Latin America.