Printed: 24-Feb-2009;11:34:05 HTML Page:

JMS Job Number: 08-30758-1 File: [08ZDV15801]SUBMISSION-HEADER Created: N/A Client: IBM CORPORATION User: CARIASB

* IMPORTANT: Please note the information in the submission header MUST match the information * on the cover page of your filing. The SEC accepts or suspends filings based upon the * information in the submission header. Please carefully check all tags and values, * as well as the content of your ${\tt EDGAR}$ proof. REGISTRANT TRANSMISSION AUTHORIZATION [] I have reviewed the submission header and find it to be correct. [] I have reviewed the submission file and find it to be correct and complete.
[] I have reviewed the electronic HTML proof and find all content including graphics and links to be correct. [] I authorize Merrill Corporation to transmit this filing to the SEC.
[] I have reviewed the Series & Class (Contracts) Identifiers and find them to be correct and complete (if applicable). [] I have reviewed the document descriptions (on the page following the Submission Header in the PDF proof) and find it to be correct and complete. Printed Name: Date: Time: Signature: _ ********************************

- <SUBMISSION>
- <TYPE> 10-K
- <LIVE>
- <DOCUMENT-COUNT> 20 (14 Edgar Docs, 6 Graphic Docs)
- <CIK> 0000051143
- <CCC> XXXXXXXXX
- </FILER>
- <ACCELERATED-STATUS> Large Accelerated Filer
- <SMALL-REPORTING-CO> No
- <SROS> NYSE
- <PERIOD> 12/31/2008
- <SHELL-COMPANY> No
- <VOLUNTARY-FILER> No
- <WKSI> Yes
- <SUBMISSION-CONTACT>
- <NAME> EDGAR Advantage Service Team
- <PHONE> (800) 688 1933
- </SUBMISSION-CONTACT>
- <SROS> CHX

 JMS Job Number:
 08-30758-1
 Printed:
 24-Feb-2009;11:34:05
 (v.214)
 HTML Page:

 File:
 [08ZDV15801]DOCUMENT-BEGIN
 Created:
 N/A
 N/A
 Doc # 1

 User:
 CARIASB
 EFW:
 2189817
 Client:
 IBM CORPORATION
 Doc # 1

<DOCUMENT> <TYPE> 10-K <DESCRIPTION> 10-K <FILENAME> a2189817z10-k.htm <TEXT> JMS Job Number: 08-30758-1 File: DISK114:[08ZDV1.08ZDV15801]BA15801A.;9 User: SRIOSA EFW: 2189817 HTML Page: 1 Folio: blank Printed: 24-Feb-2009;11:34:05 Created: 20-FEB-2009;01:49 Client: IBM CORPORATION (v.214) Chksum: 325451

QuickLinks-- Click here to rapidly navigate through this document

UNITED STATES SECURITIES AND EXCHANGE COMMISSION WASHINGTON, D.C. 20549

FORM 10-K

ANNUAL REPORT

pursuant to Section 13 or 15 (d) of the **Securities Exchange Act of 1934** FOR THE YEAR ENDED DECEMBER 31, 2008

1-2360

(Commission file number)

INTERNATIONAL BUSINESS MACHINES CORPORATION

(Exact name of registrant as specified in its charter)

NEW YORK (State of Incorporation) 13-0871985

Doc # 1

(IRS Employer Identification Number)

ARMONK, NEW YORK

10504 (Zip Code)

(Address of principal executive offices)

914-499-1900 (Registrant's telephone number)

Securities registered pursuant to Section 12(b) of the Act:

Title of each class	Voting shares outstanding at February 10, 2009	Name of each exchange on which registered
Capital stock, par value \$.20 per share	1,341,677,786	New York Stock Exchange Chicago Stock Exchange
4.00% Notes due 2011 4.95% Notes due 2011 6.625% Notes due 2014 7.50% Debentures due 2013 8.375% Debentures due 2019 7.00% Debentures due 2025 6.22% Debentures due 2027 6.50% Debentures due 2028 7.00% Debentures due 2028		New York Stock Exchange New York Stock Exchange
7.00% Debentures due 2045 7.125% Debentures due 2096		New York Stock Exchange New York Stock Exchange
Indicate by check mark if the registrant is a well Yes ⊠ No □ Indicate by check mark if the registrant is not rely Yes □ No ⊠ Indicate by check mark whether the registrant (equired to file reports pursuant to	Section 13 or Section 15(d) of the Act.
Securities Exchange Act of 1934 during the preceding to file such reports), and (2) has been subject to such		
Indicate by check mark if disclosure of delinquand will not be contained, to the best of registrant's kreference in Part III of this Form 10-K or any amend	knowledge, in definitive proxy or	
Indicate by check mark whether the registrant i smaller reporting company. See definition of "accele Rule 12b-2 of the Exchange Act.		
Large accelerated filer ⊠ Accelerated Smaller reporting company □		elerated filer ck if a smaller reporting company)

JMS Job Number: 08-30758-1	Printed: 24-Feb-2009;11:34:05	(v.214)	HTML Page: 1.1
File: DISK114:[08ZDV1.08ZDV15801]BA15801A.;9	Created: 20-FEB-2009;01:49	Chksum: 325451	Folio: blank
User: SRIOSA EFW: 2189817	Client: IBM CORPORATION		Doc # 1
Yes ☐ No 🖂			

The aggregate market value of the voting stock held by non-affiliates of the registrant as of the last business day of the registrant's most recently completed second fiscal quarter was \$160.6 billion.

Documents incorporated by reference:

Portions of IBM's Annual Report to Stockholders for the year ended December 31, 2008 into Parts I, II and IV of Form 10-K.

Portions of IBM's definitive Proxy Statement to be filed with the Securities and Exchange Commission and delivered to stockholders in connection with the Annual Meeting of Stockholders to be held April 28, 2009 are incorporated by reference into Part III of Form 10-K.

JMS Job Number: 08-30758-1 Printed: 24-Feb-2009;11:34:05 File: DISK114:[08ZDV1.08ZDV15801]DE15801A.;42 Created: 24-FEB-2009:08:49 User: MTITUSS EFW: 2189817 Client: IBM CORPORATION

Chksum: 430670

HTML Page: 2 Folio: 1

PART I

Item 1. Business:

International Business Machines Corporation (IBM or the company) was incorporated in the State of New York on June 16, 1911, as the Computing-Tabulating-Recording Co. (C-T-R), a consolidation of the Computing Scale Co. of America, the Tabulating Machine Co. and The International Time Recording Co. of New York. Since that time, IBM has focused on the intersection of business insight and technological invention, and its operations and aims have been international in nature. This was signaled over 80 years ago, in 1924, when C-T-R changed its name to International Business Machines Corporation. And it continues today: The company creates business value for clients and solves business problems through integrated solutions that leverage information technology and deep knowledge of business processes. IBM solutions typically create value by reducing a client's operational costs or by enabling new capabilities that generate revenue. These solutions draw from an industry leading portfolio of consulting, delivery and implementation services, enterprise software, systems and financing.

STRATEGY

In IBM's view, today's networked economy has created a global business landscape and a mandate for business change. It also opens the opportunity to upgrade the efficiency and effectiveness of the global infrastructure through embedded information technology—what IBM calls a "smarter planet." Smart airports, smart highways, smart supply chains are all possible. IBM is working with clients and governments around the world to explore these opportunities and implement new ideas.

Integrated global economies have opened markets of new opportunity and new sources of skills. The Internet has enabled communication and collaboration across the world and brought with it a new computing model premised on continuous global connection. In that landscape, companies can distribute work and technology anywhere in the world. IBM continues to adjust its footprint toward emerging geographies, tapping their higher growth, providing the technology infrastructure they need and taking advantage of the talent pools they provide to better service the company's clients.

At the same time, the current economic crisis increases the pressure on both businesses and governments around the world to adapt. The needs for additional transparency, security and efficiencies are clear.

Given these opportunities and economic challenges, IBM is working with its clients to develop new business designs and technical architectures that allow their businesses the flexibility required to compete in this new landscape. IBM's strategy addresses this new era and delivers value to its clients through three strategic priorities:

Focus on Open Technologies and High-Value Solutions

A new computing model has emerged, replacing the PC-based, client/server approach. This new model is networked, modular, open and represents a fundamental shift in the technology requirements of the company's clients. IBM is well positioned to provide its enterprise clients the open technologies and high-value solutions they will need to compete.

- IBM is leveraging its leadership position in the convergence of software and services, in service oriented architecture (SOA), in virtualization, business intelligence and analytics, in open and modular information technology (IT)—continuing its shift from commoditizing segments to higher value segments with better profit opportunity.
- The company continues to be a leading force in open source solutions to enable its clients to achieve higher levels of interoperability, cost efficiency and quality.

 JMS Job Number: 08-30758-1
 Printed: 24-Feb-2009;11:34:05
 (v.214)
 HTML Page: 3

 File: DISK114:[08ZDV1.08ZDV15801]DE15801A.;42
 Created: 24-FEB-2009;08:49
 Chksum: 527367
 Folio: 2

 User: MTITUSS
 EFW: 2189817
 Client: IBM CORPORATION
 Doc # 1

Deliver Integration and Innovation to Clients

Changes in the market have caused IBM's clients to seek flexibility and innovation in everything from technical architecture to their business model. In response, IBM is focused on delivering integration and innovation to its clients—offering them technologies and services that support real value creation.

- IBM has a long heritage of transforming the business operations of large enterprises and has earned the trust to be their innovation partner and global integrator.
- The company has an extensive set of global assets and capabilities it is applying to improve services profitability, both for its clients and for itself.

Become the Premier Globally Integrated Enterprise

As global networks and technology capabilities change business economics, legacy business designs can quickly become noncompetitive. IBM believes a globally-integrated enterprise, designed for this new landscape, can compete effectively and will benefit from the opportunities offered.

- To reshape its business for the global economy, IBM has replaced vertical hierarchies with horizontally integrated teams.
- Across the business, the company has made significant investments in emerging markets, taking core processes and functions that were once managed regionally and shifting them to a globally integrated model.

Looking forward, IBM is confident it understands the economic shift of globalization, the evolution of the new computing model and the powerful role of innovation in this new landscape. Its unique capabilities are well adapted to help the company's clients innovate and compete effectively in this new environment.

BUSINESS MODEL

The company's business model is built to support two principal goals: helping clients succeed in delivering business value by becoming more innovative, efficient and competitive through the use of business insight and IT solutions; and, providing long-term value to shareholders. The business model has been developed over time through strategic investments in capabilities and technologies that have the best long-term growth and profitability prospects based on the value they deliver to clients.

The company's global capabilities include services, software, hardware, fundamental research and related financing. The broad mix of businesses and capabilities are combined to provide business insight and solutions for the company's clients.

The business model is flexible, adapting to the continuously changing market and economic environment. The company has divested commoditizing businesses like personal computers and hard disk drives, and strengthened its position through strategic investments and acquisitions in higher value segments like business intelligence and analytics, virtualization and green solutions. In addition, the company has transformed itself into a globally integrated enterprise which has improved overall productivity and is driving investment and participation in the world's fastest growing markets. As a result, the company is a higher performing enterprise today than it was several years ago.

The business model, supported by the company's long-term financial model, has enabled the company to deliver consistently strong earnings, cash flows and returns on invested capital in changing economic environments.

BUSINESS SEGMENTS AND CAPABILITIES

The company's major operations are comprised of: a Global Technology Services segment; a Global Business Services segment; a Software segment; a Systems and Technology segment; and a Global Financing segment.

 JMS Job Number: 08-30758-1
 Printed: 24-Feb-2009;11:34:05
 (v.214)
 HTML Page: 4

 File: DISK114:[08ZDV1.08ZDV15801]DE15801A.;42
 Created: 24-FEB-2009;08:49
 Chksum: 505408
 Folio: 3

 User: MTITUSS
 EFW: 2189817
 Client: IBM CORPORATION
 Doc # 1

Global Services is a critical component of the company's strategy of providing IT infrastructure and business insight and solutions to clients. While solutions often include industry-leading IBM software and hardware, other suppliers' products are also used if a client solution requires it. Within Global Services there are two reportable segments: Global Technology Services and Global Business Services.

Global Technology Services (GTS) primarily provides IT infrastructure services and business process services, delivering business value through the company's global scale, standardization and automation.

GTS Capabilities

Strategic Outsourcing Services. Comprehensive IT services integrated with business insight working with clients to reduce costs and improve productivity through the outsourcing of processes and operations.

Integrated Technology Services. Services offerings that help clients access, manage and support their technology infrastructures, through a combination of skilled resources, software and IBM's knowledge of business processes. The portfolio includes Service Product Lines which complement hardware from Systems and Technology and software offerings from the Software business.

Business Transformation Outsourcing. A range of offerings from standardized processing platforms and Business Process Outsourcing through transformational offerings that deliver improved business results to clients through the strategic change and/or operation of the client's business processes, applications and infrastructure.

Maintenance. A number of support services from product maintenance through solution support to maintain and improve the availability of clients' IT infrastructure.

Global Business Services (GBS) primarily provides professional services and application outsourcing services, delivering business value and innovation to clients through solutions which leverage industry-and business-process expertise.

GBS Capabilities

Consulting and Systems Integration. Delivery of value to clients through consulting services for client relationship management, financial management, human-capital management, business strategy and change, and supply-chain management.

Application Management Services. Application development, management, maintenance and support services for packaged software, as well as custom and legacy applications. Value is delivered through the company's global resource capabilities, industry knowledge and the standardization and automation of application development.

Software consists primarily of middleware and operating systems software. Middleware software enables clients to integrate systems, processes and applications across a standard software platform. IBM middleware is designed to open standards which allows the efficient integration of disparate client applications that may have been built internally, or provided by packaged software vendors or system integrators. Operating systems are the software engines that run computers. Approximately two-thirds of external software segment revenue is annuity-based, coming from recurring license charges and ongoing subscription and support from one-time charge (OTC) arrangements. The remaining one-third of external revenue relates to OTC arrangements, in which the client pays one up-front payment for a perpetual license. Typically, arrangements for the sale of OTC software include one year of maintenance. The client can also purchase ongoing maintenance after the first year, which includes product upgrades and technical support.

 JMS Job Number: 08-30758-1
 Printed: 24-Feb-2009;11:34:05
 (v.214)

 File: DISK114:[08ZDV1.08ZDV15801]DE15801A.;42
 Created: 24-FEB-2009;08:49
 Chksum: 317317

 User: MTITUSS
 EFW: 2189817
 Client: IBM CORPORATION

Software Capabilities

WebSphere Software. Management of a wide variety of business processes using open standards to interconnect applications, data and operating systems. Provides the foundation for Web-enabled applications and is a key product set in deploying a SOA.

HTML Page: 5

Folio: 4

Information Management Software. Advanced database, content management, information integration and business intelligence software that helps companies integrate, manage and gain value from their business information.

Tivoli Software. Software for infrastructure management, including security and storage management that will help organizations better manage their IT infrastructure to more effectively deliver IT services.

Lotus Software. Collaboration, messaging and social networking software that enables businesses to communicate, collaborate and increase productivity.

Rational Software. Software tools that help clients manage their software development processes and capabilities. With the acquisition of Telelogic in 2008, Rational software supports software development for both IT solutions and embedded system solutions.

Operating Systems. Software that manages the fundamental processes that make computers run.

Systems and Technology provides clients with business solutions requiring advanced computing power and storage capabilities. Approximately 55 percent of Systems and Technology's server and storage sales transactions are through the company's business partners; approximately 45 percent are direct to end-user clients. In addition, Systems and Technology provides leading semiconductor technology and products, packaging solutions and engineering technology services to clients and for IBM's own advanced technology needs.

Systems and Technology Capabilities

Servers. IBM systems, which are typically connected to a network and provide the required infrastructure for business. These systems use both IBM and non-IBM operating systems, and all IBM servers can also run Linux, a key open source operating system. (System z, legacy System i, converged System p and System x).

Storage. Information infrastructure products and solutions, which address critical client requirements for information retention and archiving, availability and virtualization, and security and compliance. The portfolio consists of a broad range of disk and tape storage systems and software.

Microelectronics. Semiconductor design and manufacturing primarily for use in IBM systems and for sale to external clients (OEM).

Retail Store Solutions. Point-of-sale retail systems (network connected cash registers) as well as solutions which connect them to other store systems.

Global Financing is described on pages 53 through 57 in IBM's 2008 Annual Report to Stockholders.

Global Financing Capabilities

Client Financing. Lease and loan financing to end user and internal clients for terms generally between two and seven years.

Commercial Financing. Short-term inventory and accounts receivable financing to dealers and remarketers of IT products.

Remarketing. The sale and lease of used equipment (primarily sourced from the conclusion of lease transactions) to new or existing clients.

IBM WORLDWIDE ORGANIZATIONS

The following worldwide organizations play key roles in IBM's delivery of value to its clients:

• Sales and Distribution

 JMS Job Number:
 08-30758-1
 Printed:
 24-Feb-2009;11:34:05
 (v.214)
 HTML Page:
 6

 File:
 DISK114:[08ZDV1.08ZDV15801]DG15801A.;37
 Created:
 24-FEB-2009;08:48
 Chksum:
 797139
 Folio:
 5

 User:
 MTITUSS
 EFW:
 2189817
 Client:
 IBM CORPORATION
 Doc # 1

- Research, Development and Intellectual Property
- Integrated Supply Chain
- Integrated Technology Delivery
- Business Process Delivery

Sales and Distribution

IBM has a significant global presence, operating in over 170 countries, with an increasingly broad-based geographic distribution of revenue. The company's Sales and Distribution organization manages a strong global footprint, with dedicated country based operating units focused on delivering client value. Within these units, client relationship professionals work with integrated teams of consultants, product specialists and delivery fulfillment teams to improve clients' business performance. These teams deliver value by understanding the clients' business and needs, and then bring together capabilities from across IBM and an extensive network of Business Partners to develop and implement solutions.

By combining global expertise with local experience, IBM's geographic structure enables dedicated management focus for local clients, speed in addressing new market opportunities and timely investments in emerging opportunities. The geographic units align industry-skilled resources to serve clients' agendas. IBM extends capabilities to mid-market client segments by leveraging industry skills with marketing, ibm.com and local Business Partner resources.

In 2008, the company implemented a new growth markets organization to increase its focus on the emerging markets of Brazil, Russia, India and China and the additional opportunities around the world that have market growth rates greater than the global average—countries within Southeast Asia, Eastern Europe, the Middle East and Latin America. The company's major markets include the United States, Canada, the U.K., France, Germany, Italy, Japan, Denmark, Sweden, Switzerland, Austria, Belgium, Finland, Greece, Ireland, the Netherlands, Portugal, Cyprus, Norway, Israel, Spain, the Bahamas and the Caribbean region.

The majority of IBM's revenue, excluding the company's original equipment manufacturer (OEM) technology business, occurs in industries that are broadly grouped into six sectors:

- Financial Services: Banking, Financial Markets, Insurance
- Public: Education, Government, Healthcare, Life Sciences
- Industrial: Aerospace and Defense, Automotive, Chemical and Petroleum, Electronics
- Distribution: Consumer Products, Retail, Travel and Transportation
- Communications: Telecommunications, Media and Entertainment, Energy and Utilities
- Small and Medium Business: Mainly companies with less than 1,000 employees

Research, Development and Intellectual Property

IBM's research and development (R&D) operations differentiate the company from its competitors. IBM annually spends approximately \$6 billion for R&D, focusing its investments on high-growth, high-value opportunities. As a result of innovations in these and other areas, IBM was once again awarded more U.S. patents in 2008 than any other company, the first company to achieve over 4,000 patents in a year. The company will continue to actively seek intellectual property protection for its innovations, while increasing emphasis on other initiatives designed to leverage its intellectual property leadership and promote innovation.

 JMS Job Number: 08-30758-1
 Printed: 24-Feb-2009;11:34:05
 (v.214)
 HTML Page: 7

 File: DISK114:[08ZDV1.08ZDV15801]DG15801A.;37
 Created: 24-FEB-2009;08:48
 Chksum: 57206
 Folio: 6

 User: MTITUSS
 EFW: 2189817
 Client: IBM CORPORATION
 Doc # 1

In addition to producing world-class hardware and software products, IBM innovations are also a major differentiator in providing solutions for the company's clients through its services businesses. The company's investments in R&D also result in intellectual property (IP) income of approximately \$1 billion annually. Some of IBM's technological breakthroughs are used exclusively in IBM products, while others are licensed and may be used in either/both IBM products and/or the products of the licensee. While the company's various proprietary intellectual property rights are important to its success, IBM believes its business as a whole is not materially dependent on any particular patent or license, or any particular group of patents or licenses. IBM owns or is licensed under a number of patents, which vary in duration, relating to its products. Licenses under patents owned by IBM have been and are being granted to others under reasonable terms and conditions.

Integrated Supply Chain

Consistent with the company's work with clients to transform their supply chains for greater efficiency and responsiveness to global market conditions, the company continues to derive business value from its own globally integrated supply chain, which provides a strategic advantage for the company to create value for clients. IBM leverages its supply chain expertise for clients through its supply-chain business transformation outsourcing service to optimize and help operate clients' end-to-end supply-chain processes, from procurement to logistics.

IBM spends approximately \$38 billion annually through its supply chain, procuring materials and services globally. The supply, manufacturing and logistics and customer fulfillment operations are integrated in one operating unit that has optimized inventories over time, improved response to marketplace opportunities and external risks and converted fixed costs to variable costs. Simplifying and streamlining internal processes has improved operations, sales force productivity and processes, and these actions have improved client satisfaction.

Integrated Technology Delivery

Integrated Technology Delivery (ITD) combines all of the worldwide service delivery capabilities for Strategic Outsourcing with strong local and regional management teams supported by a set of global competencies. ITD leverages the company's global scale and advanced technology to deliver standardized solutions that are automated, repeatable and globally integrated. Clients gain cost advantages, access to industry-leading skills and IBM's scale and overall flexibility. ITD manages the world's largest privately-owned IT infrastructure with employees in over 40 countries supporting over 450 data centers.

Business Process Delivery

Business Process Delivery (BPD) provides highly efficient, world-class delivery capabilities in IBM's business process delivery operations, which include Business Transformation Outsourcing, Business Process Outsourcing and Business Process Services. BPD has employees and delivery centers in over 40 countries worldwide.

COMPETITION

The company is a globally-integrated enterprise, doing business in over 170 countries. The company participates in the highly competitive information technology (IT) industry, where its competitors vary by industry segment, and range from large multinational enterprises to smaller, more narrowly focused entities. Overall, across its business segments, the company recognizes hundreds of competitors worldwide.

The markets for each of the company's business segments is characterized by aggressive competition among all types of competitors. Across its business, the company's principal methods of

JMS Job Number: 08-30758-1 File: DISK114:[08ZDV1.08ZDV15801]DG15801A.;37 User: MTITUSS EFW: 2189817 Printed: 24-Feb-2009;11:34:05 Created: 24-FEB-2009;08:48 Client: IBM CORPORATION (v.214) Chksum: 51193 HTML Page: 8 Folio: 7

competition are: technology innovation; performance; price; quality; brand; its broad range of capabilities, products and services; client relationships; the ability to deliver business value to clients; and, service and support. In order to maintain leadership in the IT industry, a corporation must continue to invest, innovate and integrate. Over the past several years, the company has been executing a strategy to transform its business, including shifting to higher value market segments and offerings and increasing its capabilities through internal investments and strategic acquisitions. Overall, the company is the leader or among the leaders in each of its business segments.

A summary of the competitive environment for each business segment is included below:

Global Services:

The company's services segments, GTS and GBS, operate in a highly competitive and continually evolving global market. GTS competes in strategic outsourcing, business transformation outsourcing, integrated technology services and IT support services. GBS competes in consulting, system integration and application management services. The principal competitive factors in these business segments include: technical skills and capabilities, innovative service and product offerings, the ability to add value and the time-to-value, price, client relationships, quality of sales and delivery, reliability, security and the availability of resources. The company's competitive advantages in the services business include its global reach and scale, best-of-breed process and industry skills, extensive technology expertise and infrastructure management, an ability to deliver integrated solutions that can address clients' needs in any environment and a strong set of relationships with clients and strategic business partners worldwide. GTS competes with a variety of competitors worldwide across its principal market segments: the global, broad based competitors are Hewlett-Packard Company (HP), Accenture and Computer Sciences Corporation. Indian service providers, including Satyam Computer Services Ltd. and Wipro Technologies (Wipro), are moving to offer managed infrastructure services, targeting similar customer segments to GTS. The principal competitors for GBS are Accenture, Infosys Consulting and Wipro.

Software:

The enterprise management software market is highly competitive and the key competitive factors in this segment include: functionality, ease of use, scalability, compliance with open standards and total cost of ownership. The company's leadership in these areas provides it with competitive advantages. The company's software business includes middleware, operating systems and related software provided to all industry segments worldwide. The middleware portfolio is the broadest in the industry and it also covers both mainframe and distributed computing environments. The depth and breadth of the company's software offerings, coupled with its global sales and technical support infrastructure differentiate the company's software business from its competitors. In addition, the company's research and development capabilities and intellectual property patent portfolio contribute to this segment's leadership. The company's principal competitors in this segment include Oracle Corporation, Microsoft Corporation, EMC and CA, Inc. In addition, the company competes with smaller, niche competitors in specific geographic or product markets worldwide.

Systems and Technology:

The enterprise server and storage market is highly competitive and is characterized by ongoing technology innovation, continuous price reductions and new entrants leveraging technology to compete against traditional offerings. The company's principal competitors include HP, Dell, Inc. (Dell), Sun Microsystems and EMC Corporation. The company's leadership in virtualization, power management, security, multi-operating system capabilities and the ability of its systems platforms to leverage the entire system, from the company's custom semiconductors through the software stack to increase efficiency and lower cost, provide the company with competitive advantages in this segment. In

 JMS Job Number:
 08-30758-1
 Printed:
 24-Feb-2009;11:34:05
 (v.214)
 HTML Page:
 9

 File:
 DISK114:[08ZDV1.08ZDV15801]DG15801A.;37
 Created:
 24-FEB-2009;08:48
 Chksum:
 637285
 Folio:
 8

 User:
 MTITUSS
 EFW:
 2189817
 Client:
 IBM CORPORATION
 Doc # 1

addition, the company's research and development capabilities and intellectual property patent portfolio contribute significantly to this segment's leadership.

Global Financing:

The company's Global Financing business provides client financing, commercial financing and participates in the remarketing of used equipment. In 2008, the global financial credit crisis impacted both the client and commercial financing markets. The supply of credit diminished and financial institutions faced increases in loan losses, higher borrowing costs and liquidity challenges. Global Financing's access to capital and its ability to manage increased exposures provide a competitive advantage for the company. The key competitive factors include price, client service, contract flexibility, ease of doing business and residual values. In client and commercial financing, Global Financing competes with three types of companies: other captive financing companies such as HP and Dell, non-captive companies such as General Electric Company and CIT Group, Inc. and banks or financial institutions. In the remarketing segment, the company competes with local and regional brokers plus original manufacturers the fragmented worldwide used IT equipment market.

Forward-looking and Cautionary Statements

Certain statements contained in this Form 10-K may constitute "forward-looking statements" within the meaning of the Private Securities Litigation Reform Act of 1995 ("Reform Act"). The company may also make forward-looking statements in other reports filed with the Securities and Exchange Commission, in materials delivered to stockholders and in press releases. In addition, the company's representatives may from time to time make oral forward-looking statements. Forward-looking statements provide current expectations of future events based on certain assumptions and include any statement that does not directly relate to any historical or current fact. Words such as "anticipates," "believes," "expects," "estimates," "intends," "plans," "projects," and similar expressions, may identify such forward-looking statements. The company assumes no obligation to update or revise any forward-looking statements. In accordance with the Reform Act, set forth under Item 1A. "Risk Factors" on pages 10 through 13 are cautionary statements that accompany those forward-looking statements. Readers should carefully review such cautionary statements as they identify certain important factors that could cause actual results to differ materially from those in the forward-looking statements and from historical trends. Those cautionary statements are not exclusive and are in addition to other factors discussed elsewhere in this Form 10-K, in the company's filings with the Securities and Exchange Commission or in materials incorporated therein by reference.

The following information is included in IBM's 2008 Annual Report to Stockholders and is incorporated herein by reference:

Segment information and revenue by classes of similar products or services—pages 116 to 119.

Financial information by geographic areas—page 119.

Amount spent during each of the last three years on R&D activities—page 101.

Financial information regarding environmental activities—pages 94 and 95.

The number of persons employed by the registrant—pages 52 and 53.

The management discussion overview—pages 19 and 20.

Available information—page 125.

Also refer to Item 1A. entitled "Risk Factors" in Part I of this Form.

 JMS Job Number:
 08-30758-1
 Printed:
 24-Feb-2009;11:34:05
 (v.214)
 HTML Page:
 10

 File:
 DISK114:[08ZDV1.08ZDV15801]DG15801A.;37
 Created:
 24-FEB-2009;08:48
 Chksum:
 1024248
 Folio:
 9

 User:
 MTITUSS
 EFW:
 2189817
 Client:
 IBM CORPORATION
 Doc #
 1

Executive Officers of the Registrant (at February 24, 2009):

	Age	Officer since
Chairman of the Board, President and Chief Executive Officer:		
Samuel J. Palmisano(1)	57	1997
Senior Vice Presidents:		
Rodney C. Adkins, Development and Manufacturing, Systems and Technology Group	50	2007
Michael E. Daniels, Global Technology Services	54	2005
Jon C. Iwata, Marketing and Communications	46	2002
John E. Kelly, III, Research and Intellectual Property	55	2000
R. Franklin Kern, Global Business Services	55	2008
Mark Loughridge, Chief Financial Officer	55	1998
J. Randall MacDonald, Human Resources	60	2000
Steven A. Mills, Software Group	57	2000
Robert W. Moffat, Jr., Systems and Technology Group	52	2002
Virginia M. Rometty, Global Sales and Distribution	51	2005
Linda S. Sanford, Enterprise On Demand Transformation	56	2000
Timothy S. Shaughnessy, Services Delivery	51	2004
Robert C. Weber, Legal and Regulatory Affairs, and General Counsel	58	2006
Vice President:		
James J. Kavanaugh, Controller	42	2008

(1) Member of the Board of Directors.

All executive officers are elected by the Board of Directors and serve until the next election of officers in conjunction with the annual meeting of the stockholders as provided in the By-laws. Each executive officer named above, with the exception of Robert C. Weber, has been an executive of IBM or its subsidiaries during the past five years.

Mr. Weber was a partner at Jones Day, an international law firm, until joining IBM in 2006. He was with Jones Day for almost 30 years, and his career included counseling corporations, individuals and boards of directors, as well as extensive experience in corporate derivative litigation, federal and state enforcement actions and commercial litigation.

 JMS Job Number: 08-30758-1
 Printed: 24-Feb-2009;11:34:05
 (v.214)
 HTML Page: 11

 File: DISK114:[08ZDV1.08ZDV15801]DG15801A.;37
 Created: 24-FEB-2009;08:48
 Chksum: 42977
 Folio: 10

 User: MTITUSS
 EFW: 2189817
 Client: IBM CORPORATION
 Doc # 1

Item 1A. Risk Factors:

Downturn in Economic Environment and Corporate IT Spending Budgets could impact the Company's Business: If overall demand for systems, software and services decreases, whether due to general economic conditions or a shift in corporate buying patterns, the company's revenue and profit could be impacted.

The Company may not meet its Growth and Productivity Objectives under its Internal Business Transformation and Global Integration Initiatives: On an ongoing basis, IBM seeks to drive greater productivity, flexibility and cost savings by transforming and globally integrating its own business processes and functions to remain competitive and to enable scaling of resources in both emerging and more established geographical markets. These efforts may not yield their intended gains in overall efficiency and enablement of rapid scaling, which may impact the company's ability to meet its growth and productivity objectives.

Failure of Innovation Initiatives could impact the Long-Term Success of the Company: IBM has been moving away from commoditized categories of the IT industry and into areas in which it can differentiate itself through innovation and by leveraging its investments in R&D. If IBM is unable to continue its cutting-edge innovation in the highly competitive IT industry, the company could fail in its ongoing efforts to maintain and increase its market share and its profit margins. In addition, IBM has one of the strongest brand names in the world, and its brand and overall reputation could be negatively impacted by many factors, including if the company does not continue to be recognized for its industry-leading technology and solutions. If the company's brand image is tarnished by negative perceptions, our ability to attract and retain customers could be impacted.

Risks from Investing in Growth Opportunities could impact the Company's Business: The company continues to invest significantly in growth opportunities, including higher-value segments of enterprise computing and dozens of emerging countries, including Brazil, Russia, India and China, to drive revenue growth and market share gains. Client adoption rates and viable economic models are uncertain in the high-value and rapidly-growing segments. In addition, as the company expands to capture emerging growth opportunities, it needs to rapidly secure the appropriate mix of trained, skilled and experienced personnel. In emerging growth countries, the developing nature presents potential political, social and economic risks from inadequate infrastructure, creditworthiness of customers and business partners, labor disruption and corruption, which could impact the company's ability to meet its growth objectives and to deliver to its clients around the world.

IBM's Intellectual Property Portfolio may not prevent Competitive Offerings, and IBM may not be able to Obtain Necessary Licenses: The company's patents and other intellectual property may not prevent competitors from independently developing products and services similar to or duplicative to the company's, nor can there be any assurance that the resources invested by the company to protect its intellectual property will be sufficient or that the company's intellectual property portfolio will adequately deter misappropriation or improper use of the company's technology. In addition, the company may be the target of aggressive and opportunistic enforcement of patents by third parties, including non-practicing entities. Also, there can be no assurances that IBM will be able to obtain from third parties the licenses it needs in the future.

Breaches of Data Protection could impact the Company's Business: The company's products and services, as well as its internal systems and processes, involve the storage and transmission of proprietary information and sensitive or confidential data, including personal information of employees, customers and others. Breaches in security could expose the company, its customers or the individuals affected to a risk of loss or misuse of this information, resulting in litigation and potential liability for the company, as well as the loss of existing or potential customers and damage to the company's brand and reputation. In addition, the cost and operational consequences of implementing further data protection measures could be significant.

 JMS Job Number: 08-30758-1
 Printed: 24-Feb-2009;11:34:05
 (v.214)
 HTML Page: 12

 File: DISK114:[08ZDV1.08ZDV15801]DG15801A.;37
 Created: 24-FEB-2009;08:48
 Chksum: 593642
 Folio: 11

 User: MTITUSS
 EFW: 2189817
 Client: IBM CORPORATION
 Doc # 1

The Company's Revenues for Particular Periods are Difficult to Predict: IBM's revenues are affected by such factors as the introduction of new products and services, the length of the sales cycles, the structure of products and services contracts and the seasonality of technology purchases. As a result, the company's results are difficult to predict. These factors historically have resulted in lower revenue in the first quarter than in the immediately preceding fourth quarter. In addition, the high volume of products ordered at the end of each quarter, especially at the end of the fourth quarter, may affect IBM's ability to successfully ship all orders before the end of the quarter.

Due to the Company's Global Presence, its Business and Operations could be impacted by Local Legal, Economic, Political and Health Conditions: The company is a globally integrated entity, operating in over 170 countries worldwide and deriving more than sixty percent of its revenues from sales outside the United States. Changes in the laws or policies of the countries in which the company operates, or inadequate enforcement of such laws or policies, could affect the company's business in that country and the company's overall results of operations. The company's results of operations also could be affected by economic and political changes in those countries and by macroeconomic changes, including recessions, inflation and currency fluctuations between the U.S. dollar and local currency. In addition, any widespread outbreak of an illness, pandemic or other local or global health issue, or any terrorist activities, could adversely affect customer demand and the company's operations and its ability to source and deliver products and services to its customers.

The Company could incur Substantial Costs for Environmental Matters: The company is subject to various federal, state, local and foreign laws and regulations concerning the discharge of materials into the environment or otherwise related to environmental protection, including the U.S. Superfund law. The company could incur substantial costs, including cleanup costs, fines and civil or criminal sanctions, as well as third-party claims for property damage or personal injury, if it were to violate or become liable under environmental laws and regulations. Compliance with environmental laws and regulations is not expected to have a material adverse effect on the company's financial position, results of operations and competitive position.

Tax Matters could impact the Company's Results of Operations and Financial Condition: The company is subject to income taxes in both the United States and numerous foreign jurisdictions. IBM's provision for income taxes and cash tax liability in the future could be adversely affected by numerous factors including, but not limited to, income before taxes being lower than anticipated in countries with lower statutory tax rates and higher than anticipated in countries with higher statutory tax rates, changes in the valuation of deferred tax assets and liabilities, and changes in tax laws, regulations, accounting principles or interpretations thereof, which could adversely impact the company's results of operations and financial condition in future periods. In addition, IBM is subject to the continuous examination of its income tax returns by the Internal Revenue Service and other tax authorities. The company regularly assesses the likelihood of adverse outcomes resulting from these examinations to determine the adequacy of its provision for income taxes. There can be no assurance that the outcomes from these continuous examinations will not have an adverse effect on the company's provision for income taxes and cash tax liability.

The Company's Results of Operations and Financial Condition could be negatively impacted by its U.S. and non-U.S. Pension Plans: Adverse equity market conditions and volatility in the credit markets may have an unfavorable impact on the value of the company's pension trust assets and its future estimated pension liabilities. As a result, the company's financial results in any period could be negatively impacted. In addition, in a period of an extended financial market downturn, the company could be required to provide incremental pension plan funding with resulting liquidity risk which could negatively impact the company's financial flexibility. IBM's 2008 Annual Report to Stockholders includes information about potential impacts from pension funding and the use of certain assumptions regarding pension matters.

JMS Job Number: 08-30758-1 Printed: 24-Feb-2009;11:34:05 File: DISK114:[08ZDV1.08ZDV15801]DG15801A.;37 Created: 24-FEB-2009:08:48 Chksum: 180554

Folio: 12 Client: IBM CORPORATION User: MTITUSS EFW: 2189817

HTML Page: 13

Ineffective Internal Controls could impact the Company's Business and Operating Results: The company's internal control over financial reporting may not prevent or detect misstatements because of its inherent limitations, including the possibility of human error, the circumvention or overriding of controls, or fraud. Even effective internal controls can provide only reasonable assurance with respect to the preparation and fair presentation of financial statements. If the company fails to maintain the adequacy of its internal controls, including any failure to implement required new or improved controls, or if the company experiences difficulties in their implementation, the company's business and operating results could be harmed and the company could fail to meet its financial reporting obligations.

The Company's Use of Accounting Estimates involves Judgment and could impact the Company's Financial Results: The company's most critical accounting estimates are described in the Management Discussion in IBM's 2008 Annual Report to Stockholders, under "Critical Accounting Estimates." In addition, as discussed in note O, "Contingencies and Commitments" in IBM's 2008 Annual Report to Stockholders, the company makes certain estimates under the provisions of SFAS No. 5, "Accounting for Contingencies," including decisions related to legal proceedings and reserves. Because by definition these estimates and assumptions involve the use of judgment, actual financial results may differ.

Competitive Conditions: The company operates in businesses that are subject to intense competitive pressures (see discussion about competition in Item 1. Business above).

The Company Depends on Skilled Personnel and could be impacted by the loss of Critical Skills: Much of the future success of the company depends on the continued service, availability and integrity of skilled personnel, including technical, marketing and staff resources. Experienced personnel in the information technology industry are in high demand, and competition for their talents is intense. Changing demographics and labor work force trends may result in a loss of knowledge and skills as experienced workers retire. Further, many of IBM's key personnel receive a total compensation package that includes equity awards. New regulations, volatility in the stock market and other factors could diminish the company's use, and the value, of the company's equity awards, putting the company at a competitive disadvantage or forcing the company to use more cash compensation.

The Company's Business could be impacted by its Relationships with Critical Suppliers: IBM's business employs a wide variety of components, supplies, services and raw materials from a substantial number of suppliers around the world. Certain of the company's businesses rely on single or a limited number of suppliers. Changes in the financial or business condition of these suppliers could subject the company to losses and affect its ability to bring products to market. Further, the failure of the company's suppliers to deliver components, supplies, services and raw materials in sufficient quantities and in a timely manner could adversely affect the company's business. In addition, any defective components, supplies or materials, or inadequate services, received from suppliers could reduce the reliability of the company's products and services and harm the company's reputation.

The Company is exposed to Currency and Customer Financing Risks that could impact its Revenue and Business: The company derives a significant percentage of its revenues from its affiliates operating in local currency environments, and those results are affected by changes in the relative values of non-U.S. currencies and the U.S. dollar. Further, inherent in the company's customer financing business are risks related to the concentration of credit, client creditworthiness, interest rate and currency fluctuations on the associated debt and liabilities, the determination of residual values and the financing of other than traditional IT assets. The company employs a number of strategies to manage these risks, including the use of derivative financial instruments; derivatives involve the risk of non-performance by the counterparty. In addition, there can be no assurance that the company's efforts to manage its currency and customer financing risks will be successful.

The Company's Financial Performance could be impacted by Changes in Market Liquidity Conditions and by Customer Credit Risk on Receivables: The company's financial performance is exposed to a wide

JMS Job Number: 08-30758-1 File: DISK114:[08ZDV1.08ZDV15801]DG15801A.;37 User: MTITUSS EFW: 2189817 Printed: 24-Feb-2009;11:34:05 Created: 24-FEB-2009;08:48 Client: IBM CORPORATION (v.214) Chksum: 550457 HTML Page: 14 Folio: 13

variety of industry sector dynamics worldwide. The company's earnings and cash flows, as well as its access to funding, could be negatively impacted by changes in market liquidity conditions. IBM's 2008 Annual Report to Stockholders includes information about the company's liquidity position. The company's client base includes many worldwide enterprises, from small and medium businesses to the world's largest organizations and governments, with a significant portion of the company's revenue coming from global clients across many sectors. Most of the company's sales are on an open credit basis and the company performs ongoing credit evaluations of its clients' financial conditions. If the company becomes aware of information related to the credit worthiness of a major customer, or, if future actual default rates on receivables in general differ from those currently anticipated, the company may have to adjust its reserves for uncollectible receivables, which could affect the company's consolidated net income in the period the adjustments are made.

The Company's Reliance on Third Party Distribution Channels could impact its Business: The company offers its products directly and through a variety of third party distributors and resellers. Changes in the financial or business condition of these distributors and resellers could subject the company to losses and affect its ability to bring its products to market.

Risks to the Company from Acquisitions and Alliances include Integration Challenges, Failure to Achieve Objectives, and the Assumption of Liabilities: The company has made and expects to continue to make acquisitions or enter into alliances from time to time. Acquisitions and alliances present significant challenges and risks relating to the integration of the business into the company, and there can be no assurances that the company will manage acquisitions and alliances successfully. The related risks include the company failing to achieve strategic objectives and anticipated revenue improvements and cost savings, as well as the failure to retain key personnel of the acquired business and the assumption of liabilities related to litigation or other legal proceedings involving the acquired business.

Risk Factors Related to IBM Securities: The company and its subsidiaries issue debt securities in the worldwide capital markets from time to time, with a variety of different maturities and in different currencies. The value of the company's debt securities fluctuates based on many factors, including the methods employed for calculating principal and interest, the maturity of the securities, the aggregate principal amount of securities outstanding, the redemption features for the securities, the level, direction and volatility of interest rates, changes in exchange rates, exchange controls, governmental and stock exchange regulations and other factors over which the company has little or no control. The company's ability to pay interest and repay the principal for its debt securities is dependent upon its ability to manage its business operations, as well as the other risks described under this Item 1A. entitled "Risk Factors." There can be no assurance that the company will be able to manage any of these risks successfully.

The company also issues its common stock from time to time in connection with various compensation plans, contributions to its pension plan and certain acquisitions. The market price of IBM common stock is subject to significant volatility, due to other factors described under this Item 1A. entitled "Risk Factors," as well as economic and geopolitical conditions generally, trading volumes, speculation by the press or investment community about the company's financial condition, and other factors, many of which are beyond the company's control. Since the market price of IBM's common stock fluctuates significantly, stockholders may not be able to sell the company's stock at attractive prices.

In addition, changes by any rating agency to the company's outlook or credit ratings can negatively impact the value and liquidity of both the company's debt and equity securities. The company does not make a market in either its debt or equity securities and cannot provide any assurances with respect to the liquidity or value of such securities.

 JMS Job Number: 08-30758-1
 Printed: 24-Feb-2009;11:34:05
 (v.214)
 HTML Page: 15

 File: DISK114:[08ZDV1.08ZDV15801]DI15801A.;51
 Created: 23-FEB-2009;16:56
 Chksum: 737111
 Folio: 14

 User: JTAM
 EFW: 2189817
 Client: IBM CORPORATION
 Doc # 1

Item 1B. Unresolved Staff Comments:

Not applicable.

Item 2. Properties:

At December 31, 2008, IBM's manufacturing and development facilities in the United States had aggregate floor space of 19 million square feet, of which 15 million was owned and 4 million was leased. Of these amounts, 2 million square feet was vacant and 1 million square feet was being leased to non-IBM businesses. Similar facilities in 8 other countries totaled 6 million square feet, of which 2 million was owned and 4 million was leased. Of these amounts, 1 million square feet was being leased to non-IBM businesses.

Although improved production techniques, productivity gains and infrastructure reduction actions have resulted in reduced manufacturing floor space, continuous maintenance and upgrading of facilities is essential to maintain technological leadership, improve productivity and meet customer demand.

Item 3. Legal Proceedings:

Refer to note O, "Contingencies and Commitments" on pages 97 to 99 of IBM's 2008 Annual Report to Stockholders, which is incorporated herein by reference.

Item 4. Submission of Matters to a Vote of Security Holders:

Not applicable.

PART II

Item 5. Market for the Registrant's Common Equity, Related Stockholder Matters and Issuer Purchases of Equity Securities:

Refer to pages 121 and 125 of IBM's 2008 Annual Report to Stockholders, which are incorporated herein by reference solely as they relate to this item.

IBM common stock is listed on the New York Stock Exchange and the Chicago Stock Exchange. There were 561,442 common stockholders of record at February 10, 2009.

The following table provides information relating to the company's repurchase of common stock for the fourth quarter of 2008.

	Total Number of Shares Purchased	Average Price Paid per Share	Total Number of Shares Purchased as Part of Publicly Announced Program	Approximate Dollar Value of Shares that May Yet Be Purchased Under the Program(1)
October 1, 2008—				
October 31, 2008	6,297,500	\$ 95.95	6,297,500	\$ 5,646,743,392
November 1, 2008—				
November 30, 2008	_	_	_	\$ 5,646,743,392
December 1, 2008—				
December 31, 2008				\$ 5,646,743,392
Total	6,297,500	\$ 95.95	6,297,500	

⁽¹⁾ On February 26, 2008, the Board of Directors authorized \$15.0 billion in funds for use in the company's common stock repurchase program; the company stated that it would repurchase shares on the open market

 JMS Job Number: 08-30758-1
 Printed: 24-Feb-2009;11:34:05
 (v.214)
 HTML Page: 16

 File: DISK114:[08ZDV1.08ZDV15801]DI15801A.;51
 Created: 23-FEB-2009;16:56
 Chksum: 95918
 Folio: 15

 User: JTAM
 EFW: 2189817
 Client: IBM CORPORATION
 Doc # 1

or in private transactions depending on market conditions, and that it expects to use cash from operations for the repurchases. The common stock repurchase program does not have an expiration date. This table does not include shares tendered to satisfy the exercise price in connection with cashless exercises of employee stock options or shares tendered to satisfy tax withholding obligations in connection with employee equity awards.

Item 6. Selected Financial Data:

Refer to pages 120 and 121 of IBM's 2008 Annual Report to Stockholders, which are incorporated herein by reference.

Item 7. Management's Discussion and Analysis of Financial Condition and Results of Operations:

Refer to pages 18 through 57 of IBM's 2008 Annual Report to Stockholders, which are incorporated herein by reference.

In addition to the information in the Management Discussion on page 19 of IBM's 2008 Annual Report, 2008 gross profit increased 9 percent (9 percent adjusted for currency) in growth markets and increased 11 percent (7 percent adjusted for currency) in major markets versus 2007.

Item 7A. Quantitative and Qualitative Disclosures About Market Risk:

Refer to the section titled "Market Risk" on pages 51 and 52 of IBM's 2008 Annual Report to Stockholders, which is incorporated herein by reference.

Item 8. Financial Statements and Supplementary Data:

Refer to pages 60 through 119 of IBM's 2008 Annual Report to Stockholders, which are incorporated herein by reference. Also refer to the Financial Statement Schedule on page S-1 of this Form 10-K.

Item 9. Changes in and Disagreements with Accountants on Accounting and Financial Disclosure:

Not applicable.

Item 9A. Controls and Procedures:

The company's management evaluated, with the participation of the Chief Executive Officer and Chief Financial Officer, the effectiveness of the company's disclosure controls and procedures as of the end of the period covered by this report. Based on that evaluation, the Chief Executive Officer and Chief Financial Officer have concluded that the company's disclosure controls and procedures were effective as of the end of the period covered by this report.

Refer to "Report of Management" and "Report of Independent Registered Public Accounting Firm" on pages 58 and 59 of IBM's 2008 Annual Report to Stockholders, which are incorporated herein by reference. There has been no change in the company's internal control over financial reporting that occurred during the fourth fiscal quarter that has materially affected, or is reasonably likely to material affect, the company's internal control over financial reporting.

Item 9B. Other Information:

Not Applicable.

 JMS Job Number: 08-30758-1
 Printed: 24-Feb-2009;11:34:05
 (v.214)
 HTML Page: 17

 File: DISK114:[08ZDV1.08ZDV15801]DI15801A.;51
 Created: 23-FEB-2009;16:56
 Chksum: 254233
 Folio: 16

 User: JTAM
 EFW: 2189817
 Client: IBM CORPORATION
 Doc # 1

PART III

Item 10. Directors, Executive Officers and Corporate Governance:

Refer to the information under the captions "Election of Directors for a Term of One Year," "General Information—Committees of the Board," "Audit Committee" and "Section 16(a) Beneficial Ownership Reporting Compliance" in IBM's definitive Proxy Statement to be filed with the Securities and Exchange Commission and delivered to stockholders in connection with the Annual Meeting of Stockholders to be held April 28, 2009, all of which information is incorporated herein by reference. Also refer to Item 1 of this Form 10-K under the caption "Executive Officers of the Registrant (at February 24, 2009)" on page 9 for additional information on the company's executive officers.

Item 11. Executive Compensation:

Refer to the information under the captions "General Information—2008 Director Compensation Narrative," "2008 Director Compensation Table," "2008 Compensation Discussion and Analysis," "2008 Summary Compensation Table Narrative," "2008 Summary Compensation Table," "2008 Grants of Plan-Based Awards Table," "2008 Outstanding Equity Awards at Fiscal Year-End Narrative," "2008 Outstanding Equity Awards at Fiscal Year-End Table," "2008 Option Exercises and Stock Vested Table," "2008 Retention Plan Narrative," "2008 Retention Plan Table," "2008 Pension Benefits Narrative," "2008 Pension Benefits Table," "2008 Nonqualified Deferred Compensation Narrative," "2008 Nonqualified Deferred Compensation Table," "2008 Potential Payments Upon Termination Narrative," "2008 Potential Payments Upon Termination Table," "Compensation Committee Interlocks and Insider Participation" and "2008 Report of the Executive Compensation and Management Resources Committee of the Board of Directors" in IBM's definitive Proxy Statement to be filed with the Securities and Exchange Commission and delivered to stockholders in connection with the Annual Meeting of Stockholders to be held April 28, 2009, all of which information is incorporated herein by reference.

Item 12. Security Ownership of Certain Beneficial Owners and Management and Related Stockholder Matters:

Refer to the information under the caption "Ownership of Securities—Security Ownership of Certain Beneficial Owners," "Ownership of Securities—Common Stock and Stock-Based Holdings of Directors and Executive Officers" and "Equity Compensation Plan Information" in IBM's definitive Proxy Statement to be filed with the Securities and Exchange Commission and delivered to stockholders in connection with the Annual Meeting of Stockholders to be held April 28, 2009, all of which information is incorporated herein by reference.

Item 13. Certain Relationships and Related Transactions, and Director Independence:

Refer to the information under the captions "General Information—Board of Directors" and "General Information—Certain Transactions and Relationships" in IBM's definitive Proxy Statement to be filed with the Securities and Exchange Commission and delivered to stockholders in connection with the Annual Meeting of Stockholders to be held April 28, 2009, which information is incorporated herein by reference.

Item 14. Principal Accounting Fees and Services:

Refer to the information under the captions "Report of the Audit Committee of the Board of Directors" and "Audit and Non-Audit Fees" in IBM's definitive Proxy Statement to be filed with the Securities and Exchange Commission and delivered to stockholders in connection with the Annual Meeting of Stockholders to be held April 28, 2009, all of which information is incorporated herein by reference.

JMS Job Number: 08-30758-1 File: DISK114:[08ZDV1.08ZDV15801]DI15801A.;51 User: JTAM EFW: 2189817 Printed: 24-Feb-2009;11:34:05 Created: 23-FEB-2009;16:56 Client: IBM CORPORATION

(v.214) Chksum: 993910 HTML Page: 18 Folio: 17

PART IV

Item 15. Exhibits, Financial Statement Schedules:

- (a) The following documents are filed as part of this report:
 - Financial statements from IBM's 2008 Annual Report to Stockholders, which are incorporated herein by reference:

Report of Independent Registered Public Accounting Firm (page 59).

Consolidated Statement of Earnings for the years ended December 31, 2008, 2007 and 2006 (page 60).

Consolidated Statement of Financial Position at December 31, 2008 and 2007 (page 61).

Consolidated Statement of Cash Flows for the years ended December 31, 2008, 2007 and 2006 (page 62).

Consolidated Statement of Stockholders' Equity at December 31, 2008, 2007 and 2006 (pages 63 through 65).

Notes to Consolidated Financial Statements (pages 66 through 119).

2. Financial statement schedules required to be filed by Item 8 of this Form:

Page	Number Number	
24		Report of Independent Registered Public Accounting Firm on Financial Statement
		Schedule.
S-1	II	Valuation and Qualifying Accounts and Reserves.

All other schedules are omitted as the required matter is not present, the amounts are not significant or the information is shown in the Consolidated Financial Statements or the notes thereto.

3. Exhibits:

Reference		
Number per		Exhibit Number
Item 601 of		in this
Regulation S-K	Description of Exhibits	Form 10-K
(2)	Plan of acquisition, reorganization, arrangement, liquidation or succession.	Not applicable

(3) Certificate of Incorporation and By-laws.

The Certificate of Incorporation of IBM is Exhibit 3.2 to Form 8-K filed April 27, 2007, and is hereby incorporated by reference.

The By-laws of IBM as amended through November 14, 2008, are Exhibit 3.2 to Form 8-K filed November 14, 2008, and is hereby incorporated by reference.

(4) Instruments defining the rights of security holders.

The instruments defining the rights of the holders of the 7.50% Debentures due 2013 are Exhibits 4(a) through 4(l) to Registration Statement No. 33-49475(1) on Form S-3, filed May 24, 1993, and are hereby incorporated by reference.

 JMS Job Number: 08-30758-1
 Printed: 24-Feb-2009;11:34:05
 (v.214)
 HTML Page: 19

 File: DISK114:[08ZDV1.08ZDV15801]DI15801A.;51
 Created: 23-FEB-2009;16:56
 Chksum: 956474
 Folio: 18

 User: JTAM
 EFW: 2189817
 Client: IBM CORPORATION
 Doc # 1

Reference Exhibit Number Number per Item 601 of in this Regulation S-K Description of Exhibits Form 10-K The instruments defining the rights of the holders of the 8.375% Debentures due 2019 are Exhibits 4(a)(b)(c) and (d) to Registration Statement No. 33-31732 on Form S-3, filed on October 24, 1989, and are hereby incorporated by reference. The instruments defining the rights of the holders of the 7.00% Debentures due 2025 and the 7.00% Debentures due 2045 are Exhibits 2 and 3 to Form 8-K, filed on October 30, 1995, and are hereby incorporated by reference. The instrument defining the rights of the holders of the 7.125% Debentures due 2096 is Exhibit 2 to Form 8-K/A, filed on December 6, 1996, and is hereby incorporated by reference. The instrument defining the rights of the holders of the 6.22% Debentures due 2027 is Exhibit 3 to Form 8-K, filed on August 1, 1997, and is hereby incorporated by reference. The instrument defining the rights of the holders of the 6.50% Debentures due 2028 is Exhibit 2 to Form 8-K, filed on January 8, 1998, and is hereby incorporated by reference. The instrument defining the rights of the holders of the 4.00% Notes due 2011 is Exhibit 2 to Form 8-K, filed on November 9, 2006, and is hereby incorporated by reference. The instrument defining the rights of the holders of the 4.95% Notes due 2011 is Exhibit 2 to Form 8-K, filed on March 21, 2007, and is hereby incorporated by reference. The instrument defining the rights of the holders of the 6.625% Notes due 2014 is Exhibit 2 to Form 8-K, filed November 5, 2008, and is hereby incorporated by reference. (9) Voting trust agreement Not applicable (10)Material contracts The IBM 2001 Long-Term Performance Plan, a compensatory plan, contained in Registration Statement No. 333-87708 on Form S-8, as such amended plan was filed as Exhibit 10.1 to Form 10-Q for the quarter ended September 30, 2007, is hereby incorporated by reference.* The IBM PWCC Acquisition Long-Term Performance Plan, a compensatory plan, contained in Registration Statement No. 333-102872 on Form S-8, as such amended plan was filed as Exhibit 10.2 to Form 10-Q for the quarter ended September 30, 2007, is hereby incorporated by reference.*

 JMS Job Number: 08-30758-1
 Printed: 24-Feb-2009;11:34:05
 (v.214)
 HTML Page: 20

 File: DISK114:[08ZDV1.08ZDV15801]DI15801A.;51
 Created: 23-FEB-2009;16:56
 Chksum: 633031
 Folio: 19

 User: JTAM
 EFW: 2189817
 Client: IBM CORPORATION
 53031
 Doc # 1

Reference Number per Item 601 of		Exhibit Number in this
Regulation S-K	Description of Exhibits	Form 10-K
regulation 5-11	The IBM 1999 Long-Term Performance Plan, a compensatory plan, contained in Registration Statement No. 333-30424 on Form S-8, as such amended plan was filed as Exhibit 10.3 to Form 10-Q for the quarter ended September 30, 2007, is hereby incorporated by reference.*	10111110-11
	The IBM 1997 Long-Term Performance Plan, a compensatory plan, contained in Registration Statement No. 333-31305 on Form S-8, as such amended plan was filed as Exhibit 10.4 to Form 10-Q for the quarter ended September 30, 2007, is hereby incorporated by reference.*	
	The IBM 1994 Long-Term Performance Plan, a compensatory plan, contained in Registration Statement No. 33-53777 on Form S-8, as such amended plan was filed as Exhibit 10.5 to Form 10-Q for the quarter ended September 30, 2007, is hereby incorporated by reference.*	
	Forms of LTPP equity award agreements for (i) stock options, restricted stock, restricted stock units, cash-settled restricted stock units, SARS, (ii) performance share units and (iii) retention restricted stock unit award. Such equity award agreement forms and the related terms and conditions document effective January 1, 2008 were filed as Exhibit 10.1 to Form 10-K for the year ended December 31, 2007, are hereby incorporated by reference.*	
	Board of Directors compensatory plans, as described under the caption "General Information—2008 Director Compensation" in IBM's definitive Proxy Statement to be filed with the U.S. Securities and Exchange Commission and delivered to stockholders in connection with the Annual Meeting of Stockholders to be held April 28, 2009, are hereby incorporated by reference.*	
	The IBM Non-Employee Directors Stock Option Plan, contained in Registration Statement 33-60227 on Form S-8, is hereby incorporated by reference.*	
	The IBM Board of Directors Deferred Compensation and Equity Award Plan, a compensatory plan, as amended effective October 28, 2008.*	10.1
	The IBM Supplemental Executive Retention Plan, a compensatory plan, as amended and restated through December 31, 2008.*	10.2
	The IBM Excess 401(k) Plus Plan, a compensatory plan, as amended and restated through December 31, 2008 (formerly the IBM Executive Deferred Compensation Plan contained in Registration Statement No. 333-33692 on Form S-8), which amended and restated plan is hereby incorporated by reference.*	10.3
	TOTOTOTICO.	10.5

 JMS Job Number: 08-30758-1
 Printed: 24-Feb-2009;11:34:05
 (v.214)
 HTML Page: 21

 File: DISK114:[08ZDV1.08ZDV15801]DI15801A.;51
 Created: 23-FEB-2009;16:56
 Chksum: 65416
 Folio: 20

 User: JTAM
 EFW: 2189817
 Client: IBM CORPORATION
 Doc # 1

Reference
Number per
Item 601 of
Regulation S-K
Description of Exhibits

Exhibit Number
in this
Form 10-K

The IBM 401(k) Plus Plan, a compensatory plan, as amended and restated effective as of January 1, 2008, which was filed as Exhibit 10.3 to Form 10-Q for the quarter ended March 31, 2008 (formerly the IBM Tax Deferred Savings Plan, contained in Registration Statement No. 333-09055 on Form S-8), is hereby incorporated by reference.*

The IBM 2003 Employees Stock Purchase Plan, contained in Registration Statement 333-104806 on Form S-8, as amended through April 1, 2005, which was filed as Exhibit 10.3 to Form 10-Q for the quarter ended March 31, 2005, is hereby incorporated by reference.

Form of Noncompetition Agreement, filed as Attachment 1 to Form 8-K dated April 6, 2005, is hereby incorporated by reference.*

The \$10,000,000,000 5-Year Credit Agreement dated as of June 28, 2006, among International Business Machines Corporation, each Subsidiary Borrower, the several banks and other financial institutions from time to time parties to the Credit Agreement, JPMorgan Chase Bank, N.A., as Administrative Agent for the Lenders, and Citibank, N.A., as Syndication Agent, which was filed as Exhibit 10.1 to Form 8-K dated June 29, 2006, is hereby incorporated by reference.

The \$11,500,000,000 Term Loan Agreement dated as of May 25, 2007, among IBM International Group B.V. (the "Borrower"), the several banks and other financial institutions from time to time parties thereto (the "Lenders"), Morgan Stanley Senior Funding, Inc., as administrative agent for the Lenders, Deutsche Bank AG Cayman Islands Branch, as Documentation Agent, and Lehman Commercial Paper, Inc., as Syndication Agent, which was filed as Exhibit 10.1 to Form 10-Q for the quarter ended June 30, 2007, is hereby incorporated by reference.

First Amendment to Term Loan dated as of May 25, 2007, among IBM International Group B.V. (the "Borrower"), the several banks and other financial institutions from time to time parties thereto (the "Lenders"), Morgan Stanley Senior Funding, Inc., as administrative agent for the Lenders, Deutsche Bank AG Cayman Islands Branch, as Documentation Agent, and Lehman Commercial Paper, Inc., as Syndication Agent, which was filed as Exhibit 10.1 to Form 10-Q for the quarter ended March 31, 2008, is hereby incorporated by reference.

The Guaranty Agreement dated as of May 25, 2007, among International Business Machines Corporation ("Guarantor"), for the benefit of the Lenders from time to time party to the \$11,500,000,000 Term Loan Agreement, and in favor of Morgan Stanley Senior Funding, Inc., as administrative agent for the Lenders, which was filed as Exhibit 10.2 to Form 10-Q for the quarter ended June 30, 2007, is hereby incorporated by reference.

 JMS Job Number:
 08-30758-1
 Printed:
 24-Feb-2009;11:34:05
 (v.214)
 HTML Page:
 22

 File:
 DISK114:[08ZDV1.08ZDV15801]DI15801A.;51
 Created:
 23-FEB-2009;16:56
 Chksum:
 475567
 Folio:
 21

 User:
 JTAM
 EFW:
 2189817
 Client:
 IBM CORPORATION
 Doc # 1

Reference Number per Item 601 of Regulation S-K	Description of Exhibits	Exhibit Number in this Form 10-K
riogulation of 11	The Accelerated Share Repurchase Schedule of Standard Terms and	1 VIII 1V 11
	Conditions, which was filed as Exhibit 10.3 to Form 10-Q for the quarter ended June 30, 2007, is hereby incorporated by reference.	
	chaca rane 50, 2007, is necesy incorporated by reference.	
	Form of Parent Guarantee Agreement for Accelerated Stock Repurchase, which was filed as Exhibit 10.4 to Form 10-Q for the quarter ended June 30, 2007, is hereby incorporated by reference.	
(11)	Statement re computation of per share earnings	
	The statement re computation of per share earnings is note R, "Earnings Per Share of Common Stock" on page 102 of IBM's 2008 Annual Report to Stockholders, and is hereby incorporated by reference.	
(12)	Statement re computation of ratios	12
(13)	Annual report to security holders**	13
(13)	1 minual report to security notacis	13
(18)	Letter re change in accounting principles	Not applicable
(19)	Previously unfiled documents	Not applicable
(21)	Subsidiaries of the registrant	21
(22)	Published report regarding matters submitted to vote of security holders	Not applicable
(23.1)	Consent of experts	23.1
(24.1)	Powers of attorney	24.1
(24.2)	Resolutions of the IBM Board of Directors authorizing execution of this report by Powers of Attorney	24.2
(28)	Information from reports furnished to state insurance regulatory authorities	Not applicable
(31.1)	Certification by CEO pursuant to Rule 13A-14(a) or 15D-14(a) of the Securities Exchange Act of 1934, as adopted pursuant to Section 302 of the Sarbanes-Oxley Act of 2002	31.1
(31.2)	Certification by CFO pursuant to Rule 13A-14(a) or 15D-14(a) of the Securities Exchange Act of 1934, as adopted pursuant to Section 302 of the Sarbanes-Oxley Act of 2002	31.2
(32.1)	Certification by CEO pursuant to 18 U.S.C. Section 1350, as adopted pursuant to Section 906 of the Sarbanes-Oxley Act of 2002.	32.1
(32.2)	Certification by CFO pursuant to 18 U.S.C. Section 1350, as adopted pursuant to Section 906 of the Sarbanes-Oxley Act of 2002.	32.2

^{*} Management contract or compensatory plan or arrangement.

^{**} The Performance Graphs, set forth on pages 122 and 123 of IBM's 2008 Annual Report to Stockholders, are deemed to be furnished but not filed.

JMS Job Number: 08-30758-1 File: DISK114:[08ZDV1.08ZDV15801]JA15801A.;18 User: SRIOSA EFW: 2189817

Printed: 24-Feb-2009;11:34:05 Created: 20-FEB-2009;01:50 Client: IBM CORPORATION (v.214) Chksum: 218066 HTML Page: 23 Folio: 22

SIGNATURES

Pursuant to the requirements of Section 13 or 15(d) of the Securities Exchange Act of 1934, the registrant has duly caused this report to be signed on its behalf by the undersigned, thereunto duly authorized.

INTERNATIONAL BUSINESS MACHINES CORPORATION (Registrant)

By: /s/ SAMUEL J. PALMISANO

Samuel J. Palmisano
Chairman of the Board,
President and Chief Executive Officer

Date: February 24, 2009

Pursuant to the requirements of the Securities Exchange Act of 1934, this report has been signed below by the following persons on behalf of the registrant and in the capacities and on the dates indicated.

Signature		<u>Title</u>		<u>Date</u>	
/s/ MARK LOUGHRII Mark Loughridge	/s/ MARK LOUGHRIDGE		ice President, Chief sial Officer	February 24, 2009	
	/s/ JAMES J. KAVANAUGH		sident and Controller	February 24, 2009	
Alain J.P. Belda	Director				
Cathleen Black	Director				
William R. Brody	Director	By:	/s/ Andrew		
Kenneth I. Chenault	Director		Andrew Bonzani <i>Attorney-in-fact</i> February 24, 2009		
Michael L. Eskew	Director				
Shirley Ann Jackson	Director				
Taizo Nishimuro	Director				
James W. Owens	Director				
Joan E. Spero	Director				
Sidney Taurel	Director				
Lorenzo H. Zambrano	Director	22			

 JMS Job Number:
 08-30758-1
 Printed:
 24-Feb-2009;11:34:05
 (v.214)
 HTML Page:
 24

 File:
 DISK114:[08ZDV1.08ZDV15801]JC15801A.;15
 Created:
 20-FEB-2009;01:50
 Chksum:
 730368
 Folio:
 23

 User:
 SRIOSA
 EFW:
 2189817
 Client:
 IBM CORPORATION
 Joc # 1

REPORT OF INDEPENDENT REGISTERED PUBLIC ACCOUNTING FIRM ON FINANCIAL STATEMENT SCHEDULE

To the Stockholders and Board of Directors of International Business Machines Corporation:

Our audits of the consolidated financial statements and of the effectiveness of internal control over financial reporting referred to in our report dated February 24, 2009 appearing in the 2008 Annual Report to Shareholders of International Business Machines Corporation (which report and consolidated financial statements are incorporated by reference in this Annual Report on Form 10-K) also included an audit of the Financial Statement Schedule listed in Item 15(a)(2) of this Form 10-K. In our opinion, this Financial Statement Schedule presents fairly, in all material respects, the information set forth therein when read in conjunction with the related consolidated financial statements.

/s/ PricewaterhouseCoopers LLP PricewaterhouseCoopers LLP New York, New York February 24, 2009
 JMS Job Number:
 08-30758-1
 Printed:
 24-Feb-2009;11:34:05
 (v.214)
 HTML Page:
 25-File:

 File:
 DISK114:[08ZDV1.08ZDV15801]JG15801A.;5
 Created:
 20-FEB-2009;01:50
 Chksum:
 218949
 Folio:
 S-1

 User:
 SRIOSA
 EFW:
 2189817
 Client:
 IBM CORPORATION
 Doc # 1

SCHEDULE II

INTERNATIONAL BUSINESS MACHINES CORPORATION AND SUBSIDIARY COMPANIES VALUATION AND QUALIFYING ACCOUNTS AND RESERVES

For the Years Ended December 31: (Dollars in Millions)

Description	Balance at Beginning of Period	Additions*	Writeoffs	Other**	Balance at End of Period
Allowance For Doubtful Accounts					
2008					
—Current	<u>\$ 549</u>	<u>\$ 170</u>	<u>\$ (92)</u>	\$ 5	\$ 633
—Noncurrent	\$ 59	\$ 138	<u>\$ (19</u>)	\$ 2	\$ 180
2007					
—Current	\$ 543	\$ 79	\$ (112)	\$ 40	\$ 549
—Noncurrent	\$ 48	\$ 23	\$ (18)	\$ 5	\$ 59
2006			·		
—Current	\$ 696	<u>\$ (10)</u>	<u>\$ (177</u>)	\$ 34	\$ 543
—Noncurrent	\$ 63	<u>\$ (2</u>)	\$ (20)	\$ 7	\$ 48
Allowance For Inventory Losses					
2008	\$ 669	\$ 285	\$ (248)	\$ (63)	\$ 643
2007	\$ 612	\$ 315	\$ (308)	\$ 50	\$ 669
2006	\$ 641	\$ 281	\$ (330)	\$ 20	\$ 612
Revenue Based Provisions					
2008	\$ 1,085	\$ 6,145	\$ (6,195)	\$ (52)	\$ 984
2007	\$ 990	\$ 5,812	\$ (5,722)	\$ 5	\$ 1,085
2006	\$ 880	\$ 5,399	\$ (5,205)	\$ (85)	\$ 990

^{*} Additions for Allowance for Doubtful Accounts and Allowance for Inventory Losses are charged to expense and cost accounts, respectively, while Revenue Based Provisions are charged to revenue accounts.

^{**} Primarily comprises currency translation adjustments.

JMS Job Number: 08-30758-1 File: QUICKLINK Printed: 24-Feb-2009;11:34:05 (v.214)HTML Page: Doc # 1 User: CARIASB

EFW: 2189817

Client: IBM CORPORATION

QuickLinks

PART I

Item 1A. Risk Factors

Item 1B. Unresolved Staff Comments

Item 2. Properties

Item 3. Legal Proceedings

Item 4. Submission of Matters to a Vote of Security Holders

PART II

Item 5. Market for the Registrant's Common Equity, Related Stockholder Matters and Issuer Purchases of Equity Securities

Item 6. Selected Financial Data

Item 7. Management's Discussion and Analysis of Financial Condition and Results of Operations

Item 7A. Quantitative and Qualitative Disclosures About Market Risk

Item 8. Financial Statements and Supplementary Data

Item 9. Changes in and Disagreements with Accountants on Accounting and Financial Disclosure

Item 9A. Controls and Procedures

Item 9B. Other Information

PART III

Item 10. Directors, Executive Officers and Corporate Governance

Item 11. Executive Compensation

Item 12. Security Ownership of Certain Beneficial Owners and Management and Related Stockholder Matters

Item 13. Certain Relationships and Related Transactions, and Director Independence

Item 14. Principal Accounting Fees and Services

PART IV

Item 15. Exhibits, Financial Statement Schedules

SIGNATURES

REPORT OF INDEPENDENT REGISTERED PUBLIC ACCOUNTING FIRM ON FINANCIAL STATEMENT

SCHEDULE

SCHEDULE II

INTERNATIONAL BUSINESS MACHINES CORPORATION AND SUBSIDIARY COMPANIES VALUATION AND

QUALIFYING ACCOUNTS AND RESERVES For the Years Ended December 31: (Dollars in Millions)

 JMS Job Number:
 08-30758-1

 File:
 [08ZDV15801]DOCUMENT-END

 User:
 CARIASB
 EFW:
 2189817

Printed: 24-Feb-2009;11:34:05 Created: N/A Client: IBM CORPORATION

(v.214)

HTML Page:

</TEXT> </DOCUMENT> Doc # 1

 JMS Job Number: 08-30758-1
 Printed: 24-Feb-2009;11:34:05
 (v.214)
 HTML Page:

 File: [08ZDV15801]DOCUMENT-BEGIN
 Created: N/A
 N/A
 Doc # 2

 User: CARIASB
 EFW: 2189817
 Client: IBM CORPORATION
 Doc # 2

<DOCUMENT>
<TYPE> EX-10.1
<DESCRIPTION> Exhibit 10.1
<FILENAME> a2189817zex-10_1.htm
<TEXT>

HTML Page: 1 JMS Job Number: 08-30758-3 Printed: 24-Feb-2009;11:34:05 (v.214)File: DISK114:[08ZDV3.08ZDV15803]30758-3-KG_ZDV15803.CHC Chksum: 953484 Created: Jan 14 01:32 2009

Folio: 1 User: CARIASB EFW: 2189817 Client: IBM CORPORATION Doc #

EXHIBIT 10.1

Note: This exhibit reflects amendments to the IBM Board of Directors Deferred Compensation and Equity Award Plan (DCEAP) to bring the plan into compliance with Section 409A of the Internal Revenue Code.

IBM Board of Directors

Deferred Compensation and Equity Award Plan

ARTICLE I. Purpose

International Business Machines Corporation ("IBM") established the Deferred Compensation and Equity Award Plan (the "Plan") to enable members of the Board of Directors (the "Board") who are not then IBM employees ("Outside Directors") to defer receipt of compensation for the services of Outside Directors to later years and to provide part of the compensation for the services of Outside Directors in a promise to deliver shares of IBM Capital Stock ("Shares").

ARTICLE II. Maintenance of Records

IBM shall maintain two bookkeeping accounts for each Outside Director, a Cash Account and a Promised Fee Shares Account, which shall be credited in accordance with the terms of this Plan and the elections of each Outside Director pursuant to this Plan.

ARTICLE III. Payment and Deferral of Fees

Payment in Deferred Shares; Amounts Accrued Under Retirement Plan (a)

Sixty percent of the annual retainer fees to be earned by each Outside Director ("Fees") shall be payable in the form of a promise by IBM to deliver Shares ("Promised Fee Shares") pursuant to ARTICLE V hereof. The Payment of such Promised Fee Shares shall be deferred until the Outside Director ceases to be a member of the Board.

Notwithstanding anything herein to the contrary, the Promised Fee Shares included in the Promised Fee Shares Accounts of the Outside Directors pursuant to the resolutions adopted by the Board on January 30, 1996, with respect to the elimination of retirement payments to Outside Directors shall be payable solely in cash in accordance with the provisions of ARTICLE V hereof. The payment of such Promised Fee Shares shall be deferred until the Outside Director ceases to be a member of the Board. Payment shall be made at that time only to those Outside Directors who have served five or more years as a Board member, subject to the discretion of the board.

HTML Page: 2 JMS Job Number: 08-30758-3 Printed: 24-Feb-2009;11:34:05 (v.214)Chksum: 742929 Folio: 2 Created: Jan 14 01:32 2009 Client: IBM CORPORATION Doc#

File: DISK114:[08ZDV3.08ZDV15803]30758-3-KG_ZDV15803.CHC User: CARIASB EFW: 2189817

(b) Eligibility and Election

Any Outside Director may elect to defer receipt of all or any portion of the remainder of the Fees to be earned by such Outside Director by indicating such election to the Secretary of IBM on an Election Form supplied by the Secretary ("Deferral Election"). The Outside Director's election must specify (i) the portion of such Fees to be deferred and (ii) the choice of deferral in cash or Promised Fee Shares, pursuant to ARTICLE V hereof.

"Election Term" shall mean the period beginning on January 1 of any calendar year and ending on December 31 of such year, provided, however that if an Outside Director joins or leaves the Board during such year, the Election Term shall begin or end on the date such director joins or leaves the Board, as the case may

(c) Credit for Amounts Deferred

- The Cash Account will be credited with the amount of Fees accrued and deferred as cash (such credit to be made when such Fees become payable), plus interest at an annual rate equal to the average of the first 26-week Treasury Bill issued in January and July of each year, computed from the date such Fees would have been paid had they not been deferred.
- The Promised Fee Shares Account will be credited with the number of Shares, including fractions, which could have been purchased had the amount of the Fees accrued and deferred as Promised Fee Shares been used to purchase Shares on the date such Fees would have been paid had they not been deferred, at a price equal to Fair Market Value on such date.
- "Fair Market Value" shall be the average of the high and low prices of Shares on the New York Stock Exchange on the date in question, or if no sales of Shares were made on said Exchange on that date, the average of the high and low prices reported for the preceding day on which sales of Shares were made on said Exchange.
- (iv) Promised Fee Shares do not have voting rights.

 JMS Job Number: 08-30758-3
 Printed: 24-Feb-2009;11:34:05
 (v.214)
 HTML Page: 3

 File: DISK114:[08ZDV3.08ZDV15803]30758-3-KG_ZDV15803.CHC
 Created: Jan 14 01:32 2009
 Chksum: 82910
 Folio: 3

 User: CARIASB
 EFW: 2189817
 Client: IBM CORPORATION
 Doc # 2

(d) Advance Notice of Election

An Outside Director shall make a Deferral Election no later than 30 days after the effective date of initial election to the Board. Each Outside Director that does not provide notice to the Secretary of a Deferral Election in accordance with the preceding sentence will be deemed to have elected to defer receipt of all Fees (other than Fees automatically deferred) in the form of Promised Fee Shares.

(e) <u>Duration of Election</u>

Each Deferral Election is irrevocable with respect to the then current Election Term. Any modification or termination of a Deferral Election by an Outside Director must be made in writing to the Secretary of IBM within 30 days prior to the end of the then current Election Term and will become effective for the subsequent Election Term. A Deferral Election shall continue from Election Term to Election Term unless the Outside Director submits either (i) a written request to modify or terminate that election or (ii) a new Election Form, in each case in accordance herewith.

(f) Financial Hardship

In the event that an Outside Director incurs a severe financial hardship, the Outside Director's Deferral Election (including a deemed election pursuant to Article III(d) hereof) may be cancelled by the Outside Director upon written request approved by the Board (or an authorized Committee of the Board); in such case, the Outside Director shall be deemed to have elected to receive cash payment of Fees (other than Fees automatically deferred) for the remainder of the Election Term. Such severe financial hardship must be caused by an accident, illness, or other unforeseeable emergency beyond the control of the Outside Director in accordance with applicable regulations and related authority. The Outside Director may then make a Deferral Election for any subsequent Election Term in accordance with Article III(e) hereof.

ARTICLE IV. Dividends, Distributions and Adjustments

Whenever a cash dividend or any other distribution is paid with respect to Shares, the Promised Fee Shares Account of each Outside Director shall be credited with an additional number of Promised Fee Shares, equal to the number of Shares, including fractional Shares, that could have been purchased had such dividend or other distribution been paid on each Promised Fee Share in the Promised Fee Shares Account (on the record date for such dividend or distribution) and the amount of such dividend or value of such other distribution been used to acquire additional Shares at the Fair Market Value on the date such dividend or other distribution is paid. The value of any such other distribution on or related to Shares shall, at the option of the Board

 JMS Job Number: 08-30758-3
 Printed: 24-Feb-2009;11:34:05
 (v.214)
 HTML Page: 4

 File: DISK114:[08ZDV3.08ZDV15803]30758-3-KG_ZDV15803.CHC
 Created: Jan 14 01:32 2009
 Chksum: 119403
 Folio: 4

 User: CARIASB
 EFW: 2189817
 Client: IBM CORPORATION
 Doc # 2

(or an authorized Committee of the Board), be either determined by the Board or independently established.

The number of Promised Fee Shares shall be fully adjusted upon the occurrence of any stock split, stock dividend, recapitalization, merger or similar event, and shall be appropriately adjusted for the value (determined in the manner provided above with respect to distributions) of any right, privilege or opportunity provided or offered by IBM to holders of Shares.

ARTICLE V. <u>Delivery</u>

Delivery of amounts from the Cash Account and Shares from the Promised Fee Shares

Account will be made to an Outside Director promptly (no later than 90 days) after the date on which the Outside Director ceases to be a member of the Board; <u>provided</u>, that when an Outside Director terminates service on account of any act of (i) fraud or intentional misrepresentation or (ii) embezzlement, misappropriation or conversion of assets or opportunities of IBM or any direct or indirect majority-owned subsidiary of IBM, any Shares that were converted to Promised Fee Shares and credited to such Outside Director's Promised Fee Shares Account upon termination of the Restricted Equity Award Plan (as such Shares may have been increased as a result of any dividend, distribution or adjustment in accordance with ARTICLE IV) shall be forfeited.

In the event of an Outside Director's death, such Outside Director's estate or beneficiaries, as appropriate, shall be paid (no later than 90 days after such death) the amount credited to his or her Cash Account and an amount equal to the Fair Market Value on the date of death of the Promised Fee Shares credited to his or her Promised Fee Shares Account.

Upon becoming entitled to receive Shares, an Outside Director may elect to receive in lieu thereof a cash payment. Such cash payment shall be equal to the Fair Market Value of the Shares on the first day after the date on which the Director ceases to be a member of the Board.

In any case when Shares are to be delivered, a cash payment will be so made in lieu of delivering a fractional share.

 JMS Job Number: 08-30758-3
 Printed: 24-Feb-2009;11:34:05
 (v.214)
 HTML Page: 5

 File: DISK114:[08ZDV3.08ZDV15803]30758-3-KG_ZDV15803.CHC
 Created: Jan 14 01:32 2009
 Chksum: 884186
 Folio: 5

 User: CARIASB
 EFW: 2189817
 Client: IBM CORPORATION
 Doc # 2

ARTICLE VI. Source of Shares

45,000 Shares as of July 27, 1993, plus an additional 25,000 Shares as of May 1, 1994, and as of each May 1 thereafter, shall be reserved and authorized for delivery under the Plan from time to time. These Shares may be provided from newly-issued or repurchased Shares. If any change is made in the number of Shares outstanding or in the rights of such outstanding Shares (such as by stock split, stock dividend, combination or reclassification, recapitalization, merger or similar event), the Board (or an authorized Committee of the Board) may make such adjustments in the number of or rights relating to Shares authorized to be delivered pursuant to the Plan as the Board (or such Committee) determines is equitable to preserve the respective rights of the participants in the Plan. Shares forfeited under the Plan or settled in cash in lieu of delivery shall not reduce the number of Shares authorized under the Plan and shall not be deemed to have been delivered under the Plan; provided, that the number of Shares settled in cash in lieu of delivery shall not exceed the cumulative number of Shares authorized for delivery under the Plan (without deduction for Shares delivered).

ARTICLE VII. Alienability

No amount due or payable under the Plan or any interest in the Plan shall be subject in any manner to alienation, sale, transfer, assignment, pledge, attachment, garnishment, lien, levy or like encumbrance. No such amount shall in any manner be liable for or subject to the debts or liability of any Outside Director. Prior to delivery of Shares by IBM pursuant to ARTICLE V, no director shall have any right to transfer or assign any Shares, or any right to receive any Share, credited to him under this Plan. Any purported assignment shall be null and void.

ARTICLE VIII. Outside Director's Rights Unsecured

The right of an Outside Director to receive any cash payment or Shares hereunder shall rank as an unsecured claim against IBM. Assets that may be set aside for IBM's convenience with respect to the Plan shall not in any way be held in trust for, or be subject to any prior claim by, an Outside Director or beneficiary.

ARTICLE IX. <u>Amendment and Termination</u>

The Board or any authorized Committee of the Board may at any time terminate, and may at any time and from time to time and in any respect amend the Plan for any reason.

Amended: October 28, 2008

 JMS Job Number:
 08-30758-1

 File:
 [08ZDV15801]DOCUMENT-END

 User:
 CARIASB
 EFW:
 2189817

Printed: 24-Feb-2009;11:34:05 Created: N/A Client: IBM CORPORATION

(v.214)

HTML Page:

Doc # 2

</TEXT>
</DOCUMENT>

 JMS Job Number: 08-30758-1
 Printed: 24-Feb-2009;11:34:05
 (v.214)
 HTML Page:

 File: [08ZDV15801]DOCUMENT-BEGIN
 Created: N/A
 N/A
 Doc # 3

 User: CARIASB
 EFW: 2189817
 Client: IBM CORPORATION
 Doc # 3

<DOCUMENT>
<TYPE> EX-10.2
<DESCRIPTION> Exhibit 10.2
<FILENAME> a2189817zex-10_2.htm
<TEXT>

 JMS Job Number:
 08-30758-3
 Printed:
 24-Feb-2009;11:34:05
 (v.214)
 HTML Page:
 1

 File:
 DISK114:[08ZDV3.08ZDV15803]30758-3-KK-01_ZDV15803.CHC
 Created:
 Jan 27 21:45 2009
 Chksum:
 757675
 Folio:

 User:
 CARIASB
 EFW:
 2189817
 Client:
 IBM CORPORATION
 Job 4

Exhibit 10.2

<u>Note</u>: This exhibit reflects amendments to the IBM Supplemental Executive Retention Plan to bring the plan into compliance with Section 409A of the Internal Revenue Code.

IBM SUPPLEMENTAL EXECUTIVE RETENTION PLAN

Effective January 1, 2009

(As Amended Through December 31, 2008)

 JMS Job Number:
 08-30758-3
 Printed:
 24-Feb-2009;11:34:05
 (v.214)
 HTML Page:
 2

 File:
 DISK114:[08ZDV3.08ZDV15803]30758-3-KK-01_ZDV15803.CHC
 Created:
 Jan 27 21:45 2009
 Chksum:
 145343
 Folio:

 User:
 CARIASB
 EFW:
 2189817
 Client:
 IBM CORPORATION
 Doc # 3

Table of Contents

Article 1 - Purpose	1
Article 2 - Definitions	1
Article 3 - Coverage and Effect	5
Article 4 - Management and Administration	7
Article 5 - Claims Procedure	8
Article 6 - Service Credit	8
A. Non-U.S. Service	8
B. Service Credit for Leaves of Absence	8
Article 7 - Entitlement to Benefits	10
Article 8 - SERP Benefits	10
A. Formula	10
B. Reduction for Benefits Payable Prior to Age 60	11
C. Form and Method of Payment	11
C. Form and Method of Payment	12
D. Effective Date of Election	12
E. Revocation of Election	13
Article 9 — Preretirement Survivor Annuity	13
Article 10 - Suspension of Benefits For Re-Employed participants	13
Article 11 - Forfeiture	14
A. Detrimental Activities	14
B. Forfeiture and Rescission	14
Article 12 - Information For Benefit Calculations	15
Article 13 — Non-Alienation Of Benefits	15
Article 14 — Withholding Taxes	15
Article 15 — Distributions To Minors And Incompetents	15
Article 16 — No Right TO Employment	16
Article 17 — Unfunded Plan	16
Article 18 - Miscellaneous	16
A. Construction	16
B. Severability	16
C. Titles and Headings Not to Control	16
D. Complete Statement of the Plan	17
E. Booklets and Brochures	17
Article 19 — Situs Of Plan; Governing Law	17
Appendix A - Transition Rules	18
Appendix B - IBM Supplemental Executive Retirement Plan (the Prior Plan)	19
Article 1 - Purpose	20
Article 2 - Definitions	20
Article 3 — Coverage and Effect	22
Article 4 — Management and Administration	23
Article 5 — Claims Procedure	24
Article 6 — Service Credit	24
A. Foreign Service	24
B. Service Credit for Leaves of Absence	25
C. Other Service Credit	25
Article 7 — Retirement Date and Commencement of Benefits	25
A. Foreign Service	25
B. Early Retirement Date	25
C. Commencement of SERP Benefits	26
Article 8 — SERP Benefits	26
A. Normal Retirement Benefit	26
B. SERP Benefit	27
C. Form and Method of Payment	28

 JMS Job Number:
 08-30758-3
 Printed:
 24-Feb-2009;11:34:05
 (v.214)
 HTML Page:
 3

 File:
 DISK114:[08ZDV3.08ZDV15803]30758-3-KK-01_ZDV15803.CHC
 Created:
 Jan 27 21:45 2009
 Chksum:
 387363
 Folio:

 User:
 CARIASB
 EFW:
 2189817
 Client:
 IBM CORPORATION
 Doc # 3

D. Effective Date of Election	29
E. Revocation of Election	29
F. SERP Benefits for Disabled Participants	29
Article 9 — Preretirement Spousal Annuity	30
Article 10 — Suspension of Benefits for Reemployed Retired Participants	30
Article 11 - Forfeitures	31
A. Competitive or Prejudicial Conduct	31
B. Disclosure of Confidential Information	31
C. Disclosure and Assignment of Rights	31
D. Forfeiture and Rescission	32
Article 12 - Information for Benefits Calculations	32
A. Incomplete or Incorrect Information	32
B. Overpayments	32
Article 13—Alienation of Benefits	33
Article 14 — Withholding Taxes	33
Article 15 — Distributions to Minors and incompetents	33
Article 16 — No Right to Employment	34
Article 17 — Unfunded Plan	34
Article 18 - Miscellaneous	34
A. Construction	34
B. Severability	34
C. Titles and Headings Not to Control	34
D. Complete Statement of Plan	35
E. Booklets and Brochures	35
Article 19 — Situs of Plan; Governing Law	35
Appendix C — PwC SERP	36
Appendix D — IBM SECTION 409A UMBRELLA DOCUMENT	48

 JMS Job Number: 08-30758-3
 Printed: 24-Feb-2009;11:34:05
 (v.214)
 HTML Page: 4

 File: DISK114:[08ZDV3.08ZDV15803]30758-3-KK-01_ZDV15803.CHC
 Created: Jan 27 21:45 2009
 Chksum: 634840
 Folio: 1

 User: CARIASB
 EFW: 2189817
 Client: IBM CORPORATION
 Doc # 3

ARTICLE 1 - Purpose

International Business Machines Corporation, a New York corporation, has established the IBM Supplemental Executive Retention Plan (the "SERP" or the "Plan") with the intention of attracting and retaining executives whose skills and talents are important to IBM's operations by providing a monthly post-employment income that supplements benefits under the IBM Personal Pension Plan and the IBM Excess Personal Pension Plan.

ARTICLE 2 - Definitions

- a. 409A Designated Payment Date the date on which payment is designated to begin to be paid pursuant to Section 8.D.
- b. 409A First Issue Date means the date on which a benefit from the Plan actually begins to be paid to a Participant or, in the case of a pre-retirement death benefit, to the Participant's Beneficiary. The 409A First Issue Date is the 409A Designated Payment Date or any later date specified in the Plan that is treated as paid on the 409A Designated Payment Date in accordance with Treasury Regulation section 1.409A-3(d), which permits payment to be made within thirty days before the date specified in the Plan and later within the same calendar year, or, if later, within 2-1/2 months following the date specified in the Plan, provided that the Participant is not permitted to designate the taxable year of payment.
- c. 409A Key Employee a specified employee under section 409A of the Code, determined as described in the IBM Section 409A Umbrella Document attached to this Plan as APPENDIX D.
- d. 409A Separation from Service a separation from service under section 409A of the Code (including the good faith compliance standard in effect before January 1, 2009), determined as described in the IBM Section 409A Umbrella Document attached to this Plan as APPENDIX D.
- e. Actuarial Equivalent when comparing a benefit differing in time, period or manner of payment from another benefit, having the same value (as of the relevant Annuity Commencement Date unless otherwise specified in the Plan) as determined by the Plan Administrator based on the actuarial assumptions specified under the term "Actuarial Equivalent" in Section 2.1 of the IBM Personal Pension Plan.
- f. Annuity Commencement Date the first day of the month following a Participant's 409A Separation from Service, which is the date as of which SERP Benefits are calculated.

 JMS Job Number: 08-30758-3
 Printed: 24-Feb-2009;11:34:05
 (v.214)
 HTML Page: 5

 File: DISK114:[08ZDV3.08ZDV15803]30758-3-KK-01_ZDV15803.CHC
 Created: Jan 27 21:45 2009
 Chksum: 619393
 Folio: 2

 User: CARIASB
 EFW: 2189817
 Client: IBM CORPORATION
 Doc # 3

g. Annuity Election Period - the period during which a Participant may elect among actuarially equivalent annuities in accordance with Treasury Regulation section 1.409A-2(b)(2)(ii). The Annuity Election Period begins 180 days before a Participant's 409A Separation from Service Date and ends on the first day of the second month following the 409A Separation from Service Date.

- h. Beneficiary a person who is designated by a Participant or by the terms of the Plan to receive a SERP Benefit under the Plan in respect of a deceased Participant. A Beneficiary shall not be considered a Participant by virtue of this definition.
- i. Benefit Service an Executive's Continuous Service while a Regular Employee or a Leave of Absence Employee and while accruing benefits under the IBM Personal Pension Plan or any predecessor plan, rounded to the next completed month, except that Benefit Service shall not exceed 35 years and shall not include periods of Continuous Service that occur prior to the latest date of hire or rehire with IBM except as provided in ARTICLE 6 hereof.
- j. Board the Board of Directors of IBM.
- k. Choice 1 Employee an individual who is defined as a Choice 1 Employee under the IBM Personal Pension Plan
- 1. Code the Internal Revenue Code of 1986, as amended from time to time. All citations to sections of the Code are to such sections as they may from time to time be amended or renumbered.
- m. Compensation salary and recurring payments under any form of variable compensation plan (such as the Variable Pay Program and the Annual Incentive Program but not any Long-Term Incentive Plan) in the Plan Year when earned, even if such amounts are paid after the Participant terminates employment.
 Compensation includes additional compensation, including but not limited to payments for nonscheduled workdays, overtime and shift premium.

Effective on or after July 1, 1999, for a Participant who is a Sales Executive assigned commission targets (or similar results-based compensation targets, as designated by the Company), and effective on and after January 1, 2000 for any other Participant assigned commission targets (or similar results-based compensation targets, as designated by the Company), Compensation shall equal the sales plan target commission established for such a Participant based on the respective incentive plan payout tables, and is credited monthly on a pro rata basis.

Neither separation allowances, special termination incentives, payments under any individually-negotiated separation arrangement, special awards, cash in lieu of accrued unused vacation, nor deferred and accrued vacation payments to terminating Employees shall be considered Compensation. Compensation shall include only such additional items as are specifically approved by the Committee.

 JMS Job Number: 08-30758-3
 Printed: 24-Feb-2009;11:34:05
 (v.214)
 HTML Page: 6

 File: DISK114:[08ZDV3.08ZDV15803]30758-3-KK-01_ZDV15803.CHC
 Created: Jan 27 21:45 2009
 Chksum: 620647
 Folio: 3

 User: CARIASB
 EFW: 2189817
 Client: IBM CORPORATION
 Doc # 3

Otherwise eligible compensation deferred or reduced under the provisions of Section 125, 129, 132(f)(4), or 401(k) of the Code and amounts deferred under the IBM Executive Deferred Compensation Plan, or any predecessor or successor plan thereto (in the year the amounts are deferred instead of being paid) are included in this definition.

Compensation shall not include amounts paid under the LTD Plan.

- n. Continuous Service service that is defined as Continuous Service under the IBM Personal Pension Plan except as provided in ARTICLE 6 hereof.
- o. Default Annuity Form the form of annuity paid to a Participant who is entitled to an annuity form of benefit under the Plan and does not affirmatively elect the type of annuity. e.g., a single life annuity or joint and survivor annuity. The Default Annuity Form is an annuity for the life of the Participant, except, if the Participant is married or has a Domestic Partner on the Annuity Commencement Date, the Excess Default Annuity Form is a joint and 50% survivor annuity with the Participant's Spouse or Domestic Partner as the survivor annuitant.
- Domestic Partner an individual who is defined as the Domestic Partner of a Participant under the IBM Personal Pension Plan.
- q. Domestic Subsidiary a Subsidiary organized and existing under the laws of the United States or any state, territory or possession thereof, provided, however, that the Plan shall not be deemed to cover the employees of any Domestic Subsidiary unless so authorized by the chief human resources officer of IBM.
- r. Early Retirement Date a date that is defined as an Early Retirement Date under the IBM Personal Pension Plan.
- s. Eligibility Service an Executive's Continuous Service while a Regular Employee or a Leave of Absence Employee, truncated to years and completed months, except that Eligibility Service shall not include periods of Continuous Service that occur prior to the latest date of hire or rehire with IBM except as provided in ARTICLE 6 hereof.
- t. ERISA the Employee Retirement Income Security Act of 1974, as amended from time to time.
- Executive a Regular Employee who is classified as an Executive in the sole discretion of the Company's chief human resources officer.
- v. Executive Compensation and Management Resources Committee (also, the "Committee") the Executive Compensation and Management Resources Committee of the Board or such other persons or group as said Board may appoint to serve as the Committee.

 JMS Job Number: 08-30758-3
 Printed: 24-Feb-2009;11:34:05
 (v.214)
 HTML Page: 7

 File: DISK114:[08ZDV3.08ZDV15803]30758-3-KK-01_ZDV15803.CHC
 Created: Jan 27 21:45 2009
 Chksum: 228979
 Folio: 4

 User: CARIASB
 EFW: 2189817
 Client: IBM CORPORATION
 Doc # 3

w. IBM or Company - International Business Machines Corporation and its Domestic Subsidiaries, excluding foreign offices of IBM except as otherwise provided in these Articles.

- x. IBM Personal Pension Plan the Plan which amends and restates the terms of the IBM Retirement Plan effective as of January 1, 1995.
- y. IBM Retirement Plan the retirement plan established by IBM pursuant to a resolution of its Board effective December 18, 1945, as amended from time to time which was amended and superseded by the IBM Personal Pension Plan.
- z. Leave of Absence Employee an individual who commences a leave of absence granted under IBM's various leave programs then in effect, who is a Regular Employee immediately before such leave of absence and who resumes the status of a Regular Employee for at least 30 consecutive days immediately following the completion of the leave of absence. An individual who is on a bridge leave is not a Leave of Absence Employee.
- aa. Non-U.S. Service service with a Subsidiary other than a Domestic Subsidiary or with a branch of IBM or of a Domestic Subsidiary that operates principally outside the United States, its territories or possessions.
- bb. Normal Retirement Date the date that is defined as the Normal Retirement Date under the IBM Personal Pension Plan.
- cc. Offset Amount the annual single life annuity described in Section A of ARTICLE 8.
- dd. Participant an Executive who meets the requirements of ARTICLE 3, or a former Executive who is receiving SERP Benefits pursuant to the provisions of the Plan. A Participant in the Plan shall not be deemed a participant in any Plan amendment nor have standing to make a claim for benefits under any Plan amendment except to the degree any such amendment specifically grants benefits to such Participant.
- ee. Pay (i) the annual average of the Participant's Compensation during the last 60 months in which Continuous Service is earned, or (ii) the highest annual average of the Participant's Compensation during any five consecutive calendar years in which Continuous Service is earned, whichever is greater.
- ff. Pay Threshold \$250,000; provided that effective January 1, 2000 and each subsequent January 1, the Pay Threshold in effect on the preceding December 31 shall be increased by 5%, rounded to the nearest \$100. The Pay Threshold described in the preceding sentence may be increased by any additional amount, and effective as of any date, by IBM's chief human resources officer in his or her sole discretion.

 JMS Job Number: 08-30758-3
 Printed: 24-Feb-2009;11:34:05
 (v.214)
 HTML Page: 8

 File: DISK114:[08ZDV3.08ZDV15803]30758-3-KK-01_ZDV15803.CHC
 Created: Jan 27 21:45 2009
 Chksum: 495965
 Folio: 5

 User: CARIASB
 EFW: 2189817
 Client: IBM CORPORATION
 Doc # 3

gg. Personal Pension Account - the account that is defined as the Personal Pension Account under the IBM Personal Pension Plan.

- hh. Plan Administrator a person or a committee appointed pursuant to ARTICLE 4 which shall be responsible for overseeing reporting, disclosure, record keeping, claims review and related administrative matters under the Plan. If a committee is appointed to serve as the Plan Administrator, any one of the members of the committee may act individually on behalf of the committee to fulfill the committee's duties as Plan Administrator.
- ii. Plan Year the calendar year.
- jj. Prior Plan the IBM Supplemental Executive Retirement Plan as in effect on June 30, 1999, a copy of which is appended as APPENDIX B and which remains in effect only as described in APPENDIX A.
- kk. Qualifying Leave a "Qualifying Leave" as defined in the IBM Excess Personal Pension Plan.
- II. Regular Employee an employee who is defined as a Regular Employee under the IBM Personal Pension Plan.
- mm. SERP Benefit a single payment or series of monthly payments made or due under the Plan.
- nn. Spouse a person who, on the earlier of (i) the date of the Participant's death while employed by IBM or (ii) the Participant's Annuity Commencement Date, is the husband or wife of a Participant, according to the marriage laws of the state (or country) of the Participant's domicile.
- oo. Subsidiary a corporation, or other form of business organization, the majority interest of which is owned, directly or indirectly, by IBM.

ARTICLE 3 - Coverage and Effect

A. This Plan amends and restates the terms of the Plan, effective January 1, 2009. However, benefits that commenced under the Plan before January 1, 2005, shall be not be subject to this Plan document but instead shall be subject to the terms of the Plan in effect on October 3, 2004 (taking into account any subsequent amendments to the extent that such amendments do not constitute a material modification within the meaning of section 409A of the Code). A Regular Employee who is an Executive employed by IBM on the United States payroll, and whose Pay after June 30, 1999 equals or exceeds the Pay Threshold shall be a Participant in the Plan, except as provided in Section B of this Article 3. A Regular Employee who is described in APPENDIX C (relating to certain former partners of PwC) shall also be a Participant in the Plan, but such a Regular Employee's SERP Benefits under the Plan shall be described solely in APPENDIX C.

 JMS Job Number:
 08-30758-3
 Printed:
 24-Feb-2009;11:34:05
 (v.214)
 HTML Page:
 9

 File:
 DISK114:[08ZDV3.08ZDV15803]30758-3-KK-01_ZDV15803.CHC
 Created:
 Jan 27 21:45 2009
 Chksum:
 68055
 Folio:
 6

 User:
 CARIASB
 EFW:
 2189817
 Client:
 IBM CORPORATION
 Doc # 3

B. Notwithstanding any other provision to the contrary, effective on and after May 1, 2004, an individual shall not be entitled to a SERP Benefit unless the individual would otherwise be entitled to a SERP Benefit under the terms of the Plan or any applicable appendix, and:

- (1) The individual is a former Executive who is receiving a SERP Benefit as of April 30, 2004 pursuant to the provisions of the Plan, or is a Participant who received a SERP Benefit that is suspended as of May 1, 2004 under ARTICLE 10,
- (2) The individual is entitled to a SERP Benefit under APPENDIX A and B, or C, or
- (3) The individual (a) is an Executive throughout the period commencing on April 30, 2004 and ending on his or her termination of employment with IBM, and (b) has Pay as of December 31, 2003 of at least \$319,100, or has an annualized base salary and target incentive compensation as of May 1, 2004 of at least \$319,100.
- C. Notwithstanding any other provision to the contrary other than the last paragraph of ARTICLE C5.A. (relating to the PwC SERP Participants with Prior C&L Legacy Annual SERP Benefits under Exhibit II), effective as of the close of business on December 20, 2005:
 - (1) No individual shall accrue any benefits under the Plan after December 31, 2007. Thus, no individual shall experience an increase or decrease in any retirement, ancillary, or other benefit he or she had already earned or accrued under the Plan as of December 31, 2007, except as provided in this paragraph. The amount of an individual's SERP Benefit shall be determined without regard to any change after December 31, 2007, in the individual's Pay, the individual's service, the Pay Threshold, the Earnings Threshold or the Breakpoint, provided, however, that any change in the individual's age and service shall be taken into account for purposes of determining the individual's eligibility to receive a SERP Benefit. An individual is not considered to experience an increase or decrease in any SERP Benefit for purposes of this paragraph merely because the SERP Benefit (including the determination of any offset for the benefit payable under the IBM Personal Pension Plan or the IBM Excess Personal Pension Plan) is adjusted because of the time or form of payment. Notwithstanding the foregoing, an individual's SERP Benefit on or after January 1, 2008, may decrease to the extent that the offset for benefits under the IBM Personal Pension Plan or IBM Excess Personal Pension Plan is increased because of additional accruals after December 31, 2007.
 - (2) If the SERP Benefit begins to be paid during 2006, the Pay Threshold shall be \$386,100 and if the SERP Benefit begins to be paid after 2006, the Pay Threshold shall be \$405,400. With respect to the formula in APPENDIX B, if the SERP Benefit begins to be paid during 2006, the Breakpoint shall be \$296,600 and the Earnings Threshold shall be \$160,000, and if the SERP Benefit begins to be paid after 2006, the Breakpoint shall be \$311,400 and the Earnings Threshold shall be \$160,000.

 JMS Job Number: 08-30758-3
 Printed: 24-Feb-2009;11:34:05
 (v.214)
 HTML Page: 10

 File: DISK114:[08ZDV3.08ZDV15803]30758-3-KK-01_ZDV15803.CHC
 Created: Jan 27 21:45 2009
 Chksum: 271863
 Folio: 7

 User: CARIASB
 EFW: 2189817
 Client: IBM CORPORATION
 Doc # 3

ARTICLE 4 - Management and Administration

The Plan may be amended from time to time for any purpose permitted by law or terminated at any time by written resolution of the Board or the Committee, but only if the Committee's action is not materially inconsistent with a prior action of the Board. The authority to amend or terminate the Plan shall include the authority to amend the procedure for amending or terminating the Plan and the authority to amend or terminate any related instrument or agreement.

The following persons and groups of persons shall severally have the authority to control and manage the operation and administration of the Plan as herein delineated: (a) the Board, (b) the Committee, (c) IBM's chief human resources officer, and (d) the Plan Administrator and each person on any committee serving as the Plan Administrator. Each person or group of persons shall be responsible for discharging only the duties assigned to it by the terms of the Plan.

The Board shall be responsible only for designating those persons who will serve on the Committee and for approving any resolution to terminate the Plan.

The Committee may, pursuant to a duly adopted resolution, delegate to IBM's chief financial officer, chief human resources officer, or Treasurer, the Plan Administrator and/or any other officer or employee of IBM, authority to carry out any decision, directive or resolution of the Committee.

The Committee shall appoint one or more executives employed by IBM to serve as Plan Administrator or as a committee to fulfill the function of Plan Administrator. The Plan Administrator shall have the full power and authority, in its sole discretion: (a) to promulgate and enforce such rules and regulations as it shall deem necessary or appropriate for the administration of the Plan; (b) to adopt any amendments to the Plan that are required by law; (c) to interpret the Plan consistent with the terms and intent thereof; (d) to resolve any possible ambiguities, inconsistencies and omissions in the Plan; and (e) to determine eligibility for SERP Benefits and the form, amount, and timing of SERP Benefits in accordance with the provisions of the Plan. All such actions shall be conclusive provided they are in accordance with the terms and intent of the Plan and the Plan Administrator shall on a regular basis report such actions to the Committee. Additionally, IBM's chief human resources officer shall appoint and designate such other IBM employees as may be needed to provide adequate staff services to the Committee and the Plan Administrator.

The Committee and/or the Plan Administrator may engage the services of accountants, attorneys, actuaries, consultants and such other professional personnel as they deem necessary or advisable to assist them in fulfilling their responsibilities under the Plan. The Committee, the Plan Administrator, and their delegates and assistants shall be entitled to act on the basis of all tables, valuations, certificates, opinions and reports furnished by such professional personnel.

To the maximum extent permitted by IBM's by-laws, IBM shall indemnify each member of the Committee, the Plan Administrator, and each director, officer, and employee or agent of the Company against any expenses and liabilities that such person may incur as a result of any act or failure to act, in good faith, by such person in relation to the Plan.

 JMS Job Number: 08-30758-3
 Printed: 24-Feb-2009;11:34:05
 (v.214)
 HTML Page: 11

 File: DISK114:[08ZDV3.08ZDV15803]30758-3-KK-01_ZDV15803.CHC
 Created: Jan 27 21:45 2009
 Chksum: 810363
 Folio: 8

 User: CARIASB
 EFW: 2189817
 Client: IBM CORPORATION
 Doc # 3

ARTICLE 5 - Claims Procedure

IBM's Executive Compensation Department is responsible for advising Participants and Beneficiaries of their SERP Benefits under the Plan. If a Participant or Beneficiary or putative Participant or Beneficiary believes he or she is entitled to SERP Benefits and has not received them, the Participant or Beneficiary must submit a written claim to the Executive Compensation Department, IBM Corporation, New Orchard Road, Armonk, New York 10504. If the claim is wholly or partially denied, the Executive Compensation Department shall furnish to the claimant a written decision setting forth the Executive Compensation Department's decision within 90 days after receipt of the claim (or 180 days, if an extension is required).

If the Executive Compensation Department denies a claim for SERP Benefits in whole or in part, the claimant may appeal the denial of the claim in writing within 60 days of receiving the Executive Compensation Department's written decision. If the claim denial is timely appealed, the Plan Administrator shall conduct a full and fair review of the claim. The decision of the Plan Administrator shall be made not later than 60 days (or 120 days, if an extension is required) after the receipt of the appeal.

The following claims procedure applies for purposes of section 409A of the Code. If a Participant or Beneficiary believes he or she is entitled to have received benefits but has not received them, the Participant or Beneficiary must accept any payment made under the Plan and make prompt and reasonable, good faith efforts to collect the remaining portion of the payment, as determined under Treasury Regulation section 1.409A-3(g). For this purpose (and as determined under such regulation), efforts to collect the payment will be presumed not to be prompt, reasonable, good faith efforts, unless the Participant or Beneficiary provides notice to the Plan Administrator within 90 days of the latest date upon which the payment could have been timely made in accordance with the terms of the Plan and the regulations under Code Section 409A, and unless, if not paid, the Participant or Beneficiary takes further enforcement measures within 180 days after such latest date. In addition, a Participant or Beneficiary must exhaust any other claims procedures established by the Plan Administrator before initiating litigation.

ARTICLE 6 - Service Credit

- A. Non-U.S. Service. Non-U.S. Service will be deemed as Benefit Service and Eligibility Service; provided, that such Non-U.S. Service immediately precedes service as a Regular Employee, and that such Non-U.S. Service ended and such subsequent service as a Regular Employee started before July 1, 1999; and further provided, that a Participant with such Non-U.S. Service not immediately preceded by Continuous Service with IBM must, before credit for such Non-U.S. Service is given, complete one year of Continuous Service as a Regular Employee subsequent to such Non-U.S. Service.
- B. <u>Service Credit for Leaves of Absence</u>.
 - (1) <u>Leave of Absence</u>. An individual who commences a leave of absence granted under IBM's various leave program practices then in effect, and who is a Regular Employee immediately before such leave of absence, but who does not resume the status of a Regular Employee for at least 30 consecutive days immediately following the completion of the leave of absence (and, therefore, is not a Leave of Absence Employee):

 JMS Job Number: 08-30758-3
 Printed: 24-Feb-2009;11:34:05
 (v.214)
 HTML Page: 12

 File: DISK114:[08ZDV3.08ZDV15803]30758-3-KK-01_ZDV15803.CHC
 Created: Jan 27 21:45 2009
 Chksum: 471863
 Folio: 9

 User: CARIASB
 EFW: 2189817
 Doc # 3

shall not be credited with Benefit Service or Eligibility Service for the Continuous Service completed while a Regular Employee subsequent to such leave of absence, and

(b) shall not be eligible for a SERP Benefit unless such individual was eligible for a SERP Benefit when such leave commenced.

(2) <u>Military Leave</u>.

A Participant who commences a leave for the purpose of qualified military service as that term is defined by Section 414(u) of the Internal Revenue Code and who returns to employment within the time period specified by said Section and otherwise meets the requirements of said Section and of the Plan shall be deemed for all Plan purposes as having been a Regular Employee throughout the period of qualified military service and to have received Compensation during the leave at the rate in effect immediately before the military leave began.

 JMS Job Number: 08-30758-3
 Printed: 24-Feb-2009;11:34:05
 (v.214)
 HTML Page: 13

 File: DISK114:[08ZDV3.08ZDV15803]30758-3-KK-01_ZDV15803.CHC
 Created: Jan 27 21:45 2009
 Chksum: 904885
 Folio: 10

 User: CARIASB
 EFW: 2189817
 Client: IBM CORPORATION
 Doc # 3

ARTICLE 7- Eligibility for SERP Benefits

A Participant shall be eligible for a SERP Benefit only if the Participant is an Executive on his or her 409A Separation from Service, the Participant has Pay in excess of the Pay Threshold on both January 1, 2007, and the date of his or her 409A Separation from Service, a forfeiture under ARTICLE 11 does not occur, and either:

- A. The Participant's employment with IBM terminates for any reason other than cause on a date after the Participant has completed five years of Eligibility Service and has attained age 60; or
- B. The Participant's 409A Separation from Service occurs on a date after the Participant has completed 15 years of Eligibility Service and has attained age 55, and either:
 - (1) The Participant incurs a 409A Separation from Service because of the Participant's total and permanent disability (as determined in accordance with the terms of the IBM Long-Term Disability Plan, as amended from time to time); or
 - (2) Approval is granted at the discretion of:
 - (a) the Board, in the case of the two highest paid officers of IBM,
 - (b) the Committee and the Chairman and Chief Executive Officer of IBM, in the case of any other officer of IBM, and
 - (c) the chief human resources officer and any other approvals required by the Chairman's and Chief Executive Officer's delegated powers matrix, in all other cases.

ARTICLE 8 - SERP Benefits

A. Formula.

The Participant's annual SERP Benefit, when expressed as a single life annuity commencing as of the first day of the month next following the Participant's 409A Separation from Service, shall be calculated as follows:

- (1) 1% times Pay up to the Pay Threshold for the year of 409A Separation from Service times the number of years of Benefit Service; plus
- (2) 2.5% times Pay in excess of the Pay Threshold for the year of 409A Separation from Service times the number of years of Benefit Service.

There shall be offset from the amount calculated in (1) and (2), an Offset Amount. The Offset Amount shall be the annual single life annuity the Participant is entitled to receive under the IBM Personal Pension Plan and the IBM Excess Personal Pension Plan beginning on the Annuity Commencement Date. Notwithstanding the preceding sentence, in the case of a Choice 1 Employee who elected under Section 17.3 of the IBM Personal Pension Plan to have a Personal Pension Account, the Offset Amount

 JMS Job Number: 08-30758-3
 Printed: 24-Feb-2009;11:34:05
 (v.214)
 HTML Page: 14

 File: DISK114:[08ZDV3.08ZDV15803]30758-3-KK-01_ZDV15803.CHC
 Created: Jan 27 21:45 2009
 Chksum: 208721
 Folio: 11

 User: CARIASB
 EFW: 2189817
 Client: IBM CORPORATION
 Doc # 3

shall be the single life annuity the Participant would have been entitled to receive under the IBM Personal Pension Plan and the IBM Excess Personal Pension Plan beginning on the Annuity Commencement Date if such Participant had elected under Section 17.3 of the IBM Personal Pension Plan not to have a Personal Pension Account. For purposes of determining the Offset Amount, the single life annuity will be calculated based on what the Participant's benefit under the IBM Personal Pension Plan would have been if the Participant had not received any distributions from the IBM Personal Pension Plan before the Annuity Commencement Date. The Offset Amount shall first be calculated without regard to any settlement benefit due in connection with the litigation entitled, Cooper v. IBM. The Offset Amount shall then be increased to reflect such settlement benefit in accordance with the methodology adopted by the Company on or before December 31, 2008.

In no event shall the SERP Benefit (before taking into account the Offset Amount) exceed 65% times Pay times a fraction the numerator of which is the number of years and completed months of the Participant's Benefit Service and the denominator of which is 35.

In no event shall the SERP Benefit be less than what the SERP Benefit would be if the Participant's Pay, the Participant's Benefit Service, and the Pay Threshold were equal to the Participant's Pay, the Participant's Benefit Service, and the Pay Threshold on the December 31 preceding the Participant's 409A Separation from Service, or, for a 409A Separation from Service after December 31, 2006, on December 31, 2006.

B. Reduction for SERP Benefits Payable Prior to Age 60 and Calculation for Qualifying Leaves.

If the Participant's Annuity Commencement Date is on or after his or her 60th birthday, the Participant's SERP Benefit when paid in the form of a single life annuity, shall be equal to the SERP Benefit calculated in accordance with Section A of this ARTICLE 8.

If the Participant's Annuity Commencement Date is before his or her 60th birthday, the Participant's SERP Benefit, as calculated in the form of a single life annuity and before adjustment for the Offset Amount described in Section A of this ARTICLE 8, shall be reduced by ½ of 1% for each month that the Annuity Commencement Date precedes age 60.

If a Participant incurs a Qualifying Leave, the amount of the Participant's monthly SERP Benefit shall be calculated using the same methodology that applies to calculate the amount of a Participant's Excess Prior Plan Benefit under Section 5.02(d) of that plan (including the calculation of the Offset Amount), and the resulting monthly annuity shall be adjusted in the same manner as described in Section 5.02(e) of that plan. Generally, the Participant's SERP Benefit is calculated as of the expected end of a leave and then converted to an actuarially equivalent annuity beginning on the Participant's Annuity Commencement Date. For the avoidance of doubt, this paragraph regarding Qualifying Leaves does not modify the eligibility requirements for a SERP Benefit.

C. Form and Method of Payment.

A Participant may elect to be paid under any monthly annuity form of payment described in Section 12.2(b)(2), (c)(1), (c)(2), or (c)(3) of the IBM Personal Pension Plan. Any such election must be made in the manner and form prescribed by IBM's

 JMS Job Number: 08-30758-3
 Printed: 24-Feb-2009;11:34:05
 (v.214)
 HTML Page: 15

 File: DISK114:[08ZDV3.08ZDV15803]30758-3-KK-01_ZDV15803.CHC
 Created: Jan 27 21:45 2009
 Chksum: 497764
 Folio: 12

 User: CARIASB
 EFW: 2189817
 Client: IBM CORPORATION
 Doc # 3

Executive Compensation Department. Each form of payment shall be the Actuarial Equivalent of a single life annuity payable to the Participant in accordance with this ARTICLE 8.

D. <u>Time of Payment</u>.

A Participant's SERP Benefit will be calculated as of his or her Annuity Commencement Date and paid as of his or her 409A Designated Payment Date. However, the first actual payment to a Participant will, under some circumstances, be delayed and will begin on the Participant's 409A First Issue Date. These payment terms are described below.

- (1) In General.
 - (A) The Participant's **Annuity Commencement Date** is the first day of the month following the Participant's 409A Separation from Service;
 - (B) the Participant's **409A Designated Payment Date** is the Participant's Annuity Commencement Date; and
 - (C) the Participant's **409A First Issue Date** is the 15th day of the second month following the Participant's Designated Payment Date,

except as provided in paragraph (2), below, with respect to certain 409A Key Employees.

- (2) Six-Month Delay for 409A Key Employees. If a Participant is a 409A Key Employee upon his or her 409A Separation from Service, the Participant's Annuity Commencement Date remains unchanged, but the Participant's 409A Designated Payment Date and 409A First Issue Date become the first day of the seventh month following the Participant's 409A Separation from Service. Interest shall be added to each delayed annuity payment from the date the payment is due through the last day of the month coincident with or immediately preceding the Participant's 409A First Issue Date at the "Interest Credit Percentage Rate" in effect on the Participant's Annuity Commencement Date (as determined under the IBM Personal Pension Plan).
- E. <u>Effective Date of Election</u>. The Participant may select an annuity form of payment as described in Section C, above, at any time during the Annuity Election Period in a form and manner determined by the Plan Administrator. The death of a survivor annuitant before the end of the Annuity Election Period automatically revokes any such election. The death of a survivor annuitant on or after the Annuity Election Period does not revoke the Participant's election. If a Participant does not elect a form of annuity during the Annuity Election Period, the Participant shall receive the Default Annuity Form to which the Plan Administrator, in its sole discretion, determines that the Participant is entitled. If the Participant disputes and establishes to the satisfaction of the Plan Administrator, within 45 days after the end of the Annuity Election Period, that the Plan Administrator's determination of the Excess Default Annuity Form was incorrect, the Excess Default Annuity Form shall be changed accordingly and any underpayments will be paid and any overpayments will be recouped from a monthly benefit payment in accordance with the Plan Administrator's procedures for distributing underpayments or recovering overpayments, provided that any correction is consistent with Treasury Regulation section 1.409A-3(g) (relating to disputed payments).

 JMS Job Number: 08-30758-3
 Printed: 24-Feb-2009;11:34:05
 (v.214)
 HTML Page: 16

 File: DISK114:[08ZDV3.08ZDV15803]30758-3-KK-03_ZDV15803.CHC
 Created: Jan 27 21:55 2009
 Chksum: 834503
 Folio: 13

 User: CARIASB
 EFW: 2189817
 Client: IBM CORPORATION
 Doc # 3

F. Revocation of Election. A Participant may revoke an election he or she has made under this ARTICLE 8 at any time before the end of the Annuity Election Period. In order to be effective, any such revocation must be received by IBM's Executive Compensation Department before the end of the Annuity Election Period and must be made in the manner and form prescribed by IBM's Executive Compensation Department. A timely revocation of an election shall only become effective upon receipt by IBM's Executive Compensation Department.

If a Participant revokes an election of an alternative form of payment, the Participant's form of payment shall automatically revert to the default form of payment prescribed by this ARTICLE 8. After revoking an election, the Participant may elect an alternative form of payment in accordance with this ARTICLE 8; however, in order to become effective, the Participant's election of an alternative form of payment must be received by IBM's Executive Compensation Department before the end of the Annuity Election Period.

ARTICLE 9 - Preretirement Survivor Annuity

A preretirement survivor annuity shall be payable only to the Spouse or Domestic Partner of a Participant who dies before his or her Annuity Commencement Date, but who, on the date of death, has a Spouse or Domestic Partner and who, on the date of death, has completed 15 years of Eligibility Service and has attained age 55, or has completed five years of Eligibility Service and has attained age 60. The preretirement survivor annuity shall be the survivor annuity that the Participant's Spouse or Domestic Partner would have received under the Plan had the Participant terminated employment on his or her date of death with a 50% joint and survivor annuity in effect in accordance with the provisions of ARTICLE 8. The Spouse or Domestic Partner shall begin receiving the preretirement survivor annuity as of the first day of the month next following the Participant's date of death.

ARTICLE 10 - Suspension of SERP Benefits for Re-Employed Participants

If a Participant is re-employed by IBM on or after January 1, 2009, and after the Participant's Annuity Commencement Date, the Participant's SERP Benefit with respect to such Annuity Commencement Date is not affected by the Participant's re-employment. If a Participant is re-employed by IBM before January 1, 2009, and the Participant's benefit was suspended on account of the Participant's re-hire, when the reemployed Participant subsequently incurs a 409A Separation from Service, the Participant shall receive a monthly SERP Benefit calculated in whichever of the following two methods produces the greater monthly SERP Benefit:

- A. A SERP Benefit based on (1) the amounts used as the Participant's Benefit Service, the Participant's Pay and the Pay Threshold to calculate the suspended SERP Benefit as of the date the Participant previously terminated employment, and (2) the Offset Amount as of the date the Participant subsequently terminates employment. This net SERP Benefit shall be adjusted for early commencement and form of payment in accordance with Sections B and C of ARTICLE 8 in the same manner, and be payable in the same form, as the suspended SERP Benefit; or
- B. The SERP Benefit the Participant is eligible to receive under the terms of the Plan in effect on the date the Participant's subsequent employment with IBM ceases, based on

 JMS Job Number: 08-30758-3
 Printed: 24-Feb-2009;11:34:05
 (v.214)
 HTML Page: 17

 File: DISK114:[08ZDV3.08ZDV15803]30758-3-KK-03_ZDV15803.CHC
 Created: Jan 27 21:55 2009
 Chksum: 135613
 Folio: 14

 User: CARIASB
 EFW: 2189817
 Client: IBM CORPORATION
 Doc # 3

the Participant's Pay, Benefit Service and Eligibility Service and the Pay Threshold as of that date, but reduced by the Actuarial Equivalent of any SERP Benefit paid before the Participant's reemployment.

ARTICLE 11 - Forfeiture

- A. Detrimental Activities. A Participant shall not engage in any "Detrimental Activity." For purposes of this ARTICLE 11, "Detrimental Activity" shall include: (i) the rendering of services for any organization or engaging directly or indirectly in any business which is or becomes competitive with IBM, or which organization or business, or the rendering of services to such organization or business, is or becomes otherwise prejudicial to or in conflict with the interests of IBM; (ii) the disclosure to anyone outside IBM, or the use in other than the Company's business, without prior written authorization from IBM, of any confidential information or material, as defined in the Company's Agreement Regarding Confidential Information and Intellectual Property, relating to the business of IBM, acquired by the Participant either during or after employment with IBM; (iii) the failure or refusal to disclose promptly and to assign to IBM, pursuant to the Company's Agreement Regarding Confidential Information and Intellectual Property, all right, title and interest in any invention or idea, patentable or not, made or conceived by the Participant during employment by IBM, relating in any manner to the actual or anticipated business, research or development work of IBM or the failure or refusal to do anything reasonably necessary to enable IBM to secure a patent where appropriate in the United States and in other countries; (iv) activity that results in termination of the Participant's employment for cause; (v) a violation of any rules, policies, procedures or guidelines of IBM, including but not limited to the Company's Business Conduct Guidelines; (vi) any attempt directly or indirectly to induce any employee of IBM to be employed or perform services elsewhere or any attempt directly or indirectly to solicit the trade or business of any current or prospective customer, supplier or partner of IBM; (vii) the Participant being convicted of, or entering a guilty plea with respect to, a crime, whether or not connected with IBM; or (viii) any other conduct or act determined to be injurious, detrimental or prejudicial to any interest of IBM.
- B. Forfeiture and Rescission. Upon termination of employment, and from time to time thereafter upon request by the Plan Administrator, a Participant shall certify in a form and manner acceptable to the Plan Administrator that he or she is in compliance with the terms and conditions of the Plan. Failure to comply with the provisions of this ARTICLE 11 prior to termination of employment or prior to receipt of any SERP Benefit payment hereunder shall cause the forfeiture of all SERP Benefits even if the failure to comply is not discovered until SERP Benefits have commenced. Failure to comply with the provisions of this ARTICLE 11 after SERP Benefits have commenced hereunder shall cause any such payments to be rescinded from the point in time when the conduct which led to the failure to comply occurred. The Plan Administrator shall notify the Participant in writing of any such rescission, and within ten days after receiving a notice of rescission from IBM, the Participant shall pay to IBM in cash the amount of any payment that has been rescinded in accordance with this ARTICLE 11.

 JMS Job Number: 08-30758-3
 Printed: 24-Feb-2009;11:34:05
 (v.214)
 HTML Page: 18

 File: DISK114:[08ZDV3.08ZDV15803]30758-3-KK-03_ZDV15803.CHC
 Created: Jan 27 21:55 2009
 Chksum: 334153
 Folio: 15

 User: CARIASB
 EFW: 2189817
 Client: IBM CORPORATION
 Doc # 3

ARTICLE 12 - Information For SERP Benefit Calculations

Any delay in receiving from a Participant or Beneficiary information requested by the Company's Executive Compensation Department, including but not limited to information regarding a Participant's Spouse, Domestic Partner or other factors necessary for the calculation of SERP Benefits, shall result in the SERP Benefits payable being based initially on the information then available to IBM's Executive Compensation Department and the Plan Administrator, and their estimate of any unavailable information. If additional or different information thereafter becomes available to IBM's Executive Compensation Department or the Plan Administrator, SERP Benefits shall be adjusted appropriately as determined by the Plan Administrator in accordance with, and only to the extent permitted by, section 409A of the Code (including any correction procedure thereunder).

If any overpayment of SERP Benefits is made, the Plan Administrator may, consistent with section 409A of the Code (including any correction procedure thereunder) recover such overpayment by any means it wishes, in its sole discretion, including requiring the repayment of any overpaid amount (with a forfeiture of all future payments being one of the possible remedies for failure to repay), or offsetting the amount of the overpayment against further amounts payable to or on account of the person who received the overpayment until the overpayment has been recovered in full.

ARTICLE 13 - Non-Alienation Of SERP Benefits

No SERP Benefit payable under the Plan shall be subject to alienation, sale, transfer, assignment, pledge, attachment, garnishment, lien, levy or like encumbrance. No SERP Benefit under the Plan shall in any manner be liable for or subject to the debts or liabilities of any person entitled to SERP Benefits under the Plan. Notwithstanding the preceding, the Plan Administrator may withhold any SERP Benefit and use it to satisfy any debt or other obligation that the Participant has to IBM, but only to the extent permissible under section 409A of the Code, for example, where such debt is incurred in the ordinary course of the service relationship between the Participant and IBM, the entire amount of reduction in any of the Participant's taxable years does not exceed \$5,000, and the reduction is made at the same time and in the same amount as the debt otherwise would have been due and collected from the Participant.

ARTICLE 14 - Withholding Taxes

IBM and the Plan Administrator shall withhold such taxes and make such reports to governmental authorities as they reasonably believe to be required by law.

ARTICLE 15 - Distributions to Minors and Incompetents

If the Plan Administrator determines that any Participant or Beneficiary receiving or entitled to receive SERP Benefits under the Plan is incompetent to care for his or her affairs, and in the absence of the appointment of a legal guardian of the property of the incompetent, payments due under the Plan (unless prior claim thereto has been made by a duly qualified guardian, committee or other legal representative) may be made to the spouse, parent, brother

 JMS Job Number: 08-30758-3
 Printed: 24-Feb-2009;11:34:05
 (v.214)
 HTML Page: 19

 File: DISK114:[08ZDV3.08ZDV15803]30758-3-KK-03_ZDV15803.CHC
 Created: Jan 27 21:55 2009
 Chksum: 151516
 Folio: 16

 User: CARIASB
 EFW: 2189817
 Client: IBM CORPORATION
 Doc # 3

or sister or other person, including a hospital or other institution, deemed by the Plan Administrator to have incurred or to be liable for expenses on behalf of such incompetent.

In the absence of the appointment of a legal guardian of the property of a minor, any minor's share of SERP Benefits under the Plan may be paid to such adult or adults as in the opinion of the Plan Administrator have assumed the custody and principal support of such minor.

The Plan Administrator, however, in its sole discretion, may require that a legal guardian for the property of any such incompetent or minor be appointed before authorizing the payment of SERP Benefits in such situations. SERP Benefit payments made under the Plan in accordance with determinations of the Plan Administrator pursuant to this ARTICLE 15 shall be a complete discharge of any obligation arising under the Plan with respect to such SERP Benefit payments.

ARTICLE 16 - No Right to Employment

Nothing herein contained shall be deemed to give any employee the right to be retained in the service of IBM or to interfere with the right of IBM to discharge any employee at any time without regard to the effect that such discharge may have upon the employee under the Plan.

ARTICLE 17 - Unfunded Plan

The Plan shall be unfunded. IBM shall not be required to segregate any assets to provide SERP Benefits, nor shall the Plan be construed as providing for such segregation, nor shall IBM or the Committee be deemed to be a trustee of any assets of the Plan. Any liability of IBM to any Participant or Beneficiary with respect to SERP Benefits shall be based solely upon any contractual obligations created by the Plan. No such obligation of IBM shall be deemed to be secured by any pledge or other encumbrance or any property of IBM. Neither IBM nor the Committee shall be required to give any security or bond for the performance of any obligation created by the Plan.

ARTICLE 18 - Miscellaneous

- A. <u>Construction</u>. Unless the contrary is plainly required by the context, wherever any words are used herein in the masculine gender, they shall be construed as though they were also used in the female gender, and vice versa, and wherever any words are used herein in the singular form, they shall be construed as though they were also used in the plural form, and vice versa.
- B. <u>Severability</u>. If any provision of the Plan is held illegal or invalid for any reason, such illegality or invalidity shall not affect the remaining parts of the Plan, and the Plan shall be construed and enforced as if such illegal or invalid provision had never been inserted herein.
- C. <u>Titles and Headings Not to Control</u>. The titles to ARTICLES and the headings of Sections in the Plan are placed herein for convenience of reference only, and in the event of any conflict, the text of the Plan, rather than such titles or headings, shall control.

 JMS Job Number:
 08-30758-3
 Printed:
 24-Feb-2009;11:34:05
 (v.214)
 HTML Page:
 20

 File:
 DISK114:[08ZDV3.08ZDV15803]30758-3-KK-03_ZDV15803.CHC
 Created:
 Jan 27 21:55 2009
 Chksum:
 170642
 Folio:
 17

 User:
 CARIASB
 EFW:
 2189817
 EFW:
 18M CORPORATION
 Doc # 3

D. <u>Complete Statement of the Plan</u>. This document is a complete statement of the Plan. The Plan may be amended, modified or terminated only in writing and then only as provided herein.

- E. <u>Booklets and Brochures</u>. IBM may from time to time issue to Participants one or more booklets or brochures summarizing the Plan. In the event of any conflict between the Plan document and the booklets and brochures, the Plan document shall control.
- F. Section 409A. The Plan is intended, and shall be construed, to comply with section 409A of the Code. However, in no event shall the Company, its officers, directors, employees, parents, subsidiaries, or affiliates be liable for any additional tax, interest, or penalty incurred by a Participant or Beneficiary as a result of the Plan's failure to satisfy the requirements of Section 409A of the Code, or as a result of the Plan's failure to satisfy any other applicable requirements for the deferral of tax.

ARTICLE 19 - Situs of Plan; Governing Law

The situs of the Plan shall be the State of New York. The Plan shall be governed by ERISA to the extent not exempted there from, and to the extent not preempted by ERISA, the laws of the State of New York, without regard to the choice of law rules of any jurisdiction.

 JMS Job Number: 08-30758-3
 Printed: 24-Feb-2009;11:34:05
 (v.214)
 HTML Page: 21

 File: DISK114:[08ZDV3.08ZDV15803]30758-3-KK-03_ZDV15803.CHC
 Created: Jan 27 21:55 2009
 Chksum: 653752
 Folio: 18

 User: CARIASB
 EFW: 2189817
 Client: IBM CORPORATION
 Doc # 3

APPENDIX A

TRANSITION RULES

A. A Participant who:

- (1) Had attained his or her Normal Retirement Age or Early Retirement Date or was within five years of attaining his or her Normal Retirement Age or Early Retirement Date on June 30, 1999,
- Was a Regular Employee throughout the period commencing on July 1, 1998 and ending on July 1, 1999,
- (3) Was an Executive on June 30, 1999, and
- (4) Had Pay of at least \$160,000 on December 31, 1998,

shall receive a SERP Benefit equal to the greater of the SERP Benefit described in the Plan without regard to the appendices ("Main Plan") or the SERP Benefit under the Prior Plan as described in APPENDIX B (without regard to Section F of ARTICLE 8 of APPENDIX B).

- B. A Participant who is described in Section A(2), (3) and (4) of this APPENDIX A, but not Section A(1), shall receive a SERP Benefit equal to the greater of (1) the SERP Benefit described in the Plan without regard to the appendices, or (2) the SERP Benefit under the Prior Plan as described in APPENDIX B, but with such SERP Benefit calculated based on the Participant's Pension Credit (as described in Section A of ARTICLE 8 of APPENDIX B) as of the earlier of termination of employment with IBM, or December 31, 2003, and on the Participant's total annual single life annuity (as described in Section A(ii) of ARTICLE 8 of APPENDIX B) as of the Participant's Annuity Commencement Date.
- C. A Participant who is described in Section A or B of this APPENDIX A, who terminates employment with IBM after June 30, 1999, and who is subsequently reemployed by IBM shall not be covered under Section A or B of this APPENDIX A unless such coverage is approved by the officers specified in Section B(2)(c) of ARTICLE 7.
- D. No person shall be entitled to a benefit provided under APPENDIX B, except as provided in Sections A, B, or C of this APPENDIX A.
- E. For purposes of this APPENDIX A, the SERP Benefit under the Prior Plan shall begin to be paid at the time determined under ARTICLE 8 of the Main Plan (including the election timing rules in Sections 8.E. and 8.F.). In addition, the special calculation for a Qualifying Leave in Section 8.B of the Main Plan shall apply, using (to the extent applicable) the early retirement reduction factors in Section 8.B of APPENDIX B to calculate the Participant's benefit at the expected end of the leave. For the avoidance of doubt, this means that the forms available and the calculation of those forms with respect to the Appendix B SERP Benefit are determined under Section 8.C of APPENDIX B.

 JMS Job Number:
 08-30758-3
 Printed:
 24-Feb-2009;11:34:05
 (v.214)
 HTML Page:
 22

 File:
 DISK114:[08ZDV3.08ZDV15803]30758-3-KK-03_ZDV15803.CHC
 Created:
 Jan 27 21:55 2009
 Chksum:
 92813
 Folio:
 19

 User:
 CARIASB
 EFW:
 2189817
 Client:
 IBM CORPORATION
 92813
 Doc # 3

APPENDIX B

IBM Supplemental Executive Retirement Plan (the "Prior Plan")

IBM SUPPLEMENTAL EXECUTIVE RETIREMENT PLAN

(Effective January 1, 1995)

 JMS Job Number: 08-30758-3
 Printed: 24-Feb-2009;11:34:05
 (v.214)
 HTML Page: 23

 File: DISK114:[08ZDV3.08ZDV15803]30758-3-KK-03_ZDV15803.CHC
 Created: Jan 27 21:55 2009
 Chksum: 777032
 Folio: 20

 User: CARIASB
 EFW: 2189817
 Client: IBM CORPORATION
 Doc # 3

ARTICLE 1 - Purpose

International Business Machines Corporation ("IBM"), a New York corporation, has established the IBM Supplemental Executive Retirement Plan (the "SERP" or the "Plan") with the intention of attracting and retaining executives whose skills and talents are important to IBM's operations by providing a monthly retirement income that supplements benefits under the IBM Retirement Plan.

ARTICLE 2 — Definitions

- a. Company IBM and its Domestic Subsidiaries, excluding foreign offices of the Company except as otherwise provided in these Articles.
- Subsidiary a corporation, or other form of business organization, the majority interest of which is owned, directly or indirectly, by the Company.
- c. Domestic Subsidiary a Subsidiary organized and existing under the laws of the United States or any state, territory or possession thereof, provided, however, that the Plan shall not be deemed to cover the employees of any Domestic Subsidiary unless so authorized by the chief human resources officer of IBM.
- d. Board of Directors the Board of Directors of IBM.
- e. Executive Compensation and Management Resources Committee (also, the "Committee") the Executive Compensation and Management Resources Committee of the Board of Directors or such other persons or group as said Board may appoint to serve as the Committee.
- f. Foreign Service Service with a Foreign Subsidiary (i.e., a Subsidiary other than a Domestic Subsidiary) or with a Foreign Branch (i.e., a branch of the Company or of a Domestic Subsidiary that operates principally outside the United States, its territories or possessions).
- g. IBM Retirement Plan the retirement plan established by IBM pursuant to a resolution of its Board of Directors effective December 18, 1945, as amended from time to time.

 JMS Job Number:
 08-30758-3
 Printed:
 24-Feb-2009;11:34:05
 (v.214)
 HTML Page:
 24

 File:
 DISK114:[08ZDV3.08ZDV15803]30758-3-KK-03_ZDV15803.CHC
 Created:
 Jan 27 21:55 2009
 Chksum:
 23988
 Folio:
 21

 User:
 CARIASB
 EFW:
 2189817
 Client:
 IBM CORPORATION
 Doc # 3

h. Regular Employee (also, "Employee") - an employee so defined by the IBM Retirement Plan.

- i. Executive A Regular Employee so classified in the sole discretion of the Company's chief human resources officer.
- j. Participant an Executive who meets the requirements of ARTICLE 3, or a former Executive who is accruing or receiving Benefits pursuant to the provisions of the Plan.
- k. Beneficiary a person who is designated by a Participant or by the terms of the Plan to receive a Benefit under the Plan in respect of a deceased Participant. A Beneficiary shall not be considered a Participant by virtue of this definition.
- 1. ERISA the Employee Retirement Income Security Act of 1974, as amended from time to time.
- m. Plan Administrator a person or a committee appointed pursuant to ARTICLE 4 hereof which shall be responsible for reporting, record keeping and related administrative matters under the Plan. If a committee is appointed to serve as the Plan Administrator, any one of the members of the committee may act individually on behalf of the committee to fulfill the committee's duties.
- n. Continuous Service Service as defined in the IBM Retirement Plan except as provided in ARTICLE 6 hereof; provided that a Participant shall not in any event be considered to have more than 35 years of Continuous Service hereunder.
- Compensation Compensation as defined in the IBM Retirement Plan except that in no event shall 1989 or 1994 Long-Term Incentive Plan awards or payments or payments under any successor plan be included in Compensation.
- p. Plan Year the calendar year.
- q. Normal Retirement Age age 65.
- r. Normal Retirement Date the date specified by ARTICLE 7A hereof.

 JMS Job Number: 08-30758-3
 Printed: 24-Feb-2009;11:34:05
 (v.214)
 HTML Page: 25

 File: DISK114:[08ZDV3.08ZDV15803]30758-3-KK-03_ZDV15803.CHC
 Created: Jan 27 21:55 2009
 Chksum: 473224
 Folio: 22

 User: CARIASB
 EFW: 2189817
 EFW: 1BM CORPORATION
 Doc # 3

s. Early Retirement Date - the date on which a Participant retires from employment with the Company in accordance with the provisions of ARTICLE 7B hereof.

- t. Spouse a person who, according to the laws of the state of a Participant's domicile, is the Participant's spouse on the earlier of (i) the date of the Participant's death while employed by the Company or (ii) the Participant's Annuity Commencement Date.
- Actuarial Equivalent shall mean a form of payment that is equal in value to another form of payment, as
 determined by the Plan Administrator in accordance with the actuarial assumptions specified by the IBM
 Retirement Plan.
- v. Annuity Commencement Date shall mean the date as of which SERP Benefits are scheduled to commence.
- w. SERP Benefit (also, "Benefit") a payment or series of payments made or due under the Plan.
- x. Pay the average of the Participant's annual Compensation over (i) the last five years of employment or (ii) the highest consecutive five calendar years of employment, whichever is greater.
- y. Breakpoint \$185,000, subject to such adjustments as may be made from time to time by IBM's chief human resources officer in his or her sole discretion.
- z. Earnings Threshold \$150,000, subject to such adjustments as may be made from time to time by IBM's chief human resources officer in his or her sole discretion.

ARTICLE 3 - Coverage and Effect

This document states the terms of the Plan as established by Resolution of the Board of Directors on October 24, 1994 and first effective on January 1, 1995. Participation is limited to Executive Level Regular Employees in the United States whose Pay equals or exceeds the Earnings Threshold.

 JMS Job Number: 08-30758-3
 Printed: 24-Feb-2009;11:34:05
 (v.214)
 HTML Page: 26

 File: DISK114:[08ZDV3.08ZDV15803]30758-3-KK-03_ZDV15803.CHC
 Created: Jan 27 21:55 2009
 Chksum: 736721
 Folio: 23

 User: CARIASB
 EFW: 2189817
 Client: IBM CORPORATION
 Doc # 3

ARTICLE 4 - Management and Administration

The Plan may be amended from time to time for any purpose permitted by law or terminated at any time by written resolution of the Board or the Committee, but only if the Committee's action is not materially inconsistent with a prior action of the Board. The authority to amend or terminate the Plan shall include the authority to amend the procedure for amending or terminating the Plan and the authority to amend or terminate any related instrument or agreement.

The following persons and groups of persons shall severally have the authority to control and manage the operation and administration of the Plan as herein delineated: (a) the Board of Directors, (b) the Executive Compensation and Management Resources Committee, (c) IBM's chief human resources officer, and (d) the Plan Administrator and each person on any committee serving as the Plan Administrator. Each person or group of persons shall be responsible for discharging only the duties assigned to it by the terms of the Plan.

The Board of Directors shall be responsible only for designating those persons who will serve on the Committee and for approving any resolution to terminate the Plan.

The Committee may, pursuant to a duly adopted resolution, delegate to IBM's chief financial officer, chief human resources officer, or Treasurer, the Plan Administrator and/or any other officer or employee of IBM, authority to carry out any decision, directive or resolution of the Committee.

The Committee shall appoint one or more executives employed by IBM to serve as Plan Administrator or as a committee to fulfill the function of Plan Administrator. The Plan Administrator shall have the full power and authority, in its sole discretion: (a) to promulgate and enforce such rules and regulations as it shall deem necessary or appropriate for the administration of the Plan; (b) to adopt any amendments to the Plan that are required by law; (c) to interpret the Plan consistent with the terms and intent thereof; and (d) to resolve any possible ambiguities, inconsistencies and omissions in the Plan. All such actions shall be in accordance with the terms and intent of the Plan and the Plan Administrator shall on a regular basis report such actions to the Committee. Additionally, IBM's chief human resources officer shall appoint and designate such other IBM employees as may be needed to provide adequate staff services to the Committee and the Plan Administrator.

The Committee and/or the Plan Administrator may engage the services of accountants, attorneys, actuaries, consultants and such other professional personnel as they deem necessary or advisable to assist them in fulfilling their responsibilities

 JMS Job Number: 08-30758-3
 Printed: 24-Feb-2009;11:34:05
 (v.214)
 HTML Page: 27

 File: DISK114:[08ZDV3.08ZDV15803]30758-3-KK-03_ZDV15803.CHC
 Created: Jan 27 21:55 2009
 Chksum: 536469
 Folio: 24

 User: CARIASB
 EFW: 2189817
 Client: IBM CORPORATION
 Doc # 3

under the Plan. The Committee, the Plan Administrator, and their delegates and assistants shall be entitled to act on the basis of all tables, valuations, certificates, opinions and reports furnished by such professional personnel.

ARTICLE 5 - Claims Procedure

IBM's Executive Compensation Department is responsible for advising Participants and Beneficiaries of their Benefits under the Plan. If a Participant or Beneficiary believes he or she is entitled to Benefits and has not received them, the Participant or Beneficiary must submit a written claim to the Director of Executive Compensation, IBM Corporation, Old Orchard Road, Armonk, New York 10504. The Plan Administrator shall furnish to the Participant or Beneficiary a written decision setting forth the Plan Administrator's decision. If the Plan Administrator denies a claim for Benefits in whole or in part, the claimant may appeal the denial of the claim in writing within 60 days of receiving the Plan Administrator's written decision.

ARTICLE 6 - Service Credit

A. Foreign Service

All Foreign Service by a Regular Employee who is otherwise eligible for Benefits under the Plan will be deemed for all Plan purposes, in all respects as Continuous Service with the Company, except that there shall be deducted from the combined amount payable under the Plan and the IBM Retirement Plan, any amount paid or payable to the Participant or Beneficiary arising out of Foreign Service to the extent that credit is given for such Foreign Service under this ARTICLE 6A and pursuant to any pension, retirement, severance indemnity, provident fund or other similar plan—whether in the form of installments or lump sum and whether private or sponsored by a foreign government—to the extent not provided by direct contributions made by the Participant,

- (l) provided that a Participant with such Foreign Service immediately preceded by Continuous Service with the Company must, before credit for such Foreign Service is given, resume employment as a Regular Employee of the Company; and
- (2) further provided that a Participant with such Foreign Service not immediately preceded by Continuous Service with the Company must, before credit for such Foreign Service is given, complete one year of Continuous Service as a Regular Employee of the Company subsequent to such Foreign Service.

 JMS Job Number: 08-30758-3
 Printed: 24-Feb-2009;11:34:05
 (v.214)
 HTML Page: 28

 File: DISK114:[08ZDV3.08ZDV15803]30758-3-KK-03_ZDV15803.CHC
 Created: Jan 27 21:55 2009
 Chksum: 809506
 Folio: 25

 User: CARIASB
 EFW: 2189817
 Client: IBM CORPORATION
 Doc # 3

B. Service Credit for Leaves of Absence

A Participant who commences a leave of absence granted under IBM's human resources practices then in effect, and who resumes the status of an Executive Level Regular Employee upon completion of the leave, shall be deemed, for all Plan purposes, as having been an actively employed Participant throughout the leave and to have received Compensation during the leave at the rate in effect immediately before the leave began. If the Participant does not so resume his or her status as an Executive Level Regular Employee for at least 30 days for any reason other than disability or death, the Participant shall be treated as having severed from service with the Company on the date immediately preceding the date the leave began (i.e., the last day worked), and neither the Participant nor the Participant's Beneficiary shall be eligible for a SERP Benefit.

C. Other Service Credit

IBM's chief executive officer, or other senior officer designated by the Committee, in his or her sole discretion, may grant Continuous Service credit to an Executive in excess of actual Continuous Service subject to such limitations and conditions as the officer considers appropriate, if the officer deems this to be in the best interests of the Company.

ARTICLE 7 - Retirement Date and Commencement of Benefits

A. Normal Retirement Date

A Participant's Normal Retirement Date is the last working day of the month in which his or her 65th birthday occurs; provided that the Participant has completed one year of Continuous Service, and further provided that, if a Participant was born on the first day of the month, the Normal Retirement Date shall be the last day of the month immediately preceding the 65th anniversary of birth.

B. <u>Early Retirement Date</u>

A Participant described in any of the following paragraphs may retire from employment on an Early Retirement Date specified in the applicable paragraph below:

 A Participant with 30 years or more of Continuous Service may retire on an Early Retirement Date at the end of any month,

 JMS Job Number: 08-30758-3
 Printed: 24-Feb-2009;11:34:05
 (v.214)
 HTML Page: 29

 File: DISK114:[08ZDV3.08ZDV15803]30758-3-KK-03_ZDV15803.CHC
 Created: Jan 27 21:55 2009
 Chksum: 114786
 Folio: 26

 User: CARIASB
 EFW: 2189817
 Client: IBM CORPORATION
 Doc # 3

2. A Participant with 15 or more years of Continuous Service may retire on an Early Retirement Date at the end of any month at or after reaching age 55,

3. A Participant with five or more years of Continuous Service who is eligible to receive Social Security benefits at age 62 may retire on an Early Retirement Date at the end of any month at or after reaching age 62:

provided that in order to retire on an Early Retirement Date a Participant must give the Company at least six months prior written notice, in a form approved by the Plan Administrator, of his or her intention to retire early and to have SERP Benefits commence, unless the Plan Administrator waives such notice requirement.

C. Commencement of SERP Benefits

In addition to all other conditions, in no event shall payment of SERP Benefits commence unless and until the Participant applies for such Benefits before his or her Annuity Commencement Date. In no event shall any SERP Benefit be paid under this Plan unless the Participant (1) meets the Plan's eligibility conditions on the date of his or her retirement, disability, or death, (2) retires (or dies while eligible to retire) under the terms of the IBM Retirement Plan, (3) holds an Executive Level position (as determined by IBM's chief human resources officer in his or her sole discretion) on the date of his or her retirement or death, and (4) complies with the requirements imposed by ARTICLE 11 hereof.

ARTICLE 8 - SERP Benefits

A. <u>Normal Retirement Benefit</u>

The Participant's SERP Benefit, when expressed as a single life annuity commencing as of the first day of the month next following the Participant's Normal Retirement Date, shall be equal to one-twelfth of the Phase-In Percentage (defined below) multiplied by the excess of (i) the Pension Credit (defined below) over (ii) the total annual single life annuity benefit at Normal Retirement Age, including the single life annuity benefit attributable to the Personal Retirement Provision whether such is paid in annuity form or not, payable monthly to the Participant under the IBM Retirement Plan or under any pension arrangement between the Company and a Participant which is payable monthly for life after termination of employment.

The Phase-In Percentage shall be determined on the date the Participant retires, and shall not be increased

 JMS Job Number: 08-30758-3
 Printed: 24-Feb-2009;11:34:05
 (v.214)
 HTML Page: 30

 File: DISK114:[08ZDV3.08ZDV15803]30758-3-KK-03_ZDV15803.CHC
 Created: Jan 27 21:55 2009
 Chksum: 504391
 Folio: 27

 User: CARIASB
 EFW: 2189817
 EFW: 1BM CORPORATION
 Doc # 3

thereafter. If the Participant retires on January 31, 1995, the Phase-In Percentage shall be 27%. If the Participant retires after January 31, 1995, the Phase-In Percentage shall be 27% plus 2% for each succeeding month (3% for the month of December) up to and including the month of the Participant's retirement, until the Phase-In Percentage reaches 100% for a Participant retiring on or after December 31, 1997. The Phase-In Percentage shall in no event exceed 100%.

The Pension Credit shall be a single life annuity equal to the sum of:

- (1) 1.7% of Pay up to the Breakpoint, plus 2.55% of Pay in excess of the Break Point (if any), multiplied by the Participant's years of Continuous Service up to a maximum of 20 years,
- (2) 1.3% of Pay multiplied by the Participant's years of Continuous Service between 20 and 30 years (if any), plus
- (3) .75% of Pay multiplied by the Participant's Continuous Service between 30 and 35 years (if any).

B. Early SERP Benefit

If the Participant elects to retire on an Early Retirement Date with an Annuity Commencement Date on or after his or her 60th birthday, the Participant's SERP Benefit when paid in the form of a single life annuity, shall be equal to the SERP Benefit calculated in accordance with Section A of this ARTICLE 8 based on the Participant's years of Continuous Service and Pay on the Participant's Early Retirement Date.

If the Participant elects to retire on an Early Retirement Date with an Annuity Commencement Date before his or her 60th birthday, the Participant's SERP Benefit, when paid in the form of a single life annuity, shall be be the amount determined in accordance with the following table:

 JMS Job Number: 08-30758-3
 Printed: 24-Feb-2009;11:34:05
 (v.214)
 HTML Page: 31

 File: DISK114:[08ZDV3.08ZDV15803]30758-3-KK-05_ZDV15803.CHC
 Created: Jan 29 17:26 2009
 Chksum: 677920
 Folio: 28

 User: CARIASB
 EFW: 2189817
 Client: IBM CORPORATION
 Doc # 3

Participant's Age at Annuity Commencement Date beginsSERP Benefit under ARTICLE 8A hereof, reduced by the following593%587%5711%5615%5520%below 5520% plus 5% per year for each year before the Participant's 55th birthday

For each month of age falling between the ages or years shown above, one-twelfth of the difference between the respective factors should be added.

The reductions described in this Section 8B shall be applied to the Pension Credit calculation under ARTICLE 8A prior to the subtraction of any benefit payable under the IBM Retirement Plan. The Phase-In Percentage shall be applied to the net SERP Benefit.

C. Form and Method of Payment

The normal form of payment of the SERP Benefit for a Participant who is unmarried on his or her Annuity Commencement Date is a single life annuity for the Participant's life.

The normal form of payment of the SERP Benefit for a Participant who is married on his or her Annuity Commencement Date is a joint and survivor annuity providing an annuity to the Participant for life, in a monthly amount that is less than that payable under a single life annuity, and a survivor annuity for the life of the Participant's Spouse in a monthly amount equal to 50 percent of the monthly amount payable to the married Participant during his or her lifetime. This form of payment, which constitutes a 50% joint and survivor annuity, shall be the Actuarial Equivalent of the single life annuity otherwise payable to the Participant, based on the age of the Participant and the age of the Participant's Spouse as of the Annuity Commencement Date.

A Participant also may elect to be paid under any alternative form of payment available under the IBM Retirement Plan except for the Early Retirement Level Income Option. Any such election must be made in the manner and form prescribed by IBM's Executive Compensation Department which may, in certain instances, require the consent of the Participant's Spouse to the alternative

 JMS Job Number: 08-30758-3
 Printed: 24-Feb-2009;11:34:05
 (v.214)
 HTML Page: 32

 File: DISK114:[08ZDV3.08ZDV15803]30758-3-KK-05_ZDV15803.CHC
 Created: Jan 29 17:26 2009
 Chksum: 479803
 Folio: 29

 User: CARIASB
 EFW: 2189817
 Client: IBM CORPORATION
 Doc # 3

form of payment. Each alternative form of payment shall be the Actuarial Equivalent of the single life annuity payable to the Participant in accordance with this ARTICLE 8.

Payment of the SERP Benefit shall be made monthly as of the first day of the month beginning with the month following the month in which the Participant retires from employment with the Company.

D. Effective Date of Election

Any election under this ARTICLE 8 shall be effective on the later of the Participant's Annuity Commencement Date or 30 days after IBM's Executive Compensation Department receives the election. The death of a survivor annuitant before the Participant's Annuity Commencement Date automatically revokes any such election. The death of a survivor annuitant on or after the Participant's Annuity Commencement Date does not revoke the Participant's election.

E. Revocation of Election

A Participant may revoke an election he or she has made under this ARTICLE 8 at any time before the Participant's Annuity Commencement Date. In order to be effective, any such revocation must be received by IBM's Executive Compensation Department before the Annuity Commencement Date and must be made in the manner and form prescribed by IBM's Executive Compensation Department. A timely revocation of an election shall only become effective upon receipt by IBM's Executive Compensation Department.

If a Participant revokes an election of an alternative form of payment, the Participant's form of payment shall automatically revert to the normal form of payment prescribed by this ARTICLE 8. After revoking an election, the Participant may elect an alternative form of payment in accordance with this ARTICLE 8; however, in order to become effective, the Participant's election of an alternative form of payment (other than the normal form of payment) must be received by IBM's Executive Compensation Department before the Participant's Annuity Commencement Date. A timely election shall become effective as of the later of the Participant's Annuity Commencement Date or 30 days after IBM's Executive Compensation Department receives the election.

F. SERP Benefits for Disabled Participants

A Participant who (i) becomes totally and permanently disabled (as determined in accordance with the terms of the IBM Long Term Disability Plan) after becoming eligible

 JMS Job Number: 08-30758-3
 Printed: 24-Feb-2009;11:34:05
 (v.214)
 HTML Page: 33

 File: DISK114:[08ZDV3.08ZDV15803]30758-3-KK-05_ZDV15803.CHC
 Created: Jan 29 17:26 2009
 Chksum: 854910
 Folio: 30

 User: CARIASB
 EFW: 2189817
 Client: IBM CORPORATION
 Doc # 3

to retire hereunder and while at Executive Level, (ii)remains so disabled until Normal Retirement Age, and (iii) receives benefits under the IBM Long Term Disability Plan, shall be eligible to receive a SERP Benefit upon reaching Normal Retirement Age, notwithstanding his or her ineligibility for that Benefit under other provisions of the Plan.

The Annuity Commencement Date for such disabled Participant shall be his or her Normal Retirement Date. The disabled Participant's SERP benefit shall be based on the Participant's Pay and Continuous Service on the date the Participant's IBM Sickness and Accident Income Plan benefits cease.

ARTICLE 9 - Preretirement Spousal Annuity

A preretirement spousal annuity shall be payable to the Spouse of a Participant who dies before his or her Annuity Commencement Date, but who, on the date of death, is both married and eligible to retire immediately hereunder. The preretirement spousal annuity shall be the survivor annuity that the Participant's Spouse would have received under the Plan had the Participant retired on his or her date of death with a 50 percent joint and survivor annuity in effect in accordance with the provisions of ARTICLE 8 hereof. In no event shall the preretirement spousal annuity be payable to anyone other than the Participant's Spouse on the date of the Participant's death.

ARTICLE 10 - Suspension of Benefits for Reemployed Retired Participants

If a retired Participant is reemployed by the Company, any SERP Benefits otherwise payable to the Participant shall be suspended during the period of reemployment. If the reemployed Participant subsequently completes one year of Continuous Service and retires from the Company, the Participant shall be eligible for SERP Benefits under the terms of the Plan in effect on the date the Participant's employment with the Company ceases, based on the Participant's Pay and Continuous Service as of that date, but reduced by the Actuarial Equivalent of any Benefits paid before the Participant's reemployment. If the reemployed Participant again retires without having completed one year of Continuous Service during his or her period of reemployment, the SERP Benefits being paid to the Participant immediately before his or her reemployment shall resume, without adjustment, immediately following his or her retirement.

 JMS Job Number: 08-30758-3
 Printed: 24-Feb-2009;11:34:05
 (v.214)
 HTML Page: 34

 File: DISK114:[08ZDV3.08ZDV15803]30758-3-KK-05_ZDV15803.CHC
 Created: Jan 29 17:26 2009
 Chksum: 321172
 Folio: 31

 User: CARIASB
 EFW: 2189817
 Client: IBM CORPORATION
 Doc # 3

ARTICLE 11 - Forfeiture

A. Competitive or Prejudicial Conduct

A Participant shall not render services for any organization or engage directly or indirectly in any business which, in the judgment of the chief executive officer of the Company or other senior officer designated by the Committee, is or becomes competitive with the Company, or which organization or business, or the rendering of services to such organization or business, is or becomes otherwise prejudicial to or in conflict with the interests of the Company. For a Participant whose employment has terminated, the judgment of the chief executive officer shall be based on the Participant's position and responsibilities while employed by the Company, the Participant's post-employment responsibilities and position with the other organization or business, the extent of past, current and potential completion or conflict between the Company and the other organization or business, the effect on the Company's customers, suppliers and competitors of the Participant assuming the post-employment position, the guidelines established in the then current edition of IBM's booklet, <u>Business Conduct Guidelines</u>, and such other considerations as are deemed relevant given the applicable facts and circumstances. A Participant who has retired shall be free, however, to purchase as an investment or otherwise, stock or other securities of such organization or business so long as they are listed upon a recognized securities exchange or traded over-the-counter, and such investment does not represent a substantial investment to the Participant or a greater than 10 percent equity interest in the organization or business.

B. <u>Disclosure of Confidential Information</u>

A Participant shall not, without prior written authorization from the Company, disclose to anyone outside the Company, or use in other than the Company's business, any confidential information or material, as defined in the Company's Agreement Regarding Confidential Information and Intellectual Property, related to the business of the Company, acquired by the Participant either during or after employment with the Company.

C. <u>Disclosure and Assignment of Rights</u>

A Participant, pursuant to the Company's Agreement Regarding Confidential Information and Intellectual Property shall disclose promptly and assign to the Company all right, title, and interest in any invention or idea, patentable or not, made or conceived by the Participant during employment by the Company, relating in any manner

 JMS Job Number: 08-30758-3
 Printed: 24-Feb-2009;11:34:05
 (v.214)
 HTML Page: 35

 File: DISK114:[08ZDV3.08ZDV15803]30758-3-KK-05_ZDV15803.CHC
 Created: Jan 29 17:26 2009
 Chksum: 107773
 Folio: 32

 User: CARIASB
 EFW: 2189817
 Client: IBM CORPORATION
 Doc # 3

to the actual or anticipated business, research, or development work of the Company and shall do anything reasonably necessary to enable the Company to secure a patent where appropriate in the United States and in other countries.

D. Forfeiture and Rescission

Upon retirement, and from time to time thereafter upon request by the Committee, the Participant shall certify on a form acceptable to the Committee that he or she is in compliance with the terms and conditions of the Plan. Failure to comply with the provisions of Section A, B, or C of this ARTICLE prior to retirement or receipt of any Benefit payment hereunder shall cause the forfeiture of all SERP Benefits even if the failure to comply is not discovered until Benefits have commenced. Failure to comply with the provisions of Section A, B, and C of this ARTICLE after SERP Benefits have commenced hereunder shall cause any such payments to be rescinded from the point in time when the conduct which led to the failure to comply occurred. The Plan Administrator shall notify the Participant in writing of any such rescission, and within ten days after receiving a notice of rescission from the Company, the Participant shall pay to the Company in cash the amount of any payment that has been rescinded in accordance with this ARTICLE.

ARTICLE 12 - Information for Benefits Calculations

A. <u>Incomplete or Incorrect Information</u>

Any delay in receiving from a Participant or Beneficiary information requested by the Company's Executive Compensation Department, including but not limited to information regarding a Participant's Spouse or other factors necessary for the calculation of Benefits under the Plan, shall result in the Benefits payable being based initially on the information then available to IBM's Executive Compensation Department and the Plan Administrator, and their estimate of any unavailable information. If additional or different information thereafter becomes available to IBM's Executive Compensation Department or the Plan Administrator, Benefits shall be adjusted appropriately as determined by the Plan Administrator.

B. Overpayments

If any overpayment of Benefits is made under the Plan, the amount of the overpayment may be set off against further amounts payable to or on account of the person who received the overpayment until the overpayment has been

 JMS Job Number: 08-30758-3
 Printed: 24-Feb-2009;11:34:05
 (v.214)
 HTML Page: 36

 File: DISK114:[08ZDV3.08ZDV15803]30758-3-KK-05_ZDV15803.CHC
 Created: Jan 29 17:26 2009
 Chksum: 557115
 Folio: 33

 User: CARIASB
 EFW: 2189817
 Client: IBM CORPORATION
 Doc # 3

recovered in full. The foregoing remedy is not intended to be exclusive.

ARTICLE 13 - Alienation of Benefits

No Benefit payable under the Plan shall be subject to alienation, sale, transfer, assignment, pledge, attachment, garnishment, lien, levy or like encumbrance. No Benefit under the Plan shall in any manner be liable for or subject to the debts or liabilities of any person entitled to Benefits under the Plan.

ARTICLE 14 - Withholding Taxes

The Company and the Plan Administrator shall withhold such taxes and make such reports to governmental authorities as they reasonably believe to be required by law.

ARTICLE 15 - Distributions to Minors and Incompetents

If the Plan Administrator determines that any Participant or Beneficiary receiving or entitled to receive Benefits under the Plan is incompetent to care for his or her affairs, and in the absence of the appointment of a legal guardian of the property of the incompetent, payments due under the Plan (unless prior claim thereto has been made by a duly qualified guardian, committee or other legal representative) may be made to the spouse, parent, brother or sister or other person, including a hospital or other institution, deemed by the Plan Administrator to have incurred or to be liable for expenses on behalf of such incompetent.

In the absence of the appointment of a legal guardian of the property of a minor, any minor's share of Benefits under the Plan may be paid to such adult or adults as in the opinion of the Plan Administrator have assumed the custody and principal support of such minor.

The Plan Administrator, however, in its sole discretion, may require that a legal guardian for the property of any such incompetent or minor be appointed before authorizing the payment of Benefits in such situations. Benefit payments made under the Plan in accordance with determinations of the Plan Administrator pursuant to this ARTICLE 15 shall be a complete discharge of any obligation arising under the Plan with respect to such Benefit payments.

 JMS Job Number: 08-30758-3
 Printed: 24-Feb-2009;11:34:05
 (v.214)
 HTML Page: 37

 File: DISK114:[08ZDV3.08ZDV15803]30758-3-KK-05_ZDV15803.CHC
 Created: Jan 29 17:26 2009
 Chksum: 338274
 Folio: 34

 User: CARIASB
 EFW: 2189817
 Client: IBM CORPORATION
 Doc # 3

ARTICLE 16 - No Right to Employment

Nothing herein contained shall be deemed to give any employee the right to be retained in the service of the Company or to interfere with the right of the Company to discharge any employee at any time without regard to the effect that such discharge may have upon the employee under the Plan.

ARTICLE 17 - Unfunded Plan

The Plan shall be unfunded. The Company shall not be required to segregate any assets to provide Benefits, nor shall the Plan be construed as providing for such segregation, nor shall the Company or the Committee be deemed to be a trustee of any assets of the Plan. Any liability of the Company to any Participant or Beneficiary with respect to SERP Benefits shall be based solely upon any contractual obligations created by the Plan. No such obligation of the Company shall be deemed to be secured by any pledge or other encumbrance or any property of the Company. Neither the Company nor the Committee shall be required to give any security or bond for the performance of any obligation created by the Plan.

ARTICLE 18 - Miscellaneous

A. <u>Construction</u>

Unless the contrary is plainly required by the context, wherever any words are used herein in the masculine gender, they shall be construed as though they were also used in the female gender, and vice versa, and wherever any words are used herein in the singular form, they shall be construed as though they were also used in the plural form, and vice versa.

B. <u>Severability</u>

If any provision of the Plan is held illegal or invalid for any reason, such illegality or invalidity shall not affect the remaining parts of the Plan, and the Plan shall be construed and enforced as if such illegal or invalid provision had never been inserted herein.

C. <u>Titles and Headings Not to Control</u>

The titles to ARTICLES and the headings of Sections in the Plan are placed herein for convenience of reference only, and in the event of any conflict, the text of the Plan, rather than such titles or headings, shall control.

 JMS Job Number: 08-30758-3
 Printed: 24-Feb-2009;11:34:05
 (v.214)
 HTML Page: 38

 File: DISK114:[08ZDV3.08ZDV15803]30758-3-KK-05_ZDV15803.CHC
 Created: Jan 29 17:26 2009
 Chksum: 820451
 Folio: 35

 User: CARIASB
 EFW: 2189817
 Lient: IBM CORPORATION
 Doc # 3

D. <u>Complete Statement of Plan</u>

This document is a complete statement of the Plan. The Plan may be amended, modified or terminated only in writing and then only as provided herein.

E. <u>Booklets and Brochures</u>

The Company shall from time to time issue to Participants one or more booklets or brochures summarizing the Plan. In the event of any conflict between the Plan document and the booklets and brochures, the Plan document shall control.

ARTICLE 19 - Situs of Plan; Governing Law

The situs of the Plan shall be the State of New York. The Plan shall be governed by ERISA, and to the extent not preempted by ERISA, the law of the State of New York.

 JMS Job Number: 08-30758-3
 Printed: 24-Feb-2009;11:34:05
 (v.214)
 HTML Page: 39

 File: DISK114:[08ZDV3.08ZDV15803]30758-3-KK-05_ZDV15803.CHC
 Created: Jan 29 17:26 2009
 Chksum: 47566
 Folio: 36

 User: CARIASB
 EFW: 2189817
 Client: IBM CORPORATION
 Doc # 3

APPENDIX C

Heritage PwCC Partner Plan

ARTICLE C1 - Purpose

This APPENDIX C, which is effective October 1, 2002, describes the SERP Benefit for a Regular Employee who is an Executive, as the term Executive is defined in ARTICLE C2.

ARTICLE C2 - Definitions

For purposes of this APPENDIX C, capitalized terms shall have the same meaning as they do in ARTICLE 2, except the following terms shall have the following meanings:

- a. Benefit Service an Executive's Continuous Service that occurs on or after October 1, 2002, while a Regular Employee or a Leave of Absence Employee, and while accruing benefits under the IBM Personal Pension Plan, rounded to the next completed month, except that Benefit Service shall not exceed 20 years minus the number of years of Partner Service, and shall not include periods of Continuous Service that occur prior to the latest date of hire or rehire with IBM.
- b. Continuous Service shall have the same meaning as it does in ARTICLE 2, except that Continuous Service shall include Partner Service.
- c. Eligibility Service shall have the same meaning as it does in ARTICLE 2, except that Eligibility Service shall include Partner Service.
- d. Executive an individual who is listed in Exhibit I, which exhibit is maintained in the office of the Director of Executive Compensation of IBM. Exhibit I contains a list of individuals who were partners with PwC immediately prior to October 1, 2002, and who became employed by IBM as of October 1, 2002.
- e. Offset Amount the annual single life annuity described in Section A of ARTICLE C5.
- f. Pay shall have the same meaning as it does in ARTICLE 2, except that Compensation and Continuous Service earned before October 1, 2002 shall not be considered.
- g. Partner Service an Executive's service while a partner with PwC prior to October 1, 2002, as determined based on the methodology for calculating Benefit Service under the IBM Personal Pension Plan and based on the date the Executive became a partner at PwC, as provided to IBM by PwC.
- h. PwC PricewaterhouseCoopers.
- i. Target Percentage a percentage that is determined based on age (to a maximum of 50 years) plus Partner Service (to a maximum of 20 years), as shown below:

 JMS Job Number: 08-30758-3
 Printed: 24-Feb-2009;11:34:05
 (v.214)
 HTML Page: 40

 File: DISK114:[08ZDV3.08ZDV15803]30758-3-KK-05_ZDV15803.CHC
 Created: Jan 29 17:26 2009
 Chksum: 614316
 Folio: 37

 User: CARIASB
 EFW: 2189817
 Client: IBM CORPORATION
 Doc # 3

If age on September 30, 2002 plus Partner Service is	Target Percentage is
60 or more	100%
56 but less than 60	90
52 but less than 56	80
48 but less than 52	70
44 but less than 48	60
40 but less than 44	50
Less than 40	0

ARTICLE C3 - Coverage and Effect

This Appendix C describes the SERP Benefit for a Regular Employee who is an Executive, as the term Executive is defined in ARTICLE C2. The provisions of ARTICLES 2 through 19 shall apply in determining the SERP Benefit, except as otherwise provided in ARTICLES C2, C4, C5 and C6.

ARTICLE C4 - Eligibility for SERP Benefits

Notwithstanding ARTICLE 7, a Participant shall be eligible for a SERP Benefit only if the Participant is an Executive on his or her date of termination with IBM, a forfeiture under ARTICLE 11 does not occur, and the Participant's employment with IBM terminates for any reason other than cause (i) on a date after the Participant has completed five years of Eligibility Service and has attained age 50, or (ii) solely with respect to the amount shown in Exhibit II, which exhibit is maintained in the office of the Director of Executive Compensation of IBM, on a date when such amount is greater than \$0.

ARTICLE C5 - SERP Benefits

A. Formula.

Notwithstanding Section A of ARTICLE 8, a Participant's annual SERP Benefit, when expressed as a single life annuity commencing as of the first day of the month next following the Participant's 409A Separation from Service, shall equal 1.5% times Pay times the number of years of Benefit Service (but not to exceed 20 years minus the number of years of Partner Service) times the Participant's Target Percentage.

There shall be offset from the amount described in the preceding paragraph, an Offset Amount. The Offset Amount shall equal (1) below if a Participant has a 409A Separation from Service after December 31, 2007, and the sum of (1) and (2) below if a Participant has a 409A Separation from Service before January 1, 2008:

(1) The annual single life annuity the Participant is entitled to receive under the IBM Personal Pension Plan and the IBM Excess Personal Pension Plan beginning on the Annuity Commencement Date. For this purpose, the single life annuity will be

 JMS Job Number: 08-30758-3
 Printed: 24-Feb-2009;11:34:05
 (v.214)
 HTML Page: 41

 File: DISK114:[08ZDV3.08ZDV15803]30758-3-KK-05_ZDV15803.CHC
 Created: Jan 29 17:26 2009
 Chksum: 382163
 Folio: 38

 User: CARIASB
 EFW: 2189817
 Client: IBM CORPORATION
 Doc # 3

calculated based on what the Participant's benefit under the IBM Personal Pension Plan and IBM Excess Personal Pension Plan would have been if the Participant had not received any distributions from such plans before the Annuity Commencement Date, and this offset shall first be calculated without regard to any settlement benefit due in connection with the litigation entitled, <u>Cooper v. IBM</u>; the Offset Amount shall then be increased to reflect such settlement benefit in accordance with the methodology adopted by the Company on or before December 31, 2008; plus

(2) The annual single life annuity that would be described in Section A(1) of this ARTICLE C5 if the Pay Credit Percentage described in Section 11.3(d) of the IBM Personal Pension Plan was 3% instead of 5%.

For purposes of calculating the Offset Amount in the case of a 409A Separation from Service on account of a Qualifying Leave, the Participant's benefits under the IBM Personal Pension Plan and the IBM Excess Personal Pension Plan shall be calculated using the same methodology that applies to calculate the amount of a Participant's Excess Prior Plan Benefit under Section 5.02(d) of the IBM Excess Personal Pension Plan.

A Participant who is listed in Exhibit II shall receive an additional annual single life annuity equal to the amount described in Exhibit II, which amount is dependent on the Participant's Annuity Commencement Date, times the Participant's Target Percentage. If the Participant's Annuity Commencement Date is after December 31, 2007, the amount described in Exhibit II shall be multiplied by a fraction, the numerator of which is the Participant's Benefit Service (disregarding the 20 year cap) as of December 31, 2007, and the denominator of which is the sum of the numerator and the amount of Continuous Service the Participant earns after December 31, 2007 and before the Participant's Annuity Commencement Date. For Annuity Commencement Dates not listed in Exhibit II, linear interpolation shall be used.

B. Reduction for SERP Benefits Payable Prior to Age 55.

Notwithstanding Section B of ARTICLE 8, if the Participant's Annuity Commencement Date is on or after his or her 55th birthday, the Participant's SERP Benefit when paid in the form of a single life annuity, shall be equal to the SERP Benefit calculated in accordance with Section A of this ARTICLE C5.

If the Participant's Annuity Commencement Date is before his or her 55th birthday, the Participant's SERP Benefit, as calculated in the form of a single life annuity and before offsetting the Offset Amount described in Section A of this ARTICLE C5 and before adding the additional amount described in Exhibit II, shall be reduced by 2/3 of 1% for each month that the Annuity Commencement Date precedes age 55; however, if a Participant is eligible to receive a SERP Benefit on his or her Annuity Commencement Date without regard to this sentence and the Participant incurs a Qualifying Leave, the amount of the Participant's monthly SERP Benefit shall be calculated using the same methodology that applies to calculate the amount of a Participant's Excess Prior Plan Benefit under Section 5.02(d) of that plan, and the resulting monthly annuity shall be adjusted in the same manner as described in Section 5.02(e) of that plan.

 JMS Job Number:
 08-30758-3
 Printed:
 24-Feb-2009;11:34:05
 (v.214)
 HTML Page:
 42

 File:
 DISK114:[08ZDV3.08ZDV15803]30758-3-KK-05_ZDV15803.CHC
 Created:
 Jan 29 17:26 2009
 Chksum:
 585936
 Folio:
 39

 User:
 CARIASB
 EFW:
 2189817
 Lient:
 IBM CORPORATION
 BM CORPORATION
 Doc # 3

<u>ARTICLE C6 - Preretirement Survivor Annuity</u>

Notwithstanding ARTICLE 9, a preretirement survivor annuity shall be payable only to the Spouse or Domestic Partner of a Participant who dies before his or her Annuity Commencement Date, but who, on the date of death, has a Spouse or Domestic Partner and who, on the date of death, has (i) completed five years of Eligibility Service and has attained age 50, or (ii) solely with respect to the amount shown in Exhibit II, has an amount that is greater than \$0. The preretirement survivor annuity shall be the survivor annuity that the Participant's Spouse or Domestic Partner would have received under the Plan had the Participant terminated employment on his or her date of death with a 50% joint and survivor annuity in effect in accordance with the provisions of ARTICLE 8. The Spouse or Domestic Partner shall begin receiving the preretirement survivor annuity as of the first day of the month next following the Participant's date of death.

 JMS Job Number:
 08-30758-3
 Printed:
 24-Feb-2009;11:34:05
 (v.214)
 HTML Page:
 43

 File:
 DISK114:[08ZDV3.08ZDV15803]30758-3-KK-05_ZDV15803.CHC
 Created:
 Jan 29 17:26 2009
 Chksum:
 244705
 Folio:
 40

 User:
 CARIASB
 EFW:
 2189817
 Lient:
 IBM CORPORATION
 BM CORPORATION
 Doc # 3

EXHIBITS I and II

[Employee Data Redacted]

40

 JMS Job Number: 08-30758-3
 Printed: 24-Feb-2009;11:34:05
 (v.214)
 HTML Page: 44

 File: DISK114:[08ZDV3.08ZDV15803]30758-3-KK-09_ZDV15803.CHC
 Created: Jan 27 22:46 2009
 Chksum: 336805
 Folio:

 User: CARIASB
 EFW: 2189817
 Client: IBM CORPORATION
 Doc # 3

APPENDIX D IBM SECTION 409A UMBRELLA DOCUMENT

For purposes of plans of International Business Machines or any member of its controlled group as determined under \$414(b) or (c) of the Internal Revenue Code (collectively, "IBM") that are subject to \$ 409A of the Internal Revenue Code ("\$ 409A"), any benefit subject to \$ 409A that is paid on account of a separation from service shall be paid on account of a "409A Separation from Service," as defined below. In addition, for purposes of applying the six-month delay described in \$ 409A(a)(2)(B)(i), a "specified employee" is a 409A Key Employee, as defined below.

- 1. The term "409A Key Employee" means, for each 12-consecutive-month period beginning on any April 1 that occurs after January 1, 2008 (an "effective period"), an individual who is a "specified employee" of IBM (within the meaning of Treas. Reg. § 1.409A-1(i)) within the 12-consecutive-month period ending on the December 31 immediately preceding the start of such effective period. For purposes of the preceding sentence, "specified employees" include:
 - (a) each employee of IBM on IBM's U.S. payroll, not to exceed 50, who is designated by IBM as an officer and whose pay (as defined under Treas. Reg. § 1.415(c)-2(d)(4)) exceeds the dollar limitation under § 416(i)(1)(A)(i) of the Internal Revenue Code ("§ 416 Pay Limit"); plus
 - (b) the highest paid Band A executives (as defined by IBM's rules and regulations) on IBM's U.S. payroll whose pay exceeds the § 416 Pay Limit (where pay is defined under Treas. Reg. § 1.415(c)-2(d)(4)), such that, when combined with the employees in subsection (a) (designated officers), there are no more than 50 "specified employees" on IBM's U.S. payroll; plus
 - if the total number of individuals designated as "specified employees" under subsections (a) and (b) is less than 50, the highest paid other employees on IBM's U.S. payroll (where pay is defined under Treas. Reg. § 1.415(c)-2(d)(4)), such that, when combined with the employees in subsections (a) (designated officers) and (b) (Band A executives), there are no more than 50 "specified employees" on IBM's U.S. payroll; plus
 - each employee of IBM who: (1) is entitled to a benefit that is subject to § 409A, (2) is not on a U.S. payroll, and (3) is considered to be an officer for purposes of identifying "specified employees" under Treas. Reg. § 1.409A-1(i).
- **2.** The term "409A Separation from Service" means, effective January 1, 2009, a separation from service within the meaning of Treas. Reg. § 1.409A-1(h), which shall include, but not be limited to, the following events:
 - (a) A "termination of employment," as that term is applied for purposes of the IBM 401(k) Plus Plan (except to the extent that an earlier event associated with such termination of employment is described in subsections (b) through (d), below);
 - **(b)** The start of a bridge leave or a pre-retirement planning leave;
 - (c) A permanent reduction in services to no more than 20% of the average level of services performed over the immediately preceding 36-month period (or the full period of services if less);
 - (d) The six-month anniversary of a leave of absence, when no services are performed (including paid and unpaid leave and including disability leave or any combination thereof) other than a military leave.

From January 1, 2008 through December 31, 2008, a "409A Separation from Service" means a good faith interpretation of "separation from service," within the meaning of § 409A(a)(2)(A)(i), and includes the following rules:

i. A Participant who is on a bridge leave or a pre-retirement planning leave as of December 31, 2007, shall have a 409A Separation from Service as of December 31, 2007;

 JMS Job Number:
 08-30758-3
 Printed:
 24-Feb-2009;11:34:05
 (v.214)
 HTML Page:
 45

 File:
 DISK114:[08ZDV3.08ZDV15803]30758-3-KK-09_ZDV15803.CHC
 Created:
 Jan 27 22:46 2009
 Chksum:
 414880
 Folio:

 User:
 CARIASB
 EFW:
 2189817
 Client:
 IBM CORPORATION
 Doc # 3

ii. If a Participant—

- (1) during 2008 has an event described in paragraph (c) or has a six-month anniversary described in paragraph (d),
- (2) does not otherwise incur a separation from service prior to December 31, 2008, and
- (3) has not returned to active employment (or, in the case of an event described in (c), to full schedule employment) on or before December 31, 2008,

the Participant shall have a 409A Separation from Service as of December 31, 2008.

 JMS Job Number:
 08-30758-1

 File:
 [08ZDV15801]DOCUMENT-END

 User:
 CARIASB
 EFW:
 2189817

Printed: 24-Feb-2009;11:34:05 Created: N/A Client: IBM CORPORATION

(v.214)

HTML Page:

Doc # 3

</TEXT>
</DOCUMENT>

 JMS Job Number: 08-30758-1
 Printed: 24-Feb-2009;11:34:05
 (v.214)
 HTML Page:

 File: [08ZDV15801]DOCUMENT-BEGIN
 Created: N/A
 N/A
 Doc # 4

 User: CARIASB
 EFW: 2189817
 Client: IBM CORPORATION
 Doc # 4

<DOCUMENT>
<TYPE> EX-10.3
<DESCRIPTION> Exhibit 10.3
<FILENAME> a2189817zex-10_3.htm
<TEXT>

 JMS Job Number:
 08-30758-3
 Printed:
 24-Feb-2009;11:34:05
 (v.214)
 HTML Page:
 1

 File:
 DISK114:[08ZDV3.08ZDV15803]30758-3-KM-01_ZDV15803.CHC
 Created:
 Feb 24 09:51 2009
 Chksum:
 223900
 Folio:

 User:
 CARIASB
 EFW:
 2189817
 Client:
 IBM CORPORATION
 Doc # 4

Exhibit 10.3

Note: This exhibit reflects amendments to clarify the administrative structure of the IBM Excess 401(k) Plus Plan.

IBM EXCESS 401(k) PLUS PLAN

Effective January 1, 2008 (except as otherwise provided herein)

 JMS Job Number: 08-30758-3
 Printed: 24-Feb-2009;11:34:05
 (v.214)
 HTML Page: 2

 File: DISK114:[08ZDV3.08ZDV15803]30758-3-KM-01_ZDV15803.CHC
 Created: Feb 24 09:51 2009
 Chksum: 472327
 Folio: Doc # 4

 User: CARIASB
 EFW: 2189817
 Client: IBM CORPORATION
 Doc # 4

TABLE OF CONTENTS

ARTICLE	E I. INTRODUCTION	1
	Name of Plan and Effective Date	1
1.02.	Purpose	1
	Legal Status	1
	Section 409A	1
	E II. DEFINITIONS	3
_	E III. ELIGIBILITY	9
	Eligibility for Elective Deferrals	9
	Eligibility for Matching and Match Maximizer Contributions	9
	Eligibility for Automatic Contributions and Transition Credits	9
	Eligibility for Section 415 Excess Credits	10
	Eligibility for Discretionary Awards	10
	E IV. ELECTIVE DEFERRALS AND MATCHING CONTRIBUTIONS	11
	Elective Deferrals	11
	Matching Contributions	12
	E V. NON-ELECTIVE CREDITS	14
_	Automatic Contributions	14
	Transition Credits	14
	Section 415 Excess Credits	14
	Discretionary Awards	14
ARTICLE	E VI. VESTING, DEEMED INVESTMENT OF ACCOUNTS	15
	Individual Accounts	15
	Vesting of Accounts	15
6.03	Deemed Investment of Accounts	15

 JMS Job Number:
 08-30758-3
 Printed:
 24-Feb-2009;11:34:05
 (v.214)
 HTML Page:
 3

 File:
 DISK114:[08ZDV3.08ZDV15803]30758-3-KM-01_ZDV15803.CHC
 Created:
 Feb 24 09:51 2009
 Chksum:
 854041
 Folio:
 2

 User:
 CARIASB
 EFW:
 2189817
 Client:
 IBM CORPORATION
 BM CORPORATION
 Doc # 4

Exhibit A

ARTICL	E VII. PAYMENT OF GRANDFATHERED AMOUNTS	18
7.01	Grandfathered Treatment of Grandfathered Amounts	18
7.02	Payment of Grandfathered Amounts Upon Death	18
7.03	Options for Payment of Grandfathered Amounts Upon Termination of Employment	18
	Payment of Grandfathered Amounts Upon Termination of Employment	19
	E VÍÍI. PAYMENT OF NON-GRANDFATHERED AMOUNTS	20
8.01	Payment of Non-Grandfathered Amounts Upon Death	20
8.02	Form of Payment for Non-Grandfathered Amounts Paid Upon a 409A Separation from Service.	20
	Electing and Changing Payment Options for Non-Grandfathered Amounts	21
8.04	Payment of Non-Grandfathered Upon a 409A Separation from Service	23
8.05	Special Rules for Payment of Non-Grandfathered Amounts Upon a 409A Separation from Service in	
	First Quarter of 2008	24
8.06	Valuation of Non-Grandfathered Accounts	24
8.07	Effect of Rehire on Non-Grandfathered Payments	25
ARTICL	E IX. ADMINISTRATION	26
9.01	Amendment or Termination	26
9.02	Responsibilities	26
ARTICL	E X. ĜENERAL PROVISIONS	28
10.0	1. Funding	28
10.0	2. No Contract of Employment	28
10.0	3. Facility of Payment	28
10.0	4. Withholding Taxes	29
10.0	5. Nonalienation	29

JMS Job Number: 08-30758-3 File: DISK114:[08ZDV3.08ZDV15803]30758-3-KM-01_ZDV15803.CF User: CARIASB EFW: 2189817	Printed: 24-Feb-2009;11:34:05 IC Created: Feb 24 09:51 2009 Client: IBM CORPORATION	(v.214) Chksum: 269293	HTML Page: 4 Folio: 3 Doc # 4
	Exhibit A		
10.06. Administration 10.07. Construction ARTICLE XI. CLAIMS PROCEDURE			29 29 30

 JMS Job Number: 08-30758-3
 Printed: 24-Feb-2009;11:34:05
 (v.214)
 HTML Page: 5

 File: DISK114:[08ZDV3.08ZDV15803]30758-3-KM-01_ZDV15803.CHC
 Created: Feb 24 09:51 2009
 Chksum: 836046
 Folio:

 User: CARIASB
 EFW: 2189817
 Client: IBM CORPORATION
 Doc # 4

ARTICLE I. INTRODUCTION

1.01. Name of Plan and Effective Date. The IBM Executive Deferred Compensation Plan (the "EDCP") is hereby renamed and restated as the "IBM Excess 401(k) Plus Plan" (the "Plan"). The Plan is effective as of January 1, 2008 (the "Effective Date"), except as provided in Section 1.04, below, with respect to amounts earned before the Effective Date. In addition, the EDCP plan document in effect prior to the Effective Date (the "EDCP document") continues to govern the portion of the Plan consisting of "deferred shares" (as defined in the EDCP document). The EDCP document is Appendix A (and will be attached when its restatement is first adopted after the Effective Date).

1.02. Purpose. The purpose of the Plan is to attract and retain employees by providing a means for employees to defer their pay and obtain matching and other company contributions outside of the IBM 401(k) Plus Plan, which is subject to certain limits under the Internal Revenue Code of 1986, as amended (the "Code"). All Plan benefits are paid out of the general assets of the Company (as defined in ARTICLE II).

1.03. Legal Status. The Plan consists of two separate plans:

- (a) An unfunded deferred compensation plan for a select group of management or highly compensated employees (within the meaning of Sections 201(2), 301(a)(3), 401(a)(1), 4021(b)(6) of Employee Retirement Income Security Act of 1974, as amended ("ERISA")), except to the extent that the Plan provides benefits as described in subsection (b), below; and
- (b) An "excess benefit plan" (within the meaning of Section 3(36) of ERISA), to the extent the Plan provides benefits that Section 415 of the Code prevents the IBM 401(k) Plus Plan from providing.

1.04. Section 409A.

- (a) *Grandfathered Amounts under Section 409A*. Benefits earned and vested under the EDCP before January 1, 2005, as adjusted for earnings, gains, or losses on those benefits ("Grandfathered Amounts") are treated as grandfathered for purposes of Section 409A of the Code. Grandfathered Amounts are subject to the terms of the EDCP in effect on October 3, 2004, except as provided herein or in Appendix A. For recordkeeping purposes, the Company will account separately for Grandfathered Amounts.
- (b) *Non-Grandfathered Amounts*. With respect to benefits under the Plan (including benefits earned before the Effective Date) other than Grandfathered Amounts ("Non-Grandfathered Amounts"), the Plan is intended, and shall be construed, to comply with the requirements of Section 409A of the Code. Non-Grandfathered Amounts earned before the Effective Date were subject, before

 JMS Job Number: 08-30758-3
 Printed: 24-Feb-2009;11:34:05
 (v.214)
 HTML Page: 6

 File: DISK114:[08ZDV3.08ZDV15803]30758-3-KM-01_ZDV15803.CHC
 Created: Feb 24 09:51 2009
 Chksum: 489229
 Folio: 2

 User: CARIASB
 EFW: 2189817
 Client: IBM CORPORATION
 Doc # 4

the Effective Date, to the terms of the EDCP, as amended, including, for example, the requirement that any payment to a 409A Key Employee (as defined in ARTICLE II) that would otherwise be paid in the first six months after a separation from service was instead paid in the seventh month. Notwithstanding anything to the contrary in this Section 1.04, in no event shall the Company, its officers, directors, employees, parents, subsidiaries, or affiliates be liable for any additional tax, interest, or penalty incurred by a Participant or Beneficiary as a result of the Plan's failure to satisfy the requirements of Section 409A of the Code, or as a result of the Plan's failure to satisfy any other applicable requirements for the deferral of tax.

 JMS Job Number:
 08-30758-3
 Printed:
 24-Feb-2009;11:34:05
 (v.214)
 HTML Page:
 7

 File:
 DISK114:[08ZDV3.08ZDV15803]30758-3-KM-01_ZDV15803.CHC
 Created:
 Feb 24 09:51 2009
 Chksum:
 299878
 Folio:
 3

 User:
 CARIASB
 EFW:
 2189817
 Client:
 IBM CORPORATION
 Doc # 4

ARTICLE II. DEFINITIONS

The following words and phrases as used herein have the following meanings unless a different meaning is required by the context:

- "401(k) Plan" means the IBM 401(k) Plus Plan as in effect from time to time, including, with respect to periods before the Effective Date, the IBM Savings Plan and any other predecessor to the IBM 401(k) Plus Plan, as applicable.
- "409A Key Employee" has the meaning described in the IBM Section 409A Umbrella Document, which is Appendix B.
- "409A Separation from Service" has the meaning described in the IBM Section 409A Umbrella Document attached to this Plan as Appendix B.
- "Account" means a record-keeping account maintained for a Participant under the Plan. A Participant's Accounts under the Plan include, where applicable, a Pre-2005 Elective Deferral Account, a Pre-2005 Company Account, a Post-2004 Elective Deferral Account, and a Post-2004 Company Account.
- "Actively Employed" means actively employed by the Company, including on a leave of absence other than a bridge leave, a pre-retirement planning leave, or a leave during which the individual is receiving LTD Benefits.
- "Automatic Contribution" has the meaning provided in Section 5.01.
- "Base Pay" means an Employee's base pay (determined under the 401(k) Plan) from the Company for employment while on a U.S. payroll, determined before reduction for deferrals under the Plan or the 401(k) Plan or for amounts not included in income on account of salary reductions under Code section 125 or 132(f). However, Base Pay does not include any pay during a Deferral Period that is paid after an Employee's 409A Separation from Service (except amounts paid in the pay period in which the Employee's 409A Separation from Service occurs and Rehire Pay).
- "Beneficiary" means a person who is designated by a Participant or by the terms of the Plan to receive a benefit under the Plan by reason of the Participant's death. Each Participant's Beneficiary under the Plan shall be the person or persons designated as the Participant's Beneficiary under the Plan, in the form and manner prescribed by the Plan Administrator. If no such beneficiary designation is in effect under the Plan at the time of the Participant's death, or if no designated beneficiary under the Plan survives the Participant, the Participant's Beneficiary shall be the person or persons determined to be the Participant's beneficiary under the 401(k) Plan (including the default beneficiary rules under the 401(k) Plan, if no beneficiary is designated under that plan).

"Board" means the Board of Directors of IBM.

 JMS Job Number:
 08-30758-3
 Printed:
 24-Feb-2009;11:34:05
 (v.214)
 HTML Page:
 8

 File:
 DISK114:[08ZDV3.08ZDV15803]30758-3-KM-01_ZDV15803.CHC
 Created:
 Feb 24 09:51 2009
 Chksum:
 586188
 Folio:
 4

 Ucar:
 CARIASR
 FFW:
 2189817
 Client:
 IBM CORPORATION
 Lient:
 BM CORPORATION
 Doc # 4

User: CARIASB EFW: 2189817 Client: IBM CORPORATION Doc # 4

- "Code" means the Internal Revenue Code of 1986, as amended from time to time. All citations to sections of the Code are to such sections as they may from time to time be amended or renumbered.
- "Combined Base Pay Election" has the meaning provided in Section 4.01(a)(1).
- "Company" means International Business Machines Corporation ("IBM"), a New York corporation having its principal place of business at Armonk, New York, and its Domestic Subsidiaries that are participating employers in the 401(k) Plan.
- "Company Contributions" means amounts credited to a Participant's Post-2004 Company Account, including Matching Contributions, Match Maximizer Contributions, Automatic Contributions, Transition Credits, Discretionary Awards, Section 415 Excess Credits, and any similar credits under the EDCP.
- "Deferral Election" means an Eligible Employee's election to defer Base Pay or Performance Pay under Section 4.01.
- "Deferral Period" means a period that begins on or after the Effective Date that (a) starts on January 1 and ends on the next following December 31 for Base Pay and (b) starts on April 1 and ends on the next following March 31 for Performance Pay.
- "Discretionary Award" means a credit to a Participant's Account as described in Section 5.04.
- "Domestic Subsidiary" means a "Domestic Subsidiary" as defined in the 401(k) Plan.
- "EDCP" means the IBM Executive Deferred Compensation Plan in effect before the Effective Date.
- "Effective Date" means January 1, 2008.
- "Elective Deferrals" means deferrals of Base Pay or Performance Pay credited to the Participant's Post-2004 Elective Deferral Account pursuant to a Participant's election under Section 4.01(a) or any similar provision of the EDCP.
- "Eligible Employee" means, with respect to a Plan Year, an Employee who is eligible to make Elective Deferrals or to receive Company Contributions during the Plan Year pursuant to ARTICLE III.
- "Employee" means an employee of the Company who is eligible to participate in the 401(k) Plan and is not a Supplemental Employee. Notwithstanding the foregoing, an individual who, on or after January 1, 2009, was an Employee and becomes a Supplemental Employee or begins receiving LTD Benefits before or during a Deferral Period with respect to which the individual has a valid, irrevocable Deferral Election and

 JMS Job Number: 08-30758-3
 Printed: 24-Feb-2009;11:34:05
 (v.214)
 HTML Page: 9

 File: DISK114:[08ZDV3.08ZDV15803]30758-3-KM-01_ZDV15803.CHC
 Created: Feb 24 09:51 2009
 Chksum: 744714
 Folio: 5

 User: CARIASB
 EFW: 2189817
 Client: IBM CORPORATION
 Doc # 4

without first incurring a 409A Separation from Service shall continue to be considered to be an Employee solely for purposes of the individual's eligibility during such Deferral Period to make Elective Deferrals (but not for purposes of the individual's eligibility for any Company Contribution). For example, an individual who is receiving LTD Benefits is not eligible to participate in the 401(k) Plan (as in effect on the Effective Date) and is therefore not an Employee, except that if the individual has not incurred a 409A Separation from Service, the Employee's Elective Deferrals shall continue pursuant to any irrevocable Deferral Election.

"ERISA" means the Employee Retirement Income Security Act of 1974, as amended from time to time.

"Excess 401(k) Eligible Pay" means, for each payroll period that ends after an Eligible Employee reaches his or her Program Eligibility Date, the excess, if any, of (A) the Eligible Employee's eligible compensation under the 401(k) Plan for such payroll period determined without regard to the Pay Limit, over (B) the Eligible Employee's eligible compensation under the 401(k) Plan during such payroll period determined taking into account the Pay Limit. Solely for purposes of each payroll period in Plan Year 2008:

- (a) Excess 401(k) Eligible Pay of an Eligible Employee who is an executive includes Performance Pay that is paid during the payroll period and is not eligible compensation under the 401(k) Plan minus Elective Deferrals made with respect to such Performance Pay; and
- (b) solely for purposes of calculating Match Maximizer Contributions, Excess 401(k) Eligible Pay does not include Growth Driven Profit-Sharing amounts and employee sales or services incentives that are paid in the first quarter of 2008 (however, these amounts are Excess 401(k) Eligible Pay for purposes of calculating Automatic Contributions and Transition Credits).
- "Grandfathered Amounts" has the meaning provided in Section 1.04(a).
- "IBM" means International Business Machines Corporation, any predecessor, or any successor by merger, purchase, or otherwise.
- "LTD Benefits" means benefits under the Company's long-term disability plan.
- "Matching Contribution" has the meaning provided in Section 4.02(a).
- "Match Maximizer Contribution" has the meaning provided in Section 4.02(b).
- "Non-Grandfathered Amounts" has the meaning provided in Section 1.04(b).
- "Participant" means an individual who has a positive balance in an Account under the Plan.

 JMS Job Number: 08-30758-3
 Printed: 24-Feb-2009;11:34:05
 (v.214)
 HTML Page: 10

 File: DISK114:[08ZDV3.08ZDV15803]30758-3-KM-01_ZDV15803.CHC
 Created: Feb 24 09:51 2009
 Chksum: 570418
 Folio: 6

 User: CARIASB
 EFW: 2189817
 Doc # 4

"Pay Limit" means, for a Plan Year, the limit on compensation that may be taken into account during such Plan Year under a tax-qualified plan as determined under Code Section 401(a)(17).

"Performance Pay" means an Employee's performance pay (determined under the 401(k) Plan) from the Company for employment while on a U.S. payroll, determined before reduction for deferrals under the Plan or the 401(k) Plan or for amounts not included in income on account of salary reductions under Code section 125 or 132(f). However, Performance Pay does not include any pay during a Deferral Period that is paid after an Employee's 409A Separation from Service (except amounts paid in the pay period in which the Employee's 409A Separation from Service occurs and Rehire Pay).

Notwithstanding this definition, Performance Pay that is paid in the first quarter of 2008 is subject to the following special rules:

- (a) such Performance Pay does not include Growth Driven Profit-Sharing and employee sales or services incentives;
- (b) such Performance Pay includes incentive pay (such as Annual Incentive Plan payments or sales or services incentives) that is paid to an executive; and
- (c) an Employee's deferral election with respect to such Performance Pay is subject to the advance election and deferral percentage limit terms of the EDCP.

"Plan" means this IBM Excess 401(k) Plus Plan.

"Plan Administrator" means the VP HR with functional responsibilities for IBM's benefit programs, or such other person or committee appointed pursuant to ARTICLE IX, which shall be responsible for reporting, recordkeeping, and related administrative requirements. If appointed as a committee, any one of the members of the committee may act individually on behalf of the committee to fulfill the committee's duties.

"Plan Year" means the calendar year.

"Pre-2005 Accounts" means a Participant's Pre-2005 Company Account and Pre-2005 Elective Deferral Account.

"Pre-2005 Company Account" means, for any Participant, the aggregate of the company contributions (including any discretionary awards) credited to the Participant under the EDCP before January 1, 2005, to the extent such contributions were vested as of December 31, 2004, and earnings, gains, or losses credited on those contributions, but reduced for any prior distribution under the EDCP or the Plan.

"Pre-2005 Elective Deferral Account" means, for any Participant, the aggregate of the elective deferrals credited to the Participant under the EDCP before January 1, 2005, and earnings, gains, or losses credited on those elective deferrals, but reduced for any prior distribution under the EDCP or the Plan.

 JMS Job Number: 08-30758-3
 Printed: 24-Feb-2009;11:34:05
 (v.214)
 HTML Page: 11

 File: DISK114:[08ZDV3.08ZDV15803]30758-3-KM-01_ZDV15803.CHC
 Created: Feb 24 09:51 2009
 Chksum: 318211
 Folio: 7

 User: CARIASB
 EFW: 2189817
 Client: IBM CORPORATION
 Doc # 4

"Post-2004 Accounts" means a Participant's Post-2004 Company Account and Post-2004 Elective Deferral Account.

"Post-2004 Company Account" means, for any Participant, the aggregate of (a) the Company Contributions credited to the Participant under the EDCP or the Plan on or after January 1, 2005, plus (b) any such contributions credited under the EDCP before January 1, 2005, to the extent such contributions were not vested as of December 31, 2004, and earnings, gains, or losses credited on amounts described in (a) and (b), but reduced for any prior distribution under the EDCP or the Plan.

"Post-2004 Elective Deferral Account" means, for any Participant, the aggregate of the Elective Deferrals credited to the Participant under the EDCP or the Plan on or after January 1, 2005, and earnings, gains, or losses credited on those Elective Deferrals, but reduced for any prior distribution under the EDCP or the Plan.

"Program Eligibility Date" means an Eligible Employee's "Program Eligibility Date" under the 401(k) Plan.

"Rehire Pay" means Base Pay or Performance Pay, as applicable, that is payable on or after the date an Employee returns to active employment with the Company following a 409A Separation from Service or, if later, after the end of the Deferral Period in which the Employee's 409A Separation from Service occurred. For example, if an Employee incurs a 409A Separation from Service in April 2009 (whether on account of a leave in excess of six months or because of a termination of employment with IBM) and returns to active employment with IBM in November 2009, the Employee's Rehire Pay would include (a) Base Pay payable on or after January 1, 2010 (i.e., the beginning of the Base Pay Deferral Period after the 409A Separation from Service), and (b) Performance Pay payable on or after April 1, 2010 (i.e., the beginning of the Performance Pay Deferral Period after the 409A Separation from Service). By contrast, if instead the Employee returned to active employment on February 1, 2010, the Employee's Rehire Pay would include (a) Base Pay payable on or after on February 1, 2010, and (b) Performance Pay payable on or after April 1, 2010.

"Retirement-Eligible Participant" means a Participant who:

- (a) when his or her 409A Separation from Service occurs, (1) is at least age 55 with at least 15 years of service, (2) is at least age 62 with at least 5 years of service, (3) is at least age 65 with at least 1 year of service, or (4) begins to receive LTD Benefits;
- (b) as of June 30, 1999, had at least 25 years of service and, when his or her 409A Separation from Service occurs, has at least 30 years of service; or

 JMS Job Number:
 08-30758-3
 Printed:
 24-Feb-2009;11:34:05
 (v.214)
 HTML Page:
 12

 File:
 DISK114:[08ZDV3.08ZDV15803]30758-3-KM-01_ZDV15803.CHC
 Created:
 Feb 24 09:51 2009
 Chksum:
 346748
 Folio:
 8

 User:
 CARIASB
 EFW:
 2189817
 Client:
 IBM CORPORATION
 JBM CORPORATION
 Doc # 4

(c) as of June 30, 1999, was at least age 40 with at least 10 years of service and, when his or her 409A Separation from Service occurs, has at least 30 years of service.

For purposes of this definition, "year of service" means a year of "Eligibility Service" as defined in the IBM Personal Pension Plan. In addition, for purposes of Section 7.04 (payment of grandfathered amounts upon termination of employment), this definition of "Retirement-Eligible Participant" is applied by replacing "409A Separation from Service" with "termination of employment." Furthermore, the conditions in (a), (b), and/or (c) above are modified to the extent necessary to be consistent with the retirement-eligibility criteria in the EDCP.

"Section 415 Excess Credit" means a credit to a Participant's Account as described in Section 5.03.

"Subsidiary" means a "Subsidiary" as defined in the 401(k) Plan.

"Supplemental Employee" means an employee who is designated by the Company as a "long-term supplemental employee" or a "supplemental employee" in accordance with the Company's established personnel practices.

"Transition Credit" means a credit to a Participant's Account as described in Section 5.02.

 JMS Job Number: 08-30758-3
 Printed: 24-Feb-2009;11:34:05
 (v.214)
 HTML Page: 13

 File: DISK114:[08ZDV3.08ZDV15803]30758-3-KM-01_ZDV15803.CHC
 Created: Feb 24 09:51 2009
 Chksum: 48950
 Folio: 9

 User: CARIASB
 EFW: 2189817
 Client: IBM CORPORATION
 Doc # 4

ARTICLE III. ELIGIBILITY

- **3.01. Eligibility for Elective Deferrals.** An Employee shall be eligible to make Elective Deferrals for a Deferral Period if:
 - (a) he or she qualifies as an Employee (i.e., an employee of the Company who is eligible to participate in the 401(k) Plan and is not a Supplemental Employee) and is Actively Employed on both August 31 and December 31 immediately preceding the first day of the Deferral Period;
 - (b) the Plan Administrator, in its sole discretion, estimates as of the September 1 immediately preceding the first day of the Deferral Period (or such other date prescribed by the Plan Administrator) that the Employee's pay for the calendar year immediately preceding the first day of the Deferral Period will exceed the Pay Limit as then in effect; and
 - (c) the Plan Administrator notifies the Employee between September 1 and December 31 immediately preceding the Deferral Period that he or she will be eligible to make Elective Deferrals under the Plan during the Deferral Period.
- 3.02. Eligibility for Matching and Match Maximizer Contributions. An Employee shall be eligible for Matching and Match Maximizer Contributions for a payroll period that ends after the Employee has reached his or her Program Eligibility Date, provided that the Employee is eligible for, and makes, Elective Deferrals during the Plan Year in which the payroll period ends. However, an Employee shall not be eligible for Matching and Match Maximizer Contributions during any payroll period:
 - (a) beginning after the Employee has a 409A Separation from Service and ending before the Employee returns to active employment as an Employee;
 - (b) beginning after the Employee receives a hardship withdrawal under the 401(k) Plan and within the same Plan Year as such hardship withdrawal occurs; or
 - (c) beginning after the Employee becomes a Supplemental Employee or begins to receive LTD Benefits (whether or not he or she makes Elective Deferrals) and ending before he again becomes an Employee.

3.03. Eligibility for Automatic Contributions and Transition Credits.

- (a) *General Rule*. Except as provided in subsection (b) (regarding Employees hired before September 1, 2007) and subsection (c) (regarding the period following a 409A Separation from Service), an Employee shall be eligible for Automatic Contributions and Transition Credits during a payroll period if:
 - (1) with respect to eligibility for Automatic Contributions, the Employee is eligible during that payroll period for "automatic contributions"

 JMS Job Number: 08-30758-3
 Printed: 24-Feb-2009;11:34:05
 (v.214)
 HTML Page: 14

 File: DISK114:[08ZDV3.08ZDV15803]30758-3-KM-01_ZDV15803.CHC
 Created: Feb 24 09:51 2009
 Chksum: 168115
 Folio: 10

 User: CARIASB
 EFW: 2189817
 Client: IBM CORPORATION
 Doc # 4

under the 401(k) Plan, and, with respect to eligibility for Transition Credits, the Employee is eligible during that payroll period for "transition credits" under the 401(k) Plan; and

(2) the Employee is eligible to make Elective Deferrals during the payroll period (regardless of whether the Employee has elected to make Elective Deferrals for the payroll period).

If the individual is eligible to make Elective Deferrals during the Plan Year only with respect to Performance Pay during the Performance Pay Deferral Period that ends in the Plan Year, the individual is eligible for Automatic Contributions and Transition Credits, if at all, only during payroll periods ending during such Performance Pay Deferral Period and only with respect to the portion of the Performance Pay actually deferred under this Plan (except as provided in subsection (b), below). For example, if an individual is eligible to make Elective Deferrals for Deferral Periods that begin in 2008 but is not eligible to make Elective Deferrals for Deferral Periods that begin in 2009, the individual is not eligible for Automatic Contributions and Transition Credits in 2009 except with respect to any Elective Deferrals of Performance Pay for the Performance Pay Deferral Period ending March 31, 2009 (and except as provided in subsection (b), below).

- (b) *Employees Hired Before September 1, 2007*. Notwithstanding subsection (a), above, an Employee who is continuously employed by the Company since August 31, 2007, shall be eligible for Automatic Contributions and Transition Credits during a payroll period if the Employee is eligible during that payroll period, respectively, for "automatic contributions" and "transition credits" under the 401(k) Plan as described in subsection (a)(1), above, even if the Employee is not eligible to make Elective Deferrals during the payroll period.
- (c) *Eligibility after 409A Separation from Service*. An Employee shall not be eligible for Automatic Contributions or Transition Credits during any payroll period that begins after the Employee has a 409A Separation from Service and ends before the Employee returns to active employment as an Employee.
- **3.04.** Eligibility for Section 415 Excess Credits. An Employee shall be eligible for Section 415 Excess Credits during a payroll period if the Employee's allocations during the payroll period under the 401(k) Plan are limited by Section 415 of the Code. However, an Employee shall not be eligible for Section 415 Excess Credits during any payroll period that begins after the Employee has a 409A Separation from Service and ends before the Employee returns to active employment as an Employee.
- **3.05. Eligibility for Discretionary Awards.** An Employee shall be eligible for Discretionary Awards during a Plan Year as determined by the Company, in its discretion.

 JMS Job Number: 08-30758-3
 Printed: 24-Feb-2009;11:34:05
 (v.214)
 HTML Page: 15

 File: DISK114:[08ZDV3.08ZDV15803]30758-3-KM-03_ZDV15803.CHC
 Created: Jan 27 22:32 2009
 Chksum: 276852
 Folio: 11

 User: CARIASB
 EFW: 2189817
 Client: IBM CORPORATION
 Doc # 4

ARTICLE IV. ELECTIVE DEFERRALS AND MATCHING CONTRIBUTIONS

4.01. Elective Deferrals. Beginning with the payroll period that includes the Effective Date, Elective Deferrals made pursuant to an Eligible Employee's Deferral Election, as described below, shall be credited to the Employee's Post-2004 Elective Deferral Account on the date on which the amount would otherwise be paid to the Eligible Employee absent a Deferral Election.

- (a) Amount of Elective Deferrals.
- (1) <u>Amount of Base Pay Deferrals</u>. An Employee who, pursuant to Section 3.01, is eligible to make Elective Deferrals under the Plan for a Deferral Period with respect to Base Pay may elect to defer Base Pay in the amounts specified below, subject to any restriction imposed by the Plan Administrator to ensure sufficient pay remains for other deductions and withholding, which limitations shall be imposed prior to the date on which the election becomes irrevocable.
 - i. Standard Base Pay Election. From 1% to 80%, in 1% increments, of the Eligible Employee's Base Pay, if any, for each payroll period that ends during the Deferral Period; or
 - ii. Combined Base Pay Election. From 1% to 80%, in 1% increments, of the Eligible Employee's Base Pay, if any, for each payroll period that ends during the Deferral Period, reduced (but not below zero) by the product of (A) the company matching contribution percentage applicable to the Eligible Employee under the 401(k) Plan and (B) 1/24 of the Pay Limit in effect for the Deferral Period.
- (2) <u>Amount of Performance Pay Deferrals</u>. An Employee who, pursuant to Section 3.01, may elect to make Elective Deferrals under the Plan for a Deferral Period with respect to Performance Pay may elect to make Deferrals from 1% to 80%, in 1% increments, of his or her Performance Pay, if any, paid during the Deferral Period.
- (b) *Timing of Deferral Elections*. An Eligible Employee's Deferral Elections under subsection (a), above, shall be made as follows:
 - (1) <u>Election Period</u>. The election must be made while the individual is an Employee and Actively Employed, in the form and manner prescribed by the Plan Administrator, and during the time period prescribed by the Plan Administrator, which shall begin no earlier than the September 1 and end no later than the December 31 of the Plan Year

 JMS Job Number: 08-30758-3
 Printed: 24-Feb-2009;11:34:05
 (v.214)
 HTML Page: 16

 File: DISK114:[08ZDV3.08ZDV15803]30758-3-KM-03_ZDV15803.CHC
 Created: Jan 27 22:32 2009
 Chksum: 496912
 Folio: 12

 User: CARIASB
 EFW: 2189817
 Client: IBM CORPORATION
 Doc # 4

immediately preceding the first day of the Deferral Period to which the election applies.

(2) <u>Irrevocability</u>. The election must become irrevocable on the December 31st immediately preceding the Plan Year during which the applicable Deferral Period begins. Once a Deferral Election becomes irrevocable, an Eligible Employee's Deferral Election shall apply for the entire Deferral Period to which it relates and shall cease to apply after such Deferral Period except to the extent that the individual makes a new Deferral Election in accordance with this Section for subsequent Deferral Periods, subject to the cancellation rules in subsection (c), below.

- (c) Cancellation of Deferral Election upon a 401(k) Plan Hardship Distribution. Notwithstanding the irrevocability of elections in subsection (b)(2), above, an individual's Deferral Election shall not apply with respect to:
 - (1) any payroll period that ends after the Employee receives a hardship withdrawal under the 401(k) Plan and within the same Plan Year as the hardship withdrawal occurs; or
 - (2) any payroll period for which Performance Pay would, absent a Deferral Election, be paid to the individual during a Deferral Period that begins during the Plan Year in which the hardship withdrawal occurs

For example, if an individual receives a hardship withdrawal on June 1, 2009, the individual's Deferral Election with respect to Performance Pay is cancelled for the remainder of the Deferral Period ending March 31, 2010. Furthermore, if the individual instead receives a hardship withdrawal on March 1, 2009, the individual's Deferral Election is cancelled with respect to the remainder of the Deferral Period ending on March 31, 2009, and for the Deferral Period beginning on April 1, 2009, and ending on March 31, 2010.

- **4.02. Matching Contributions.** Beginning with the payroll period that includes the Effective Date, Matching Contributions and Match Maximizer Contributions shall be credited to the Post-2004 Company Account for each Eligible Employee who satisfies the eligibility requirements described in Section 3.02 for such payroll period in an amount equal to the sum of the Matching Contribution and Match Maximizer Contribution described below.
 - (a) Matching Contribution. An Eligible Employee's Matching Contribution is the sum of the following:
 - (1) the lesser of (A) the company matching contribution percentage applicable to the Eligible Employee under the 401(k) Plan or (B) the Elective Deferral percentage elected by the Eligible Employee (without regard to any Combined Base Pay Election) for such payroll period,

 JMS Job Number: 08-30758-3
 Printed: 24-Feb-2009;11:34:05
 (v.214)
 HTML Page: 17

 File: DISK114:[08ZDV3.08ZDV15803]30758-3-KM-03_ZDV15803.CHC
 Created: Jan 27 22:32 2009
 Chksum: 784204
 Folio: 13

 User: CARIASB
 EFW: 2189817
 Client: IBM CORPORATION
 Doc # 4

multiplied by the Eligible Employee's Elective Deferrals for such payroll period; and

(2) the lesser of (A) the company matching contribution percentage applicable to the Eligible Employee under the 401(k) Plan or (B) the Elective Deferral percentage elected by the Eligible Employee (without regard to any Combined Base Pay Election) for such payroll period, multiplied by the Eligible Employee's Excess 401(k) Eligible Pay for such payroll period;

provided that the sum of (1) and (2) shall not exceed the Elective Deferrals credited to the Eligible Employee for such payroll period.

(b) *Match Maximizer Contribution*. An Eligible Employee's Match Maximizer Contribution for a payroll period is determined as described below. The formula differs (as noted in paragraph (ii), below) depending on whether or not the Eligible Employee elected the Combined Base Pay Election for the Plan Year. The Match Maximizer Contribution shall equal:

The lesser of: (1) The company matching contribution percentage applicable to the Eligible Employee under the 401(k) Plan or (2) the percentage derived from the ratio of:

- (i) the aggregate Elective Deferrals previously credited to the Eligible Employee's Post-2004 Elective Deferral Account for the portion of the Plan Year after the Eligible Employee's Program Eligibility Date, to
- (ii) the sum, aggregated for the portion of the Plan Year that is after the Eligible Employee's Program Eligibility Date and determined as of the date the applicable payroll period ends, of (A) the Eligible Employee's Elective Deferrals, (B) the Eligible Employee's Excess 401(k) Eligible Pay, and (C) if the Eligible Employee did not elect a Combined Base Pay Election for the Plan Year, the compensation eligible for a matching contribution under the 401(k) Plan.

Multiplied by: The Eligible Employee's Excess 401(k) Eligible Pay plus the Eligible Employee's Elective Deferrals, each aggregated only for the portion of the Plan Year that is after the Eligible Employee's Program Eligibility Date and until the applicable payroll period ends.

Minus: The Matching Contributions and Match Maximizer Contributions previously credited to the Eligible Employee through the date the applicable payroll period ends.

 JMS Job Number: 08-30758-3
 Printed: 24-Feb-2009;11:34:05
 (v.214)
 HTML Page: 18

 File: DISK114:[08ZDV3.08ZDV15803]30758-3-KM-03_ZDV15803.CHC
 Created: Jan 27 22:32 2009
 Chksum: 965698
 Folio: 14

 User: CARIASB
 EFW: 2189817
 Client: IBM CORPORATION
 Doc # 4

ARTICLE V. NON-ELECTIVE CREDITS

- **5.01. Automatic Contributions.** Beginning with the payroll period that includes the Effective Date, an Automatic Contribution shall be credited to the Post-2004 Company Account of an Employee who is eligible for Automatic Contributions under Section 3.03 in an amount equal to the sum of:
 - (a) the Employee's "automatic contribution percentage" under the 401(k) Plan multiplied by the Employee's Elective Deferrals, if any, for the applicable payroll period; plus
 - (b) the Employee's "automatic contribution percentage" under the 401(k) Plan multiplied by the Employee's Excess 401(k) Eligible Pay, if any, for the applicable payroll period.
- **5.02. Transition Credits.** Beginning with the payroll period that includes the Effective Date, a Transition Credit shall be credited to the Post-2004 Company Account of an Employee who is eligible for Transition Credits under Section 3.03 in an amount equal to the sum of:
 - (a) the Employee's "transition credit percentage" under the 401(k) Plan multiplied by, if any, the Employee's Elective Deferrals for the applicable payroll period; plus
 - (b) the Employee's "transition credit percentage" under the 401(k) Plan multiplied by the Employee's Excess 401(k) Eligible Pay, if any, for the applicable payroll period.
- **5.03.** Section 415 Excess Credits. Beginning with the payroll period that includes the Effective Date, a Section 415 Excess Credit shall be credited to the Post-2004 Company Account of an Employee who is eligible for Section 415 Excess Credits under Section 3.04 in an amount equal to the excess of (A) the amount that would have been allocated to the Employee's account under the 401(k) Plan (including any forfeiture that would have been allocated to such account in lieu of such a contribution) for such payroll period if the limits imposed by Section 415 of the Code did not apply to such allocation over (B) the amount actually allocated to such Employee's account under the 401(k) Plan (including any forfeiture allocated in lieu of such a contribution) for such payroll period.
- **5.04. Discretionary Awards.** From time to time on and after the Effective Date, the Company, in its discretion, may credit an Eligible Employee's Post-2004 Company Account with an amount determined under an agreement evidencing the Discretionary Award, and such award shall be subject to the terms specified in such agreement in addition to the terms of this Plan.

 JMS Job Number: 08-30758-3
 Printed: 24-Feb-2009;11:34:05
 (v.214)
 HTML Page: 19

 File: DISK114:[08ZDV3.08ZDV15803]30758-3-KM-03_ZDV15803.CHC
 Created: Jan 27 22:32 2009
 Chksum: 731849
 Folio: 15

 User: CARIASB
 EFW: 2189817
 Client: IBM CORPORATION
 Doc # 4

ARTICLE VI. VESTING, DEEMED INVESTMENT OF ACCOUNTS

6.01. Individual Accounts. For record-keeping purposes only, the Plan Administrator shall maintain, or cause to be maintained, records showing the individual balances of each Account maintained for a Participant from time to time under the Plan. Periodically, each Participant shall be furnished with a statement setting forth the value of his or her Accounts under the Plan.

- **6.02. Vesting of Accounts.** A Participant shall be fully vested in all Accounts maintained for the Participant under the Plan; provided, however, that Discretionary Awards credited to a Participant's Post-2004 Company Account and earnings, gains, or losses on those contributions, shall become vested only as set forth in the agreement evidencing the award and, to the extent not vested, shall not be paid.
- **6.03. Deemed Investment of Accounts.** A Participant's Accounts under the Plan shall be adjusted for deemed earnings, gains, or losses. Earnings, gains, or losses for any period before the Effective Date shall be determined in accordance with the applicable provisions of the EDCP. Earnings, gains, or losses for any period on or after the Effective Date shall be determined in accordance with the following:
 - (a) Deemed Investment Options Available.
 - (1) <u>General Rule</u>. A Participant's Account shall be treated as if the Participant had invested such accounts in certain 401(k) Plan investment funds in accordance with subsection (b), below, except with respect to certain amounts credited before the Effective Date and attributable to Matching Contributions or the Buy-First Program as described in paragraphs (2) and (3), below.
 - (2) <u>Matching Contributions Credited Before the Effective Date</u>. The portion of a Participant's Pre-2005 Company Account (if any) and the Participant's Post-2004 Company Account attributable to Matching Contributions credited to the Participant before the Effective Date (and related earnings but not dividend equivalents) shall be treated as if invested at all times in the IBM Stock Fund under the 401(k) Plan. Notwithstanding the foregoing, if a Participant has a termination of employment for purposes of the 401(k) Plan and his or her entire Plan benefit is not immediately payable in a lump sum, amounts described in this paragraph (2) shall no longer be subject to the restrictions of this paragraph (2) and may be invested as described in paragraph (1), above.
 - (3) <u>Amounts Attributable to Buy-First Executive Equity Program</u>. Any portion of a Participant's Post-2004 Elective Deferral Account that is attributable to a Participant's deferrals under the EDCP through the IBM Buy-First Executive Equity Program before the Effective Date (and related earnings but not dividend equivalents) shall, for the three-year period

 JMS Job Number: 08-30758-3
 Printed: 24-Feb-2009;11:34:05
 (v.214)
 HTML Page: 20

 File: DISK114:[08ZDV3.08ZDV15803]30758-3-KM-03_ZDV15803.CHC
 Created: Jan 27 22:32 2009
 Chksum: 744736
 Folio: 16

 User: CARIASB
 EFW: 2189817
 Client: IBM CORPORATION
 Doc # 4

following the date such deferrals were credited, be treated as if invested in the IBM Stock Fund under the 401(k) Plan; provided, however, that if a Participant has a termination of employment for purposes of the 401(k) Plan before the end of such three-year period and his or her entire Plan benefit is not immediately payable in a lump sum, amounts described in this paragraph (3) shall no longer be subject to the restrictions of this paragraph (3) and may be invested as described in paragraph (1), above.

(b) Elections for Deemed Investment Options.

- (1) <u>Initial Election For Future Credits</u>. A Participant shall designate, in such form and at such time in advance as may be prescribed by the Plan Administrator, the proportions (in multiples of 1%) in which Elective Deferrals and Company Contributions credited to his or her Plan Accounts on or after the Effective Date shall be treated as if they had been allocated among any or all of the investment funds that are available under the 401(k) Plan (other than the mutual fund window) at the time such amounts are credited. If the Participant makes no such designation, the Participant shall be deemed to have designated the default investment fund under the 401(k) Plan.
- (2) <u>Change in Election for Future Credits</u>. A Participant may elect, in such form and at such time in advance as may be prescribed by the Plan Administrator, to change his or her investment elections for future Elective Deferrals and Company Contributions credited to his or her Plan Accounts. Any restrictions on investment election changes that apply under the 401(k) Plan shall also apply under the Plan.
- (3) <u>Transfers Among Deemed Investment Options</u>. A Participant may elect, in such form and at such time in advance as may be prescribed by the Plan Administrator, to transfer balances in his or her Plan Accounts (other than amounts described in subsections (a)(1), (a)(2), or (a)(3) that are required to be treated as invested in IBM stock or the IBM Stock Fund) among the available investment funds, provided that:
 - i. Transfers must be made in multiples of 1%, provided that the minimum amount transferred shall be \$250 if that is greater than 1% (provided, however, that the Plan Administrator may specify a different percentage and/or a different dollar amount to be applied in this paragraph);
 - ii. Any restrictions on transfers into or out of investment funds that apply under the 401(k) Plan shall also apply under the Plan; and

 JMS Job Number:
 08-30758-3
 Printed:
 24-Feb-2009;11:34:05
 (v.214)
 HTML Page:
 21

 File:
 DISK114:[08ZDV3.08ZDV15803]30758-3-KM-03_ZDV15803.CHC
 Created:
 Jan 27 22:32 2009
 Chksum:
 528136
 Folio:
 17

 User:
 CARIASB
 EFW:
 2189817
 Lient:
 IBM CORPORATION
 528136
 Doc # 4

iii. Plan Administrator may impose such additional rules and limits upon transfers between investment funds as the Plan Administrator may deem necessary or appropriate.

(c) *Administrative Fee*. Each calendar quarter, an administrative fee shall be deducted pro rata from each Participant's Accounts. The amount of the fee shall be determined by the Plan Administrator and, as of the Effective Date is \$8 each quarter.

 JMS Job Number: 08-30758-3
 Printed: 24-Feb-2009;11:34:05
 (v.214)
 HTML Page: 22

 File: DISK114:[08ZDV3.08ZDV15803]30758-3-KM-03_ZDV15803.CHC
 Created: Jan 27 22:32 2009
 Chksum: 492951
 Folio: 18

 User: CARIASB
 EFW: 2189817
 Client: IBM CORPORATION
 Doc # 4

ARTICLE VII. PAYMENT OF GRANDFATHERED AMOUNTS

7.01. Grandfathered Treatment of Grandfathered Amounts. Pre-2005 Accounts are paid in accordance with the EDCP in effect on October 3, 2004, except as the EDCP is amended, where each such amendment does not constitute a "material modification," as determined under Section 409A of the Code. This ARTICLE VII describes the key provisions of the EDCP (as amended), as it applies to Grandfathered Amounts on and after the Effective Date.

7.02. Payment of Grandfathered Amounts Upon Death. If a Participant dies before his or her Pre-2005 Accounts have been distributed in full, the value of his or her Pre-2005 Accounts shall be paid in a lump sum to the Participant's Beneficiary as soon as practicable after the Participant's death.

7.03. Options for Payment of Grandfathered Amounts Upon Termination of Employment.

- (a) *Forms of Payment.* A Participant may elect, at the time and in the manner described in subsection (b), below, to have the value of his or her Pre-2005 Accounts paid under one of the following options, subject to the limits in Section 7.04, below (regarding retirement-eligibility and \$25,000 cash-out limit):
 - (1) A lump sum payment as soon as practicable following the Participant's termination from employment;
 - (2) A lump sum payment as of the last business day in January of the calendar year immediately following the calendar year in which the Participant's termination from employment occurs; or
 - (3) From two to 10 annual installments (as elected by the Participant), each paid as of the last business day in January beginning with the January immediately following the calendar year in which the Participant's termination from employment occurs, until the elected number of installments have been paid.

Solely for purposes of this subsection (a), termination of employment includes the date on which a Participant begins to receive LTD Benefits.

(b) *Election of Payment Option*. A Participant shall elect a payment option for his or her Pre-2005 Accounts in the form and manner prescribed by the Plan Administrator. A payment election made before January 1, 2008, applies to a termination of employment that occurs at least six months after, and in a calendar year after, the payment election is made. A payment election made on or after January 1, 2008, applies to a termination of employment that occurs at least twelve months after the payment election is made.

 JMS Job Number:
 08-30758-3
 Printed:
 24-Feb-2009;11:34:05
 (v.214)
 HTML Page:
 23

 File:
 DISK114:[08ZDV3.08ZDV15803]30758-3-KM-03_ZDV15803.CHC
 Created:
 Jan 27 22:32 2009
 Chksum:
 135812
 Folio:
 19

 User:
 CARIASB
 EFW:
 2189817
 Client:
 IBM CORPORATION
 Doc # 4

7.04. Payment of Grandfathered Amounts Upon Termination of Employment. The Participant's Pre-2005 Accounts shall be paid to the Participant in the form and at the time described below:

- (a) Non-Retirement-Eligible or Benefit Is Less than \$25,000. If the Participant is not a Retirement-Eligible Participant or if the aggregate value of all of the Participant's Accounts under the Plan (including, for this purpose, "deferred shares" as defined in the EDCP) is less than \$25,000 when the Participant terminates employment, the Participant's Pre-2005 Accounts shall be paid in an immediate lump sum;
- (b) <u>Retirement-Eligible Without Valid Payment Election</u>. If the Participant is a Retirement-Eligible Participant but has not made a valid payment election, the Participant's Pre-2005 Accounts shall be paid in a lump sum as of the last business day in January immediately following the calendar year of the Participant's termination of employment, provided that the aggregate value of all of the Participant's Accounts (including, for this purpose, "deferred shares" as defined in the EDCP) under the Plan is at least \$25,000 when the Participant terminates employment.
- (c) <u>Retirement-Eligible With Valid Payment Election</u>. If the Participant is a Retirement-Eligible Participant and has made a valid payment election, the Participant's Pre-2005 Accounts shall be paid in accordance with the payment option elected, provided that the aggregate value of all of the Participant's Accounts under the Plan is at least \$25,000 (including, for this purpose, "deferred shares" as defined in the EDCP) when the Participant terminates employment.

 JMS Job Number: 08-30758-3
 Printed: 24-Feb-2009;11:34:05
 (v.214)
 HTML Page: 24

 File: DISK114:[08ZDV3.08ZDV15803]30758-3-KM-03_ZDV15803.CHC
 Created: Jan 27 22:32 2009
 Chksum: 124773
 Folio: 20

 User: CARIASB
 EFW: 2189817
 Client: IBM CORPORATION
 Doc # 4

ARTICLE VIII. PAYMENT OF NON-GRANDFATHERED AMOUNTS

8.01. Payment of Non-Grandfathered Amounts Upon Death. If a Participant dies before his or her Post-2004 Accounts have been distributed in full, the value of his or her Post-2004 Accounts shall be paid in a lump sum to the Participant's Beneficiary on the date that is 30 days after the date of the Participant's death (or, if that date is not a business day, the first business day thereafter). However, the Plan Administrator may make payment on any other day to the extent that such payment is treated as being paid on the date specified in the previous sentence under Treasury Regulation section 1.409A-3(d), which permits payment to be made within thirty days before the specified date and later within the same calendar year, or, if later, within 2-1/2 months following the specified date, provided that the Participant is not permitted to designate the taxable year of payment. For purposes of determining the amount payable to the Beneficiary, the Participant's Post-2004 Accounts will be valued as of the date the payment is processed.

- **8.02.** Form of Payment for Non-Grandfathered Amounts Paid Upon a 409A Separation from Service. A Participant may elect, at the time and in the manner described in Section 8.03, below, to have the value of his or her Post-2004 Accounts paid under one of the following options, subject to the limits in Section 8.04, below (regarding delays for 409A Key Employees) and Section 8.05, below (special rules for separations during the first quarter of 2008):
 - (a) A lump sum payment as of the first business day that is at least 30 days after the Participant's 409A Separation from Service;
 - (b) A lump sum payment as of the last business day in January of the calendar year immediately following the calendar year in which the Participant's 409A Separation from Service occurs; or
 - (c) From two to 10 annual installments (as elected by the Participant), each paid as of the last business day in January beginning with the January immediately following the calendar year in which the Participant's 409A Separation from Service occurs, until the elected number of installments have been paid, subject to Section 8.04(c) (involuntary cash-outs). This installment option is treated as the entitlement to a single payment for purposes of Treasury Regulation section 1.409A-2(b)(2)(iii).

However, the Plan Administrator may make payment on any other day to the extent that such payment is treated as being paid on the date specified above under Treasury Regulation section 1.409A-3(d), which permits payment to be made within thirty days before the specified date and later within the same calendar year, or, if later, within 2-1/2 months following the specified date, provided that the Participant is not permitted to designate the taxable year of payment.

 JMS Job Number: 08-30758-3
 Printed: 24-Feb-2009;11:34:05
 (v.214)
 HTML Page: 25

 File: DISK114:[08ZDV3.08ZDV15803]30758-3-KM-05_ZDV15803.CHC
 Created: Jan 27 22:41 2009
 Chksum: 355874
 Folio: 21

 User: CARIASB
 EFW: 2189817
 Client: IBM CORPORATION
 Doc # 4

8.03. Electing and Changing Payment Options for Non-Grandfathered Amounts.

(a) *Election of Payment Option.* A Participant shall elect a payment option for his or her Post-2004 Accounts in the form and manner prescribed by the Plan Administrator and during whichever of the following election periods applies to the Participant (except as provided in Section 8.05, below, with respect to a separation during the first quarter of 2008):

- (1) <u>Special Election Period in 2007</u>. During the special election period designated by the Plan Administrator and ending no later than December 31, 2007, an Employee may elect the payment option that will apply to his or her Post-2004 Accounts under the Plan in the event his 409A Separation from Service occurs on or after April 1, 2008, if the Employee:
 - i. is eligible to make Elective Deferrals in 2008;
 - ii. on October 31, 2007, had a balance in his or her EDCP Accounts; or
 - iii. on October 31, 2007, had a valid EDCP election on file for deferrals in 2007.

Accordingly, an individual who first became an executive after October 31, 2007 and who is not eligible to make Elective Deferrals in 2008, is not eligible to make a payment election under this paragraph (1), even if he or she deferred pay under the EDCP in 2007.

- (2) <u>Election in Plan Year Before Initial Eligibility</u>. An individual who is first eligible to make Elective Deferrals in a Plan Year beginning after the Effective Date, and who before such Plan Year has not earned any other benefit under the Plan (including the EDCP) may, during the annual enrollment period prescribed by the Plan Administrator that immediately precedes such Plan Year, elect the payment option that will apply to his or her Post-2004 Accounts under the Plan, whether or not the individual also elects to make Elective Deferrals during such enrollment period.
- (3) Initial Election for Pre-September 1, 2007 Hire. If, during a Plan Year, an Eligible Employee earns for the first time Automatic Contributions and/or Transition Credits (but not Section 415 Excess Credits), and the benefit the Eligible Employee earns under the Plan for the Plan Year is equal only to the excess of amounts that would otherwise be allocated to the Participant's account in the 401(k) Plan in the absence of one or more limits applicable to tax-qualified plans over the amount actually credited to the Participant's account in the 401(k) Plan, the Participant may elect, in accordance with Treas. Reg. \$1.409A-2(a)(7)(iii), the payment option that

 JMS Job Number: 08-30758-3
 Printed: 24-Feb-2009;11:34:05
 (v.214)
 HTML Page: 26

 File: DISK114:[08ZDV3.08ZDV15803]30758-3-KM-05_ZDV15803.CHC
 Created: Jan 27 22:41 2009
 Chksum: 1041300
 Folio: 22

 User: CARIASB
 EFW: 2189817
 EFW: 1BM CORPORATION
 Doc # 4

will apply to his or her Post-2004 Accounts under the Plan during the period determined by the Plan Administrator that ends no later than January 31st of the calendar year immediately following the calendar year in which the Automatic and/or Transition Credit is credited, but only if the Participant:

- i. was hired by the Company before September 1, 2007 and has been employed continuously since his or her hire date;
- ii. was not, during the Plan Year of such credit or any previous Plan Year beginning on or after the Effective Date, eligible to make an Elective Deferral;
- iii. was not previously eligible to elect a payment option under this subsection (a);
- iv. has not, in any calendar year prior to the calendar year of the contribution, accrued a benefit or deferred compensation under a plan as determined under Treas. Reg. § 1.409A-2(a)(7)(iii).
- (b) Irrevocability and Default Payment Option. If a Participant does not make an election under paragraphs (a)(1), (a)(2), or (a)(3), above (including a Participant who is not eligible to make an election under any of those paragraphs), the Participant's initial payment election shall be the payment option described in subsection 8.02(a) (immediate lump sum), above. A Participant's initial payment election (including the default option described in the previous sentence) becomes irrevocable, and can be changed only in accordance with subsection (c), below, after (i) the deadline specified in paragraphs (a)(1) or (a)(3), for Participants eligible to make elections under those paragraphs, and (ii) December 31 of the Plan Year preceding the Plan Year in which the Participant first earns a credit under the Plan, for all other Participants.
- (c) Changing Payment Options. A Participant may elect, in the form and manner prescribed by the Plan Administrator, to change the Participant's initial payment option determined under this Section 8.03, provided that:
 - (1) The Participant must make such election at least 12 months before the date of his 409A Separation from Service;
 - (2) If the election is made on or after January 1, 2009, the payment date for any lump sum or the start date for any series of installments provided for under the new payment option shall be the fifth anniversary of the payment date or start date that would have applied absent a change in payment option; and
 - (3) The Participant may change his or her payment option:

 JMS Job Number: 08-30758-3
 Printed: 24-Feb-2009;11:34:05
 (v.214)
 HTML Page: 27

 File: DISK114:[08ZDV3.08ZDV15803]30758-3-KM-05_ZDV15803.CHC
 Created: Jan 27 22:41 2009
 Chksum: 100688
 Folio: 23

 User: CARIASB
 EFW: 2189817
 Client: IBM CORPORATION
 Doc # 4

i. only once during 2008; and

ii. only once on or after January 1, 2009.

- **8.04.** Payment of Non-Grandfathered Amounts Upon a 409A Separation from Service. The value of a Participant's Post-2004 Accounts shall be paid to the Participant upon his or her 409A Separation from Service on or after the Effective Date in the form and at the time provided in Sections 8.02 and 8.03, above (except as provided in Section 8.05, below (special rules for first quarter of 2008)), subject to the following:
 - (a) Delay for 409A Key Employees. If the Participant is a 409A Key Employee on the date of his or her 409A Separation from Service, the payment date for any lump sum or the start date for any series of installments provided for under the applicable payment option shall be the later of (I) the first business day that is six months after the date of the Participant's 409A Separation from Service, or (II) the otherwise applicable payment date or start date, subject to subsection (b) (death). If the start date of a series of installments occurs other than as of the last business day in January due to application of this paragraph, installments after the first installment shall be paid as of the last business day in January of each subsequent year, as scheduled without regard to the delay described in this subsection (a).
 - (b) *Death of Participant After 409A Separation from Service*. If the death of a Participant (including a 409A Key Employee described in subsection (a), above) occurs before the payment date for any lump sum or installment provided for under the applicable payment option, payment shall be made to the Participant's Beneficiary as provided in Section 8.01.
 - (c) *Involuntary Cash-Out*. If (i) the applicable payment option is the installment option described in subsection 8.02(c), above, and (ii) the aggregate value of all of the Participant's Accounts under the Plan (including, for this purpose, "deferred shares" as defined in the EDCP) determined as of the date of his or her 409A Separation from Service is less than 50% of the Pay Limit in effect for the calendar year in which the Participant's 409A Separation from Service occurs, the value of the Participant's Post-2004 Accounts shall be distributed in a lump sum on the start date that would otherwise have applied for the elected installments, taking into account any applicable delay for a 409A Key Employee described in subsection (a), above.

 JMS Job Number: 08-30758-3
 Printed: 24-Feb-2009;11:34:05
 (v.214)
 HTML Page: 28

 File: DISK114:[08ZDV3.08ZDV15803]30758-3-KM-05_ZDV15803.CHC
 Created: Jan 27 22:41 2009
 Chksum: 166653
 Folio: 24

 User: CARIASB
 EFW: 2189817
 Client: IBM CORPORATION
 Doc # 4

8.05. Special Rules for Payment of Non-Grandfathered Amounts Upon a 409A Separation from Service in First Quarter of 2008. If a Participant's 409A Separation from Service occurs on or after January 1, 2008, and before April 1, 2008, the Participant's Post-2004 Accounts shall be paid to the Participant in the form and at the time described below, except that such payments shall be subject to Section 8.04(a) (delay for 409A Key Employees) and Section 8.04(b) (death of Participant after 409A Separation from Service):

- (a) Non-Retirement-Eligible or Benefit Is Less than \$25,000. If the Participant is not a Retirement-Eligible Participant or if the aggregate value of all of the Participant's Accounts under the Plan (including, for this purpose, "deferred shares" as defined in the EDCP) is less than \$25,000 as of the date of his or her 409A Separation from Service, the Participant's Post-2004 Accounts shall be paid in an immediate lump sum as described in Section 8.02(a), above;
- (b) Retirement-Eligible Without Valid Payment Election. If the Participant is a Retirement-Eligible Participant but has not made a valid payment election, the Participant's Post-2004 Accounts shall be paid in a lump sum as of the last business day in January immediately following the calendar year of the Participant's 409A Separation from Service as described in Section 8.02(b), above, provided that the aggregate value of all of the Participant's Accounts under the Plan (including, for this purpose, "deferred shares" as defined in the EDCP) is at least \$25,000 as of the date of his or her 409A Separation from Service.
- (c) Retirement-Eligible With Valid Payment Election. If the Participant is a Retirement-Eligible Participant and has made a valid payment election, the Participant's Post-2004 Accounts shall be paid in accordance with the payment option elected, as described in Section 8.02, above, provided that the aggregate value of all of the Participant's Accounts under the Plan (including, for this purpose, "deferred shares" as defined in the EDCP) is at least \$25,000 as of the date of his or her 409A Separation from Service.

For purposes of this Section 8.04, a valid payment election is a payment election made at least six months before the Participant's 409A Separation from Service in a manner prescribed by the Plan Administrator. If a Participant did not make a valid payment election for his or her Post-2004 Accounts, the Participant's valid payment election shall be his or her valid payment election for his or her Pre-2005 Accounts, if any.

8.06. Valuation of Non-Grandfathered Accounts. For purposes of determining the amount of any payment of the Participant's Post-2004 Accounts, the Participant's Post-2004 Accounts will be valued as of the date the payment is processed, except that if payment is required under the terms of the Plan to be made as of the last business day in January of a Plan Year (for example, pursuant to Section 8.02(b)), the Participant's Post-2004 Accounts with respect to such payment shall be valued as of such last business day in January. For purposes of determining the amount of any annual installment payment of the Participant's Post-2004 Accounts, the

 JMS Job Number: 08-30758-3
 Printed: 24-Feb-2009;11:34:05
 (v.214)
 HTML Page: 29

 File: DISK114:[08ZDV3.08ZDV15803]30758-3-KM-05_ZDV15803.CHC
 Created: Jan 27 22:41 2009
 Chksum: 787146
 Folio: 25

 User: CARIASB
 EFW: 2189817
 Lient: IBM CORPORATION
 Doc # 4

value of the Participant's Post-2004 Accounts on the valuation date shall be divided by the remaining number of installments. No adjustment shall be made to the amount of any lump sum or installment after the valuation date.

8.07. Effect of Rehire on Non-Grandfathered Payments. If a Participant becomes eligible for a payment of benefits on account of a 409A Separation from Service and is rehired as an Employee before his or her Post-2004 Accounts have been distributed in full, payments shall be made as if the Participant had not been rehired. If the Participant again becomes eligible to make Elective Deferrals or receive Company Contributions following his or her rehire, the Plan Administrator shall arrange separate accounting for Elective Deferrals and Company Contributions (and related earnings, gains, or losses) credited to the Participant's Post-2004 Accounts following the Participant's rehire, and the Participant's opportunity to make an initial distribution election under subsection 8.03(a)(2) (election in Plan Year before initial eligibility) shall be determined without regard to the benefits earned under the Plan prior to the Participant's rehire.

 JMS Job Number: 08-30758-3
 Printed: 24-Feb-2009;11:34:05
 (v.214)
 HTML Page: 30

 File: DISK114:[08ZDV3.08ZDV15803]30758-3-KM-05_ZDV15803.CHC
 Created: Jan 27 22:41 2009
 Chksum: 10090
 Folio: 26

 User: CARIASB
 EFW: 2189817
 Client: IBM CORPORATION
 Doc # 4

ARTICLE IX. ADMINISTRATION

9.01. Amendment or Termination. This Plan may be amended from time to time for any purpose permitted by law or terminated at any time by written resolution of the Board or by IBM's chief human resources officer, but only if the chief human resource officer's action is not materially inconsistent with a prior action of the Board. The authority to amend or terminate the Plan shall include the authority to amend the procedure for amending or terminating the Plan and the authority to amend or terminate any related instrument or agreement.

9.02. Responsibilities.

- (a) The following persons and groups of persons shall severally have the authority to control and manage the operation and administration of the Plan as herein delineated:
 - (1) the Board,
 - (2) IBM's chief human resources officer, and
 - (3) the Plan Administrator and each person on any committee serving as the Plan Administrator.

Each person or group of persons shall be responsible for discharging only the duties assigned to it by the terms of the Plan.

- (b) The Board shall be responsible only for approval of a resolution in accordance with Section 9.01 to amend or terminate the Plan.
- (c) IBM's chief human resources officer may, pursuant to a duly adopted resolution, delegate to any officer or employee of IBM, or a committee thereof, authority to carry out any decision, directive, or resolution of IBM's chief human resources officer. IBM's chief human resources officer may appoint one or more executives employed by IBM to serve as Plan Administrator or as a committee to fulfill the function of Plan Administrator. The VP HR with functional responsibilities for IBM's benefit programs shall serve as the Plan Administrator if no such appointment is made by IBM's chief human resources officer.
- (d) In the sole discretion of the Plan Administrator, the Plan Administrator shall have the full power and authority to:
 - (1) promulgate and enforce such rules and regulations as shall be deemed to be necessary or appropriate for the administration of the Plan;
 - (2) adopt any amendments to the Plan that are required by law;
 - (3) interpret the Plan consistent with the terms and intent thereof; and

 JMS Job Number: 08-30758-3
 Printed: 24-Feb-2009;11:34:05
 (v.214)
 HTML Page: 31

 File: DISK114:[08ZDV3.08ZDV15803]30758-3-KM-05_ZDV15803.CHC
 Created: Jan 27 22:41 2009
 Chksum: 661918
 Folio: 27

 User: CARIASB
 EFW: 2189817
 Lient: IBM CORPORATION
 Doc # 4

(4) resolve any possible ambiguities, inconsistencies, and omissions.

All such determinations and interpretations shall be in accordance with the terms and intent of the Plan, and the Plan Administrator shall report such actions to IBM's chief human resources officer on a regular basis.

(e) IBM's chief human resources officer and the Plan Administrator may engage the services of accountants, attorneys, actuaries, investment consultants, and such other professional personnel as are deemed necessary or advisable to assist them in fulfilling their responsibilities under the Plan. IBM's chief human resources officer, the Plan Administrator, and their delegates and assistants will be entitled to act on the basis of all tables, valuations, certificates, opinions, and reports furnished by such professional personnel.

 JMS Job Number: 08-30758-3
 Printed: 24-Feb-2009;11:34:05
 (v.214)
 HTML Page: 32

 File: DISK114:[08ZDV3.08ZDV15803]30758-3-KM-05_ZDV15803.CHC
 Created: Jan 27 22:41 2009
 Chksum: 954259
 Folio: 28

 User: CARIASB
 EFW: 2189817
 Client: IBM CORPORATION
 Doc # 4

ARTICLE X. GENERAL PROVISIONS

10.01. Funding.

- (a) All amounts payable in accordance with this Plan shall constitute a general unsecured obligation of the Company. Such amounts, as well as any administrative costs relating to the Plan, shall be paid out of the general assets of the Company. In the sole discretion of IBM's chief human resources officer, a Participant's accounts under the Plan may be reduced to reflect allocable administrative expenses.
- (b) The Company, the IBM's chief human resources officer, and the Plan Administrator do not guarantee the investment alternatives available under the Plan in any manner against loss or depreciation.
- 10.02. No Contract of Employment. Nothing herein contained shall be deemed to give any employee the right to be retained in the service of the Company or an affiliate or to interfere with the right of the Company or an affiliate to discharge any employee at any time without regard to the effect that such discharge may have upon the employee under the Plan. Nothing appearing in or done pursuant to the Plan shall be held or construed to create a contract of employment with the Company, to obligate the Company to continue the services of any employee, or to affect or modify any employee's terms of employment in any way or to give any person any legal or equitable right or interest in the Plan or any part thereof or distribution therefrom or against the Company except as expressly provided herein.
- 10.03. Facility of Payment. In the event the Plan Administrator determines that any Participant or Beneficiary receiving or entitled to receive benefits under the Plan is incompetent to care for his or her affairs and in the absence of the appointment of a legal guardian of the property of the incompetent, benefit payments due under the Plan (unless prior claim thereto has been made by a duly qualified guardian, committee, or other legal representative) may be made to the spouse, parent, brother or sister, or other person, including a hospital or other institution, deemed by the Plan Administrator to have incurred or to be liable for expenses on behalf of such incompetent. In the absence of the appointment of a legal guardian of the property of a minor, any minor's share of benefits payable under the Plan may be paid to such adult or adults as in the opinion of the Plan Administrator have assumed the custody and principal support of such minor. The Plan Administrator, however, in its sole discretion, may require that a legal guardian for the property of such incompetent or minor be appointed before authorizing the payment of benefits in such situation. Benefit payments made under the Plan in accordance with determinations of the Plan Administrator pursuant to this Section 10.03 shall be a complete discharge of any obligation arising under the Plan with respect to such benefit payments.

 JMS Job Number: 08-30758-3
 Printed: 24-Feb-2009;11:34:05
 (v.214)
 HTML Page: 33

 File: DISK114:[08ZDV3.08ZDV15803]30758-3-KM-05_ZDV15803.CHC
 Created: Jan 27 22:41 2009
 Chksum: 176203
 Folio: 29

 User: CARIASB
 EFW: 2189817
 Client: IBM CORPORATION
 Doc # 4

10.04. Withholding Taxes. The Plan Administrator shall have the right to withhold all applicable taxes or other payments from benefits hereunder and to report information to government agencies when required to do so by law.

- 10.05. Nonalienation. No benefits payable under the Plan shall be subject to alienation, sale, transfer, assignment, pledge, attachment, garnishment, lien, levy, or like encumbrance. No benefit under the Plan shall in any manner be liable for or subject to the debts or liabilities of any person entitled to benefits under the Plan. On and after the Effective Date, compliance with any domestic relations order relating to a Participant's Account that the Plan Administrator determines must be complied with under applicable law shall not be considered a violation of this provision; provided, however, that an administrative fee determined by the Plan Administrator shall be deducted from any Participant's Account that is subject to a domestic relations order.
- **10.06. Administration.** All decisions, determinations, or interpretations the Board, IBM's chief human resources officer, the Plan Administrator, the Company, or any member, officer or employee thereof are authorized to make under the Plan (including the delegation of any authority hereunder to another party) shall be made in that party's sole discretion and shall be final, binding, and conclusive on all interested persons.
- **10.07. Construction.** All rights hereunder shall be governed by and construed in accordance with federal law and, to the extent not preempted by federal law, the laws of the State of New York without regarding to the choice of law rules of any jurisdiction.

 JMS Job Number: 08-30758-3
 Printed: 24-Feb-2009;11:34:05
 (v.214)
 HTML Page: 34

 File: DISK114:[08ZDV3.08ZDV15803]30758-3-KM-05_ZDV15803.CHC
 Created: Jan 27 22:41 2009
 Chksum: 183516
 Folio: 30

 User: CARIASB
 EFW: 2189817
 Doc # 4

ARTICLE XI. CLAIMS PROCEDURE

If a Participant or Beneficiary believes he or she is entitled to have received benefits but has not received them, the Participant or Beneficiary must accept any payment made under the Plan and make prompt and reasonable, good faith efforts to collect the remaining portion of the payment, as determined under Treas. Reg. § 1.409A-3(g). For this purpose (and as determined under such regulation), efforts to collect the payment will be presumed not to be prompt, reasonable, good faith efforts, unless the Participant or Beneficiary provides notice to the Plan Administrator within 90 days of the latest date upon which the payment could have been timely made in accordance with the terms of the Plan and the regulations under Code Section 409A, and unless, if not paid, the Participant or Beneficiary takes further enforcement measures within 180 days after such latest date. In addition, a Participant or Beneficiary must exhaust any other claims procedures established by the Plan Administrator before initiating litigation.

 JMS Job Number:
 08-30758-1

 File:
 [08ZDV15801]DOCUMENT-END

 User:
 CARIASB
 EFW:
 2189817

Printed: 24-Feb-2009;11:34:05 Created: N/A Client: IBM CORPORATION

(v.214)

HTML Page:

Doc # 4

</TEXT>

</DOCUMENT>

 JMS Job Number:
 08-30758-1
 Printed:
 24-Feb-2009;11:34:05
 (v.214)
 HTML Page:

 File:
 [08ZDV15801]DOCUMENT-BEGIN
 Created:
 N/A
 N/A
 Doc # 5

 User:
 CARIASB
 EFW:
 2189817
 Client:
 IBM CORPORATION
 Doc # 5

<DOCUMENT> <TYPE> EX-12 <DESCRIPTION> Exhibit 12 <FILENAME> a2189817zex-12.htm <TEXT>
 JMS Job Number:
 08-30758-1
 Printed:
 24-Feb-2009;11:34:05
 (v.214)
 HTML Page:
 1

 File:
 DISK114:[08ZDV1.08ZDV15801]KA15801A.;8
 Created:
 20-FEB-2009;01:50
 Chsum:
 945903
 Folio:
 blank

 User:
 SRIOSA
 EFW:
 2189817
 Client:
 IBM CORPORATION
 Lient:
 00 cm
 5

QuickLinks-- Click here to rapidly navigate through this document

EXHIBIT 12

COMPUTATION OF RATIO OF EARNINGS FROM CONTINUING OPERATIONS TO FIXED CHARGES (Unaudited)

	Years Ended December 31:						
(Dollars in millions)	2008	2007*	2006*	2005	2004		
Income from continuing operations before income							
taxes(1)	\$ 16,742	\$ 14,492	\$ 13,322	\$ 12,236	\$ 10,546		
Add:							
Fixed charges, excluding capitalized interest	2,021	1,942	1,452	1,188	1,048		
Income as adjusted before income taxes	\$ 18,763	\$ 16,434	\$ 14,774	\$ 13,424	\$ 11,594		
Fixed charges:							
Interest expense	\$ 1,461	\$ 1,422	\$ 970	\$ 745	\$ 567		
Capitalized interest	15	9	11	16	4		
Portion of rental expense representative of interest	560	520	482	443	481		
Total fixed charges	\$ 2,036	\$ 1,951	\$ 1,463	\$ 1,204	\$ 1,052		
Ratio of income from continuing operations to fixed							
charges	9.2	8.4	10.1	11.1	11.0		

^{*} Rental expense in 2007 and 2006 is presented to conform with 2008 presentation, inclusive of rental expenses associated with automobile leases within certain countries.

⁽¹⁾ Income from continuing operations before income taxes excludes (a) amortization of capitalized interest and (b) the company's share in the income and losses of less-than-fifty percent owned affiliates.

 JMS Job Number:
 08-30758-1
 Printed:
 24-Feb-2009;11:34:05
 (v.214)
 HTML Page:

 File:
 QUICKLINK
 Client:
 IBM CORPORATION
 Doc # 5

QuickLinks

EXHIBIT 12

COMPUTATION OF RATIO OF EARNINGS FROM CONTINUING OPERATIONS TO FIXED CHARGES (Unaudited)

 JMS Job Number:
 08-30758-1

 File:
 [08ZDV15801]DOCUMENT-END

 User:
 CARIASB
 EFW:
 2189817

Printed: 24-Feb-2009;11:34:05 Created: N/A Client: IBM CORPORATION

(v.214)

HTML Page:

Doc # 5

</TEXT>
</DOCUMENT>

 JMS Job Number:
 08-30758-1
 Printed:
 24-Feb-2009;11:34:05
 (v.214)
 HTML Page:

 File:
 [08ZDV15801]DOCUMENT-BEGIN
 Created:
 N/A
 N/A
 Doc # 6

 User:
 CARIASB
 EFW:
 2189817
 Client:
 IBM CORPORATION
 Doc # 6

<DOCUMENT>
<TYPE> EX-13
<DESCRIPTION> Exhibit 13
<FILENAME> a2189817zex-13.htm
<TEXT>

 JMS Job Number:
 08-30758-3
 Printed:
 24-Feb-2009;11:34:05
 (v.214)
 HTML Page:
 1

 File:
 DISK114:[08ZDV3.08ZDV15803]30758-3-KW-01_ZDV15803.CHC
 Created:
 Feb 24 09:31 2009
 Chksum:
 355576
 Folio:
 17

 User:
 CARIASB
 EFW:
 2189817
 Client:
 IBM CORPORATION
 355576
 Doc # 6

Report of Financials

INTERNATIONAL BUSINESS MACHINES CORPORATION and Subsidiary Companies

MANAGEMENT DISCUSSION	
Road Map	18
Forward-Looking and Cautionary Statements	18
Management Discussion Snapshot	19
Description of Business	20 25
Year in Review Prior Year in Review	39
Discontinued Operations	44
Other Information	44
Looking Forward	44
Liquidity and Capital Resources	45
Critical Accounting Estimates	48
Currency Rate Fluctuations	51
Market Risk	51
Financing Risks Employees and Related Workforce	52 52
Global Financing	53
	55
REPORT OF MANAGEMENT	58
REPORT OF INDEPENDENT REGISTERED PUBLIC ACCOUNTING FIRM	59
CONSOLIDATED FINANCIAL STATEMENTS	
Earnings	60
Financial Position	61
Cash Flows	62
Stockholders' Equity	63
NOTES TO CONSOLIDATED FINANCIAL STATEMENTS	
A Significant Accounting Policies	66
B Accounting Changes	76
C Acquisitions/Divestitures	78
D Fair Value E Financial Lateran arts (Final dia a Parimetina)	84
E Financial Instruments (Excluding Derivatives)F Inventories	85 86
G Financing Receivables	86
H Plant, Rental Machines and Other Property	86
I Investments and Sundry Assets	87
J Intangible Assets Including Goodwill	87
K Borrowings	88
L Derivatives and Hedging Transactions	90
M Other Liabilities N Stockholders' Equity Activity	94
N Stockholders' Equity ActivityO Contingencies and Commitments	95 97
P Taxes	99
Q Research, Development and Engineering	101
R Earnings Per Share of Common Stock	102
S Rental Expense and Lease Commitments	103
T Stock-Based Compensation	103
U Retirement-Related Benefits	106
V Segment InformationW Subsequent Event	116 119
FIVE-YEAR COMPARISON OF SELECTED FINANCIAL DATA	
	120
SELECTED QUARTERLY DATA	121
PERFORMANCE GRAPHS	122
BOARD OF DIRECTORS AND SENIOR LEADERSHIP	124
STOCKHOLDER INFORMATION	125

 JMS Job Number: 08-30758-3
 Printed: 24-Feb-2009;11:34:05
 (v.214)
 HTML Page: 2

 File: DISK114:[08ZDV3.08ZDV15803]30758-3-KW-01_ZDV15803.CHC
 Created: Feb 24 09:31 2009
 Chksum: 247606
 Folio: 18

 User: CARIASB
 EFW: 2189817
 Client: IBM CORPORATION
 Doc # 6

Management Discussion

INTERNATIONAL BUSINESS MACHINES CORPORATION and Subsidiary Companies

Road Map

The financial section of the International Business Machines Corporation (IBM or the company) 2008 Annual Report consists of this Management Discussion, the Consolidated Financial Statements and the Notes to the Consolidated Financial Statements. This Road Map is designed to provide the reader with some perspective regarding the information contained in the financial section.

ORGANIZATION OF INFORMATION

- The Management Discussion is designed to provide readers with a narrative on the company's financial results and certain factors that may affect future prospects from the perspective of the company's management. The "Management Discussion Snapshot" on pages 19 and 20 presents an overview of the key performance drivers in 2008.
- Beginning with the "Year in Review" on page 25, the Management Discussion contains the results of operations for each
 segment of the business, a discussion of the company's financial position and cash flows, in addition to other key
 information and data. It is useful to read the Management Discussion in conjunction with note V, "Segment
 Information," on pages 116 to 119.
- Global Financing is a reportable segment that is measured as if it were a standalone entity. A separate "Global Financing" section is included beginning on page 53. The information presented in this section is consistent with this separate company view.
- The Consolidated Financial Statements are presented on pages 60 through 65. These statements provide an overview of the company's income and cash flow performance and its financial position.
- The notes follow the Consolidated Financial Statements. Among other items, the notes contain the company's accounting policies (pages 66 to 76), acquisitions and divestitures (pages 78 through 83), detailed information on specific items within the financial statements, certain contingencies and commitments (pages 97 to 99), and retirement-related benefits information (pages 106 to 116).
- The reference to "adjusted for currency" in the Management Discussion is made so that certain financial results can be viewed without the impacts of fluctuating foreign currency exchange rates and therefore facilitates a comparative view of business performance. See "Currency Rate Fluctuations" on page 51 for additional information.
- Within the financial tables in this Annual Report, certain columns and rows may not add due to the use of rounded numbers for disclosure purposes. Percentages reported in the financial tables throughout this Annual Report are calculated from the underlying whole-dollar numbers.

DISCONTINUED OPERATIONS

On December 31, 2002, the company sold its hard disk drive (HDD) business to Hitachi, Ltd. (Hitachi). The HDD business was accounted for as a discontinued operation under generally accepted accounting principles (GAAP) and therefore, the HDD results of operations and cash flows have been removed from the company's results of continuing operations and cash flows for all periods presented in this document except 2008, in which there was no activity. See page 44 for additional information

Forward-Looking and Cautionary Statements

Certain statements contained in this Annual Report may constitute forward-looking statements within the meaning of the Private Securities Litigation Reform Act of 1995. These statements involve a number of risks, uncertainties and other factors that could cause actual results to be materially different, as discussed more fully elsewhere in this Annual Report and in the company's filings with the Securities and Exchange Commission (SEC), including the company's 2008 Form 10-K filed on February 24, 2009.

Management Discussion	18
ROĂD MAP	18
FORWARD-LOOKING AND CAUTIONARY	
STATEMENTS	18
MANAGEMENT DISCUSSION SNAPSHOT	19
DESCRIPTION OF BUSINESS	20
YEAR IN REVIEW	25
PRIOR YEAR IN REVIEW	39
DISCONTINUED OPERATIONS	44
OTHER INFORMATION	44
GLOBAL FINANCING	53
Report Of Management	58
Report Of Independent Registered Public Accounting	
Firm •	59
Consolidated Statements	60
Notes	66

 JMS Job Number: 08-30758-3
 Printed: 24-Feb-2009;11:34:05
 (v.214)
 HTML Page: 3

 File: DISK114:[08ZDV3.08ZDV15803]30758-3-KW-01_ZDV15803.CHC
 Created: Feb 24 09:31 2009
 Chksum: 949072
 Folio: 19

 User: CARIASB
 EFW: 2189817
 Client: IBM CORPORATION
 Doc # 6

Management Discussion Snapshot

(\$ AND SHARES IN MILLIONS EXCEPT PER SHARE AMOUNTS) For the year ended December 31:		2008		2007	Yrto-Yr. Percent/ Margin Change
Revenue	<u>\$</u>	103,630	\$	98,786	4.9%*
Gross profit margin	4	44.1 %		42.2%	1.8 pts.
Total expense and other income	\$	28,945	\$	27,240	6.3%
Total expense and other income-to-revenue ratio	•	27.9%		27.6%	0.4 pts.
Income from continuing operations before income taxes	\$	16,715	\$	14,489	15.4%
Provision for income taxes		4,381		4,071	7.6%
Income from continuing operations	\$	12,334	\$	10,418	18.4%
Net income	\$	12,334	\$	10,418	18.4%
Net income margin		11.9 %)	10.5%	1.4 pts.
Earnings per share of common stock:					•
Assuming dilution:					
Continuing operations	\$	8.93	\$	7.18	24.4%
Discontinued operations				(0.00)	NM
Total	\$	8.93	\$	7.18	24.4 %
Weighted-average shares outstanding:	-				
Assuming dilution		1,381.8		1,450.6	(4.7)%
Assets**	\$	109,524	\$	120,431	(9.1)%
Liabilities**	\$	96,058	\$	91,962	4.5%
Equity**	\$	13,465	\$	28,470	(52.7)%

^{* 2.3} percent adjusted for currency.

CONTINUING OPERATIONS

In 2008, the company performed extremely well in a difficult economic environment, delivering record levels of revenue, pre-tax profit, earnings per share and cash flow from operations. The financial performance reflected the continuing strength of the company's global model and the results of the ongoing transformation of the business. The key elements of the company's transformation include:

- A continuing shift to higher value businesses;
- Investing for growth in the emerging markets;
- Global integration;
- Investing in innovation; and
- Ongoing productivity resulting in higher profit margins.

Overall, the company capitalized on the opportunities in the global economies, generating approximately 65 percent of its revenue outside the United States (U.S), in delivering full year growth of 4.9 percent (2 percent adjusted for currency). Revenue increased in all geographies, both on an as reported basis and adjusted for currency — the revenue performance, adjusted for currency, was stable throughout the year as the company focused on solutions that meet clients' needs. Revenue from the company's growth markets organization increased 9.8 percent (10 percent adjusted for currency). In these markets, where the growth is driven by the infrastructure build-out, the company invested aggressively to capture these opportunities. For the full year and in the fourth quarter, growth in these markets, adjusted for currency, was 8 points greater than the major markets.

Gross profit margins improved, reflecting the shift to higher value businesses, pricing for value and the continued focus on productivity and cost management. Pre-tax income from continuing operations grew 15.4 percent and net income from continuing operations increased 18.4 percent reflecting an improvement in the company's tax rate. Diluted earnings per share improved 24.4 percent reflecting the strong growth in net income and the benefits of the common stock repurchase program. In 2008, the company repurchased approximately 90 million shares of its common stock.

The increase in 2008 revenue was primarily due to:

- Continued strong performance from Global Technology Services and Global Business Services with growth in all business lines and geographic units;
- Continued strong demand in the Software business, driven by Key Branded Middleware products, with strong contributions from strategic acquisitions; and
- Continued strength in the growth markets.

The increase in income from continuing operations before income taxes in 2008 was primarily due to the revenue growth and gross profit margin improvements in the Global Services and Software segments.

The consolidated gross profit margin increased 1.8 points versus 2007 to 44.1 percent. Gross margin performance by segment and the impact to the consolidated gross margin was as follows:

	Gross Margin	Yrto-Yr. Change	Consolidated Impact
Global Technology Services	32.6 %	2.7 pts.	0.8 pts.
Global Business Services	26.7 %	3.2 pts.	0.5 pts.
Software	85.4%	0.2 pts.	0.5 pts.
Systems & Technology	38.1%	(1.7)pts.	(0.2)pts.
Global Financing	51.3%	4.6 pts.	0.1 pts.

^{**} At December 31.

NM-Not meaningful

JMS Job Number: 08-30758-3 HTML Page: 4 Printed: 24-Feb-2009;11:34:05 File: DISK114:[08ZDV3.08ZDV15803]30758-3-KW-01_ZDV15803.CHC Created: Feb 24 09:31 2009 Chksum: 554222 Folio: 20 Client: IBM CORPORATION User: CARIASB Doc# 6

Total expense and other income increased 6.3 percent in 2008 versus 2007. The year-to-year drivers were approximately:

- Operational expense, -1 point
- Acquisitions, +5 points
- Currency, +2 points

The effective tax rate for 2008 was 26.2 percent, compared with 28.1 percent in 2007. The decrease in the tax rate was primarily due to increased utilization of tax credits.

At December 31, 2008, the company's balance sheet and liquidity positions remained strong. Cash on hand was \$12,741 million. Total debt decreased \$1,349 million year to year, and the company generated \$18,812 million in operating cash flow in 2008. The company has consistently generated strong cash flow from operations and also continues to have access to additional sources of liquidity through the capital markets and its global credit facility.

Key drivers in the company's balance sheet and total cash flows are highlighted below.

Total assets decreased \$10,907 million (\$5,854 million adjusted for currency) primarily due to decreases in cash and cash equivalents (\$2,250 million), prepaid pension assets (\$15,816 million), short-term marketable securities (\$989 million) and total financing receivables (\$1,233 million). These decreases were partially offset by increases in long-term deferred taxes (\$5,757 million), goodwill (\$3,941 million) and intangible assets (\$771 million).

Total liabilities increased \$4,097 million (\$5,275 million adjusted for currency) driven primarily by increases in retirement and non-pension postretirement benefit obligations (\$5,871 million) and total deferred income (\$547 million), partially offset by decreases in total debt (\$1,349 million) and accounts payable (\$1,041 million).

Stockholders' equity of \$13,465 million decreased \$15,004 million versus 2007. Net income of \$12,334 million was offset by the effects of pension remeasurements and other retirement-related items (\$14,856 million), common/treasury stock activity (\$6,322 million), dividends (\$2,585 million) and equity translation adjustments (\$3,552 million).

The company generated \$18,812 million in cash flow provided by operating activities, an increase of \$2,718 million, compared to 2007, primarily driven by increased net income (\$1,916 million). Net cash used in investing activities of \$9,285 million was \$4,611 million higher than 2007, primarily due to increased spending for acquisitions (\$5,304 million). Net cash used in financing activities of \$11,834 million increased \$7,095 million primarily due to debt transactions (\$14,556 million), partially offset by lower common stock repurchases (\$8,249 million) in 2008 versus 2007.

Total Global Services signings increased 2 percent to \$57,182 million (\$49,738 million adjusted for currency, flat versus 2007). Short-term signings were \$26,831 million, an increase of 8 percent year to year (5 percent adjusted for currency), while long-term signings were \$30,351 million, a decrease of 3 percent (5 percent adjusted for currency). The estimated Global Services backlog, adjusted for currency, was \$117 billion at December 31, 2008, down \$2 billion versus the December 31, 2007 balance.

For additional information and details, see the "Year in Review" section on pages 25 to 39.

Description of Business

Please refer to IBM's Annual Report on Form 10-K filed with the SEC on February 24, 2009 for a more detailed version of this Description of Business, especially Item 1A. entitled "Risk Factors."

The company creates business value for clients and solves business problems through integrated solutions that leverage information technology and deep knowledge of business processes. IBM solutions typically create value by reducing a client's operational costs or by enabling new capabilities that generate revenue. These solutions draw from an industry leading portfolio of consulting, delivery and implementation services, enterprise software, systems and financing.

In IBM's view, today's networked economy has created a global business landscape and a mandate for business change. It also opens the opportunity to upgrade the efficiency and effectiveness of the global infrastructure through embedded information technology — what IBM calls a "smarter planet." Smart airports, smart highways, smart supply chains are all possible. IBM is working with clients and governments around the world to explore these opportunities and implement new

Integrated global economies have opened markets of new opportunity and new sources of skills. The Internet has enabled communication and collaboration across the world and brought with it a new computing model premised on continuous global connection. In that landscape, companies can distribute work and technology anywhere in the world. IBM continues to adjust its footprint toward emerging geographies, tapping their higher growth, providing the technology infrastructure they need and taking advantage of the talent pools they provide to better service the company's clients.

Management Discussion	18
ROAD MAP	18
110112 11111	10
FORWARD-LOOKING AND CAUTIONARY	
STATEMENTS	18
MANAGEMENT DISCUSSION SNAPSHOT	19
DESCRIPTION OF BUSINESS	20
YEAR IN REVIEW	25
PRIOR YEAR IN REVIEW	39
DISCONTINUED OPERATIONS	44
OTHER INFORMATION	44
GLOBAL FINANCING	53
Report Of Management	58
Report Of Independent Registered Public Accounting	
Firm	59
Consolidated Statements	60
Notes	66
	20
	20

 JMS Job Number: 08-30758-3
 Printed: 24-Feb-2009;11:34:05
 (v.214)
 HTML Page: 5

 File: DISK114:[08ZDV3.08ZDV15803]30758-3-KW-01_ZDV15803.CHC
 Created: Feb 24 09:31 2009
 Chksum: 227752
 Folio: 21

 User: CARIASB
 EFW: 2189817
 Client: IBM CORPORATION
 Doc # 6

At the same time, the current economic crisis increases the pressure on both businesses and governments around the world to adapt. The needs for additional transparency, security and efficiencies are clear.

Given these opportunities and economic challenges, IBM is working with its clients to develop new business designs and technical architectures that allow their businesses the flexibility required to compete in this new landscape. IBM's strategy addresses this new era and delivers value to its clients through three strategic priorities:

Focus on Open Technologies and High-Value Solutions

A new computing model has emerged, replacing the PC-based, client/server approach. This new model is networked, modular, open and represents a fundamental shift in the technology requirements of the company's clients. IBM is well positioned to provide its enterprise clients the open technologies and high-value solutions they will need to compete.

- IBM is leveraging its leadership position in the convergence of software and services, in service oriented architecture (SOA), in virtualization, in business intelligence and analytics, in open and modular information technology (IT) continuing its shift from commoditizing segments to higher value segments with better profit opportunity.
- The company continues to be a leading force in open source solutions to enable its clients to achieve higher levels of
 interoperability, cost efficiency and quality.

Deliver Integration and Innovation to Clients

Changes in the market have caused IBM's clients to seek flexibility and innovation in everything from technical architecture to their business model. In response, IBM is focused on delivering integration and innovation to its clients — offering them technologies and services that support real value creation.

- IBM has a long heritage of transforming the business operations of large enterprises and has earned the trust to be their innovation partner and global integrator.
- The company has an extensive set of global assets and capabilities it is applying to improve services profitability, both for its clients and for itself.

Become the Premier Globally Integrated Enterprise

As global networks and technology capabilities change business economics, legacy business designs can quickly become noncompetitive. IBM believes a globally integrated enterprise, designed for this new landscape, can compete effectively and will benefit from the opportunities offered.

- To reshape its business for the global economy, IBM has replaced vertical hierarchies with horizontally integrated teams.
- Across the business, the company has made significant investments in emerging markets, taking core processes and functions that were once managed regionally and shifting them to a globally integrated model.

Looking forward, IBM is confident it understands the economic shift of globalization, the evolution of the new computing model and the powerful role of innovation in this new landscape. Its unique capabilities are well adapted to help the company's clients innovate and compete effectively in this new environment.

BUSINESS MODEL

The company's business model is built to support two principal goals: helping clients succeed in delivering business value by becoming more innovative, efficient and competitive through the use of business insight and IT solutions; and, providing long-term value to shareholders. The business model has been developed over time through strategic investments in capabilities and technologies that have the best long-term growth and profitability prospects based on the value they deliver to clients.

The company's global capabilities include services, software, hardware, fundamental research and related financing. The broad mix of businesses and capabilities are combined to provide business insight and solutions for the company's clients.

The business model is flexible, adapting to the continuously changing market and economic environment. The company has divested commoditizing businesses like personal computers and hard disk drives, and strengthened its position through strategic investments and acquisitions in higher value segments like business intelligence and analytics, virtualization and green solutions. In addition, the company has transformed itself into a globally integrated enterprise which has improved overall productivity and is driving investment and participation in the world's fastest growing markets. As a result, the company is a higher performing enterprise today than it was several years ago.

The business model, supported by the company's long-term financial model, has enabled the company to deliver consistently strong earnings, cash flows and returns on invested capital in changing economic environments.

 JMS Job Number: 08-30758-3
 Printed: 24-Feb-2009;11:34:05
 (v.214)
 HTML Page: 6

 File: DISK114:[08ZDV3.08ZDV15803]30758-3-KW-01_ZDV15803.CHC
 Created: Feb 24 09:31 2009
 Chksum: 910674
 Folio: 22

 User: CARIASB
 EFW: 2189817
 Client: IBM CORPORATION
 Doc # 6

BUSINESS SEGMENTS AND CAPABILITIES

The company's major operations are comprised of: a Global Technology Services segment; a Global Business Services segment; a Software segment; a Systems and Technology segment; and a Global Financing segment.

Global Services is a critical component of the company's strategy of providing IT infrastructure and business insight and solutions to clients. While solutions often include industry-leading IBM software and hardware, other suppliers' products are also used if a client solution requires it. Within Global Services there are two reportable segments: Global Technology Services and Global Business Services.

Global Technology Services (GTS) primarily provides IT infrastructure services and business process services, delivering business value through the company's global scale, standardization and automation.

GTS CAPABILITIES

Strategic Outsourcing Services. Comprehensive IT services integrated with business insight working with clients to reduce costs and improve productivity through the outsourcing of processes and operations.

Integrated Technology Services. Services offerings that help clients access, manage and support their technology infrastructures, through a combination of skilled resources, software and IBM's knowledge of business processes. The portfolio includes Service Product Lines which complement hardware from Systems and Technology and software offerings from the Software business.

Business Transformation Outsourcing. A range of offerings from standardized processing platforms and Business Process Outsourcing through transformational offerings that deliver improved business results to clients through the strategic change and/or operation of the client's business processes, applications and infrastructure.

Maintenance. A number of support services from product maintenance through solution support to maintain and improve the availability of clients' IT infrastructure.

Global Business Services (GBS) primarily provides professional services and application outsourcing services, delivering business value and innovation to clients through solutions which leverage industry- and business-process expertise.

GBS CAPABILITIES

Consulting and Systems Integration. Delivery of value to clients through consulting services for client-relationship management, financial management, human-capital management, business strategy and change, and supply-chain management.

Application Management Services. Application development, management, maintenance and support services for packaged software, as well as custom and legacy applications. Value is delivered through the company's global resource capabilities, industry knowledge and the standardization and automation of application development.

Software consists primarily of middleware and operating systems software. Middleware software enables clients to integrate systems, processes and applications across a standard software platform. IBM middleware is designed to open standards which allows the efficient integration of disparate client applications that may have been built internally, or provided by packaged software vendors or system integrators. Operating systems are the software engines that run computers. Approximately two-thirds of external software segment revenue is annuity-based, coming from recurring license charges and ongoing subscription and support from one-time charge (OTC) arrangements. The remaining one-third of external revenue relates to OTC arrangements, in which the client pays one up-front payment for a perpetual license. Typically, arrangements for the sale of OTC software include one year of maintenance. The client can also purchase ongoing maintenance after the first year, which includes product upgrades and technical support.

SOFTWARE CAPABILITIES

WebSphere Software. Management of a wide variety of business processes using open standards to interconnect applications, data and operating systems. Provides the foundation for Web-enabled applications and is a key product set in deploying a SOA

Information Management Software. Advanced database, content management, information integration and business intelligence software that helps companies integrate, manage and gain value from their business information.

Tivoli Software. Software for infrastructure management, including security and storage management that will help organizations better manage their IT infrastructure to more effectively deliver IT services.

Lotus Software. Collaboration, messaging and social networking software that enables businesses to communicate, collaborate and increase productivity.

FORWARD-LOOKING AND CAUTIONARY STATEMENTS 1	18
STATEMENTS 1	
~	
	10
MANAGEMENT DISCUSSION SNAPSHOT 1	19
DESCRIPTION OF BUSINESS 2	20
YEAR IN REVIEW 2	25
PRIOR YEAR IN REVIEW 3	39
DISCONTINUED OPERATIONS 4	14
OTHER INFORMATION 4	14
GLOBAL FINANCING 5	53
Report Of Management 5	58
Report Of Independent Registered Public Accounting	
	59
Consolidated Statements 6	50
Notes 6	66

 JMS Job Number:
 08-30758-3
 Printed:
 24-Feb-2009;11:34:05
 (v.214)
 HTML Page:
 7

 File:
 DISK114:[08ZDV3.08ZDV15803]30758-3-KW-01_ZDV15803.CHC
 Created:
 Feb 24 09:31 2009
 Chksum:
 816972
 Folio:
 23

 User:
 CARIASB
 EFW:
 2189817
 Client:
 IBM CORPORATION
 Begin and the property of t

Rational Software. Software tools that help clients manage their software development processes and capabilities. With the acquisition of Telelogic in 2008, Rational software supports software development for both IT solutions and embedded system solutions.

Operating Systems. Software that manages the fundamental processes that make computers run.

Systems and Technology provides clients with business solutions requiring advanced computing power and storage capabilities. Approximately 55 percent of Systems and Technology's server and storage sales transactions are through the company's business partners; approximately 45 percent are direct to end-user clients. In addition, Systems and Technology provides leading semiconductor technology and products, packaging solutions and engineering technology services to clients and for IBM's own advanced technology needs.

SYSTEMS AND TECHNOLOGY CAPABILITIES

Servers. IBM systems, which are typically connected to a network and provide the required infrastructure for business. These systems use both IBM and non-IBM operating systems, and all IBM servers can also run Linux, a key open source operating system. (System z, legacy System i, converged System p and System x).

Storage. Information infrastructure products and solutions, which address critical client requirements for information retention and archiving, availability and virtualization, and security and compliance. The portfolio consists of a broad range of disk and tape storage systems and software.

Microelectronics. Semiconductor design and manufacturing primarily for use in IBM systems and for sale to external clients (OEM).

Retail Store Solutions. Point-of-sale retail systems (network connected cash registers) as well as solutions which connect them to other store systems.

Global Financing is described on pages 53 through 57.

GLOBAL FINANCING CAPABILITIES

Client Financing. Lease and loan financing to end users and internal clients for terms generally between two and seven years.

Commercial Financing. Short-term inventory and accounts receivable financing to dealers and remarketers of IT products.

Remarketing. The sale and lease of used equipment (primarily sourced from the conclusion of lease transactions) to new or existing clients.

IBM WORLDWIDE ORGANIZATIONS

The following worldwide organizations play key roles in IBM's delivery of value to its clients:

- Sales and Distribution
- Research, Development and Intellectual Property
- Integrated Supply Chain
- Integrated Technology Delivery
- Business Process Delivery

Sales and Distribution

IBM has a significant global presence, operating in over 170 countries, with an increasingly broad-based geographic distribution of revenue. The company's Sales and Distribution organization manages a strong global footprint, with dedicated country based operating units focused on delivering client value. Within these units, client relationship professionals work with integrated teams of consultants, product specialists and delivery fulfillment teams to improve clients' business performance. These teams deliver value by understanding the clients' business and needs, and then bring together capabilities from across IBM and an extensive network of Business Partners to develop and implement solutions.

By combining global expertise with local experience, IBM's geographic structure enables dedicated management focus for local clients, speed in addressing new market opportunities and timely investments in emerging opportunities. The geographic units align industry-skilled resources to serve clients' agendas. IBM extends capabilities to mid-market client segments by leveraging industry skills with marketing, ibm.com and local Business Partner resources.

In 2008, the company implemented a new growth markets organization to increase its focus on the emerging markets of Brazil, Russia, India and China and the additional opportunities around the world that have market growth rates greater than the global average — countries within Southeast Asia, Eastern Europe, the Middle East and Latin America. The company's major markets include the United States, Canada, the U.K., France, Germany, Italy, Japan, Denmark, Sweden, Switzerland, Austria, Belgium, Finland, Greece, Ireland, the Netherlands, Portugal, Cyprus, Norway, Israel, Spain, the Bahamas and the Caribbean region.

The majority of IBM's revenue, excluding the company's original equipment manufacturer (OEM) technology business, occurs in industries that are broadly grouped into six sectors:

- Financial Services: Banking, Financial Markets, Insurance
- Public: Education, Government, Healthcare, Life Sciences
- Industrial: Aerospace and Defense, Automotive, Chemical and Petroleum, Electronics

 JMS Job Number: 08-30758-3
 Printed: 24-Feb-2009;11:34:05
 (v.214)
 HTML Page: 8

 File: DISK114:[08ZDV3.08ZDV15803]30758-3-KW-01_ZDV15803.CHC
 Created: Feb 24 09:31 2009
 Chksum: 750308
 Folio: 24

 User: CARIASB
 EFW: 2189817
 Client: IBM CORPORATION
 Doc # 6

- Distribution: Consumer Products, Retail, Travel and Transportation
- Communications: Telecommunications, Media and Entertainment, Energy and Utilities
- Small and Medium Business: Mainly companies with less than 1,000 employees

Research, Development and Intellectual Property

IBM's research and development (R&D) operations differentiate the company from its competitors. IBM annually spends approximately \$6 billion for R&D, focusing its investments on high-growth, high-value opportunities. As a result of innovations in these and other areas, IBM was once again awarded more U.S. patents in 2008 than any other company, the first company to achieve over 4,000 patents in a year. The company will continue to actively seek intellectual property protection for its innovations, while increasing emphasis on other initiatives designed to leverage its intellectual property leadership and promote innovation.

In addition to producing world-class hardware and software products, IBM innovations are also a major differentiator in providing solutions for the company's clients through its services businesses. The company's investments in R&D also result in intellectual property (IP) income of approximately \$1 billion annually. Some of IBM's technological breakthroughs are used exclusively in IBM products, while others are licensed and may be used in either/both IBM products and/or the products of the licensee. While the company's various proprietary intellectual property rights are important to its success, IBM believes its business as a whole is not materially dependent on any particular patent or license, or any particular group of patents or licenses. IBM owns or is licensed under a number of patents, which vary in duration, relating to its products. Licenses under patents owned by IBM have been and are being granted to others under reasonable terms and conditions.

Integrated Supply Chain

Consistent with the company's work with clients to transform their supply chains for greater efficiency and responsiveness to global market conditions, the company continues to derive business value from its own globally integrated supply chain, which provides a strategic advantage for the company to create value for clients. IBM leverages its supply-chain expertise for clients through its supply-chain business transformation outsourcing service to optimize and help operate clients' end-to-end supply-chain processes, from procurement to logistics.

IBM spends approximately \$38 billion annually through its supply chain, procuring materials and services globally. The supply, manufacturing and logistics and customer fulfillment operations are integrated in one operating unit that has optimized inventories over time, improved response to marketplace opportunities and external risks and converted fixed costs to variable costs. Simplifying and streamlining internal processes has improved operations, sales force productivity and processes, and these actions have improved client satisfaction.

Integrated Technology Delivery

Integrated Technology Delivery (ITD) combines all of the worldwide service delivery capabilities for Strategic Outsourcing with strong local and regional management teams supported by a set of global competencies. ITD leverages the company's global scale and advanced technology to deliver standardized solutions that are automated, repeatable and globally integrated. Clients gain cost advantages, access to industry-leading skills and IBM's scale and overall flexibility. ITD manages the world's largest privately-owned IT infrastructure with employees in over 40 countries supporting over 450 data centers.

Business Process Delivery

Business Process Delivery (BPD) provides highly efficient, world-class delivery capabilities in IBM's business process delivery operations, which include Business Transformation Outsourcing, Business Process Outsourcing and Business Process Services. BPD has employees and delivery centers in over 40 countries worldwide.

Management Discussion	18
ROAD MAP	18
FORWARD-LOOKING AND CAUTIONARY	
STATEMENTS	18
MANAGEMENT DISCUSSION SNAPSHOT	19
DESCRIPTION OF BUSINESS	20
YEAR IN REVIEW	25
PRIOR YEAR IN REVIEW	39
DISCONTINUED OPERATIONS	44
OTHER INFORMATION	44
GLOBAL FINANCING	53
Report Of Management	58
Report Of Independent Registered Public Accounting	
Firm	59
Consolidated Statements	60
Notes	66
	2

 JMS Job Number: 08-30758-3
 Printed: 24-Feb-2009;11:34:05
 (v.214)
 HTML Page: 9

 File: DISK114:[08ZDV3.08ZDV15803]30758-3-KW-01_ZDV15803.CHC
 Created: Feb 24 09:31 2009
 Chksum: 1003523
 Folio: 25

 User: CARIASB
 EFW: 2189817
 EFW: 1BM CORPORATION
 Doc # 6

Year in Review

RESULTS OF CONTINUING OPERATIONS

Segment Details

The following is an analysis of the 2008 versus 2007 reportable segment results. The analysis of 2007 versus 2006 reportable segment results is on pages 39 to 42.

The following table presents each reportable segment's external revenue and gross margin results.

(\$ IN MILLIONS)	2000	2007	Yrto-Yr. Percent/ Margin	Yrto-Yr. Percent Change Adjusted
For the year ended December 31:	2008	2007	Change	for Currency
Revenue:				
Global Technology Services	\$39,264	\$36,103	8.8%	5.8%
Gross margin	32.6%	29.9%	2.7 pts.	
Global Business Services	19,628	18,041	8.8%	5.1%
Gross margin	26.7 %	23.5%	3.2 pts.	
Software	22,089	19,982	10.5%	8.2%
Gross margin	85.4%	85.2%	0.2 pts.	
Systems and Technology	19,287	21,317	(9.5)%	(10.8)%
Gross margin	38.1 %	39.7%	(1.7)pts	
Global Financing	2,559	2,502	2.3 %	0.3%
Gross margin	51.3%	46.7%	4.6 pts.	
Other	803	842	(4.6)%	(5.9)%
Gross margin	13.4%	4.4%	9.1 pts.	
TOTAL REVENUE	\$103,630	\$98,786	4.9%	2.3%
Gross profit	\$45,661	\$41,729	9.4%	
Gross margin	44.1 %	42.2%	1.8 pts.	

The following table presents each reportable segment's external revenue as a percentage of total segment revenue and each reportable segment's pre-tax income as a percentage of total segment pre-tax income.

	Revenue		Pre-tax Inco	me*
For the year ended December 31:	2008	2007	2008	2007
Global Technology Services	38.2 %	36.9%	26.3 %	23.5%
Global Business Services	19.1	18.4	15.3	13.6
Total Global Services	57.3	55.3	41.6	37.1
Software	21.5	20.4	40.4	39.6
Systems and Technology	18.8	21.8	8.8	14.2
Global Financing	2.5	2.6	9.2	9.1
TOTAL	100.0 %	100.0%	100.0 %	100.0 %

^{*} Segment pre-tax income includes transactions between segments that are intended to reflect an arm's-length transfer price.

 JMS Job Number: 08-30758-3
 Printed: 24-Feb-2009;11:34:05
 (v.214)
 HTML Page: 10

 File: DISK114:[08ZDV3.08ZDV15803]30758-3-KW-01_ZDV15803.CHC
 Created: Feb 24 09:31 2009
 Chksum: 967831
 Folio: 26

 User: CARIASB
 EFW: 2189817
 Client: IBM CORPORATION
 Doc # 6

In 2008, Global Services and Software increased as a percentage of total segment revenue and total segment pre-tax income. Global Services increased its revenue and profit contribution by 2.0 points and 4.5 points, respectively, while the Software business increased by 1.1 points and 0.8 points, respectively. These improvements reflect the company's portfolio actions and targeted investment strategies — both aimed at market segments that present the best long-term opportunities.

GLOBAL SERVICES

The Global Services segments, Global Technology Services (GTS) and Global Business Services (GBS), had combined revenue of \$58,891 million, an increase of 8.8 percent (6 percent adjusted for currency) in 2008 when compared to 2007. Revenue performance was broad based across the segments, lines of business and geographic units, driven primarily by a strong annuity base and growth in short-term signings.

In 2008, total Global Services signings increased 2 percent year to year to \$57,182 million (\$49,738 million adjusted for currency, flat year to year). Short-term signings were \$26,831 million, an increase of 8 percent (5 percent adjusted for currency) versus 2007. Short-term signings increased in both the growth markets and the major markets. Long-term signings were \$30,351 million, a decrease of 3 percent (5 percent adjusted for currency) compared to 2007. Long-term signings declined in both the major and growth markets. The total Global Services backlog decreased \$2 billion from the prior year to an estimated \$117 billion at December 31, 2008.

The Global Services segments leveraged very strong margin performance and delivered combined pre-tax profit of \$7,288 million in 2008, an improvement of 29.6 percent versus 2007. The services business contributed approximately 42 percent of the company's segment pre-tax profit in 2008. Through its transformation initiatives, the Global Services business has focused on higher value offerings with a more flexible labor model that can adapt to changing market environments.

(\$ IN MILLIONS) For the year ended December 31:	т	2008	Φ.	2007	Yrto-Yr. Change
GLOBAL SERVICES REVENUE:	Þ	58,891	Э	54,144	8.8%
Global Technology Services	\$	39,264	\$	36,103	8.8%
Strategic Outsourcing		20,183		18,701	7.9
Integrated Technology Services		9,283		8,438	10.0
Business Transformation Outsourcing		2,550		2,294	11.2
Maintenance		7,250		6,670	8.7
Global Business Services	\$	19,628	\$	18,041	8.8%

Global Technology Services revenue increased 8.8 percent (6 percent adjusted for currency) in 2008 versus 2007 with strong performance across all lines of business. Total signings in GTS increased 1 percent (flat adjusted for currency) led by short-term signings growth of 5 percent (4 percent adjusted for currency). Long-term signings decreased 1 percent (2 percent adjusted for currency).

Strategic Outsourcing (SO) revenue was up 7.9 percent (5 percent adjusted for currency) with growth in all geographies, driven by prior year's signings and continued growth in the base accounts. SO signings in 2008 increased 3 percent (1 percent adjusted for currency) when compared to 2007. Signings were very strong in the fourth quarter (up 20 percent), as clients focused on the value of the SO offerings in the current environment. The initiatives around standardization, global integration and improved efficiency are driving improvements in quality and customer satisfaction which are reflected in the signings performance and in improved profitability.

Information Technology Services (ITS) revenue increased 10.0 percent (7 percent adjusted for currency) in 2008 versus 2007 led by growth in key infrastructure offerings such as Green Data Center and Converged Communications. ITS infrastructure offerings deliver high-value, standardized, asset-based services that leverage the company's services, hardware and software capabilities, providing clients end-to-end solutions and processes that transform their businesses. ITS signings increased 5 percent (4 percent adjusted for currency) in 2008.

Business Transformation Outsourcing (BTO) revenue increased 11.2 percent (12 percent adjusted for currency) with growth in all geographies, led by Asia Pacific. The Daksh business, which is focused on business process outsourcing, delivered strong growth. BTO signings decreased 18 percent (14 percent adjusted for currency) in 2008 compared to 2007.

Maintenance revenue increased 8.7 percent (5 percent adjusted for currency) with growth in availability services on both IBM and non-IBM IT equipment.

Global Business Services revenue increased 8.8 percent (5 percent adjusted for currency) in 2008, with balanced growth across all three geographies. Revenue performance was led by growth in Application Management Services (12.5 percent) and Core Consulting (6.1 percent). Total signings in GBS increased 2 percent (decreased 1 percent adjusted for currency), led by a 10 percent (6 percent adjusted for currency) growth in short-term signings. Short-term signings growth was driven by offerings that enable clients to reduce cost and conserve capital. In the second half of the year, signings for transformational and compliance offerings also increased. Long-term signings decreased 14 percent (16 percent adjusted for currency) year over year.

Management Discussion	18
ROAD MAP	18
FORWARD-LOOKING AND CAUTIONARY	
STATEMENTS	18
MANAGEMENT DISCUSSION SNAPSHOT	19
DESCRIPTION OF BUSINESS	20
YEAR IN REVIEW	25
PRIOR YEAR IN REVIEW	39
DISCONTINUED OPERATIONS	44
OTHER INFORMATION	44
GLOBAL FINANCING	53
Report Of Management	58
Report Of Independent Registered Public Accounting	
Firm	59
Consolidated Statements	60
Notes	66
	24

 JMS Job Number: 08-30758-3
 Printed: 24-Feb-2009;11:34:05
 (v.214)
 HTML Page: 11

 File: DISK114:[08ZDV3.08ZDV15803]30758-3-KW-03_ZDV15803.CHC
 Created: Feb 24 07:01 2009
 Chksum: 705576
 Folio: 27

 User: CARIASB
 EFW: 2189817
 Client: IBM CORPORATION
 Doc # 6

(\$ IN MILLIONS) For the year ended December 31: GLOBAL SERVICES GROSS PROFIT:	 2008	2007	Yrto-Yr. Change
Global Technology Services:			
Gross profit	\$ 12,802 \$	10,800	18.5%
Gross profit margin	32.6%	29.9%	2.7 pts.
Global Business Services:			·
Gross profit	\$ 5,238 \$	4,240	23.5%
Gross profit margin	26.7%	23.5%	3.2 nts

GTS gross profit increased 18.5 percent compared to 2007, with gross profit margin improving 2.7 points. All lines of business delivered gross margin expansion year over year driven by a combination of a mix to higher value offerings and an improved cost structure. Segment pre-tax profit increased 29.5 percent to \$4,607 million with a pre-tax margin of 11.3 percent, an increase of 1.9 points versus 2007. GTS has delivered six consecutive quarters of double-digit pre-tax profit growth. The margin improvement was driven primarily by a delivery structure that maximizes utilization and flexibility, a mix to higher value offerings, lower retirement-related costs and improved productivity.

GBS gross profit increased 23.5 percent to \$5,238 million in 2008 when compared to 2007, and the gross profit margin improved 3.2 points. Segment pre-tax profit increased 29.9 percent to \$2,681 million with a pre-tax margin of 13.0 percent, an improvement of 2.2 points year over year. This was the third straight year of profit growth greater than 20 percent in GBS and demonstrates the results of a strong operating discipline and the benefits of a globally integrated operating model. The margin expansion was driven by improved utilization, cost and expense management, stable pricing and lower retirement-related costs.

Global Services Signings

The tables below present Global Services signings as reported and adjusted for currency. Signings at actual currency rates provide investors a better view of how these signings will convert to services revenue and provide better comparability to other companies in the industry who report signings using actual rates.

At Actual Currency Rates

TOTAL

(\$ IN MILLIONS) For the year ended December 31:		2008		2007	Yrto-Yr. Change
GLOBAL TECHNOLOGY SERVICES SIGNINGS:					
Long term	\$	24,446	\$	24,576	(0.5)%
Short term		10,247		9,776	4.8
TOTAL	\$	34,693	\$	34,352	<u>1.0</u> %
GLOBAL BUSINESS SERVICES SIGNINGS:					
Long term	\$	5,905	\$	6,847	(13.8)%
Short term		16,584		15,094	9.9
	\$	22,488	\$	21,941	2.5 %
TOTAL		·	_	21,7 .1	
Adjusted for Currency (\$ IN MILLIONS)		<u> </u>	-		Yrto-Yr.
Adjusted for Currency		2008		2007	
Adjusted for Currency (\$ IN MILLIONS) For the year ended December 31:	<u></u> \$	<u> </u>	\$		Yrto-Yr.
Adjusted for Currency (\$ IN MILLIONS) For the year ended December 31: GLOBAL TECHNOLOGY SERVICES SIGNINGS:	\$	2008	\$	2007	Yrto-Yr. Change
Adjusted for Currency (\$ IN MILLIONS) For the year ended December 31: GLOBAL TECHNOLOGY SERVICES SIGNINGS: Long term	\$	2008	\$	2007 21,550	Yrto-Yr. Change
Adjusted for Currency (\$ IN MILLIONS) For the year ended December 31: GLOBAL TECHNOLOGY SERVICES SIGNINGS: Long term Short term	\$ \$	2008 21,220 8,920	\$	2007 21,550 8,604	Yrto-Yr. Change (1.5)% 3.7
Adjusted for Currency (\$ IN MILLIONS) For the year ended December 31: GLOBAL TECHNOLOGY SERVICES SIGNINGS: Long term Short term TOTAL	\$ <u>\$</u>	2008 21,220 8,920	\$ \$ \$	2007 21,550 8,604	Yrto-Yr. Change (1.5)% 3.7

Global Services signings are management's initial estimate of the revenue value of a client's commitment under a Global Services contract. Signings are used by management to assess period performance of Global Services management. There are no third-party standards or requirements governing the calculation of signings. The calculation used by management includes an approximation of currency and involves estimates and judgments to gauge the extent of a client's commitment, including the type and duration of the agreement, and the presence of termination charges or wind-down costs. For example, for long-term contracts that require significant up-front investment by the company, the portions of these contracts that constitute a signing are those periods in which there is a significant economic impact on the client if the commitment is not achieved, usually through a termination charge or the client incurring significant wind-down costs as a result of the termination. For short-term contracts that do not require significant upfront investments, a signing is usually equal to the full contract revenue value. Long-term contracts represent SO and BTO contracts as well as GBS contracts with the U.S. Federal government and its agencies and Application Management Services (AMS) for custom and legacy applications. Short-term contracts represent the remaining GBS offerings of Consulting and Systems Integration, AMS for packaged applications and ITS contracts.

Signings include SO, BTO, ITS and GBS contracts. Contract extensions and increases in scope are treated as signings only to the extent of the incremental new revenue value. Maintenance is not included in signings as maintenance contracts tend to be more steady state, where revenues equal renewals.

Backlog includes SO, BTO, ITS, GBS and Maintenance. Backlog is intended to be a statement of overall work under contract and therefore does include Maintenance. Backlog estimates are subject to change and are affected by several factors, including terminations, changes in the scope of contracts, periodic revalidations, adjustments for revenue not materialized and currency assumptions used to approximate constant currency.

 JMS Job Number: 08-30758-3
 Printed: 24-Feb-2009;11:34:05
 (v.214)
 HTML Page: 12

 File: DISK114:[08ZDV3.08ZDV15803]30758-3-KW-03_ZDV15803.CHC
 Created: Feb 24 07:01 2009
 Chksum: 360388
 Folio: 28

 User: CARIASB
 EFW: 2189817
 Lient: IBM CORPORATION
 Doc # 6

Contract portfolios purchased in an acquisition are treated as positive backlog adjustments provided those contracts meet the company's requirements for initial signings. A new signing will be recognized if a new services agreement is signed incidental or coincidental to an acquisition or divestiture.

SOFTWARE

(\$ IN MILLIONS) For the year ended December 31:	_	2008	2007	Yrto-Yr. Change
SOFTWARE REVENUE:	\$	22,089	\$ 19,982	10.5 %
Middleware	\$	17,305	\$ 15,505	11.6%
Key Branded Middleware		12,383	10,827	14.4
WebSphere Family		·		6.2
Information Management				24.5
Lotus				10.4
Tivoli				2.9
Rational				13.2
Other middleware		4,922	4,678	5.2
Operating systems		2,337	2,319	0.8
Product Lifecycle Management		960	1,051	(8.6)
Other		1,488	1,107	34.4

Software segment revenue of \$22,089 million increased 10.5 percent (8 percent adjusted for currency) in 2008 led by growth in the Key Branded Middleware products and strong contributions from the annuity base and acquisitions. Clients continue to embed the company's software in the fabric of their IT infrastructures.

Key Branded Middleware revenue increased 14.4 percent (12 percent adjusted for currency) and represented 56 percent of total Software segment revenue, an increase of 2 points from 2007. When adjusted for currency, growth in 2008 was led by Information Management, Rational and Lotus. Strategic acquisitions, including Cognos and Telelogic, have extended the segment's middleware capabilities.

WebSphere Family revenue increased 6.2 percent (5 percent adjusted for currency) in 2008 and was led by growth in WebSphere Application Servers and WebSphere Business Integration software. In December 2008, the company completed the acquisition of ILOG, whose products help customers improve business decisions with optimization, visualization and business rules software. The WebSphere products provide the foundation for Web-enabled applications and are a key product set in deploying a client's SOA. Information Management revenue increased 24.5 percent (22 percent adjusted for currency) in 2008 versus the prior year, reflecting contribution from Cognos and strong demand for the distributed relational database products. Cognos' performance management solution helps customers improve decision-making across the enterprise to optimize business performance.

Lotus revenue increased 10.4 percent (8 percent adjusted for currency) in 2008 led by growth in Lotus Notes products as customers continue to invest to improve their workforce efficiency. Lotus software is well established as a tool for providing improved workplace collaboration and productivity.

Tivoli revenue increased 2.9 percent (2 percent adjusted for currency) in 2008 when compared to 2007. Revenue performance was led by growth in Tivoli Security and Storage Management products. Tivoli software provides the advanced capabilities required to run large mission-critical environments. This includes security and storage software which helps customers improve utilization and reduce costs.

Rational revenue increased 13.2 percent (12 percent adjusted for currency) in 2008 driven primarily by Telelogic contributions. Telelogic's suite of system programming tools complements Rational's IT tool set, providing a common framework for software and systems delivery across a client's enterprise.

Revenue from Other middleware products increased 5.2 percent (3 percent adjusted for currency) in 2008 versus the prior year. This software product set includes more mature products which provide a more stable flow of revenue.

Other software segment revenue increased 34.4 percent (31 percent adjusted for currency) versus 2007 reflecting continued growth in software-related services.

(\$ IN MILLIONS)				Yrto-Yr.
For the year ended December 31:	 2008		2007	Change
SOFTWARE GROSS PROFIT:				
Gross profit	\$ 18,859	\$	17,015	10.8%
Gross profit margin	85.4%)	85.2%	0.2 pts.

Software segment gross profit increased 10.8 percent to \$18,859 million in 2008, driven primarily by the strong revenue growth. The large annuity base of this business continues to provide a predictable and growing profit stream. Gross profit margin was 85.4 percent in 2008, an increase of 0.2 points versus 2007. The company has been investing significantly in the software business with good results. The Software segment contributed \$7,075 million of pre-tax profit in 2008, an increase of 17.9 percent versus 2007 while successfully integrating Cognos and Telelogic. Software contributed approximately 40 percent of the company's segment pre-tax profit in 2008. The segment pre-tax profit margin increased 1.7 points to 28.5 percent. The pre-tax income and margin improvements have been driven primarily by revenue growth and increasing operational efficiencies.

Management Discussion	18
ROAD MAP	18
FORWARD-LOOKING AND CAUTIONARY	
STATEMENTS	18
MANAGEMENT DISCUSSION SNAPSHOT	19
DESCRIPTION OF BUSINESS	20
YEAR IN REVIEW	25
PRIOR YEAR IN REVIEW	39
DISCONTINUED OPERATIONS	44
OTHER INFORMATION	44
GLOBAL FINANCING	53
Report Of Management	58
Report Of Independent Registered Public Accounting	
Firm	59
Consolidated Statements	60
Notes	66

 JMS Job Number:
 08-30758-3
 Printed:
 24-Feb-2009;11:34:05
 (v.214)
 HTML Page:
 12.1

 File:
 DISK114:[08ZDV3.08ZDV15803]30758-3-KW-03_ZDV15803.CHC
 Created:
 Feb 24 07:01 2009
 Chksum:
 360388
 Folio:
 28

 User:
 CARIASB
 EFW:
 2189817
 Client:
 IBM CORPORATION
 360388
 Folio:
 28

 JMS Job Number: 08-30758-3
 Printed: 24-Feb-2009;11:34:05
 (v.214)
 HTML Page: 13

 File: DISK114:[08ZDV3.08ZDV15803]30758-3-KW-03_ZDV15803.CHC
 Created: Feb 24 07:01 2009
 Chksum: 152508
 Folio: 29

 User: CARIASB
 EFW: 2189817
 Client: IBM CORPORATION
 Doc # 6

SYSTEMS AND TECHNOLOGY

(\$ IN MILLIONS) For the year ended December 31:	 2008	_	2007	Yrto-Yr. Change
SYSTEMS AND TECHNOLOGY REVENUE:	\$ 19,287	\$	21,317	(9.5)%
System z	 			12.5%
Legacy System i				(66.1)
Converged System p				11.2
System x				(16.9)
System Storage				(3.4)
Retail Store Solutions				(15.0)
Total Systems				(4.9)
Microelectronics OEM				(25.1)
Printing Systems				NM

NM—Not meaningful

Systems and Technology segment revenue decreased 9.5 percent (down 11 percent adjusted for currency) in 2008 versus 2007. In June 2007, the company divested its printing business. Systems and Technology revenue, excluding the divested printing business, decreased 7.8 percent (9 percent adjusted for currency) in 2008 versus 2007. Total Systems revenue decreased 4.9 percent (6 percent adjusted for currency) in 2008 versus 2007.

In the current economic environment, clients are focused on reducing the cost of running their IT infrastructure. Virtualization, which provides the capability to run multiple workloads on a single server, is a key enabler of efficiency. System z is the leading platform for virtualization as it is able to support thousands of images and operate fully utilized. The company's POWER architecture supports hundreds of partitions, often driving utilization rates of over 60 percent. Both of these platforms leverage the entire system, from the company's custom semiconductors through the software stack, to achieve these high levels of efficiency and lower cost of ownership. The distributed computing model, which utilizes many small servers, cannot offer the same level of efficiency and value.

System z revenue increased 12.5 percent (11 percent adjusted for currency) in 2008 versus 2007. System z revenue growth was particularly strong in the Americas (up 19 percent), as well as in the Financial Services and Industrial sectors globally. Clients in emerging markets also leveraged this platform's stability and efficiency during 2008. MIPS (millions of instructions per second) shipments increased 25 percent in 2008 versus 2007, posting double-digit growth in each quarter, reflecting strength in both traditional and specialty workloads. Specialty MIPS increased 68 percent in 2008, as clients exploit the capabilities of System z to bring new Linux and Java applications to this highly efficient and cost effective platform.

Converged System p revenue increased 11.2 percent (11 percent adjusted for currency) in 2008 versus 2007, reflecting solid demand for the energy efficiencies and multi-operating system capabilities of POWER6 technology. Clients are concluding that POWER6 technology is the right solution for a multitude of workloads. The revenue growth was primarily driven by midrange servers which increased 32 percent and high-end servers which increased 3 percent in 2008 versus 2007.

Legacy System i revenue decreased 66.1 percent (67 percent adjusted for currency) in 2008 versus 2007, as the company continues to transition the System i customer base to the converged POWER platform within System p.

System x revenue decreased 16.9 percent (19 percent adjusted for currency) in 2008 versus 2007. System x server revenue declined 15 percent and blades revenue decreased 3 percent, in 2008 versus 2007, respectively. The decline in server revenue reflects a significant slowdown in the x86 market, especially in the second half of 2008, as clients are virtualizing and consolidating workloads onto more efficient platforms such as POWER and mainframe.

System Storage revenue decreased 3.4 percent (5 percent adjusted for currency) in 2008 versus 2007. Total disk revenue was essentially flat in 2008 versus 2007. Enterprise Disk revenue increased 2 percent primarily due to increased demand for the DS8000 product, while midrange disk revenue declined 15 percent. Tape revenue declined 10 percent in 2008 primarily due to reduced demand and clients deciding to purchase additional media to expand the utilization of their existing devices.

Microelectronics OEM revenue decreased 25.1 percent (25 percent adjusted for currency) in 2008 versus 2007. The primary mission of this business is to provide leadership technology for the systems business, as demonstrated during 2008 in the new System z10 mainframe and POWER6 systems.

Retail Stores Solutions revenue decreased 15.0 percent (16 percent adjusted for currency) in 2008 versus 2007, reflecting weakness in the retail sector and a compare to a strong 2007, when a new programmable point-of-sale solution was being delivered to large clients.

(\$ IN MILLIONS) For the year ended December 31:	 2008	2007	Yrto-Yr. Change
SYSTEMS AND TECHNOLOGY GROSS PROFIT:			
Gross profit	\$ 7,341 \$	8,468	(13.3)%
Gross profit margin	38.1%	39.7%	(1.7)pts.

 JMS Job Number: 08-30758-3
 Printed: 24-Feb-2009;11:34:05
 (v.214)
 HTML Page: 14

 File: DISK114:[08ZDV3.08ZDV15803]30758-3-KW-03_ZDV15803.CHC
 Created: Feb 24 07:01 2009
 Chksum: 847313
 Folio: 30

 User: CARIASB
 EFW: 2189817
 Client: IBM CORPORATION
 Doc # 6

Overall, gross margin decreased by 1.7 points versus the prior year. This decrease was primarily driven by margin declines in System z, System x and Microelectronics OEM which impacted the overall margin by 1.6 points, 1.3 points and 1.2 points, respectively. Partially offsetting these margin declines was a revenue mix benefit of 2.7 points due to the increased revenue in System z and Converged System p.

Systems and Technology segment pre-tax margin declined 2.0 points to 7.7 percent in 2008 reflecting the lower revenue and gross profit margin in 2008 versus 2007.

GLOBAL FINANCING

See pages 53 and 54 for an analysis of Global Financing's segment results.

GEOGRAPHIC REVENUE

In addition to the revenue presentation by reportable segment, the company also measures revenue performance on a geographic basis. The following geographic, regional and country-specific revenue performance discussion excludes OEM revenue, which is presented separately.

(\$ IN MILLIONS) For the year ended December 31:	2008	2007	Yrto-Yr. Change
TOTAL REVENUE:	\$ 103,630	\$ 98,786	4.9%
Geographies:	\$ 100,939	\$ 95,320	5.9%
Americas	42,807	41,122	4.1
Europe/Middle East/Africa	37,020	34,699	6.7
Asia Pacific	21,111	19,501	8.3
OEM	\$ 2,691	\$ 3,465	(22.4)%

Geographic revenue increased 5.9 percent (3 percent adjusted for currency) to \$100,939 million in 2008 when compared to 2007. Revenue increased in all geographies in 2008, and adjusted for currency, revenue growth was strongest in the Americas followed by Europe and Asia Pacific. Revenue from the company's growth markets organization increased 9.8 percent (10 percent adjusted for currency) while growth in the more established major markets was 5.1 percent (2 percent adjusted for currency).

Americas revenue increased 4.1 percent (4 percent adjusted for currency) in 2008. Revenue increased in all regions with the U.S. up 2.9 percent, Canada 5.6 percent (6 percent adjusted for currency) and Latin America 13.9 percent (11 percent adjusted for currency).

Europe/Middle East/Africa (EMEA) revenue increased 6.7 percent (3 percent adjusted for currency) in 2008 when compared to 2007. The majority of major market countries performed well led by Spain which grew 12.0 percent (5 percent adjusted for currency), Germany increased 10.8 percent (4 percent adjusted for currency) and France increased 9.0 percent (2 percent adjusted for currency). Italy increased 5.8 percent (decreased 1 percent adjusted for currency) while the U.K. decreased 4.9 percent (increased 4 percent adjusted for currency).

Asia Pacific revenue increased 8.3 percent (2 percent adjusted for currency) year over year. Revenue increased in the India, South Korea, ASEAN, Australia/New Zealand and China regions with combined growth of 8.1 percent (9 percent adjusted for currency). Japan revenue, which represented 49 percent of the Asia Pacific revenue base, increased 8.5 percent as reported, but decreased 5 percent adjusted for currency in 2008 when compared to 2007.

Across the geographies, aggregate revenue from the countries comprising the company's growth markets organization increased 9.8 percent (10 percent adjusted for currency) in 2008 and represented approximately 18 percent of the company's total geographic revenue. The company has continued to invest to capture new infrastructure spending in the growth markets. Adjusted for currency, growth in these markets was 8 points higher than in the major markets. The BRIC countries, a subset of the growth markets, together grew 17.6 percent (15 percent adjusted for currency), with growth in India of 25.8 percent (33 percent adjusted for currency), Brazil 18.3 percent (13 percent adjusted for currency), China 14.7 percent (8 percent adjusted for currency) and Russia 11.0 percent (11 percent adjusted for currency).

OEM revenue decreased 22.4 percent (23 percent adjusted for currency) in 2008 when compared to 2007, driven by reduced demand in the Microelectronics OEM business.

TOTAL EXPENSE AND OTHER INCOME

(\$ IN MILLIONS)					Yrto-Yr.
For the year ended December 31:		 2008		2007	Change
Total expense and other income	_	\$ 28,945	\$	27,240	6.3%
Expense to Revenue		27.9%	6	27.6%	$0.4\mathrm{pts}$.

The key drivers year to year in total expense and other income were approximately:

- Operational expense, -1 point
- Acquisitions, +5 points
- Currency, +2 points

In 2008, the company continued to focus on productivity improvements in its more established markets and increased its investments in the growth markets. Within selling, general and administrative expense (SG&A), total sales and marketing expense increased 4 percent year to year (2 percent adjusted for currency). Sales and marketing expense in the growth markets increased 13 percent (13 percent

Management Discussion	18
ROAD MAP	18
FORWARD-LOOKING AND CAUTIONARY	
STATEMENTS	18
MANAGEMENT DISCUSSION SNAPSHOT	19
DESCRIPTION OF BUSINESS	20
YEAR IN REVIEW	25
PRIOR YEAR IN REVIEW	39
DISCONTINUED OPERATIONS	44

adjusted for currency), as compared to major markets where sales and marketing expense increased 3 percent (1 percent adjusted for currency) year to year. On a consolidated basis, general and administrative expenses, which are indirect expenses incurred in the business, increased 2 percent (flat at constant currency) year to year.

Selling, General and Administrative

(\$ IN MILLIONS)			Yrto-Yr.
For the year ended December 31:	2008	2007	Change
Selling, general and administrative — base	\$ 20,006	5 \$ 19,0	078 4.9%
Advertising and promotional expense	1,259	1,2	242 1.4
Workforce reductions — ongoing	706	5 3	318 121.8
Amortization expense — acquired intangibles	306	5 2	234 30.5
Retirement-related expense	319	ϵ	607 (47.3)
Stock-based compensation	484	, ∠	180 0.8
Bad debt expense	306	i 1	100 205.1
TOTAL	\$ 23,386	\$ 22,0	060 6.0%

Total SG&A expense increased 6.0 percent (4 percent adjusted for currency) in 2008 versus 2007. The increase in SG&A was primarily due to acquisition related spending, predominantly for Cognos and Telelogic, which accounted for 5 points of the increase, while the effects of currency accounted for 2 points. Workforce reductions—ongoing expense increased \$387 million primarily due to charges recorded in the fourth quarter reflecting workforce actions in Japan (\$120 million) and other ongoing skills rebalancing that is a regular element of the company's business model. In addition, bad debt expense increased \$206 million primarily driven by additional specific accounts receivable reserves reflecting the current economic environment in many industries. The company's accounts receivable provision coverage at year end is 2.0 percent, an increase of 50 basis points from year-end 2007. These increases were partially offset by lower retirement-related expense of \$287 million.

Other (Income) and Expense

(\$ IN MILLIONS) For the year ended December 31:		008	2	2007	Yrto-Yr. Change
Foreign currency transaction losses*	 -\$	330	\$	45	NM
(Gains)/losses on derivative instruments*		(27)		194	(114.1)%
Interest income		(343)		(565)	(39.3)
Net gains from securities and investment assets		(52)		(68)	(22.6)
Net realized gains from certain real estate activities		(26)		(18)	45.0
Other		(179)		(214)	(16.5)
TOTAL	\$	(298)	\$	(626)	(52.4)%

^{*} Reclassified to conform with 2008 presentation. NM—Not meaningful

Other (income) and expense was income of \$298 million and \$626 million in 2008 and 2007, respectively. The decrease in income was primarily driven by higher foreign currency transaction losses (\$285 million) and lower interest income reflecting lower cash balances and the current interest rate environment (\$222 million). These decreases were partially offset by a gain on derivative instruments which primarily hedge foreign currency risks (\$221 million). Included within the foreign currency hedging activity, the company hedges its major cross-border cash flows to mitigate the effect of currency volatility in its global cash planning, which also reduces volatility in the year-over-year results. The impact of these hedging programs is primarily reflected in other (income) and expense, as well as cost of goods sold. The impact of losses from these cash flow hedges reflected in other (income) and expense was \$186 million, a decrease of \$24 million year to year.

Research, Development and Engineering

(\$ IN MILLIONS)			Yrto-Yr.
For the year ended December 31:	 2008	2007	Change
Research, development and engineering			
TOTAL	\$ 6,337	\$ 6,153	<u>3.0</u> %

The increase in research, development and engineering (RD&E) expense was primarily driven by acquisitions and investments to maintain technology leadership across the company's offerings. Software spending increased \$262 million, partially offset by lower spending in Systems and Technology (\$54 million) and other unit spending (\$74 million), while stock-based compensation expense decreased \$9 million versus 2007.

Intellectual Property and Custom Development Income

(\$ IN MILLIONS)				Yrto-Yr.
For the year ended December 31:	 2008		2007	Change
Sales and other transfers of intellectual property	\$ 138	\$	138	(00.0)%
Licensing/royalty-based fees	514		368	39.7
Custom development income	501		452	10.9
TOTAL	\$ 1,153	\$	958	20.4 %

The timing and amount of sales and other transfers of IP may vary significantly from period to period depending upon timing of divestitures, industry consolidation, economic conditions and the timing of new patents and know-how development. While IP income increased 20.4 percent in 2008, there were no significant individual IP transactions in 2008 or 2007. The improvement year to year was primarily driven by the Systems and Technology business.

 JMS Job Number: 08-30758-3
 Printed: 24-Feb-2009;11:34:05
 (v.214)
 HTML Page: 16

 File: DISK114:[08ZDV3.08ZDV15803]30758-3-KW-05_ZDV15803.CHC
 Created: Feb 21 07:07 2009
 Chksum: 768456
 Folio: 32

 User: CARIASB
 EFW: 2189817
 Client: IBM CORPORATION
 Doc # 6

Interest Expense

(\$ IN MILLIONS) For the year ended December 31:	2	2008	2007	Yrto-Yr. Change
Interest expense				
TOTAL	\$	673	\$ 611	10.3%

The increase in interest expense was primarily due to the increase in debt in 2007 associated with the financing of the accelerated share repurchase agreements, partially offset by lower interest rates in 2008. See note N, "Stockholders' Equity," on pages 95 and 96 for additional information regarding the accelerated share repurchase. Interest expense is presented in cost of financing in the Consolidated Statement of Earnings if the related external borrowings are to support the Global Financing external business. See page 56 for additional information regarding Global Financing debt and interest expense. Overall interest expense for 2008 was \$1,477 million, an increase of \$46 million versus 2007.

STOCK-BASED COMPENSATION

Total pre-tax stock-based compensation cost of \$659 million decreased \$54 million compared to 2007. The decrease was principally the result of a reduction in the level of stock option grants (\$203 million), offset by an increase related to restricted and performance-based share units (\$149 million). The year-to-year change was reflected in the following categories: reductions in cost (\$50 million) and RD&E expense (\$9 million), and increases in SG&A expense (\$4 million) and other (income) and expense (\$1 million).

See note T, "Stock-Based Compensation," on pages 103 to 106 for additional information on the company's stock-based incentive awards.

RETIREMENT-RELATED BENEFITS

The following table provides the total pre-tax cost for all retirement-related plans. These amounts are included in the Consolidated Statement of Earnings within the caption (e.g., cost, SG&A, RD&E) relating to the job function of the plan participants.

(\$ IN MILLIONS)			Yrto-Yr.
For the year ended December 31:	2008	 2007	Change
Defined benefit and contribution pension plans cost	\$ 1,053	\$ 2,198	(52.1)%
Nonpension postretirement plans costs	363	399	(9.0)
TOTAL	\$ 1,416	\$ 2,597	(45.5)%

Overall, retirement-related plan costs decreased \$1,181 million versus 2007 primarily as a result of pension plan redesign efforts and a lower level of recognized actuarial losses.

Effective January 1, 2008, benefit accruals ceased in the IBM Personal Pension Plan, a U.S. defined benefit plan. This decrease was partially offset by an increase in defined contribution plans, primarily in the U.S. See note U, "Retirement-Related Benefits," on pages 106 to 116 for additional information on these plan changes and all the factors driving the year-to-year change in total cost.

Retirement-related plan costs decreased approximately \$771 million in cost, \$287 million in SG&A expense, \$117 million in RD&E expense and \$5 million in other (income) and expense year to year.

ACQUIRED INTANGIBLE ASSET AMORTIZATION

The company has been investing in targeted acquisitions to increase its capabilities in higher value businesses. The following table presents the total acquired intangible asset amortization included in the Consolidated Statement of Earnings. See note J, "Intangible Assets Including Goodwill," on pages 87 and 88 for additional information.

(\$ IN MILLIONS)					Yrto-Yr.
For the year ended December 31:	2008		2007*		Change
Cost:					
Software (Sales)	\$	173	\$	91	89.2%
Global Technology Services (Services)		32		41	(21.0)
Global Business Services (Services)		0		1	(67.0)
Systems and Technology (Sales)		8		0	NM
Selling, general and administrative expense		306		234	30.5
TOTAL	\$	520	\$	367	41.5%
			_		

^{*} Reclassified to conform with 2008 presentation disclosing the two services segments separately. NM—Not meaningful

INCOME TAXES

The effective tax rate for 2008 was 26.2 percent, compared with 28.1 percent in 2007. The 1.9 point decrease was primarily driven by the 2008 net increase in the utilization of foreign and state tax credits (2.9 points), the benefit associated with the second quarter 2008 agreement reached with the U.S. Internal Revenue Service (IRS) regarding claims for certain tax incentives (1.7 points) and the benefit related to certain issues associated with newly published U.S. tax regulations (1.2 points). These benefits were partially offset by several

Management Discussion	18
ROAD MAP	18
FORWARD-LOOKING AND CAUTIONARY	
STATEMENTS	18
MANAGEMENT DISCUSSION SNAPSHOT	19
DESCRIPTION OF BUSINESS	20
YEAR IN REVIEW	25
PRIOR YEAR IN REVIEW	39
DISCONTINUED OPERATIONS	44
OTHER INFORMATION	44
GLOBAL FINANCING	53
Report Of Management	58

 JMS Job Number: 08-30758-3
 Printed: 24-Feb-2009;11:34:05
 (v.214)
 HTML Page: 17

 File: DISK114:[08ZDV3.08ZDV15803]30758-3-KW-05_ZDV15803.CHC
 Created: Feb 21 07:07 2009
 Chksum: 754681
 Folio: 33

 User: CARIASB
 EFW: 2189817
 Client: IBM CORPORATION
 Doc # 6

items including the net impact related to the completion of the U.S. federal income tax examination for the years 2004 and 2005 including the associated income tax reserve redeterminations (0.5 points), the second quarter 2008 tax cost associated with the intercompany transfer of certain intellectual property (2.8 points) and lower capital loss utilization in 2008 (0.7 points). The remaining items were individually insignificant.

EARNINGS PER SHARE

Basic earnings per share is computed on the basis of the weighted-average number of shares of common stock outstanding during the period. Diluted earnings per share is computed on the basis of the weighted-average number of shares of common stock plus the effect of dilutive potential common shares outstanding during the period using the treasury stock method. Dilutive potential common shares include outstanding stock options, share awards, convertible notes and shares which may be required to settle accelerated share repurchase (ASR) agreements.

For the year ended December 31:	 2008		2007	Yrto-Yr. Change
Earnings per share of common stock:				
Assuming dilution:				
Continuing operations	\$ 8.93	\$	7.18	24.4%
Discontinued operations	_		(0.00)	NM
Total	\$ 8.93	\$	7.18	24.4%
Basic:	 ,			
Continuing operations	\$ 9.07	\$	7.32	23.9%
Discontinued operations	_		(0.00)	NM
Total	\$ 9.07	\$	7.32	23.9%
Weighted-average shares outstanding (in millions):				
Assuming dilution	1,381.8		1,450.6	(4.7)%
Basic	1,359.8		1,423.0	(4.4)%

NM—Not meaningful

Actual shares outstanding at December 31, 2008 and December 31, 2007 were 1,339.1 million and 1,385.2 million, respectively. The average number of common shares outstanding assuming dilution was 68.8 million shares lower in 2008 versus 2007. The decrease was primarily the result of the company's common stock repurchase program. See note N, "Stockholders' Equity Activity," on pages 95 and 96 for additional information regarding common stock activities. Also see note R, "Earnings Per Share of Common Stock," on page 102.

Financial Position

DYNAMICS

At December 31, 2008, the company's balance sheet and liquidity position remain strong. Cash on hand at year-end was \$12,741 million. Total debt of \$33,926 million decreased \$1,349 million from prior year-end levels. The commercial paper balance at December 31 was \$468 million, down \$5,363 million from December 31, 2007. In 2008, the company generated \$18,812 million in cash from operations, an increase of \$2,718 million compared to 2007. The company has consistently generated strong cash flow from operations and continues to have access to additional sources of liquidity through the capital markets and its \$10 billion global credit facility.

Consistent with retirement and postretirement plan accounting standards, the company remeasures the funded status of its plans at December 31. The funded status is measured as the difference between the fair value of the plan assets and the benefit obligation and is recognized in the Consolidated Statement of Financial Position. At December 31, 2008, primarily as a result of the returns on plan assets, coupled with changes in certain plan assumptions and plan contributions, the overall net funded position decreased \$21,793 million from December 31, 2007 to a net under-funded position of \$18,485 million. This change is primarily reflected in prepaid pension assets and retirement and nonpension postretirement benefit obligations which decreased \$15,816 million and increased \$5,871 million respectively from year-end 2007 levels. Due to the extreme volatility in the equity markets in 2008, the return on IBM Personal Pension Plan assets declined 15 percent, compared to a 14 percent increase in 2007. The company's asset return in the non-U.S. plans declined approximately 21 percent. Within the company's defined benefit plans, the net funded status declined in 2008 due to the volatility in the financial markets. At December 31, 2008 the company's qualified defined benefit plans worldwide were 93 percent funded, with the U.S. qualified Personal Pension Plan 97 percent funded.

In addition, stockholders' equity decreased \$15,004 million, net of tax, primarily as a result of changes from pension remeasurements and current year activity within accumulated gains and (losses) not affecting retained earnings. This is a non-cash impact to equity and does not affect the company's access to capital markets or its ability to meet its obligations.

The assets and debt associated with the Global Financing business are a significant part of the company's financial position. The financial position amounts appearing on pages 34 to 36 are the consolidated amounts including Global Financing. The amounts appearing in the separate Global Financing section on pages 53 through 57 are supplementary data presented to facilitate an understanding of the Global Financing business.

 JMS Job Number: 08-30758-3
 Printed: 24-Feb-2009;11:34:05
 (v.214)
 HTML Page: 18

 File: DISK114:[08ZDV3.08ZDV15803]30758-3-KW-05_ZDV15803.CHC
 Created: Feb 21 07:07 2009
 Chksum: 741982
 Folio: 34

 User: CARIASB
 EFW: 2189817
 Client: IBM CORPORATION
 Doc # 6

WORKING CAPITAL

(\$ IN MILLIONS) At December 31:	2008	2007
Current assets	\$ 49,004	\$ 53,177
Current liabilities	42,435	44,310
WORKING CAPITAL	\$ 6,568	\$ 8,867
Current ratio	1.15	 1.20

Working capital decreased \$2,299 million compared to the prior year primarily as a result of a net decrease in current assets. The key drivers are described below:

Current assets decreased \$4,174 million due to:

- A decrease of \$3,239 million in cash and cash equivalents and marketable securities (see Cash Flow analysis below and on page 35);
- A decrease of \$1,235 million in short-term receivables driven by currency impacts of \$1,202 million;

Partially offset by:

- An increase of \$409 million in prepaid expenses and other current assets primarily resulting from:
 - an increase of \$353 million in prepaid taxes;
 - an increase of \$238 million in derivative assets primarily due to changes in foreign currency rates for certain economic hedges; and
 - approximately \$189 million negative currency impact.

Current liabilities decreased \$1,875 million as a result of:

- A decrease of \$1,041 million (including \$260 million of negative impact due to currency) in accounts payable primarily due to lower purchasing volumes;
- A decrease of \$999 million in short-term debt primarily driven by the reduction in commercial paper balances; and
- A decrease of \$930 million (including \$222 million negative currency impact) in taxes payable;

Partially offset by:

- An increase of \$679 million in other accrued liabilities primarily due to:
 - an increase of \$502 million in derivative liabilities as a result of changes in foreign currency rates;
 - an increase of \$329 million in workforce reduction accruals; and
 - approximately \$172 million negative currency impact.
- An increase of \$436 million (net of a \$288 million negative currency impact) in deferred income mainly driven by Software (\$285 million) and Global Services (\$139 million).

CASH FLOW

The company's cash flow from operating, investing and financing activities, as reflected in the Consolidated Statement of Cash Flows on page 62, is summarized in the following table. These amounts include the cash flows associated with the Global Financing business.

(\$ IN MILLIONS)

For the year ended December 31:	 2008	2007
Net cash provided by/(used in) continuing operations:		
Operating activities	\$ 18,812	\$ 16,094
Investing activities	(9,285)	(4,675)
Financing activities	(11,834)	(4,740)
Effect of exchange rate changes on cash and cash equivalents	58	294
Net cash used in discontinued operations—operating activities	_	(5)
NET CHANGE IN CASH AND CASH EQUIVALENTS	\$ (2,250)	\$ 6,969

Net cash from operating activities for 2008 increased \$2,718 million as compared to 2007 driven by the following key factors:

- An increase in net income of \$1.916 million:
- Decreases in accounts receivable drove an increase in cash of \$1,682 million, driven by Global Financing receivables (\$1,280 million) and non-Global Financing receivables (\$402 million) primarily resulting from reduced fourth-quarter 2008 revenue and improved collections; and
- A decrease year to year in retirement-related plan funding of \$426 million.

Partially offset by:

- Accounts payable drove a use of cash of \$718 million; and
- A decrease in cash of \$284 million driven by growth in inventory.

Net cash used in investing activities increased \$4,611 million on a year-to-year basis driven by:

• An increase of \$5,304 million utilized for acquisitions (see note C, "Acquisitions/Divestitures," on pages 78 through 83 for additional information); and

 JMS Job Number:
 08-30758-3
 Printed:
 24-Feb-2009;11:34:05
 (v.214)
 HTML Page:
 18.1

 File:
 DISK114:[08ZDV3.08ZDV15803]30758-3-KW-05_ZDV15803.CHC
 Created:
 Feb 21 07:07 2009
 Chksum:
 741982
 Folio:
 34

 User:
 CARIASB
 EFW:
 2189817
 Client:
 IBM CORPORATION
 Joc # 6

• A decrease of \$239 million received from divestitures;

Management Discussion	18
ROAD MAP	18
FORWARD-LOOKING AND CAUTIONARY	
STATEMENTS	18
MANAGEMENT DISCUSSION SNAPSHOT	19
DESCRIPTION OF BUSINESS	20
YEAR IN REVIEW	25
PRIOR YEAR IN REVIEW	39
DISCONTINUED OPERATIONS	44
OTHER INFORMATION	44
GLOBAL FINANCING	53
Report Of Management	58
Report Of Independent Registered Public	
Accounting Firm	59
Consolidated Statements	60
Notes	66
	34

 JMS Job Number: 08-30758-3
 Printed: 24-Feb-2009;11:34:05
 (v.214)
 HTML Page: 19

 File: DISK114:[08ZDV3.08ZDV15803]30758-3-KW-07_ZDV15803.CHC
 Created: Feb 24 07:29 2009
 Chksum: 123500
 Folio: 35

 User: CARIASB
 EFW: 2189817
 Client: IBM CORPORATION
 Doc # 6

Partially offset by:

- The net impact of the purchases and sales of marketable securities and other investments resulted in an increase in cash of \$642 million; and
- A decrease in net capital spending of \$431 million resulting from:
 - a decrease of \$272 million primarily driven by lower spending by Global Technology Services and Systems and Technology; and
 - a decrease of \$159 million in capitalized software development expenditures.

Net cash used in financing activities increased \$7,095 million compared to 2007 as a result of:

- An increase of \$14,556 million in cash used to retire debt, net of cash proceeds, primarily driven by higher proceeds in 2007 due to the issuance of debt for the ASR and a decline in commercial paper in 2008;
- Higher dividend payments of \$438 million; and
- A decrease of \$350 million in cash received due to lower other common stock transactions primarily due to stock option exercises;

Partially offset by:

Lower common stock repurchases of \$8,249 million.

Within total debt, on a net basis, the company utilized \$2,444 million in net cash to retire debt versus \$12,112 million in net cash proceeds in 2007. The net cash used to retire debt in 2008 was comprised of: \$10,248 million in cash payments to settle debt and net payments of \$6,025 million in short-term borrowings, partially offset by \$13,829 million of new debt issuances. See note K, "Borrowings," on pages 88 to 90 for a listing of the company's debt securities.

NONCURRENT ASSETS AND LIABILITIES

(\$ IN MILLIONS)		
At December 31:	2008	2007
Noncurrent assets	\$ 60,520	\$ 67,254
Long-term debt	\$ 22,689	\$ 23,039
Noncurrent liabilities (excluding debt)	\$ 30,934	\$ 24,612

The decrease in noncurrent assets of \$6,733 million compared to the prior year-end balance was primarily driven by:

- A decrease of \$15,816 million in prepaid pension assets primarily resulting from pension remeasurements;
- A decrease of \$777 million in plant, rental machines and other property mainly due to currency impact (\$576 million) and lower capital spending primarily in Global Technology Services; and
- A decrease of \$420 million in long-term financing receivables mainly due to currency impact;

Partially offset by:

- An increase in deferred tax assets of \$5,757 million primarily due to pension remeasurements; and
- An increase in goodwill of \$3,941 million (net of a \$1,529 million negative currency impact) and an increase of \$771 million (net of a \$160 million negative currency impact) in intangible assets-net primarily driven by the Cognos and Telelogic acquisitions.

Long-term debt decreased \$350 million primarily due to reclasses to short-term debt as certain instruments approached maturity; offset by new debt issuances.

Other noncurrent liabilities, excluding debt, increased \$6,322 million primarily driven by:

- An increase of \$5,871 million in retirement and nonpension postretirement benefit obligations primarily driven by pension remeasurement; and
- An increase in noncurrent tax reserves of \$1,450 million related to unrecognized tax benefits;

Partially offset by:

- A decrease of \$794 million in noncurrent deferred tax liabilities primarily due to pension remeasurement; and
- A decrease of \$154 million in restructuring liabilities mainly driven by the reclass to current liabilities.

DEBT

The company's funding requirements are continually monitored and strategies are executed to manage the overall asset and liability profile.

(\$ IN MILLIONS)			
At December 31:		2008	2007
Total company debt		33,926	\$ 35,274
Total Global Financing segment debt:	\$	24,360	\$ 24,532
Debt to support external clients		20,892	21,072
Debt to support internal clients		3,468	3,460

 JMS Job Number: 08-30758-3
 Printed: 24-Feb-2009;11:34:05
 (v.214)
 HTML Page: 20

 File: DISK114:[08ZDV3.08ZDV15803]30758-3-KW-07_ZDV15803.CHC
 Created: Feb 24 07:29 2009
 Chksum: 531841
 Folio: 36

 User: CARIASB
 EFW: 2189817
 Client: IBM CORPORATION
 Doc # 6

The Global Financing business provides funding predominantly for the company's external client assets as well as for assets under contract by other IBM units. These assets, primarily for Global Services, generate long-term, stable revenue streams similar to the Global Financing asset portfolio. Based on their nature, these Global Services assets are leveraged with the balance of the Global Financing asset base. The debt analysis on page 35 is further detailed in the Global Financing section on page 57.

Total debt decreased \$1,177 million in 2008 versus 2007, primarily due to reductions in commercial paper. The debt-to-capital ratio at December 31, 2008 was 49.0 percent, an increase of 19.0 points from December 31, 2007, primarily due to the reduction in equity driven by the pension remeasurements.

EQUITY

(\$ IN MILLIONS) At December 31:	2008	2	007
Stockholders' equity			
TOTAL	\$ 13,465	\$	28,470

The company's consolidated stockholders' equity decreased \$15,004 million in 2008 as a result of several key factors:

- A decrease of \$18,431 million in accumulated gains and (losses) not affecting retained earnings resulted from non-cash equity impacts, primarily from pension remeasurement and other retirement-related activities (\$14,856 million), and a decrease in foreign currency translation adjustments (\$3,552 million); and
- A decrease related to net stock transactions of \$6,286 million, driven by common stock repurchases;

Partially offset by:

• An increase of \$9,713 million in retained earnings primarily driven by net income of \$12,334 million, partially offset by dividends (\$2,585 million).

CONSOLIDATED FOURTH-QUARTER RESULTS

(\$ AND SHARES IN MILLIONS EXCEPT PER SHARE AMOUNTS) For the fourth quarter:		2008	2007	Yrto-Yr. Percent/ Margin Change
Revenue	\$	27,006	8 28,866	(6.4)%*
Gross profit margin		47.9%	44.9%	3.0 pts.
Total expense and other income	\$	7,127	7,481	(4.7)%
Total expense and other income-to-revenue ratio		26.4%	25.9%	0.5 pts.
Income from continuing operations before income taxes	\$	5,808	5,489	5.8%
Provision for income taxes		1,382	1,537	(10.1)%
Income from continuing operations		4,427	3,951	12.0%
Income from discontinued operations		´ —	1	NM
Net income	\$	4,427	3,952	12.0%
Net income margin		16.4%	13.7%	2.7 pts.
Earnings per share of common stock:				•
Assuming dilution:				
Continuing operations	\$	3.28	3 2.80	17.1%
Discontinued operations		_	0.00	NM
Total	\$	3.28	3 2.80	17.1%
Weighted-average shares outstanding:	·			
Assuming dilution		1,347.9	1,412.9	(4.6)%

^{* (1.0)} percent adjusted for currency.

Continuing Operations

In the fourth quarter, in an increasingly challenging economic environment, the company delivered solid financial results. Total revenue decreased 6.4 percent as reported, 1.0 percent adjusted for currency, versus the fourth quarter of 2007. Gross margin improved 3.0 points driven by margin expansion in Global Services and Software. This improvement in gross margin coupled with focused expense management drove an improvement year to year in pre-tax income of 5.8 percent. A lower tax rate versus the prior year, primarily driven by the utilization of tax credits, resulted in a 12.0 percent increase in net income. Diluted earning per share of \$3.28 increased 17.1 percent year to year.

Management Discussion	18
ROAD MAP	18
FORWARD-LOOKING AND CAUTIONARY	
STATEMENTS	18
MANAGEMENT DISCUSSION SNAPSHOT	19
DESCRIPTION OF BUSINESS	20
YEAR IN REVIEW	25
PRIOR YEAR IN REVIEW	39
DISCONTINUED OPERATIONS	44
OTHER INFORMATION	44
GLOBAL FINANCING	53
Report Of Management	58
Report Of Independent Registered Public	
Accounting Firm	59
Consolidated Statements	60
Notes	66

NM – Not meaningful

 JMS Job Number: 08-30758-3
 Printed: 24-Feb-2009;11:34:05
 (v.214)
 HTML Page: 21

 File: DISK114:[08ZDV3.08ZDV15803]30758-3-KW-07_ZDV15803.CHC
 Created: Feb 24 07:29 2009
 Chksum: 565549
 Folio: 37

 User: CARIASB
 EFW: 2189817
 EFW: Disk 10 CRPORATION
 Doc # 6

Fourth quarter revenue performance was impacted by currency and the changing economic environment, but the modest decline of 1.0 percent adjusted for currency reflects the company's broad business capabilities and contribution from the annuity content of the business model. Adjusted for currency, revenue performance was led by growth in the Software and Global Services segments offset by a decline in Systems and Technology.

The Global Services segments combined had \$14,333 million of revenue in the fourth quarter, a decrease of 4.0 percent (increase of 2 percent adjusted for currency) and delivered pre-tax profit of \$2,177 million, an increase of 32.1 percent year to year. The services business performed exceptionally well in the current economic environment through disciplined execution on resource optimization and improved operating efficiencies, while at the same time delivering services with a high level of quality and customer satisfaction. Total signings for Global Services in the fourth quarter were \$17,207 million, a decrease of 5 percent (increase of 2 percent adjusted for currency) versus the fourth quarter of 2007. Signings in the quarter included 24 deals larger than \$100 million. Long-term signings of \$9,900 million decreased 3 percent (increased 3 percent adjusted for currency) with a 20 percent growth in Strategic Outsourcing signings. Short-term signings decreased 7 percent (1 percent adjusted for currency) to \$7,307 million, compared to a very strong fourth quarter of 2007.

GTS revenue of \$9,623 million decreased 3.7 percent (increased 3 percent adjusted for currency) versus the fourth quarter of 2007. GTS signings of \$11,045 million decreased 2 percent (increased 4 percent adjusted for currency) with long-term signings increasing 4 percent (9 percent adjusted for currency) to \$8,221 million, offset by a 15 percent decrease (7 percent adjusted for currency) in short-term signings. SO revenue decreased 3.2 percent (increased 3 percent adjusted for currency). SO signings increased 20 percent (23 percent adjusted for currency) led by strong signings in the U.S. and Europe as clients turn to outsourcing's value proposition as an effective way to attain their financial objectives in this economic climate. ITS revenue increased 0.2 percent (6 percent adjusted for currency). ITS signings decreased 15 percent (7 percent adjusted for currency), although signings in the key infrastructure offerings continued to be good. BTO revenue decreased 19.0 percent (11 percent adjusted for currency) and signings decreased 53 percent (44 percent adjusted for currency). GTS gross profit increased 11.8 percent in the quarter and the gross margin improved 4.8 points with margin expansion in all lines of business. The GTS segment fourth-quarter pre-tax profit was up 35.5 percent and the margin improved 4.1 points to 14.4 percent from fourth-quarter 2007. This was the sixth consecutive quarter of double-digit pre-tax profit growth in GTS. The margin improvement was driven primarily by a delivery structure that maximizes utilization and flexibility, a mix to higher value offerings, lower total managed labor costs and a global skills mix that efficiently moves resources to opportunities.

GBS revenue of \$4,709 million decreased 4.5 percent (flat adjusted for currency) compared to fourth-quarter 2007. In the current economy, offerings that deliver cost savings continued to drive the majority of business, although demand for transformational and compliance offerings also increased. GBS signings of \$6,162 million, decreased 9 percent (3 percent adjusted for currency), driven by a 25 percent decline (16 percent adjusted for currency) in long-term signings. Short-term signings of \$4,483 million decreased 1 percent (increased 4 percent adjusted for currency) in the quarter. Cost savings offerings accounted for the majority of the new signings. GBS gross profit increased 18.5 percent in the quarter with the gross margin improving 5.6 points. The GBS segment pre-tax profit increased 26.0 percent in the quarter and the margin expanded 3.6 points to 14.9 percent. The margin performance reflects a strong operating discipline and the benefits of a globally integrated operating model. Despite slower revenue growth, utilization improved year to year resulting from resource optimization throughout the globally integrated capacity model as well as effective balancing of domestic, global and subcontracted resources. GBS also benefited from continued deal selectivity, stable pricing, lower managed labor costs and ongoing operational efficiencies.

Software segment revenue of \$6,420 million, increased 2.6 percent (9 percent adjusted for currency), driven by solid sales execution and growth in mission critical production software. Customers continue to utilize infrastructure software in their production environments to optimize their data centers. Many large customers signed multi-year deals in the fourth quarter demonstrating continued commitment to the company's technology. Revenue growth was led by Americas with an increase of 13 percent, adjusted for currency. Revenue from Key Branded Middleware increased 6.2 percent (13 percent adjusted for currency) and represented 61 percent of total software revenue. Revenue from the WebSphere Family of products declined 0.9 percent (increased 5 percent adjusted for currency) in the quarter. Information Management revenue increased 17.9 percent (25 percent adjusted for currency) driven by contribution from Cognos as well as organic growth. Revenue from Distributed Relational Database products increased over 30 percent, adjusted for currency. Lotus revenue decreased 0.5 percent (increased 6 percent adjusted for currency) capitalizing on the strong performance of collaboration software. Tivoli software revenue decreased 3.8 percent (increased 4 percent adjusted for currency). Rational revenue decreased 1.3 percent (increased 5 percent adjusted for currency) compared to a strong fourth-quarter 2007 with revenue performance led by Telelogic.

Software gross profit increased 3.3 percent with margin improvement of 0.6 points. The Software segment delivered pre-tax profit of \$2,789 million, an increase of 14.6 percent. The pre-tax margin of 39.1 percent increased 4.2 points compared to fourth-quarter 2007. The large annuity base in the software business continues to provide a predictable and growing stream of profit and cash.

JMS Job Number: 08-30758-3 Printed: 24-Feb-2009;11:34:05 HTML Page: 22 File: DISK114:[08ZDV3.08ZDV15803]30758-3-KW-07_ZDV15803.CHC Created: Feb 24 07:29 2009 Chksum: 273316 Folio: 38 Client: IBM CORPORATION

Systems and Technology segment revenue was \$5,425 million, a decrease of 20.2 percent (16 percent adjusted for currency), reflecting growth in high-end servers offset by a decline in x86 and storage products. System z revenue decreased 5.9 percent (increased 1 percent adjusted for currency). Adjusted for currency, revenue performance was led by double-digit growth in the Americas and strong growth in the Financial Services and Industrial sectors globally. System z continues to perform well due to its ability to consolidate multiple workloads onto a single, virtualized platform. System z MIPS shipments increased 12 percent year to year. This was the fourth consecutive quarter of double-digit MIPS growth. Converged System p revenue grew 8.0 percent (14 percent adjusted for currency), driven by strong growth in both high-end and midrange servers. This was the tenth consecutive quarter of revenue growth for Converged System p. System x revenue decreased 33.0 percent (29 percent adjusted for currency) reflecting a significant slowdown in the industry-standard x86 market as customers are virtualizing and consolidating workloads onto more efficient platforms such as POWER and mainframe. System x server revenue declined 32 percent (28 percent adjusted for currency) with blades down 27 percent (23 percent adjusted for currency). Legacy System i revenue decreased 91.6 percent (91 percent adjusted for currency) as the company continues to transition the System i customer base to the converged POWER platform within System p. Systems Storage revenue decreased 19.9 percent (16 percent adjusted for currency) driven by revenue declines in total disk and total tape products. Retail Store Solutions revenue decreased 27.8 percent (22 percent adjusted for currency) and Microelectronics OEM revenue declined 34.3 percent.

Systems and Technology gross margin of 39.9 percent, declined 5.8 points versus the fourth quarter of 2007 driven by margin declines in all system brands and Microelectronics OEM; partially offsetting these margin declines was a revenue mix benefit due to a shift in revenue toward System z and converged System p. Systems and Technology segment pre-tax profit decreased 47.1 percent to \$722 million. Pre-tax margin declined 6.7 points to 12.7 percent compared to the fourth quarter of 2007.

Global Financing revenue of \$660 million decreased 1.3 percent (increased 5 percent adjusted for currency). Increased financing revenue was more than offset by a decline in sales of used equipment.

Geographic revenue decreased 5.6 percent (flat adjusted for currency) with mixed performance by geography. Adjusted for currency, Americas had the strongest performance with Europe and Asia both declining year to year. Globally, revenue in the major markets decreased 5.3 percent (1 percent adjusted for currency) while revenue from the company's growth markets organization decreased 7.1 percent (increased 6 percent adjusted for currency). Americas revenue was \$11,454 million, a decrease of 1.9 percent (increase of 2 percent adjusted for currency). Adjusted for currency, Latin America was up 12 percent, Canada was up 6 percent and the U.S. was flat. EMEA revenue decreased 12.2 percent (1 percent adjusted for currency) to \$9,468 million. Revenue performance in the major countries was mixed when adjusted for currency, with Germany up 7 percent, the U.K. up 4 percent, France grew 2 percent while Italy declined 8 percent. Asia Pacific revenue decreased 0.7 percent (1 percent adjusted for currency) to \$5,469 million, with growth in the India, Australia/ New Zealand, and South Korea regions, being more than offset by declining revenue in Japan. The company has been investing heavily in the emerging markets to capture opportunities to build out public and private infrastructures. Additionally, these markets benefited in the quarter from customer demand for cost saving offerings during the current economic environment. Revenue from these markets represented 18 percent of the company's geographic revenue in the quarter and increased 6 percent, adjusted for currency. The BRIC countries, a subset of the growth markets, together grew 1.6 percent (13 percent adjusted for currency) led by double-digit growth in Brazil and India, adjusted for currency. Russia revenue was significantly impacted by credit limitations and declined 22 percent in the fourth quarter.

Revenue from the company's industry sales units decreased 5.7 percent (flat adjusted for currency) in the fourth quarter of 2008. Public sector revenue decreased 0.8 percent (increased 5 percent adjusted for currency) with strength in government and with education returning to growth, when adjusted for currency. In the growth markets, clients are investing in education as a way to develop national skill sets. Industrial sector revenue decreased 8.0 percent (5 percent adjusted for currency) as concerns with the credit markets and margin pressures continued. Financial Services sector revenue declined 5.8 percent (1 percent adjusted for currency) and was in line with the company's overall performance for the fifth consecutive quarter. The U.S. financial services sector revenue was up 4 percent and improved significantly from the third quarter. Growth was driven by banking and financial markets reflecting strong performance in software, System z and POWER products. Partially offsetting the U.S. growth was weakness in Japan and Europe as the economic climate worsened. Revenue from small and medium business clients declined 8.6 percent (3 percent adjusted for currency) although services signings in this customer set increased 10 percent versus the fourth quarter of 2007.

Management Discussion	18
ROAD MAP	18
FORWARD-LOOKING AND CAUTIONARY	
STATEMENTS	18
MANAGEMENT DISCUSSION SNAPSHOT	19
DESCRIPTION OF BUSINESS	20
YEAR IN REVIEW	25
PRIOR YEAR IN REVIEW	39
DISCONTINUED OPERATIONS	44
OTHER INFORMATION	44
GLOBAL FINANCING	53
Report Of Management	58
Report Of Independent Registered Public	
Accounting Firm	59
Consolidated Statements	60
Notes	66
	38

Total expense and other income decreased 4.7 percent compared to the fourth quarter of 2007. The decrease was driven by approximately 8 points due to the effects of currency, partially offset by 6 points due to the impact of acquisitions with the remainder attributed to lower operational expenses. The company continues to focus on structural changes that reduce spending and improve productivity. Within selling, general and administrative expense, workforce reduction charges increased approximately \$380 million in the fourth quarter, reflecting workforce actions in Japan and other ongoing skills rebalancing. Other (income) and expense was \$97 million of income, a decrease of 1.5 percent compared to fourth-quarter 2007. Interest income was down approximately \$120 million reflecting the current interest rate environment. While the effects of foreign currency transaction losses also negatively impacted other (income) and expense in the fourth quarter, they were partially offset by a benefit from the impact of the company's hedging programs, which was a gain in the fourth quarter of 2008 compared to a loss in the prior year.

The company's effective tax rate in the fourth-quarter 2008 was 23.8 percent compared with 28.0 percent in the fourth quarter of 2007. The 4.2 point decrease in the fourth-quarter 2008 tax rate was primarily attributable to the net effect of several items in the quarter. In 2008, the fourth-quarter tax rate was favorably impacted by the net increase in the utilization of foreign and state tax credits as well as the retroactive reinstatement of the U.S. research tax credit in the fourth quarter of 2008. These benefits were partially offset by the net tax cost related to the completion of the U.S. federal income tax examination for the years 2004 and 2005 including the associated income tax reserve redeterminations.

Share repurchases totaled \$604 million in the fourth quarter. The weighted-average number of diluted common shares outstanding in the fourth quarter of 2008 was 1,347.9 million compared with 1,412.9 million in the fourth quarter of 2007.

The company ended the quarter with \$12,741 million of cash and cash equivalents and generated \$6,621 million in cash flow provided by operating activities driven primarily by net income. Net cash from investing activities was a use of cash of \$880 million in fourth quarter of 2008 versus a source of cash of \$1,098 million in the fourth quarter of 2007, resulting primarily from the disposition of higher levels of short-term marketable securities in 2007.

Prior Year in Review

The Prior Year in Review section provides a summary of the company's financial performance in 2007 as compared to 2006. For a detailed discussion of 2007 performance, see the company's 2007 Annual Report.

(\$ AND SHARES IN MILLIONS EXCEPT PER SHARE AMOUNTS)			Yrto-Yr. Percent/ Margin
For the year ended December 31:	2007	 2006	Change
Revenue	\$ 98,786	\$ 91,424	8.1 %*
Gross profit margin	42.2%	41.9%	0.4 pts.
Total expense and other income	\$ 27,240	\$ 24,978	9.1%
Total expense and other income-to-revenue ratio	27.6%	27.3%	0.3 pts.
Income from continuing operations before income taxes	\$ 14,489	\$ 13,317	8.8%
Provision for income taxes	4,071	3,901	4.4%
Income from continuing operations	10,418	9,416	10.6%
Income/(loss) from discontinued operations	 	76	NM
Net income	\$ 10,418	\$ 9,492	9.7%
Net income margin	10.5%	10.4%	0.2 pts.
Earnings per share of common stock:			
Assuming dilution:			
Continuing operations	\$ 7.18	\$ 6.06	18.5%
Discontinued operations	(0.00)	0.05	NM
Total	\$ 7.18	\$ 6.11	17.5%
Weighted-average shares outstanding:	 		
Assuming dilution	1,450.6	1,553.5	(6.6)%
Assets**	\$ 120,431	\$ 103,234	16.7%
Liabilities**	\$ 91,962	\$ 74,728	23.1%
Equity**	\$ 28,470	\$ 28,506	(0.1)%

^{* 4.2} percent adjusted for currency.

CONTINUING OPERATIONS

The company's performance in 2007 reflected the strength of its global model. Revenue increased in all geographies, with strong growth in emerging markets worldwide. The company capitalized on the opportunities in the global economies, generating 63 percent of its revenue outside the United States, in delivering full-year growth of 8.1 percent (4 percent adjusted for currency).

Gross profit margins improved reflecting a shift to higher value offerings, continued benefits from productivity initiatives and the transformation to a globally integrated enterprise. Pre-tax income from continuing operations grew 8.8 percent and net income from continuing operations increased 10.6 percent versus 2006. Diluted earnings per share improved 18.5 percent, reflecting the strong growth in net income and the benefits of the common stock repurchase program. In 2007, the company repurchased approximately \$18.8 billion of its common stock, including a \$12.5 billion accelerated share repurchase in the second quarter.

^{**} At December 31.

NM - Not meaningful

 JMS Job Number: 08-30758-3
 Printed: 24-Feb-2009;11:34:05
 (v.214)
 HTML Page: 24

 File: DISK114:[08ZDV3.08ZDV15803]30758-3-KW-07_ZDV15803.CHC
 Created: Feb 24 07:29 2009
 Chksum: 715514
 Folio: 40

 User: CARIASB
 EFW: 2189817
 Client: IBM CORPORATION
 Doc # 6

The increase in 2007 revenue was primarily due to:

- Strong performance from Global Technology Services and Global Business Services with growth in all business lines;
- Continued strong demand in the Software business, driven by Key Branded Middleware products, with strong contributions from strategic acquisitions; and
- Continued growth in emerging countries (Brazil, Russia, India and China: up 26 percent) and solid performance in all geographies, led by Asia Pacific.

The increase in income from continuing operations before income taxes in 2007 was primarily due to the revenue growth and gross profit margin improvements in the Global Services and Systems and Technology segments.

The following is an analysis of the 2007 versus 2006 reportable segment results for Global Services, Systems and Technology and Software. The Global Financing segment analysis is included in the Global Financing section on pages 53 through 57.

Global Services

(\$ IN MILLIONS)

(\$ IN MILLIONS) For the year ended December 31:	2007	2006	Yrto-Yr. Change
GLOBAL SERVICES REVENUE:	\$ 54,144	\$ 48,291	12.1 %
Global Technology Services:	\$ 36,103	\$ 32,322	11.7%
Strategic Outsourcing	18,701	17,044	9.7
Integrated Technology Services	8,438	7,448	13.3
Maintenance	6,670	5,986	11.4
Business Transformation Outsourcing	2,294	1,845	24.4
Global Business Services	\$ 18,041	\$ 15,969	13.0%

The Global Services segments, GTS and GBS had combined revenue of \$54,144 million, an increase of 12.1 percent (8 percent adjusted for currency) in 2007 when compared to 2006. Global Services signings at actual rates were \$56.3 billion in 2007 as compared to \$53.4 billion in 2006. The Global Services backlog was estimated to be \$118 billion at December 31, 2007, versus \$116 billion at December 31, 2006. The Global Services segments delivered combined pre-tax profit of \$5,622 million, an increase of 12.6 percent.

GTS revenue increased 11.7 percent (7 percent adjusted for currency) in 2007 versus 2006. The strong performance reflected the extensive transformation which occurred in this business over the past few years. This transformation included revamping the entire ITS portfolio, continued improvement in SO delivery and a disciplined approach to driving new business in existing accounts. Total signings in GTS increased 7 percent (2 percent adjusted for currency). SO revenue was up 9.7 percent (5 percent adjusted for currency) with growth in all geographies, led by EMEA and Asia Pacific. Revenue growth benefited from prior-year signings, sales of new business in existing accounts, lower base contract erosion and good yield from 2007 signings. ITS revenue increased 13.3 percent (9 percent adjusted for currency). Revenue growth was driven primarily by increased signings and reflected the strength of the ITS portfolio worldwide. The revamped ITS portfolio includes ten Service Product Lines which complement hardware offerings from Systems and Technology and software offerings from the Software business. The acquisition of Internet Security Systems (ISS), in the fourth quarter of 2006, also contributed to the revenue growth. BTO revenue increased 24.4 percent (20 percent adjusted for currency), with double-digit growth in all geographies. Maintenance revenue increased 11.4 percent (7 percent adjusted for currency) driven primarily by increased availability services on non-IBM IT equipment. Services provided to InfoPrint Solutions, following the divestiture of the printer business in the second quarter of 2007, contributed 4 points of growth.

GBS revenue increased 13.0 percent (9 percent adjusted for currency) with balanced growth across all three geographies. Revenue performance was led by double-digit growth in application management services offerings and growth in all consulting service lines. Total signings in GBS increased 3 percent (1 percent adjusted for currency), led by growth in shorter term signings.

Yr.-to-Yr.

For the year ended December 31:		2007		2006	Change
GLOBAL SERVICES GROSS PROFIT:					
Global Technology Services:					
Gross profit		\$	10,800	\$ 9,623	12.2%
Gross profit margin			29.9%	29.8%	0.1 pts.
Global Business Services:					
Gross profit		\$	4,240	\$ 3,694	14.8%
Gross profit margin			23.5%	23.1%	0.4 pts.
Management Discussion	18				
ROĂD MAP	18				
FORWARD-LOOKING AND CAUTIONARY	18				
STATEMENTS					
MANAGEMENT DISCUSSION SNAPSHOT	19				
DESCRIPTION OF BUSINESS	20				
YEAR IN REVIEW	25				
PRIOR YEAR IN REVIEW	39				
DISCONTINUED OPERATIONS	44				
OTHER INFORMATION	44				
GLOBAL FINANCING	53				
Report Of Management	58				
Report Of Independent Registered Public Accounting Firm					
Consolidated Statements	60				
Notes	66				

GTS gross profit increased 12.2 percent with gross profit margin improving 0.1 points, driven primarily by margin expansion in SO, due to an improved cost structure, and ITS, which benefited from a mix to higher value offerings. Segment pre-tax profit increased 8.2 percent to \$3,557 million with a pre-tax margin of 9.4 percent, a decline of 0.2 points. Increased investments in sales and delivery, acquisitions and workforce reduction charges were essentially offset by productivity improvements and effective expense management.

GBS gross profit increased 14.8 percent to \$4,240 million and the gross profit margin improved 0.4 points. Segment pre-tax profit increased 21.0 percent to \$2,064 million with a pre-tax margin of 10.7 percent, an improvement of 0.9 points. The margin expansion was driven primarily by revenue growth, ongoing productivity and utilization initiatives and expense management.

Software

(\$ IN MILLIONS) For the year ended December 31:	2007	2006*	Yrto-Yr. Change
SOFTWARE REVENUE:	\$ 19,982	\$ 18,161	10.0 %
Middleware:	\$ 15,505	\$ 13,891	11.6%
Key Branded Middleware	10,827	9,373	15.5
WebSphere Family			19.1
Information Management			14.7
Lotus			8.7
Tivoli			18.0
Rational			13.7
Other middleware	4,678	4,518	3.5
Operating systems	2,319	2,273	2.0
Product Lifecycle Management	1,051	1,123	(6.4)
Other	1,107	874	26.7

^{*} Reclassified to conform with 2007 presentation.

Software segment revenue of \$19,982 million increased 10.0 percent (6 percent adjusted for currency) in 2007 reflecting strong demand for the Key Branded Middleware products. Revenue performance was led by double-digit growth in the Financial Services, Public and Small and Medium Business sectors.

Key Branded Middleware revenue was \$10,827 million, up 15.5 percent (11 percent adjusted for currency) and increased 3 points to 54 percent of total software segment revenue.

WebSphere Family revenue increased 19.1 percent (14 percent adjusted for currency) and was led by double-digit growth in WebSphere Application Servers and WebSphere Business Integration software. The strong revenue performance reflected the industry's adoption of SOA. Information Management revenue increased 14.7 percent (10 percent adjusted for currency) in 2007 versus the prior year. The acquisition of FileNet, in the fourth quarter of 2006, contributed strong revenue growth throughout the year. Lotus revenue increased 8.7 percent (4 percent adjusted for currency) in 2007 driven by the Notes/Domino family of products. Lotus Connections, released in the second quarter of 2007, was rapidly adopted by customers. The latest version of Lotus Notes, Lotus Notes 8.0, was delivered in the third quarter of 2007. Revenue from Tivoli software increased 18.0 percent (13 percent adjusted for currency) with double-digit growth in each segment of the portfolio: Systems Management, Security and Storage. The acquisitions of MRO, in the fourth quarter of 2006, and Vallent and Consul, in the first quarter of 2007, also contributed to the brand's revenue growth. Rational revenue increased 13.7 percent (9 percent adjusted for currency) in 2007 which reflected strong customer acceptance of its integrated product set.

Revenue from Other middleware products increased 3.5 percent (flat adjusted for currency) in 2007 versus the prior year. This software product set includes mature products which provide a more stable flow of revenue.

Operating systems revenue increased 2.0 percent (decreased 2 percent adjusted for currency) in 2007 versus 2006. Product Lifecycle Management (PLM) revenue decreased 6.4 percent (11 percent adjusted for currency) driven by declines in the Small and Medium Business sector. Other software segment revenue increased 26.7 percent (22 percent adjusted for currency) reflecting growth in software-related services, such as consulting and education.

(\$ IN MILLIONS)					Yrto-Yr.
For the year ended December 31:	2007			2006	Change
SOFTWARE GROSS PROFIT:					
Gross profit	\$	17,015	\$	15,471	10.0%
Gross profit margin		85.2%		85.2%	$0.0\mathrm{pts}$

Software segment gross profit increased 10.0 percent to \$17,015 million in 2007, driven primarily by strong revenue growth. Gross profit margin was 85.2 percent in 2007, flat versus the prior year.

The Software segment contributed \$6,002 million of pre-tax profit in 2007, an increase of 9.3 percent versus 2006. The segment pre-tax profit margin of 26.8 percent was essentially flat (declined 0.1 points) versus the prior year, reflecting the integration of acquired businesses.

Systems and Technology

(\$ IN MILLIONS) For the year ended December 31:		2007	2006	Yrto-Yr. Change
SYSTEMS AND TECHNOLOGY REVENUE:	\$	21,317	\$ 21,970	(3.0)%
System z	_			(11.2)%
Legacy System i				(10.6)
Converged System p				8.8
System x				7.0
System Storage				5.1
Retail Store Solutions				14.5
Total Systems				2.8
Microelectronics OEM				(11.8)
Printing Systems				(63.1)

 JMS Job Number: 08-30758-3
 Printed: 24-Feb-2009;11:34:05
 (v.214)
 HTML Page: 26

 File: DISK114:[08ZDV3.08ZDV15803]30758-3-KW-09_ZDV15803.CHC
 Created: Feb 24 10:07 2009
 Chksum: 1018117
 Folio: 42

 User: CARIASB
 EFW: 2189817
 Client: IBM CORPORATION
 Doc # 6

Systems and Technology segment revenue decreased 3.0 percent (6 percent adjusted for currency). On June 1, 2007, the company completed the divestiture of its printing business to Ricoh. This resulted in the loss of approximately \$600 million of Systems and Technology revenue in 2007 when compared to 2006. Systems and Technology revenue, excluding the printing business, was flat (declined 3 percent adjusted for currency) in 2007 versus 2006. System z revenue decreased 11.2 percent (15 percent adjusted for currency). System z MIPS shipments increased 3 percent. System z revenue declined in the second half of 2007 following a long and successful technology cycle of over two-and-a-half years. Converged System p revenue increased 8.8 percent (5 percent adjusted for currency). The increase was primarily driven by strength in mid-range POWER5+ and POWER6 servers, which increased 23 percent. Legacy System i revenue decreased 10.6 percent (14 percent adjusted for currency). Although legacy System i revenue declined year over year, fourth-quarter 2007 revenue increased 2 percent with growth in POWER6 servers which were introduced late in the third quarter of 2007. System x revenue increased 7.0 percent (3 percent adjusted for currency). Revenue performance was driven by System x server products which grew 8 percent and System x blades which increased 16 percent in 2007 versus 2006. System Storage revenue increased 5.1 percent (2 percent adjusted for currency). The increase was primarily driven by 13 percent growth in tape products, while external disk products increased 1 percent. Enterprise tape products had strong double-digit revenue growth, while Midrange tape products had mid single-digit revenue growth. Retail Store Solutions revenue increased 14.5 percent (11 percent adjusted for currency) primarily due to the continued roll out of new programmable point-of-sale solutions to large retail clients.

Microelectronics OEM revenue decreased 11.8 percent driven by reduced demand for game processors. Printing Systems revenue decreased as a result of the divestiture of the business. The 2007 results included five months of revenue while the 2006 results included 12 months of revenue.

(\$ IN MILLIONS) For the year ended December 31:	 2007	2006	Yrto-Yr. Change
SYSTEMS AND TECHNOLOGY GROSS PROFIT:	 		
Gross profit	\$ 8,468	\$ 8,284	2.2%
Gross profit margin	39.7%	37.7%	2.0 pts

The increase in Systems and Technology gross profit dollars was primarily due to higher gross profit margins in System z, converged System p and System x servers. The Systems and Technology gross profit margin increased 2.0 points to 39.7 percent. Converged System p performance contributed 1.3 points to the overall margin improvement, while System z and System x contributed 0.7 points and 0.4 points, respectively. These increases were partially offset by lower gross margins in legacy System i of 0.2 points and System Storage of 0.2 points.

Systems and Technology segment pre-tax margin expanded 2.1 points to 9.6 percent driven primarily by a strong combination of operational cost management and the value that virtualization has driven in the enterprise space.

Global Financing

See pages 53 and 54 for a discussion of the Global Financing segment.

Geographic Revenue

(\$ IN MILLIONS)			Yrto-Yr.
For the year ended December 31:	 2007	 2006	Change
TOTAL REVENUE:	\$ 98,786	\$ 91,424	8.1 %
Geographies:	\$ 95,320	\$ 87,564	8.9%
Americas	41,122	39,511	4.1
Europe/Middle East/Africa	34,699	30,491	13.8
Asia Pacific	19,501	17,566	11.0
OEM	\$ 3,465	\$ 3,856	(10.1)%

From a geographic perspective, revenue increased in all geographies in 2007 when compared to 2006. Adjusted for currency, revenue growth was led by Asia Pacific and steady performance throughout the year in EMEA.

Americas' revenue increased 4.1 percent (3 percent adjusted for currency) in 2007. Revenue increased in all regions with the U.S. up 2.9 percent, Canada 8.4 percent (2 percent adjusted for currency) and Latin America 8.6 percent (2 percent adjusted for currency).

EMEA revenue increased 13.8 percent (5 percent adjusted for currency) in 2007 when compared to 2006. Within the European market, IT spending grew at a moderate rate, and the company's mid single-digit revenue growth rates throughout 2007 reflected that environment. Revenue increased in all major countries with Spain up 21.7 percent (11 percent adjusted for currency), Germany 14.6 percent (5 percent adjusted for currency), the U.K. 11.3 percent (3 percent adjusted for currency), France 10.2 percent (1 percent adjusted for currency) and Italy 8.7 percent (decreased 1 percent adjusted for currency).

Management Discussion	18
ROAD MAP	18
FORWARD-LOOKING AND CAUTIONARY	
STATEMENTS	18
MANAGEMENT DISCUSSION SNAPSHOT	19
DESCRIPTION OF BUSINESS	20
YEAR IN REVIEW	25
PRIOR YEAR IN REVIEW	39
DISCONTINUED OPERATIONS	44
OTHER INFORMATION	44
GLOBAL FINANCING	53
Report Of Management	58
Report Of Independent Registered Public Accounting F	irm59
Consolidated Statements	60
Notes	66

 JMS Job Number: 08-30758-3
 Printed: 24-Feb-2009;11:34:05
 (v.214)
 HTML Page: 27

 File: DISK114:[08ZDV3.08ZDV15803]30758-3-KW-09_ZDV15803.CHC
 Created: Feb 24 10:07 2009
 Chksum: 356722
 Folio: 43

 User: CARIASB
 EFW: 2189817
 Client: IBM CORPORATION
 Doc # 6

Asia Pacific revenue increased 11.0 percent (8 percent adjusted for currency) year over year. Growth was led by strong performance in the India, Greater China, Australia/New Zealand, ASEAN and Korea regions, where the economies remain strong, with combined revenue growth of 23.8 percent (17 percent adjusted for currency). Japan revenue, which represented 49 percent of the Asia Pacific revenue base, was flat (increased 1 percent adjusted for currency) in 2007 when compared to 2006, reflecting a slower economy.

Across the geographies, the emerging BRIC countries of Brazil, Russia, India, and China together grew 26.3 percent (18 percent adjusted for currency), reflecting the investments made to build capabilities and capture opportunities in these countries. Brazil revenue increased 14.3 percent (1 percent adjusted for currency), Russia grew 30.3 percent (30 percent adjusted for currency), India increased 37.9 percent (26 percent adjusted for currency) and China increased 32.5 percent (29 percent adjusted for currency). In addition to the BRIC markets, the company also had strong revenue growth in other nations where there was strong demand for business and IT infrastructure solutions.

Revenue growth rates, as reported, were impacted in 2007 as a result of the divestiture of the printing business on June 1, 2007. Revenue, excluding the printing business in both years, increased as follows compared to 2006:

- Americas—5.2%
- EMEA—14.5%
- Asia Pacific—11.8%
- IBM Consolidated—8.9%

OEM revenue decreased 10.1 percent (10 percent adjusted for currency) in 2007 when compared to 2006, driven by a slowdown in demand for game processors.

Total Expense and Other Income

Total expense and other income increased 9.1 percent (5 percent adjusted for currency) in 2007 versus 2006. The increase was primarily due to increased SG&A expense and interest expense. SG&A expense increased primarily due to acquisition-related spending, as well as increased investments in emerging countries and the software and services businesses. Interest expense increased primarily due to higher debt levels associated with the financing of the ASR agreements. The expense-to-revenue ratio increased 0.3 points to 27.6 percent in 2007, as revenue increased 8.1 percent and expense increased 9.1 percent in 2007 versus 2006.

Total SG&A expense of \$22,060 million increased 8.9 percent (6 percent adjusted for currency) versus 2006. The increase was primarily driven by acquisition related spending (3 points), the effects of currency (3 points) and investments in the software and services businesses, as well as emerging markets. In addition, bad debt expense increased \$113 million primarily due to an increase in the provision for doubtful accounts. The reserve coverage for receivables of 1.5 percent was essentially flat versus year-end 2006. Ongoing workforce reductions increased as a result of actions taken to address cost issues in GTS, primarily in SO, during the second quarter of 2007.

Other (income) and expense was income of \$626 million and \$766 million in 2007 and 2006, respectively. The decrease in income was primarily due to higher losses on derivative instruments. The company hedges its major cross-border cash flows to mitigate the effect of currency volatility in the year-over-year results. The impact of these hedging programs is primarily reflected in other (income) and expense, as well as cost of goods sold. Losses from derivatives, as a result of currency movements, resulted in \$247 million of year-to-year impact to other (income) and expense. This decrease in income was partially offset by a gain from the divestiture of the printing business in the second quarter and sales of Lenovo stock in the first and second quarters of 2007.

RD&E expense of \$6,153 million increased 0.8 percent primarily driven by acquisitions and investments to maintain technology leadership across the product offerings. Software spending increased \$339 million partially offset by lower Systems and Technology spending of \$204 million.

Intellectual property and custom development income of \$958 million increased \$58 million or 6.4 percent versus 2006. There were no significant IP transactions in 2007 and 2006.

Interest expense of \$611 million increased \$333 million, or 119.6 percent in 2007 primarily due to the higher debt associated with the financing of the ASR agreements.

Income Taxes

The provision for income taxes resulted in an effective tax rate of 28.1 percent for 2007, compared with the 2006 effective tax rate of 29.3 percent. The 1.2 point decrease was primarily driven by the absence of the one-time tax cost associated with the intercompany transfer of certain intellectual property in the fourth quarter of 2006 (4.3 points) and the absence of the benefit from the settlement of the U.S. federal income tax audit for the years 2001 through 2003, also in the fourth quarter of 2006 (3.0 points). The company also benefited in 2007 from a more favorable mix of income in lower tax rate jurisdictions and increased capital loss and state credit benefits, offset by a reduction in certain tax incentives.

Financial Position

Assets of \$120,431 million increased \$17,197 million (\$12,957 million adjusted for currency) primarily due to increases in cash and cash equivalents (\$6,969 million), prepaid pension assets (\$6,788 million), total financing receivables (\$2,729 million) and goodwill (\$1,431 million). These increases were partially offset by decreases in long-term deferred tax assets (\$2,367 million) and short-term marketable securities (\$1,479 million).

Liabilities of \$91,962 million increased \$17,234 million (\$13,642 million adjusted for currency) driven primarily by increases in total debt (\$12,592 million), tax liabilities (\$1,492 million) and total deferred income (\$1,773 million).

 JMS Job Number: 08-30758-3
 Printed: 24-Feb-2009;11:34:05
 (v.214)
 HTML Page: 28

 File: DISK114:[08ZDV3.08ZDV15803]30758-3-KW-09_ZDV15803.CHC
 Created: Feb 24 10:07 2009
 Chksum: 397667
 Folio: 44

 User: CARIASB
 EFW: 2189817
 Client: IBM CORPORATION
 Doc # 6

Stockholders' equity of \$28,470 million was essentially flat versus 2006. Increased treasury stock (\$17,649 million) from share repurchases, which included the ASR, was largely offset by increased retained earnings (\$8,208 million) driven by net income, increased common stock (\$3,917 million) related to stock options and a decline in accumulated gains and (losses) not affecting retained earnings (\$5,487 million) primarily due to the effects of pension remeasurements.

The company generated \$16,094 million in cash flow provided by operating activities, an increase of \$1,075 million compared to 2006, primarily driven by increased net income. Net cash used in investing activities of \$4,675 million was \$6,874 million lower than 2006 driven primarily by proceeds from disposition of short-term marketable securities and a reduction in cash used for acquisitions. Net cash used in financing activities of \$4,740 million decreased \$3,464 million versus 2006 driven by increased net proceeds from total debt (\$12,233 million), partially offset by increased share repurchases (\$10,744 million).

Discontinued Operations

On December 31, 2002, the company sold its HDD business to Hitachi for approximately \$2 billion. The final cash payment of \$399 million was received on December 30, 2005.

In 2006, the company reported net income of \$76 million, net of tax, primarily related to tax benefits from tax audit settlements.

Other Information

LOOKING FORWARD

Looking forward, the company enters 2009 in an excellent operational and financial position. The company has shifted its business to higher value services and software, with less dependence on commoditizing and cyclical businesses. The Global Services business in 2008 contributed 42 percent of total segment pre-tax income and managed over 60 percent of the company's resources. The company's software capabilities have grown through internal investment and acquisitions with Software segment pre-tax profit more than doubling in the past five years to over \$7 billion in 2008. In 2008, over 80 percent of segment pre-tax profit came from services and software, and over 90 percent from services, software and financing. The company has changed the profile of the business to make it more adaptable to different business environments.

The company enters 2009 and the current market from a position of strength. The company will take advantage of the environment to continue to execute its strategies.

The company has a significant global presence, operating in over 170 countries, with approximately 65 percent of its revenue generated outside the U.S. This global reach gives the company access to markets, with well-established organizations and management systems who understand the clients and their challenges and who can respond to these opportunities with value-add solutions. The company's transformation to a globally integrated enterprise provides the capabilities to service clients globally and deliver the best skills and cost from anywhere in the world.

In emerging markets, the company will continue to invest for revenue growth by capturing new infrastructure spending in these markets. While some of these economies have slowed, these markets still offer good growth opportunities relative to the rest of the world.

The company has developed a strong value proposition for the established markets based on cost reduction, capital conservation and risk management. The high value, integrated offerings, including green data centers, outsourcing and virtualization on high-end systems, have performed well in these markets in the current environment.

Looking forward, the company's "Smarter Planet" agenda will provide an important new opportunity to deliver value to clients. The company anticipates a significant opportunity in "smart infrastructure" projects as governments around the world implement economic stimulus programs focused on next generation smart grids, healthcare-related information technology and broadband. Projects of these types require technology integration and industry insight which should uniquely position the company to participate in these opportunities.

The company remains committed to technology leadership and will continue to focus internal investments, complemented with strategic acquisitions, on high-value, high-growth opportunities. The company invested over \$6 billion in RD&E in 2008 and approximately \$30 billion over the past five years.

In addition, the company's financial position is strong. Through its efficient cash generation business model based on disciplined balance sheet management, in 2008, the company generated \$18.8 billion in operating cash flow and ended the year with \$12.9 billion in cash and marketable securities. This provides the company with the financial flexibility for investments in changing business environments. The company will also continue to focus on cost and expense reduction and improved efficiency. In 2008, those efforts translated to margin expansion and the company expects this to continue into 2009.

In May 2007, the company met with investors and analysts and discussed a road map to deliver earnings per share in 2010 in the range of \$10 to \$11 per share, or 14 to 16 percent compound growth rate from 2006. The company's 2010 road map is to generate earnings per share in the range of \$9 to \$10 per share, or 10 to 14 percent

Management Discussion	18
ROĂD MAP	18
FORWARD-LOOKING AND CAUTIONARY	
STATEMENTS	18
MANAGEMENT DISCUSSION SNAPSHOT	19
DESCRIPTION OF BUSINESS	20
YEAR IN REVIEW	25
PRIOR YEAR IN REVIEW	39
DISCONTINUED OPERATIONS	44
OTHER INFORMATION	44
GLOBAL FINANCING	53
Report Of Management	58
Report Of Independent Registered Public Accounting Firm	59
Consolidated Statements	60
Notes	66

 JMS Job Number: 08-30758-3
 Printed: 24-Feb-2009;11:34:05
 (v.214)
 HTML Page: 29

 File: DISK114:[08ZDV3.08ZDV15803]30758-3-KW-09_ZDV15803.CHC
 Created: Feb 24 10:07 2009
 Chksum: 744326
 Folio: 45

 User: CARIASB
 EFW: 2189817
 EFW: Disk 10 CORPORATION
 Doc # 6

growth from 2006 through a combination of revenue growth, margin improvement, growth initiatives, acquisitions and effective capital deployment to fund growth and provide returns to shareholders through dividends and common stock repurchases.

In addition to these elements, the company's roadmap to the \$10 to \$11 per share range includes the projected benefit of retirement-related costs based on December 31, 2006 assumptions. Actual retirement-related costs will depend on several factors including financial market performance, the interest rate environment and actuarial assumptions. In March 2008, the company met again with investors and analysts and discussed the progress the company is making on its 2010 roadmap.

The company's performance in 2008 highlighted the benefits of its global reach and the strength of its business model. The financial results reflected solid progress on major elements of the long-term goals, however, the company measures the success of its business model over the long term, not any individual quarter or year. Earnings per share growth is dependent on a number of factors and may not be consistent throughout the periods. The company's strategies, investments and actions are all taken with an objective of optimizing long-term performance.

The continued investments in Software have led to this segment's emergence as a strong source of revenue growth and the largest contributor to the company's profit in 2008 and 2007. The Software business is differentiated in the industry by both the strength of its individual products and the breadth of the software offerings. Clients continue to rely on the extensive middleware portfolio to help them transform their business, streamline costs and seek new business opportunities. The key to continued Software growth stems from the ability to maintain and grow this industry-leading software business, and by continuing to capitalize on industry trends. Investments will be aligned to advance the company's growth strategy through new client acquisition, with specific focus on key industries and local businesses. The company will also continue to focus on expanding its software capabilities through a combination of internal development and strategic acquisitions.

Within the Global Services business, revenue and profit growth improved and the company saw significant results from the targeted actions and investments it has made in the last few years. The business has been transformed into one that is more flexible and more focused on higher value segments of the market. The Global Services business enters 2009 with a revenue backlog of \$117 billion. The portfolio is strong with a complement of offerings and capabilities that deliver both high value and productivity to clients. Going forward the Global Services business will look to build upon its momentum from the strong 2008 performance by continuing its "clients first approach" and by focusing on further enhancements to its offerings/integrated solutions portfolio, continuing to improve both the skills and structure of the business and accelerating the deployment of the Global Delivery Framework, a set of delivery practices that will enable consistent global delivery excellence.

In the Systems and Technology business, the company will continue to focus its investments on differentiating technologies with leadership and high-growth potential including POWER, high-performance computing, virtualization, nanotechnology and energy efficiency. In this market, the value has shifted to the high end to address clients' needs to consolidate and virtualize their environments. The company will focus on providing clients with a clear path to a fully dynamic infrastructure that not only reduces cost, but is both intelligent and secure.

In 2009, Global Financing will seek to expand its core business by accelerating growth in the participation rates for IBM products and services transactions. In addition, the business will be focused on optimizing its global infrastructure, resources and processes through the deployment of its single operating model initiative.

The company expects 2009 pre-tax retirement-related plan cost to be approximately \$1.5 billion, an increase of approximately \$100 million compared to 2008. This estimate reflects current pension plan assumptions and the impacts of recent pension plan redesign efforts. See note U, "Retirement-Related Benefits," on pages 106 to 116 for additional information.

The company expects in the normal course of business that its effective tax rate in 2009 will be approximately 26.5 percent. The rate will change year to year based on non-recurring events, such as the settlement of income tax audits, as well as recurring factors including the geographic mix of income before taxes, the timing and amount of foreign dividend repatriation, state and local taxes and the effects of various global income tax strategies.

LIQUIDITY AND CAPITAL RESOURCES

The company has consistently generated strong cash flow from operations, providing a source of funds ranging between \$14.9 billion and \$18.8 billion per year over the past five years. The company provides for additional liquidity through several sources: maintaining a sizable cash balance, access to global funding sources, a committed global credit facility and other committed and uncommitted lines of credit worldwide. At December 31, 2008, the company had total unused lines of credit of \$18,264 million. The following table provides a summary of these major sources of liquidity for the years ended December 31, 2004 through 2008.

Cash Flow and Liquidity Trends

(\$ IN BILLIONS)	 2008	2007	 2006	 2005	2004
Net cash from operating activities	\$ 18.8	\$ 16.1	\$ 15.0	\$ 14.9	\$ 15.3
Cash and short-term marketable securities	\$ 12.9	\$ 16.1	\$ 10.7	\$ 13.7	\$ 10.6
Committed global credit facilities	\$ 10.0	\$ 10.0	\$ 10.0	\$ 10.0	\$ 10.0
Trade receivables securitization facility	\$ _	\$ _	\$ _	\$ 0.5	\$ 0.5

 JMS Job Number: 08-30758-3
 Printed: 24-Feb-2009;11:34:05
 (v.214)
 HTML Page: 30

 File: DISK114:[08ZDV3.08ZDV15803]30758-3-KW-09_ZDV15803.CHC
 Created: Feb 24 10:07 2009
 Chksum: 104070
 Folio: 46

 User: CARIASB
 EFW: 2189817
 Client: IBM CORPORATION
 Doc # 6

The major rating agencies' ratings on the company's debt securities at December 31, 2008 appear in the following table. All ratings remain unchanged from December 31, 2007. The company has no contractual arrangements that, in the event of a change in credit rating, would result in a material adverse effect on its financial position or liquidity. The company believes its earnings and cash flow growth provide sufficient flexibility within the existing credit ratings to continue to execute its current investment, dividend and acquisition strategies, as well as refinance maturing debt when required.

	Standard & Poor's	Moody's Investors Service	Fitch
Senior long-term debt	$\overline{A+}$	A1	A+
Commercial paper	A-1	Prime-1	F1

The company prepares its Consolidated Statement of Cash Flows in accordance with Statement of Financial Accounting Standards (SFAS) No. 95, "Statement of Cash Flows," on page 62 and highlights causes and events underlying sources and uses of cash in that format on pages 34 and 35. For purposes of running its business, the company manages, monitors and analyzes cash flows in a different format.

As discussed on page 53, a key objective of the company's Global Financing business is to generate strong return on equity. Increasing receivables is the basis for growth in a financing business. Accordingly, management considers Global Financing receivables as a profit-generating investment, not as working capital that should be minimized for efficiency. After classifying Global Financing accounts receivables as an investment, the remaining net operational cash flow less capital expenditures is viewed by the company as the free cash flow available for investment and distribution to shareholders.

From the perspective of how management views cash flow, in 2008, free cash flow was \$14.3 billion, an increase of \$1.9 billion compared to 2007. This cash performance was driven primarily by the growth in net income from continuing operations, controls on capital spending and lower retirement-related funding year over year.

Over the past five years, the company generated over \$55 billion in free cash flow available for investment and distribution to shareholders. During that period, the company invested \$14.3 billion in strategic acquisitions and returned over \$61 billion to shareholders through dividends and share repurchases. The amount of prospective returns to shareholders in the form of dividends and share repurchases will vary based upon several factors including each year's operating results, capital expenditure requirements, research and development and acquisitions, as well as the factors discussed on page 47.

The company's Board of Directors meets quarterly to consider the dividend payment. The company expects to fund dividend payments through cash from operations. In the second quarter of 2008, the Board of Directors increased the company's quarterly common stock dividend from \$0.40 to \$0.50 per share.

The table below represents the way in which management reviews cash flow as described above.

Net cash from operating activities (Continuing Operations) \$18.8 \$16.1 \$15.0 \$14.9 Less: Global Financing accounts	\$15.3 2.5
(Continuing Operations) \$18.8 \$16.1 \$15.0 \$14.9 Less: Global Financing accounts	
Less: Global Financing accounts	
	2.5
receivable (0.0) (1.3) (0.3) 1.8	2.3
Net cash from operating activities	
(Continuing Operations), excluding	
Global Financing receivables 18.8 17.4 15.3 13.1	12.9
Capital expenditures, net (4.5) (5.0) (4.7) (3.5)	(3.7)
Free cash flow (excluding Global	(211)
Financing accounts receivable) 14.3 12.4 10.5 9.6	9.1
Acquisitions (6.3) (1.0) (3.8) (1.5)	(1.7)
Divestitures 0.1 0.3 $ 0.9$	
Share repurchase (10.6) (18.8) (8.1) (7.7)	(7.1)
Dividends (2.6) (2.1) (1.7) (1.2)	(1.2)
Non-Global Financing debt (3.2) 10.9 (1.1) 1.2	0.7
Other (includes Global Financing	
accounts receivable and Global	
Financing debt) 5.0 3.8 1.1 1.9	3.1
CHANGE IN CASH, CASH	
EQUIVALENTS AND	
SHORT-TERM MARKETABLE	
SECURITIES \$(3.2) \$5.5 \$(3.0) \$3.1	\$2.9
Management Discussion 18	
ROAD MAP 18	
FORWARD-LOOKING AND CAUTIONARY	
STATEMENTS 18	
MANAGEMENT DISCUSSION SNAPSHOT 19	
DESCRIPTION OF BUSINESS 20	
YEAR IN REVIEW 25	
PRIOR YEAR IN REVIEW 39	
DISCONTINUED OPERATIONS 44	
OTHER INFORMATION 44	
GLOBAL FINANCING 53	
Report Of Management 58	
Report Of Independent Registered Public Accounting Firm 59	
Consolidated Statements 60	
Notes 66	

 JMS Job Number:
 08-30758-3
 Printed:
 24-Feb-2009;11:34:05
 (v.214)
 HTML Page:
 31

 File:
 DISK114:[08ZDV3.08ZDV15803]30758-3-KW-11_ZDV15803.CHC
 Created:
 Feb 21 08:01 2009
 Chksum:
 879971
 Folio:
 47

 User:
 CARIASB
 EFW:
 2189817
 Client:
 IBM CORPORATION
 Doc # 6

Events that could temporarily change the historical cash flow dynamics discussed on page 46 include significant changes in operating results, material changes in geographic sources of cash, unexpected adverse impacts from litigation or future pension funding requirements during periods of severe downturn in the capital markets. Whether any litigation has such an adverse impact will depend on a number of variables, which are more completely described on pages 97 to 99. With respect to pension funding, in 2008, the company contributed \$917 million to its non-U.S. defined benefit plans, versus \$503 million in 2007. Also, in 2007, the company made a \$500 million voluntary cash contribution to the U.S. nonpension postretirement plan. As highlighted in the Contractual Obligations table below, the company expects to make legally mandated pension plan contributions to certain non-U.S. plans of approximately \$5.6 billion in the next five years. The 2009 contributions are expected to be approximately \$1 billion. Financial market performance in 2009 could increase the legally mandated minimum contributions in certain non-U.S. countries that require more frequent remeasurement of the funded status. The company is not quantifying any further impact from pension funding because it is not possible to predict future movements in the capital markets or pension plan funding regulations.

The Pension Protection Act of 2006 (the Act) was enacted into law in 2006, and, among other things, increases the funding requirements for certain U.S. defined benefit plans beginning after December 31, 2007. No mandatory contribution is required for the U.S. defined benefit plan in 2009 or 2010 as of December 31, 2008.

Contractual Obligations

	Total Contractual		Pavme	ents due in	
(\$ IN MILLIONS)	Payment Stream	2009	2010-11	2012-13	After 2013
Long-term debt obligations	\$ 30,289	\$ 8,87	4 \$ 5,190	\$ 5,595	\$ 10,630
Interest on long-term debt obligations	16,437	1,38	2,264	1,821	10,969
Capital (finance) lease obligations	213	5	78	40	38
Operating lease obligations	5,969	1,48	2,312	1,362	814
Purchase obligations	1,280	56	512	133	67
Other long-term liabilities:					
Minimum pension funding (mandated)*	5,582	97	4 2,467	2,141	_
Executive compensation	894	6	136	157	541
Long-term termination benefits	2,230	57	1 285	229	1,145
Tax reserves**	3,485	16	· 3	_	_
Other	788	8	126	79	502
TOTAL	\$ 67,167	\$ 14,21	2 \$ 13,370	\$ 11,557	\$ 24,706

^{*} Represents future pension contributions that are mandated by local regulations or statute, all associated with non-U.S. pension plans. The projected payments beyond 2013 are not currently determinable. See note U, "Retirement-Related Benefits," on pages 106 to 116 for additional information on the non-U.S. plans' investment strategies and expected contributions and for information regarding the company's unfunded pension plans of \$20,086 million at December 31, 2008.

^{**} These amounts represent the liability for unrecognized tax benefits under FIN 48. The company estimates that approximately \$163 million of the liability is expected to be settled within the next 12 months. The settlement period for the noncurrent portion of the income tax liability cannot be reasonably estimated as the timing of the payments will depend on the progress of tax examinations with the various tax authorities; however, it is not expected to be due within the next 12 months.

 JMS Job Number: 08-30758-3
 Printed: 24-Feb-2009;11:34:05
 (v.214)
 HTML Page: 32

 File: DISK114:[08ZDV3.08ZDV15803]30758-3-KW-11_ZDV15803.CHC
 Created: Feb 21 08:01 2009
 Chksum: 660770
 Folio: 48

 User: CARIASB
 EFW: 2189817
 Client: IBM CORPORATION
 Doc # 6

Total contractual obligations are reported in the table on page 47 excluding the effects of time value and therefore, may not equal the amounts reported in the Consolidated Statement of Financial Position. Total contractual obligations increased \$23.8 billion from the amount reported in the 2007 Annual Report primarily due to the addition of interest on long-term debt obligations (\$16.4 billion), which was not previously reported, and an increase in long-term debt obligations (\$4.2 billion), including current (2009) maturities.

Purchase obligations include all commitments to purchase goods or services of either a fixed or minimum quantity that meet any of the following criteria: (1) they are noncancelable, (2) the company would incur a penalty if the agreement was canceled, or (3) the company must make specified minimum payments even if it does not take delivery of the contracted products or services (take-or-pay). If the obligation to purchase goods or services is noncancelable, the entire value of the contract is included in the table above. If the obligation is cancelable, but the company would incur a penalty if canceled, the dollar amount of the penalty is included as a purchase obligation. Contracted minimum amounts specified in take-or-pay contracts are also included in the table as they represent the portion of each contract that is a firm commitment.

In the ordinary course of business, the company enters into contracts that specify that the company will purchase all or a portion of its requirements of a specific product, commodity or service from a supplier or vendor. These contracts are generally entered into in order to secure pricing or other negotiated terms. They do not specify fixed or minimum quantities to be purchased and, therefore, the company does not consider them to be purchase obligations.

Off-Balance Sheet Arrangements

In the ordinary course of business, the company enters into off-balance sheet arrangements as defined by the SEC Financial Reporting Release 67 (FRR-67), "Disclosure in Management's Discussion and Analysis about Off-Balance Sheet Arrangements and Aggregate Contractual Obligations."

The company has no off-balance sheet arrangements that have, or are reasonably likely to have, a material current or future effect on financial condition, changes in financial condition, revenues or expenses, results of operations, liquidity, capital expenditures or capital resources. See the table on page 47 for the company's contractual obligations and note O, "Contingencies and Commitments," on pages 97 to 99, for detailed information about the company's guarantees, financial commitments and indemnification arrangements. The company does not have retained interests in assets transferred to unconsolidated entities or other material off-balance sheet interests or instruments.

CRITICAL ACCOUNTING ESTIMATES

The application of GAAP requires the company to make estimates and assumptions about future events that directly affect its reported financial condition and operating performance. The accounting estimates and assumptions discussed in this section are those that the company considers to be the most critical to its financial statements. An accounting estimate is considered critical if both (a) the nature of the estimate or assumption is material due to the levels of subjectivity and judgment involved, and (b) the impact within a reasonable range of outcomes of the estimate and assumption is material to the company's financial condition or operating performance. Senior management has discussed the development, selection and disclosure of these estimates with the Audit Committee of the company's Board of Directors. The company's significant accounting policies are described in note A, "Significant Accounting Policies," on pages 66 to 76.

A quantitative sensitivity analysis is provided where that information is reasonably available, can be reliably estimated and provides material information to investors. The amounts used to assess sensitivity (e.g., 1 percent, 10 percent, etc.) are included to allow users of the Annual Report to understand a general direction cause and effect of changes in the estimates and do not represent management's predictions of variability. For all of these estimates, it should be noted that future events rarely develop exactly as forecast, and estimates require regular review and adjustment.

Pension Assumptions

For defined benefit pension plans, the measurement of the company's benefit obligation and net periodic pension cost/(income) requires the use of certain assumptions, including, among others, estimates of discount rates and expected return on plan assets. See note U, "Retirement-Related Benefits," on pages 106 to 116 for a description of the company's defined benefit pension plans.

Changes in the discount rate assumptions will impact the service cost, (gain)/loss amortization and interest cost components of the net periodic pension cost/(income) calculation (see page 112 for information regarding the discount rate assumptions) and the projected benefit obligation (PBO). As presented on page 112, the company decreased the discount rate assumption for the IBM Personal Pension Plan (PPP), a U.S.-based defined benefit plan, by 25 basis points to 5.75 percent on December 31, 2008. This change will increase pre-tax cost and expense recognized in 2009 by approximately \$71 million. If the discount rate assumption for the PPP increased by 25 basis points on December 31, 2008, pre-tax cost and expense recognized in 2009 would have decreased by approximately \$67 million. Changes in the discount rate assumptions will impact the PBO which, in turn, may impact the company's funding decisions if the PBO exceeds plan assets. Each 25 basis point increase or decrease in the discount rate

Management Discussion	18
ROĂD MAP	18
FORWARD-LOOKING AND CAUTIONARY	
STATEMENTS	18
MANAGEMENT DISCUSSION SNAPSHOT	19
DESCRIPTION OF BUSINESS	20
YEAR IN REVIEW	25
PRIOR YEAR IN REVIEW	39
DISCONTINUED OPERATIONS	44
OTHER INFORMATION	44
GLOBAL FINANCING	53
Report Of Management	58
	59
Consolidated Statements	60
Notes	66

JMS Job Number: 08-30758-3 Printed: 24-Feb-2009;11:34
File: DISK114:[08ZDV3.08ZDV15803]30758-3-KW-11_ZDV15803.CHC Created: Feb 21 08:01 2009 Printed: 24-Feb-2009;11:34:05 HTML Page: 33 (v.214)Chksum: 481724 Client: IBM CORPORATION User: CARIASB

Folio: 49

will cause a corresponding decrease or increase, respectively, in the PPP's PBO of an estimated \$1.2 billion based upon December 31, 2008 data. Page 110 presents the PPP's PBO and plan assets as of December 31, 2008.

The expected long-term return on plan assets is used in calculating the net periodic pension (income)/cost. The differences between the actual return on plan assets and expected long-term return on plan assets are recognized over five years in the expected return on plan assets line within net periodic pension cost/(income) and also as a component of gains/losses in accumulated gains and (losses) not affecting retained earnings, which is recognized over the service lives of the employees in the plan, provided such amounts exceed certain thresholds which are based upon the obligation or the value of plan assets, as provided by accounting standards.

To the extent the outlook for long-term returns changes such that management changes its expected long-term return on plan assets assumption, each 50 basis point increase or decrease in the expected long-term return on PPP plan assets assumption will have an estimated decrease or increase, respectively, of \$251 million on the following year's pre-tax net periodic pension cost/(income) (based upon the PPP's plan assets at December 31, 2008 and assuming no contributions are made in 2009). As presented on page 112, the company did not change its expected long-term return on plan assets assumption on December 31, 2008.

The company may voluntarily make contributions or be required, by law, to make contributions to its pension plans. Actual return on pension plan assets that differ from the expected long-term return on plan asset assumptions, may result in more or less future contributions than is planned by management.

Impacts of these types of changes on the company's defined benefit pension plans in other countries worldwide will vary depending upon the status of each respective plan.

Revenue Recognition

Application of the various accounting principles in GAAP related to the measurement and recognition of revenue requires the company to make judgments and estimates. Specifically, complex arrangements with nonstandard terms and conditions may require significant contract interpretation to determine the appropriate accounting, including whether the deliverables specified in a multiple element arrangement should be treated as separate units of accounting. Other significant judgments include determining whether IBM or a reseller is acting as the principal in a transaction and whether separate contracts are considered part of one arrangement.

Revenue recognition is also impacted by the company's ability to estimate sales incentives, expected returns and allowances for uncollectible receivables. The company considers various factors, including a review of specific transactions, the credit-worthiness of the customers, historical experience and market and economic conditions when calculating these provisions and allowances. Estimates are evaluated each quarter to assess the adequacy of the estimates. If these estimates were changed by 10 percent in 2008, net income would be impacted by \$90 million (excluding Global Financing receivables reserves discussed on pages 50 and 51).

Costs to Complete Service Contracts

The company enters into numerous service contracts through its GTS and GBS businesses. During the contractual period, revenue, cost and profits may be impacted by estimates of the ultimate profitability of each contract, especially contracts for which the company uses the percentage-of-completion (POC) method of accounting. If at any time these estimates indicate the POC contract will be unprofitable, the entire estimated loss for the remainder of the contract is recorded immediately in cost. The company performs ongoing profitability analyses of its services contracts in order to determine whether the latest estimates require updating. Key factors reviewed by the company to estimate the future costs to complete each contract are future labor costs, future product costs and productivity efficiencies. Contract loss provisions recorded as a component of other accrued expenses and liabilities are approximately \$24 million and \$41 million at December 31, 2008 and December 31, 2007, respectively.

Income Taxes

The company is subject to income taxes in the U.S. and numerous foreign jurisdictions. Significant judgments are required in determining the consolidated provision for income taxes.

During the ordinary course of business, there are many transactions and calculations for which the ultimate tax determination is uncertain. As a result, the company recognizes tax liabilities based on estimates of whether additional taxes and interest will be due. These tax liabilities are recognized when, despite the company's belief that its tax return positions are supportable, the company believes that certain positions may not be fully sustained upon review by tax authorities. The company believes that its accruals for tax liabilities are adequate for all open audit years based on its assessment of many factors including past experience and interpretations of tax law. This assessment relies on estimates and assumptions and may involve a series of complex judgments about future events. To the extent that the final tax outcome of these matters is different than the amounts recorded, such differences will impact income tax expense in the period in which such determination is made.

Significant judgment is also required in determining any valuation allowance recorded against deferred tax assets. In assessing the need for a valuation allowance, management considers all available evidence for each jurisdiction including past operating results, estimates of future

 JMS Job Number: 08-30758-3
 Printed: 24-Feb-2009;11:34:05
 (v.214)
 HTML Page: 34

 File: DISK114:[08ZDV3.08ZDV15803]30758-3-KW-11_ZDV15803.CHC
 Created: Feb 21 08:01 2009
 Chksum: 678236
 Folio: 50

 User: CARIASB
 EFW: 2189817
 Client: IBM CORPORATION
 Doc # 6

taxable income and the feasibility of ongoing tax planning strategies. In the event that the company changes its determination as to the amount of deferred tax assets that can be realized, the company will adjust its valuation allowance with a corresponding impact to income tax expense in the period in which such determination is made.

To the extent that the provision for income taxes increases/decreases by 1 percent of income from continuing operations before income taxes, consolidated income from continuing operations would have decreased/improved by \$167 million in 2008.

Valuation of Assets and Reporting Units

The application of business combination and impairment accounting requires the use of significant estimates and assumptions. The purchase method of accounting for business combinations requires the company to estimate the fair value of assets acquired and liabilities assumed to properly allocate purchase price consideration between assets that are depreciated and amortized from goodwill. Impairment testing for assets, other than goodwill, requires the allocation of cash flows to those assets or group of assets and if required, an estimate of fair value for the assets or group of assets. The company's estimates are based upon assumptions believed to be reasonable, but which are inherently uncertain and unpredictable. These valuations require the use of management's assumptions, which would not reflect unanticipated events and circumstances that may occur.

Valuation of Goodwill

The company reviews goodwill for impairment annually and whenever events or changes in circumstances indicate the carrying value of goodwill may not be recoverable in accordance with SFAS No. 142, "Goodwill and Other Intangible Assets." The provisions of SFAS No. 142 require that the company perform a two-step impairment test. In the first step, the company compares the fair value of each reporting unit to its carrying value. The company determines the fair value of its reporting units based on the income approach. Under the income approach, the company calculates the fair value of a reporting unit based on the present value of estimated future cash flows. If the fair value of the reporting unit exceeds the carrying value of the net assets assigned to that unit, goodwill is not impaired. If the carrying value of the net assets assigned to the reporting unit exceeds the fair value of the reporting unit, then the second step of the impairment test is performed in order to determine the implied fair value of the reporting unit's goodwill. If the carrying value of a reporting unit's goodwill exceeds its implied fair value, then the company records an impairment loss equal to the difference.

Determining the fair value of a reporting unit is judgmental in nature and involves the use of significant estimates and assumptions. These estimates and assumptions include revenue growth rates and operating margins used to calculate projected future cash flows, discount rates and future economic and market conditions. The company's estimates are based upon assumptions believed to be reasonable, but which are inherently uncertain and unpredictable. These valuations require the use of management's assumptions, which would not reflect unanticipated events and circumstances that may

The company's annual goodwill impairment analysis, which the company performed during the fourth quarter of 2008, did not result in an impairment charge. The excess of fair value over carrying value for each of the company's reporting units as of September 30, 2008, the annual testing date, ranged from approximately \$2.0 billion to approximately \$36.0 billion. In order to evaluate the sensitivity of the fair value calculations on the goodwill impairment test, the company applied a hypothetical 10 percent decrease to the fair values of each reporting unit. This hypothetical 10 percent decrease would result in excess fair value over carrying value ranging from approximately \$1.8 billion to approximately \$31.3 billion for each of the company's reporting units.

Loss Contingencies

The company is currently involved in various claims and legal proceedings. Quarterly, the company reviews the status of each significant matter and assesses its potential financial exposure. If the potential loss from any claim or legal proceeding is considered probable and the amount can be reasonably estimated, the company accrues a liability for the estimated loss. Significant judgment is required in both the determination of probability and the determination as to whether an exposure is reasonably estimable. Because of uncertainties related to these matters, accruals are based only on the best information available at the time. As additional information becomes available, the company reassesses the potential liability related to its pending claims and litigation and may revise its estimates. These revisions in the estimates of the potential liabilities could have a material impact on the company's results of operations and financial position.

Financing Receivables Reserves

The Global Financing business reviews its financing receivables portfolio at least quarterly in order to assess collectibility. A description of the methods used by management to estimate the amount of uncollectible receivables is included on page 75. Factors that could result in actual receivable losses that are materially different from the estimated reserve include sharp changes in the economy, or a significant change in the economic health of a particular industry segment that represents a concentration in Global Financing's receivables portfolio.

Management Discussion	18
ROĂD MAP	18
FORWARD-LOOKING AND CAUTIONARY	18
STATEMENTS	
MANAGEMENT DISCUSSION SNAPSHOT	19
DESCRIPTION OF BUSINESS	20
YEAR IN REVIEW	25
PRIOR YEAR IN REVIEW	39
DISCONTINUED OPERATIONS	44
OTHER INFORMATION	44
GLOBAL FINANCING	53
Report Of Management	58
Report Of Independent Registered Public Accounting Firm	59
Consolidated Statements	60
Notes	66

 JMS Job Number: 08-30758-3
 Printed: 24-Feb-2009;11:34:05
 (v.214)
 HTML Page: 35

 File: DISK114:[08ZDV3.08ZDV15803]30758-3-KW-11_ZDV15803.CHC
 Created: Feb 21 08:01 2009
 Chksum: 154845
 Folio: 51

 User: CARIASB
 EFW: 2189817
 Client: IBM CORPORATION
 Doc # 6

To the extent that actual collectibility differs from management's estimates currently provided for by 10 percent, Global Financing's segment pre-tax income and the company's consolidated income from continuing operations before income taxes would be higher or lower by an estimated \$53 million (using 2008 data), depending upon whether the actual collectibility was better or worse, respectively, than the estimates.

Residual Value

Residual value represents the estimated fair value of equipment under lease as of the end of the lease. Residual value estimates impact the determination of whether a lease is classified as operating or capital. Global Financing estimates the future fair value of leased equipment by using historical models, analyzing the current market for new and used equipment and obtaining forward-looking product information such as marketing plans and technological innovations. Residual value estimates are periodically reviewed and "other than temporary" declines in estimated future residual values are recognized upon identification. Anticipated increases in future residual values are not recognized until the equipment is remarketed. Factors that could cause actual results to materially differ from the estimates include significant changes in the useful lives of used equipment.

To the extent that actual residual value recovery is lower than management's estimates by 10 percent, Global Financing's segment pre-tax income and the company's consolidated income from continuing operations before income taxes would be lower by an estimated \$65 million (using 2008 data). If the actual residual value recovery is higher than management's estimates, the increase in after-tax income will be realized at the end of lease when the equipment is remarketed.

CURRENCY RATE FLUCTUATIONS

Changes in the relative values of non-U.S. currencies to the U.S. dollar affect the company's results. At December 31, 2008, currency changes resulted in assets and liabilities denominated in local currencies being translated into fewer U.S. dollars than at year-end 2007. The company uses a variety of financial hedging instruments to limit specific currency risks related to financing transactions and other foreign currency-based transactions. Further discussion of currency and hedging appears in note L, "Derivatives and Hedging Transactions," on pages 90 to 94.

In 2008, the company's revenue increased 4.9 percent as reported and 2.3 percent adjusted for currency. In the first nine months of 2008, revenue increased 9.6 percent as reported and 3.7 percent adjusted for currency. This currency benefit reversed in the fourth quarter, as revenue declined 6.4 percent as reported and 1.0 percent adjusted for currency, driven from the company's operations in currencies other than the U.S. dollar. The company maintains currency hedging programs for cash planning purposes which mitigate, but do not eliminate, the volatility of currency impacts on the company's financial results. In addition to the translation of earnings, the impact of currency changes also may affect the company's pricing and sourcing actions. For example, the company may procure components and supplies in multiple functional currencies and sell products and services in other currencies. Since the company operates in a very competitive environment, it believes that some of this currency-based cost advantage is passed on to the client in reduced price. Therefore, it is impractical to precisely quantify the impact of currency on these transactions and on consolidated net income. However, the company estimates that the maximum effect of currency, before taking pricing or sourcing actions into account, and net of hedging activity, contributed approximately no more than 21 percent of the growth in total earnings per share in 2008. This hypothetical upper limit assumes that no currency benefit was passed through to clients in pricing actions or mitigated through sourcing actions.

For non-U.S. subsidiaries and branches that operate in U.S. dollars or whose economic environment is highly inflationary, translation adjustments are reflected in results of operations, as required by SFAS No. 52, "Foreign Currency Translation." Generally, the company manages currency risk in these entities by linking prices and contracts to U.S. dollars and, as needed, by entering into foreign currency hedge contracts.

MARKET RISK

In the normal course of business, the financial position of the company is routinely subject to a variety of risks. In addition to the market risk associated with interest rate and currency movements on outstanding debt and non-U.S. dollar denominated assets and liabilities, other examples of risk include collectibility of accounts receivable and recoverability of residual values on leased assets.

The company regularly assesses these risks and has established policies and business practices to protect against the adverse effects of these and other potential exposures. As a result, the company does not anticipate any material losses from these risks.

The company's debt, in support of the Global Financing business and the geographic breadth of the company's operations, contains an element of market risk from changes in interest and currency rates. The company manages this risk, in part, through the use of a variety of financial instruments including derivatives, as explained in note L, "Derivatives and Hedging Transactions," on pages 90 to 94.

To meet disclosure requirements, the company performs a sensitivity analysis to determine the effects that market risk exposures may have on the fair values of the company's debt and other financial instruments.

 JMS Job Number: 08-30758-3
 Printed: 24-Feb-2009;11:34:05
 (v.214)
 HTML Page: 36

 File: DISK114:[08ZDV3.08ZDV15803]30758-3-KW-11_ZDV15803.CHC
 Created: Feb 21 08:01 2009
 Chksum: 86932
 Folio: 52

 User: CARIASB
 EFW: 2189817
 Client: IBM CORPORATION
 Doc # 6

The financial instruments that are included in the sensitivity analysis comprise all of the company's cash and cash equivalents, marketable securities, short-term and long-term loans, commercial financing and installment payment receivables, investments, long-term and short-term debt and all derivative financial instruments. The company's portfolio of derivative financial instruments generally includes interest rate swaps, foreign currency swaps and forward contracts.

To perform the sensitivity analysis, the company assesses the risk of loss in fair values from the effect of hypothetical changes in interest rates and foreign currency exchange rates on market-sensitive instruments. The market values for interest and foreign currency exchange risk are computed based on the present value of future cash flows as affected by the changes in rates that are attributable to the market risk being measured. The discount rates used for the present value computations were selected based on market interest and foreign currency exchange rates in effect at December 31, 2008 and 2007. The differences in this comparison are the hypothetical gains or losses associated with each type of risk.

Information provided by the sensitivity analysis does not necessarily represent the actual changes in fair value that the company would incur under normal market conditions because, due to practical limitations, all variables other than the specific market risk factor are held constant. In addition, the results of the model are constrained by the fact that certain items are specifically excluded from the analysis, while the financial instruments relating to the financing or hedging of those items are included by definition. Excluded items include short-term and long-term receivables from sales-type and direct financing leases, forecasted foreign currency cash flows and the company's net investment in foreign operations. As a consequence, reported changes in the values of some of the financial instruments impacting the results of the sensitivity analysis are not matched with the offsetting changes in the values of the items that those instruments are designed to finance or hedge.

The results of the sensitivity analysis at December 31, 2008, and December 31, 2007, are as follows:

Interest Rate Risk

At December 31, 2008, a 10 percent decrease in the levels of interest rates with all other variables held constant would result in a decrease in the fair market value of the company's financial instruments of \$353 million as compared with a decrease of \$155 million at December 31, 2007. A 10 percent increase in the levels of interest rates with all other variables held constant would result in an increase in the fair value of the company's financial instruments of \$327 million as compared to an increase of \$137 million at December 31, 2007. Changes in the relative sensitivity of the fair value of the company's financial instrument portfolio for these theoretical changes in the level of interest rates are primarily driven by changes in the company's debt maturities, interest rate profile and amount.

Foreign Currency Exchange Rate Risk

At December 31, 2008, a 10 percent weaker U.S. dollar against foreign currencies, with all other variables held constant, would result in a decrease in the fair value of the company's financial instruments of \$1,007 million as compared with a decrease of \$1,000 million at December 31, 2007. Conversely, a 10 percent stronger U.S. dollar against foreign currencies, with all other variables held constant, would result in an increase in the fair value of the company's financial instruments of \$1,007 million compared with an increase of \$1,000 million at December 31, 2007.

FINANCING RISKS

See the "Global Financing-Description of Business" on page 53 for a discussion of the financing risks associated with the Global Financing business and management's actions to mitigate such risks.

EMPLOYEES AND RELATED WORKFORCE

			_	Yrto-Yr. C	
For the year ended December 31:	2008	2007	2006	2008-07	2007-06
IBM/wholly owned subsidiaries	398,455	386,558	355,766	3.1%	8.7%
Less-than-wholly owned subsidiaries	11,642	11,769	10,720	(1.1)	9.8
Complementary	27,983	28,642	28,063	(2.3)	2.1
Management Discussion		18			
ROĂD MAP		18			
FORWARD-LOOKING AND CAUTIONARY		18			
STATEMENTS					
MANAGEMENT DISCUSSION SNAPSHOT		19			
DESCRIPTION OF BUSINESS		20			
YEAR IN REVIEW		25			
PRIOR YEAR IN REVIEW		39			
DISCONTINUED OPERATIONS		44			
OTHER INFORMATION		44			
GLOBAL FINANCING		53			
Report Of Management		58			
Report Of Independent Registered Public Account	unting Firm	59			
Consolidated Statements		60			
Notes		66			
	52				

 JMS Job Number: 08-30758-3
 Printed: 24-Feb-2009;11:34:05
 (v.214)
 HTML Page: 37

 File: DISK114:[08ZDV3.08ZDV15803]30758-3-KW-13_ZDV15803.CHC
 Created: Feb 22 07:43 2009
 Chksum: 778866
 Folio: 53

 User: CARIASB
 EFW: 2189817
 Client: IBM CORPORATION
 Doc # 6

As a globally integrated enterprise, the company operates in over 170 countries and is continuing to refocus its business on the higher value segments of enterprise computing. The company also continues to rebalance its workforce globally to improve its global reach and competitiveness and to reflect the changing geographic mix of its business.

In 2008, total employees at IBM and its wholly owned subsidiaries increased 11,897 compared with 2007. The U.S. remained the largest country, with 115,000 employees, while resources increased in Asia Pacific and Latin America and were essentially flat in Europe.

The company continues to add resources aggressively in emerging markets, particularly in the BRIC countries — Brazil, Russia, India and China — where employment totals approximately 113,000.

The complementary workforce is an approximation of equivalent full-time employees hired under temporary, part-time and limited-term employment arrangements to meet specific business needs in a flexible and cost-effective manner.

Global Financing

DESCRIPTION OF BUSINESS

Global Financing is a reportable segment that is measured as if it were a standalone entity. Accordingly, the information presented in this section is consistent with this separate company view.

The mission of Global Financing is to facilitate clients' acquisition of IBM hardware, software and services.

Global Financing invests in financing assets, leverages with debt and manages the associated risks with the objective of generating consistently strong returns on equity. The primary focus on the company's products and clients mitigates many of the risks normally associated with a financing company. Global Financing has the benefit of both a deep knowledge of its client base and a clear insight into the products that are being financed. This combination allows Global Financing to effectively manage two of the major risks (credit and residual value) that are normally associated with financing.

Global Financing is comprised of three lines of business:

- Client financing provides lease and loan financing to end users and internal clients for terms generally between two and seven years. Internal financing is predominantly in support of Global Services' long-term client service contracts. Global Financing also factors a selected portion of the company's accounts receivable, primarily for cash management purposes. All internal financing arrangements are at arm's-length rates and are based upon market conditions.
- Commercial financing provides primarily short-term inventory and accounts receivable financing to dealers and remarketers of IT products.
- Remarketing sells and leases used equipment to new or existing clients both externally and internally. This equipment is
 primarily sourced from the conclusion of lease transactions. Externally-remarketed equipment revenue represents sales or
 leases to clients and resellers. Internally-remarketed equipment revenue primarily represents used equipment that is sold or
 leased internally to the Systems and Technology and Global Services segments. The Systems and Technology segment
 may also sell the equipment that it purchases from Global Financing to external clients.

In addition to the overall health of the economy and its impact on corporate IT budgets, key drivers of Global Financing's results are interest rates and originations. Interest rates directly impact Global Financing's business by increasing or decreasing both financing revenue and the associated borrowing costs. Originations, which determine the asset base of Global Financing's annuity-like business, are impacted by IBM's non-Global Financing sales volumes and Global Financing's participation rates. Participation rates are the propensity of IBM's clients to finance their purchases through Global Financing in lieu of paying IBM up-front cash or financing through a third party.

RESULTS OF OPERATIONS

(\$ IN MILLIONS) For the year ended December 31: 2007 2.559 External revenue 2,502 2,365 Internal revenue 1,892 1,482 1,527 3,892 1,773 Total revenue 4,451 3,984 1,887 1,819 Cost 57.6 % 2,165 54.4% <u>,119</u> 54.5% Gross profit Gross profit margin 1,386 Pre-tax income 1,617 1,455 After-tax income* 1,049 877 914 26.1% Return on equity* 29.4% 29.5%

^{*} See page 57 for the details of the after-tax income and return on equity calculation.

 JMS Job Number: 08-30758-3
 Printed: 24-Feb-2009;11:34:05
 (v.214)
 HTML Page: 38

 File: DISK114:[08ZDV3.08ZDV15803]30758-3-KW-13_ZDV15803.CHC
 Created: Feb 22 07:43 2009
 Chksum: 1022712
 Folio: 54

 User: CARIASB
 EFW: 2189817
 Client: IBM CORPORATION
 Doc # 6

The increase in 2008 revenue, as compared to 2007, was primarily due to:

• An increase in external revenue of 2.3 percent (flat adjusted for currency), due to growth in financing revenue (up 7.9 percent to \$1,939 million), partially offset by a decrease in used equipment sales (down 12.0 percent to \$620 million); and

• Growth in internal revenue of 27.7 percent primarily driven by an increase in used equipment sales to the Systems and Technology segment (up 47.2 percent to \$1,148 million) and an increase in internal financing (up 6.0 percent to \$744 million).

The increase in external and internal financing revenue was due to higher average asset balances and higher asset yields.

Global Financing gross profit increased 18.4 percent compared to 2007, with gross margin increasing 3.3 points. This was due to higher margins on financing and used equipment sales.

The increase in 2007 revenue, as compared to 2006, was primarily due to:

- Growth in external revenue of 5.8 percent (2 percent adjusted for currency) primarily driven by increased used equipment sales (up 12.7 percent to \$704 million); partially offset by
- A decline in internal revenue of 3.0 percent, due primarily to lower used equipment sales to the Systems and Technology segment (down 15.7 percent to \$780 million), partially offset by an increase in internal financing revenue of 16.6 percent to \$702 million. The increase in financing revenue was due to higher average asset balances and higher asset yields.

Global Financing gross profit increased 2.2 percent in 2007 versus 2006, with gross margin declining 0.1 point. This was due to higher margin used equipment sales largely offset by margin compression on financing revenue due to higher borrowing costs.

Global Financing pre-tax income increased 16.7 percent in 2008 versus 2007, compared to a decrease of 4.7 percent in 2007 versus 2006. The increase in 2008 was driven by the increase in gross profit of \$399 million, partially offset by an increase in accounts receivable provisions of \$159 million. The decrease in 2007 was driven by an increase of \$90 million in accounts receivable provisions, partially offset by the increase in gross profit of \$46 million. The increase in accounts receivable provisions in 2008 was primarily due to current economic conditions. Overall accounts receivable coverage rate is 2.0 percent at December 31, 2008, an increase of 0.7 points versus 2007.

The increase in return on equity from 2007 to 2008 was primarily due to higher after-tax income, while the decrease from 2006 to 2007 was primarily due to lower after-tax income.

FINANCIAL CONDITION

Balance Sheet

(\$ IN MILLIONS)			
At December 31:		008	 2007
Cash and cash equivalents	\$	1,269	\$ 755
Net investment in sales-type and direct financing leases		10,203	10,876
Equipment under operating leases:			
External clients(a)		2,139	2,401
Internal clients(b)(c)		1,709	1,872
Client loans		10,615	 10,667
Total client financing assets		24,667	 25,816
Commercial financing receivables		5,875	6,375
Intercompany financing receivables(b)(c)		2,957	2,984
Other receivables		396	368
Other assets		956	1,288
TOTAL ASSETS	\$	36,119 5,391	\$ 37,586 6,934
Intercompany payables(b)	\$		\$
Debt(d)		24,360	24,532
Other liabilities		2,875	2,672
Total liabilities		32,626	34,138
Total equity		3,493	3,448
TOTAĹ LÍABILITIES AND EQUITY	\$	36,119	\$ 37,586
			

⁽a) Includes intercompany mark-up, priced on an arms-length basis, on products purchased from the company's product divisions, which is eliminated in IBM's consolidated results.

Sources and Uses of Funds

The primary use of funds in Global Financing is to originate client and commercial financing assets. Client financing assets for end users consist primarily of IBM hardware, software and services, but also include non-IBM equipment, software and services to meet IBM clients' total solutions requirements. Client financing assets are primarily sales type, direct financing and operating leases for equipment, as well as loans for hardware, software and services with terms generally for two to seven years. Global Financing's client loans are primarily for software and services and are unsecured. These loans are subjected to additional credit analysis in order to mitigate the associated risk and, when deemed necessary, covenants are put into agreements to protect against credit deterioration during the life of the obligation. Client financing also includes internal activity as described on page 53.

Management Discussion	18
ROAD MAP	18
FORWARD-LOOKING AND CAUTIONARY	
STATEMENTS	18
MANAGEMENT DISCUSSION SNAPSHOT	19
DESCRIPTION OF BUSINESS	20

⁽b) Entire amount eliminated for purposes of IBM's consolidated results and therefore does not appear on page 61.

⁽c) These assets, along with all other financing assets in this table, are leveraged at the value in the table using Global Financing debt.

⁽d) Global Financing debt is comprised of intercompany loans and external debt. A portion of Global Financing debt is in support of the company's internal business, or related to intercompany mark-up embedded in the Global Financing assets. See table on page 57.

JMS Job Number: 08-30758-3 File: DISK114:[08ZDV3.08ZDV15803]30758-3-KW-13_ZDV1580 User: CARIASB EFW: 2189817	Printed: 24-Feb-2009;11:34:05 03.CHC Created: Feb 22 07:43 2009 Client: IBM CORPORATION	(v.214) Chksum: 1022712	HTML Page: 38.1 Folio: 54 Doc# 6
YEAR IN REVIEW PRIOR YEAR IN REVIEW DISCONTINUED OPERATIONS OTHER INFORMATION GLOBAL FINANCING Report Of Management Report Of Independent Registered Public Accounting Firm Consolidated Statements Notes	25 39 44 44 53 58 59 18 66		
	54		

(v.214) Chksum: 292132 HTML Page: 39 Folio: 55

Commercial financing receivables arise primarily from inventory and accounts receivable financing for dealers and remarketers of IBM and non-IBM products. Payment terms for inventory financing and accounts receivable financing generally range from 30 to 90 days. These short-term receivables are primarily unsecured and are also subject to additional credit actions in order to mitigate the associated risk.

Approximately 97 percent of Global Financing's external financing assets are in the segment's core competency of technology equipment and solutions financing. At December 31, 2008, approximately 60 percent of the external portfolio is with investment grade clients with no exposure to consumers or mortgage-lending institutions.

Originations

The following are total external and internal financing originations.

(\$ IN MILLIONS) For the year ended December 31:	2008	2007	2006	
Client financing:				
External	\$ 14,790	\$ 14,171	\$	13,087
Internal	1,039	1,040		1,214
Commercial financing	32,078	30,541		27,969
TOTAL	\$ 47,907	\$ 45,752	\$	42,270

Cash collections exceeded new financing originations for both client and commercial financing in 2008. When combined with currency impacts, this resulted in a net decrease in financing assets from December 31, 2007. The increase in originations in 2008 from 2007, as well as the increase in 2007 versus 2006, was due to improving volumes in both client and commercial financing.

Cash generated by Global Financing in 2008 was primarily deployed to pay the intercompany payables and dividends to IBM.

Global Financing Receivables and Allowances

The following table presents external financing receivables, excluding residual values, and the allowance for doubtful accounts.

(\$ IN MILLIONS)		
At December 31:	2008	2007
Gross financing receivables	\$ 26,599	\$ 27,642
Specific allowance for doubtful accounts	386	230
Unallocated allowance for doubtful accounts	144	138
Total allowance for doubtful accounts	530	368
Net financing receivables	\$ 26,069	\$ 27,274
Allowance for doubtful account coverage	2.0	% 1.3%

Roll-Forward of Financing Receivables Allowance for Doubtful Accounts

(\$ IN MILLIONS) Jan. 1, 2008			Allowance Used*	Additions/ (Reductions) A/R provision			Other**		Dec. 31, 2008		
ф	2.00	Ф	(62)	٠. ٣	220	Φ		(4) h		530	
\$	368	\$	(63) \$	229	\$		(4) \$		530	

^{*} Represents reserved receivables, net of recoveries, that were disposed of during the period.

The percentage of financing receivables reserved increased from 1.3 percent at December 31, 2007, to 2.0 percent at December 31, 2008 primarily due to the increase in the specific allowance for doubtful accounts. Specific reserves increased 67.8 percent from \$230 million at December 31, 2007 to \$386 million at December 31, 2008 due to current economic conditions. Unallocated reserves increased 4.3 percent from \$138 million at December 31, 2007, to \$144 million at December 31, 2008. Global Financing's bad debt expense was an addition of \$229 million for 2008 and an addition of \$70 million for 2007. The increase was primarily attributed to the growth of the specific reserves.

Residual Value

Residual value is a risk unique to the financing business and management of this risk is dependent upon the ability to accurately project future equipment values at lease inception. Global Financing has insight into product plans and cycles for the IBM products under lease. Based upon this product information, Global Financing continually monitors projections of future equipment values and compares them with the residual values reflected in the portfolio. See note A, "Significant Accounting Policies," on page 75 for the company's accounting policy for residual values.

Global Financing optimizes the recovery of residual values by selling assets sourced from end of lease, leasing used equipment to new clients, or extending lease arrangements with current clients. Sales of equipment, which are primarily sourced from equipment returned at end of lease, represented 39.7 percent of Global Financing's revenue in 2008 and 37.3 percent in 2007. The increase was driven primarily by the increase in internal used equipment sales to the Systems and Technology segment. The gross margin on these sales was 50.0 percent and 43.7 percent in 2008 and 2007, respectively. The increase is primarily driven by a shift in mix toward higher margin internal used equipment sales.

The table on page 56 presents the recorded amount of unguaranteed residual value for sales-type, direct financing and operating leases at December 31, 2007 and 2008. In addition, the table presents the residual value as a percentage of the original amount financed, and a schedule of when the unguaranteed residual value assigned to equipment on leases at December 31, 2008 is expected to be returned to the company. In addition to the unguaranteed residual value, on a limited basis, Global Financing obtains guarantees of the future value

^{**} Primarily represents translation adjustments.

 JMS Job Number: 08-30758-3
 Printed: 24-Feb-2009;11:34:05
 (v.214)
 HTML Page: 40

 File: DISK114:[08ZDV3.08ZDV15803]30758-3-KW-13_ZDV15803.CHC
 Created: Feb 22 07:43 2009
 Chksum: 609704
 Folio: 56

 User: CARIASB
 EFW: 2189817
 Lient: IBM CORPORATION
 Doc # 6

of the equipment to be returned at end of lease. These third-party guarantees are included in minimum lease payments as provided for by accounting standards in the determination of lease classifications for the covered equipment and provide protection against risk of loss arising from declines in equipment values for these assets. The residual value guarantee increases the minimum lease payments that are utilized in determining the classification of a lease as a sales-type lease or an operating lease. The aggregate asset values associated with the guarantees were \$1,083 million and \$682 million for financing transactions originated during the years ended December 31, 2008 and 2007, respectively. In 2008, the residual value guarantee program resulted in the company recognizing approximately \$489 million of revenue that would otherwise have been recognized in future periods as operating lease revenue. If the company had chosen to not participate in a residual value program in 2008 and prior years, the 2008 impact would be substantially mitigated by the effect of prior year asset values being recognized as operating lease revenue in the current year. The associated aggregate guaranteed future values at the scheduled end of lease were \$56 million and \$38 million for financing transactions originated during the same time periods, respectively. The cost of guarantees was \$7 million for the year ended December 31, 2008, and \$5 million for the year ended December 31, 2007.

Unguaranteed Residual Value

	Total					Estimated Run Out of 2008 Balance						ıce	
(\$ IN MILLIONS)		2007		2007 2008		2009		2010		2011		2012 and Beyond	
Sales-type and direct financing leases	\$	915	\$	916	\$	208	\$	255	\$	268	\$	185	
Operating leases		421		378		139		120		85		34	
TOTAL UNGUARANTEED													
RESIDUAL VALUE	\$	1,336	\$	1,294	\$	347	\$	375	\$	353	\$	219	
Related original amount financed	\$	24,517	\$	23,165									
Percentage		5.4%	0	5.69	6								

Debt

At December 31:	2008	2007
Debt-to-equity ratio	7.0x	7.1 x

The company funds Global Financing through borrowings using a debt-to-equity ratio target of approximately 7 to 1. The debt used to fund Global Financing assets is composed of intercompany loans and external debt. The terms of the intercompany loans are set by the company to substantially match the term and currency underlying the financing receivable and are based on arm's-length pricing. Both assets and debt are presented in the Global Financing balance sheet on page 54.

The Global Financing business provides funding predominantly for the company's external clients but also provides intercompany financing for the company, as described in the "Description of Business" on page 53. As previously stated, the company measures Global Financing as if it were a standalone entity and accordingly, interest expense relating to debt supporting Global Financing's external client and internal business is included in the "Global Financing Results of Operations" on pages 53 and 54 and in note V, "Segment Information," on pages 116 to 119.

In the company's Consolidated Statement of Earnings on page 60, however, the external debt-related interest expense supporting Global Financing's internal financing to the company is reclassified from cost of financing to interest expense.

The table on page 57 provides additional information on total company debt. In this table, intercompany activity is comprised of internal loans and leases at arm's length pricing in support of Global Services' long-term contracts and other internal activity. The company believes these assets should be appropriately levered in line with the overall Global Financing business model.

Management Discussion	18
ROAD MAP	18
FORWARD-LOOKING AND CAUTIONARY	18
STATEMENTS	
MANAGEMENT DISCUSSION SNAPSHOT	19
DESCRIPTION OF BUSINESS	20
YEAR IN REVIEW	25
PRIOR YEAR IN REVIEW	39
DISCONTINUED OPERATIONS	44
OTHER INFORMATION	44
GLOBAL FINANCING	53
Report Of Management	58
Report Of Independent Registered Public	59
Accounting Firm	
Consolidated Statements	60
Notes	66

 JMS Job Number: 08-30758-3
 Printed: 24-Feb-2009;11:34:05
 (v.214)
 HTML Page: 41

 File: DISK114:[08ZDV3.08ZDV15803]30758-3-KW-13_ZDV15803.CHC
 Created: Feb 22 07:43 2009
 Chksum: 932013
 Folio: 57

 User: CARIASB
 EFW: 2189817
 Client: IBM CORPORATION
 Doc # 6

(\$ IN MILLIONS)	December 31, 20	008	December 31, 20	007
Global Financing Segment:		\$24,360		\$24,532
Debt to support external clients	\$20,892	·	\$21,072	
Debt to support internal clients	3,468		3,460	
Non-Global Financing Segments:	ŕ	9,566		10,743
Debt supporting operations	13,034		14,203	
Intercompany activity	(3,468)		(3,460)	
TOTAL COMPANY DEBT		\$33,926		\$35,274

Liquidity and Capital Resources

Global Financing is a segment of the company and as such, is supported by the company's overall liquidity position and access to capital markets. Cash generated by Global Financing was primarily deployed to pay the intercompany payables and dividends to the company in order to maintain an appropriate debt-to-equity ratio.

RETURN ON EQUITY

(\$ IN MILLIONS) t December 31: 2008 2007 Numerator: \$ 1.049 \$ 877 Global Financing after-tax income(a)* **Denominator:** Average Global Financing equity(b)** \$ 3.572 \$ 3.365 29.4% 26.1% Global Financing return on equity(a)/(b)

LOOKING FORWARD

Global Financing's financial position provides flexibility and funding capacity which enables the company to be well positioned in the current environment. Global Financing's assets and new financing volumes are primarily IBM products and services financed to the company's clients and business partners, and substantially all financing assets are IT related assets which provide a stable base of business for future growth.

The company's System z and high-end converged System p servers announced in 2008 are a significant financing opportunity. Global Financing's offerings are competitive and available to clients as a result of the company's borrowing cost and access to the capital markets. Overall, Global Financing's originations will be dependent upon the demand for IT products and services as well as client participation rates.

Although funding costs have risen, IBM has continued to access both the short-term commercial paper market and the medium and long-term debt markets. A protracted period where IBM could not access the capital markets would likely lead to a slowdown in originations.

Interest rates and the overall economy (including currency fluctuations) will have an effect on both revenue and gross profit. The company's interest rate risk management policy, however, combined with the Global Financing pricing strategy, should mitigate gross margin erosion due to changes in interest rates.

The economy could impact the credit quality of the Global Financing receivables portfolio and therefore the level of provision for bad debts. Global Financing will continue to apply rigorous credit policies in both the origination of new business and the evaluation of the existing portfolio.

As discussed on pages 55 and 56, Global Financing has historically been able to manage residual value risk both through insight into the company's product cycles, as well as through its remarketing business.

Global Financing has policies in place to manage each of the key risks involved in financing. These policies, combined with product and client knowledge, should allow for the prudent management of the business going forward, even during periods of uncertainty with respect to the economy.

^{*} Calculated based upon an estimated tax rate principally based on Global Financing's geographic mix of earnings as IBM's provision for income taxes is determined on a consolidated basis.

^{**} Average of the ending equity for Global Financing for the last five quarters.

 JMS Job Number: 08-30758-3
 Printed: 24-Feb-2009;11:34:05
 (v.214)
 HTML Page: 42

 File: DISK114:[08ZDV3.08ZDV15803]30758-3-KW-13_ZDV15803.CHC
 Created: Feb 22 07:43 2009
 Chksum: 831422
 Folio: 58

 User: CARIASB
 EFW: 2189817
 Lient: IBM CORPORATION
 Doc # 6

Report of Management

INTERNATIONAL BUSINESS MACHINES CORPORATION and Subsidiary Companies

MANAGEMENT RESPONSIBILITY FOR FINANCIAL INFORMATION

Responsibility for the integrity and objectivity of the financial information presented in this Annual Report rests with IBM management. The accompanying financial statements have been prepared in accordance with accounting principles generally accepted in the United States of America, applying certain estimates and judgments as required.

IBM maintains an effective internal control structure. It consists, in part, of organizational arrangements with clearly defined lines of responsibility and delegation of authority, and comprehensive systems and control procedures. An important element of the control environment is an ongoing internal audit program. Our system also contains self-monitoring mechanisms, and actions are taken to correct deficiencies as they are identified.

To assure the effective administration of internal controls, we carefully select and train our employees, develop and disseminate written policies and procedures, provide appropriate communication channels and foster an environment conducive to the effective functioning of controls. We believe that it is essential for the company to conduct its business affairs in accordance with the highest ethical standards, as set forth in the IBM Business Conduct Guidelines. These guidelines, translated into numerous languages, are distributed to employees throughout the world, and re-emphasized through internal programs to assure that they are understood and followed.

PricewaterhouseCoopers LLP, an independent registered public accounting firm, is retained to audit IBM's Consolidated Financial Statements and the effectiveness of the internal control over financial reporting. Its accompanying report is based on audits conducted in accordance with the standards of the Public Company Accounting Oversight Board (United States).

The Audit Committee of the Board of Directors is composed solely of independent, non-management directors, and is responsible for recommending to the Board the independent registered public accounting firm to be retained for the coming year, subject to stockholder ratification. The Audit Committee meets periodically and privately with the independent registered public accounting firm, with the company's internal auditors, as well as with IBM management, to review accounting, auditing, internal control structure and financial reporting matters.

MANAGEMENT'S REPORT ON INTERNAL CONTROL OVER FINANCIAL REPORTING

Management is responsible for establishing and maintaining adequate internal control over financial reporting of the company. Internal control over financial reporting is a process designed to provide reasonable assurance regarding the reliability of financial reporting and the preparation of financial statements for external purposes in accordance with accounting principles generally accepted in the United States of America.

The company's internal control over financial reporting includes those policies and procedures that (i) pertain to the maintenance of records that, in reasonable detail, accurately and fairly reflect the transactions and dispositions of the assets of the company; (ii) provide reasonable assurance that transactions are recorded as necessary to permit preparation of financial statements in accordance with accounting principles generally accepted in the United States of America, and that receipts and expenditures of the company are being made only in accordance with authorizations of management and directors of the company; and (iii) provide reasonable assurance regarding prevention or timely detection of unauthorized acquisition, use, or disposition of the company's assets that could have a material effect on the financial statements.

Because of its inherent limitations, internal control over financial reporting may not prevent or detect misstatements. Also, projections of any evaluation of effectiveness to future periods are subject to the risk that controls may become inadequate because of changes in conditions, or that the degree of compliance with the policies or procedures may deteriorate.

Management conducted an evaluation of the effectiveness of internal control over financial reporting based on the framework in Internal Control — Integrated Framework issued by the Committee of Sponsoring Organizations of the Treadway Commission (COSO). Based on this evaluation, management concluded that the company's internal control over financial reporting was effective as of December 31, 2008.

Samuel J. Palmisano Chairman of the Board,

President and Chief Executive Officer

A Berious

February 24, 2009

Mark Loughridge Senior Vice President, Chief Financial Officer February 24, 2009

Management Discussion 18 ROĂD MAP 18 FORWARD-LOOKING AND CAUTIONARY **STATEMENTS** 18 MANAGEMENT DISCUSSION SNAPSHOT 19 DESCRIPTION OF BUSINESS 20 YEAR IN REVIEW PRIOR YEAR IN REVIEW **DISCONTINUED OPERATIONS** 44 OTHER INFORMATION GLOBAL FINANCING Report Of Management Report Of Independent Registered Public

Report Of Independent Registered Public
Accounting Firm 55
Consolidated Statements 66

 JMS Job Number: 08-30758-3
 Printed: 24-Feb-2009;11:34:05
 (v.214)
 HTML Page: 42.1

 File: DISK114:[08ZDV3.08ZDV15803]30758-3-KW-13_ZDV15803.CHC
 Created: Feb 22 07:43 2009
 Chksum: 831422
 Folio: 58

 User: CARIASB
 EFW: 2189817
 Client: IBM CORPORATION
 IBM CORPORATION
 Doc # 6

Notes 66

58

 JMS Job Number: 08-30758-3
 Printed: 24-Feb-2009;11:34:05
 (v.214)
 HTML Page: 43

 File: DISK114:[08ZDV3.08ZDV15803]30758-3-KW-15_ZDV15803.CHC
 Created: Feb 22 07:44 2009
 Chksum: 367388
 Folio: 59

 User: CARIASB
 EFW: 2189817
 Doc # 6

Report of Independent Registered Public Accounting Firm INTERNATIONAL BUSINESS MACHINES CORPORATION and Subsidiary Companies

TO THE STOCKHOLDERS AND BOARD OF DIRECTORS OF INTERNATIONAL BUSINESS MACHINES CORPORATION:

In our opinion, the accompanying Consolidated Financial Statements appearing on pages 60 through 119 present fairly, in all material respects, the financial position of International Business Machines Corporation and its subsidiaries at December 31, 2008 and 2007 and the results of their operations and their cash flows for each of the three years in the period ended December 31, 2008 in conformity with accounting principles generally accepted in the United States of America. Also in our opinion, the Company maintained, in all material respects, effective internal control over financial reporting as of December 31, 2008, based on criteria established in Internal Control — Integrated Framework issued by the Committee of Sponsoring Organizations of the Treadway Commission (COSO). The Company's management is responsible for these financial statements, for maintaining effective internal control over financial reporting and for its assessment of the effectiveness of internal control over financial reporting, included in the accompanying Management's Report on Internal Control over Financial Reporting appearing on page 58. Our responsibility is to express opinions on these financial statements and on the Company's internal control over financial reporting based on our integrated audits. We conducted our audits in accordance with the standards of the Public Company Accounting Oversight Board (United States). Those standards require that we plan and perform the audits to obtain reasonable assurance about whether the financial statements are free of material misstatement and whether effective internal control over financial reporting was maintained in all material respects. Our audits of the financial statements included examining, on a test basis, evidence supporting the amounts and disclosures in the financial statements, assessing the accounting principles used and significant estimates made by management, and evaluating the overall financial statement presentation. Our audit of internal control over financial reporting included obtaining an understanding of internal control over financial reporting, assessing the risk that a material weakness exists, and testing and evaluating the design and operating effectiveness of internal control based on the assessed risk. Our audits also included performing such other procedures as we considered necessary in the circumstances. We believe that our audits provide a reasonable basis for our opinions.

As discussed in note B to the financial statements, the Company adopted the provisions of Statement of Financial Accounting Standards No. 158, "Employers Accounting for Defined Benefit Pension and Other Postretirement Plans," as of December 31, 2006.

A company's internal control over financial reporting is a process designed to provide reasonable assurance regarding the reliability of financial reporting and the preparation of financial statements for external purposes in accordance with generally accepted accounting principles. A company's internal control over financial reporting includes those policies and procedures that (i) pertain to the maintenance of records that, in reasonable detail, accurately and fairly reflect the transactions and dispositions of the assets of the company; (ii) provide reasonable assurance that transactions are recorded as necessary to permit preparation of financial statements in accordance with generally accepted accounting principles, and that receipts and expenditures of the company are being made only in accordance with authorizations of management and directors of the company; and (iii) provide reasonable assurance regarding prevention or timely detection of unauthorized acquisition, use, or disposition of the company's assets that could have a material effect on the financial statements.

Because of its inherent limitations, internal control over financial reporting may not prevent or detect misstatements. Also, projections of any evaluation of effectiveness to future periods are subject to the risk that controls may become inadequate because of changes in conditions, or that the degree of compliance with the policies or procedures may deteriorate.

Prisewatahoun Cogpus LLP

PricewaterhouseCoopers LLP New York, New York February 24, 2009

HTML Page: 44 Folio: 60 Doc# 6

 JMS Job Number:
 08-30758-3
 Printed:
 24-Feb-2009;11:34:05

 File:
 DISK114:[08ZDV3.08ZDV15803]30758-3-KW-15_ZDV15803.CHC
 Created:
 Feb 22 07:44 2009

 User:
 CARIASB
 EFW:
 2189817
 Client:
 IBM CORPORATION

 (v.214) Chksum: 431162

Consolidated Statement of Earnings
INTERNATIONAL BUSINESS MACHINES CORPORATION and Subsidiary Companies

For the year ended December 31:	Notes		2008		2007	2006
REVENUE:						
Services		\$	58,892	\$	54,057 \$	48,328
Sales			42,156		42,202	40,716
Financing			2,582		2,526	2,379
TOTAL REVENUE			103,630		98,786	91,424
COST:						
Services			40,937		39,160	35,065
Sales			15,776		16,552	16,882
Financing			1,256		1,345	1,182
TOTAL COST			57,969		57,057	53,129
GROSS PROFIT			45,661		41,729	38,295
EXPENSE AND OTHER INCOME:						
Selling, general and administrative			23,386		22,060	20,259
Research, development and engineering	Q		6,337		6,153	6,107
Intellectual property and custom development income			(1,153))	(958)	(900)
Other (income) and expense			(298)		(626)	(766
Interest expense	K&L		673		611	278
TOTAL EXPENSE AND OTHER INCOME			28,945		27,240	24,978
INCOME FROM CONTINUING OPERATIONS						
BEFORE INCOME TAXES			16,715		14,489	13,317
Provision for income taxes	P		4,381		4,071	3,901
INCOME FROM CONTINUING OPERATIONS			12,334		10,418	9,416
DISCONTINUED OPERATIONS:			ĺ			
Income/(loss) from discontinued operations, net of tax			_		(00)	76
NET INCOME		\$	12,334	\$	10,418 \$	9,492
EARNINGS/(LOSS) PER SHARE OF COMMON						
STOCK:						
ASSUMING DILUTION:						
Continuing operations	R	\$	8.93	\$	7.18 \$	6.06
Discontinued operations			_		(0.00)	0.05
TOTAL	R	\$	8.93	\$	7.18 \$	6.11
BASIC:						
Continuing operations	R	\$	9.07	\$	7.32 \$	6.15
Discontinued operations	R		_		(0.00)	0.05
TOTAL	R	\$	9.07	\$	7.32 \$	6.20
WEIGHTED-AVERAGE NUMBER OF COMMON						
SHARES OUTSTANDING:						
Assuming dilution		1.3	81 773 136	1 4	50.570.579 1.5	553 535 384

The accompanying notes on pages 66 through 119 are an integral part of the financial statements.

Management Discussion	18
Report Of Management	58
Report Of Independent Registered Public	59
Accounting Firm	
Consolidated Statements	60
Notes	66

Assuming dilution

Basic

1,381,773,136 1,450,570,579 1,553,535,384 **1,359,769,923** 1,423,039,793 1,530,806,987

 JMS Job Number:
 08-30758-3
 Printed:
 24-Feb-2009;11:34:05
 (v.214)
 HTML Page:
 45

 File:
 DISK114:[08ZDV3.08ZDV15803]30758-3-KW-15_ZDV15803.CHC
 Created:
 Feb 22 07:44 2009
 Chksum:
 109246
 Folio:
 61

 User:
 CARIASB
 EFW:
 2189817
 Lient:
 IBM CORPORATION
 Doc # 6

Consolidated Statement of Financial Position INTERNATIONAL BUSINESS MACHINES CORPORATION and Subsidiary Companies

(\$ IN MILLIONS EXCEPT PER SHARE AMOUNTS)	NI-4	2000		2007
At December 31: ASSETS	Notes	2008		2007
Current assets:		\$ 12,741	\$	14,991
Cash and cash equivalents	Е		Ф	
Marketable securities	E	166		1,155
Notes and accounts receivable — trade (net of allowances of \$226 in 2008		10.007		11 420
and \$241 in 2007)		10,906		11,428
Short-term financing receivables (net of allowances of \$351 in 2008 and \$296	C	15 455		16 200
in 2007)	G	15,477		16,289
Other accounts receivable (net of allowances of \$55 in 2008 and \$13 in 2007)		1,172		1,072
Inventories	F	2,701		2,664
Deferred taxes	P	1,542		1,687
Prepaid expenses and other current assets		4,299		3,891
Total current assets		49,004		53,177
Plant, rental machines and other property	H	38,445		38,584
Less: Accumulated depreciation	Н	24,140		23,503
Plant, rental machines and other property — net	H	14,305		15,081
Long-term financing receivables (net of allowances of \$179 in 2008 and \$58				
in 2007)	G	11,183		11,603
Prepaid pension assets	U	1,601		17,417
Deferred taxes*	P	7,270		1,513
Goodwill	J	18,226		14,285
Intangible assets — net	J	2,878		2,107
Investments and sundry assets*	I	5,058		5,248
TOTAL ASSETS		\$ 109,524	<u>\$</u>	120,431
LIABILITIES AND STOCKHOLDERS' EQUITY				
Current liabilities:				
Taxes		\$ 2,743	\$	3,673
Short-term debt	K&L	11,236		12,235
Accounts payable		7,014		8,054
Compensation and benefits		4,623		4,645
Deferred income		10,239		9,802
Other accrued expenses and liabilities		6,580		5,901
Total current liabilities		42,435		44,310
Long-term debt	K&L	22,689		23,039
Retirement and nonpension postretirement benefit obligations	U	19,452		13,582
Deferred income		3,171		3,060
Other liabilities	M	8,311		7,970
TOTAL LIABILITIES		96,058		91,962
Contingencies and Commitments	O			
Stockholders' equity:	N			
Common stock, par value \$.20 per share and additional paid-in capital		39,129		35,188
Shares authorized: 4,687,500,000		ĺ		
Shares issued (2008—2,096,981,860; 2007—2,057,607,421)				
Retained earnings		70,353		60,640
Treasury stock, at cost (shares: 2008—757,885,937; 2007—672,373,283)		(74,171)		(63,945)
Accumulated gains and (losses) not affecting retained earnings	N	(21,845)		(3,414)
TOTAL STOCKHOLDERS' EQUITY		13,465		28,470
TOTAL LIABILITIES AND STOCKHOLDERS' EQUITY		\$ 109,524	\$	120,431

^{*} Reclassified to conform with 2008 presentation of deferred taxes, previously combined in investments and sundry assets.

 JMS Job Number: 08-30758-3
 Printed: 24-Feb-2009;11:34:05
 (v.214)
 HTML Page: 46

 File: DISK114:[08ZDV3.08ZDV15803]30758-3-KW-15_ZDV15803.CHC
 Created: Feb 22 07:44 2009
 Chksum: 798680
 Folio: 62

 User: CARIASB
 EFW: 2189817
 Client: IBM CORPORATION
 Doc # 6

Consolidated Statement of Cash Flows

INTERNATIONAL BUSINESS MACHINES CORPORATION and Subsidiary Companies

(\$ IN MILLIONS) For the year ended December 31:	2008			2007		2006	
ASH FLOW FROM OPERATING ACTIVITIES FROM		2000				2000	
CONTINUING OPERATIONS:							
Net income	\$	12,334	\$	10,418	\$	9,492	
(Income)/loss from discontinued operations			_	00		(76)	
Adjustments to reconcile income from continuing operations to cash provided						()	
by operating activities:							
Depreciation		4,140		4,038		3,907	
Amortization of intangibles		1,310		1,163		1,076	
Stock-based compensation		659		713		846	
Deferred taxes		1,900		740		1,724	
Net gain on asset sales and other		(338))	(89))	(175)	
Change in operating assets and liabilities, net of acquisitions/divestitures:		()		(/		(/	
Receivables (including financing receivables)		274		(1,408))	(512)	
Retirement related		(1,773)		(228)		(850)	
Inventories		(102)		182		112	
Other assets/other liabilities		1,268		706		(881)	
Accounts payable		(860))	(142))	355	
NET CASH PROVIDED BY OPERATING ACTIVITIES FROM							
CONTINUING OPERATIONS		18,812		16,094		15,019	
CASH FLOW FROM INVESTING ACTIVITIES FROM						_	
CONTINUING OPERATIONS:							
Payments for plant, rental machines and other property		(4,171))	(4,630))	(4,362)	
Proceeds from disposition of plant, rental machines and other property		350		537		430	
Investment in software		(716)		(875))	(804)	
Purchases of marketable securities and other investments*		(4,590))	(24,117))	(23,530)	
Proceeds from disposition of marketable securities and other investments*		6,100		24,984		20,533	
Non-operating finance receivables — net*		(16))	125		(18)	
Divestiture of businesses, net of cash transferred		71		310		_	
Acquisition of businesses, net of cash acquired		(6,313)		(1,009)		(3,799)	
NET CASH USED IN INVESTING ACTIVITIES FROM							
CONTINUING OPERATIONS		(9,285)		(4,675)		(11,549)	
CASH FLOW FROM FINANCING ACTIVITIES FROM							
CONTINUING OPERATIONS:							
Proceeds from new debt		13,829		21,744		1,444	
Short-term (repayments)/borrowings less than 90 days — net		(6,025)		1,674		1,834	
Payments to settle debt		(10,248)		(11,306)		(3,400)	
Common stock repurchases		(10,578)		(18,828)		(8,084)	
Common stock transactions — other		3,774		4,123		1,685	
Cash dividends paid		<u>(2,585</u>)		(2,147)		(1,683)	
NET CASH USED IN FINANCING ACTIVITIES FROM		(14.02.1)		(4.5.40)		(0.004)	
CONTINUING OPERATIONS		(11,834)		(4,740)		(8,204)	
Effect of exchange rate changes on cash and cash equivalents		58		294		201	
Net cash used in discontinued operations from: Operating activities		(0.050)		(5)	_	(12)	
Net change in cash and cash equivalents		(2,250)		6,969		(4,546)	
Cash and cash equivalents at January 1	Φ	14,991	Φ	8,022	Φ.	12,568	
CASH AND CASH EQUIVALENTS AT DECEMBER 31	\$	12,741	D	14,991	<u> </u>	8,022	
SUPPLEMENTAL DATA: Income toward mid-met of refunds received	Φ	2 111	Φ	2 (00	Φ	2.069	
Income taxes paid — net of refunds received	\$	2,111		2,608		2,068	
Interest paid on debt Capital lease obligations	\$	1,460 41		1,485 57		1,202 36	
Capital lease oungations	Ф	41	Ф	31	Ф	30	

Non-operating finance receivables — net represents cash flows from short-term commercial financing arrangements (terms generally 30 to 90 days) with dealers and remarketers of predominantly non-IBM products. Amounts previously presented gross within purchases/proceeds of marketable securities and other investments.

Management Discussion	18
Report Of Management	58
Report Of Independent Registered Public	
Accounting Firm	59
Consolidated Statements	60
Notes	66

 JMS Job Number:
 08-30758-3
 Printed:
 24-Feb-2009;11:34:05
 (v.214)
 HTML Page:
 47

 File:
 DISK114:[08ZDV3.08ZDV15803]30758-3-KW-17_ZDV15803.CHC
 Created:
 Feb 21 07:25 2009
 Chksum:
 14759
 Folio:
 63

 User:
 CARIASB
 EFW:
 2189817
 Client:
 IBM CORPORATION
 14759
 Doc # 6

Consolidated Statement of Stockholders' Equity INTERNATIONAL BUSINESS MACHINES CORPORATION and Subsidiary Companies

(\$ IN MILLIONS)	Sto Add	mmon ck and litional n Capital		Retained Earnings														Γreasury Stock	Gai (Lo not A	mulated ns and osses) ffecting d Earnings	Total
2006								(2.04.1)	•••												
Stockholders' equity, January 1, 2006	\$	28,926	\$	44,734	\$	(38,546)	\$	(2,016) \$	33,098												
Net income plus gains and (losses) not affecting retained earnings:																					
Net income				9,492				\$	9,492												
Gains and (losses) not affecting retained earnings (net of tax):																					
Net unrealized losses on cash flow																					
hedge derivatives (net of tax benefit of \$178)								(342)	(342)												
Foreign currency translation								· · ·	Ì												
adjustments (net of tax benefit of \$225*)								1,020	1,020												
Minimum pension liability adjustment								-,	-,												
(net of tax expense of \$900) Net unrealized gains on marketable								1,881	1,881												
securities (net of tax expense of \$34)								53	53												
Total gains and (losses) not affecting								<i></i>	33												
retained earnings									2,613												
Adjustments to initially adopt SFAS No. 158																					
Prior service credits/(costs) (net of tax																					
expense of \$494)								871	871												
Net gains/(losses) (net of tax benefit of \$6,028)								(10,371)	(10,371)												
Transition assets/(obligations) (net of																					
tax expense of \$1)								2	2_												
Subtotal: Net income plus gains and (losses)																					
not affecting retained earnings and																					
adjustments to adopt SFAS No. 158								<u>\$</u>	2,607												
Cash dividends declared — common stock				(1,683))				(1,683)												
Common stock issued under employee																					
plans (27,211,279 shares)		2,322							2,322												
Purchases (633,769 shares) and sales																					
(3,489,803 shares) of treasury stock				(4.4.4.)		252			4 - 4												
under employee plans — net				(111))	272			161												
Other treasury shares purchased, not retired (97,564,462 shares)						(8,022)			(8,022)												
Decrease in shares remaining to be issued in																					
acquisition		(3))						(3)												
Income tax benefits — stock transactions		26							26												
STOCKHOLDERS' EQUITY,	Φ.	24:	.	50	4	/4 :	Φ.	(0.001) †	20 70 -												
DECEMBER 31, 2006	\$	31,271	<u>\$</u>	52,432	\$	(46,296)	\$	(8,901) \$	28,506												

^{*} Foreign currency translation adjustments are presented gross with associated hedges shown net of tax.

 JMS Job Number:
 08-30758-3
 Printed:
 24-Feb-2009;11:34:05
 (v.214)
 HTML Page:
 48

 File:
 DISK114:[08ZDV3.08ZDV15803]30758-3-KW-17_ZDV15803.CHC
 Created:
 Feb 21 07:25 2009
 Chsum:
 915308
 Folio:
 64

 User:
 CARIASB
 EFW:
 2189817
 Lient:
 IBM CORPORATION
 915308
 Doc # 6

(\$ IN MILLIONS)	Stoc Add	nmon ck and itional 1 Capital		Retained Earnings		Freasury Stock	Accumulated Gains and (Losses) not Affecting Retained Earning	s	Total
2007									
Stockholders' equity, January 1, 2007	\$	31,271	\$	52,432	\$	(46,296)	\$ (8,90)	1)\$	28,506
Adjustment to initially adopt FIN 48				117					117
Net income plus gains and (losses) not									
affecting retained earnings:									
Net income				10,418				\$	10,418
Gains and (losses) not affecting retained earnings (net of tax):				,					<u>, </u>
Net unrealized losses on cash flow									
hedge derivatives (net of tax benefit of \$32)							(12:	3)	(123)
Foreign currency translation							(- /	()
adjustments (net of tax benefit of \$553*)							720	5	726
Retirement-related benefit plans:									
Prior service credits (net of tax									
expense of \$31)							4	4	44
Net gains/(losses) (net of tax								-	
expense of \$1,913)							3,61	1	3,611
Amortization of prior service							2,02	=	2,022
costs/(credits) (net of tax benefit							(8:	5)	(85)
of \$50)									()
Amortization of net gains/(losses)									
(net of tax expense of \$654)							1,110)	1,110
Amortization of transition assets							,		,
(net of tax benefit of \$1)							(2	2)	(2)
Net unrealized gains on marketable							`		
securities (net of tax expense of									
\$132)							200	5	206
Total gains and (losses) not affecting									
retained earnings									5,487
Subtotal: Net income plus gains and (losses)									- ,
not affecting retained earnings								\$	15.905
Cash dividends declared — common stock				(2,147))			_	(2,147)
Common stock issued under employee				(=, /					(=,)
plans (49,137,038 shares)		4,332							4,332
Purchases (1,282,131 shares) and sales		,							,
(9,282,055 shares) of treasury stock									
under employee plans — net				(179))	729			550
Other treasury shares purchased, not retired				, ,					
(178,385,436 shares)		(405))			(18,378)			(18,783)
Decrease in shares remaining to be issued in									, , ,
acquisition		(6))						(6)
Income tax expense — stock transactions		(4)							(4)
STOCKHOLDERS' EQUITY,									
DECEMBER 31, 2007	\$	35,188	\$	60,640	\$	(63,945)	\$ (3,414	<u>4) \$</u>	28,470

^{*} Foreign currency translation adjustments are presented gross with associated hedges shown net of tax.

Management Discussion	18
Report Of Management	58
Report Of Independent Registered Public	
Accounting Firm	59
Consolidated Statements	60
Notes	66

 JMS Job Number:
 08-30758-3
 Printed:
 24-Feb-2009;11:34:05
 (v.214)
 HTML Page:
 49

 File:
 DISK114:[08ZDV3.08ZDV15803]30758-3-KW-17_ZDV15803.CHC
 Created:
 Feb 21 07:25 2009
 Chksum:
 18797
 Folio:
 65

 User:
 CARIASB
 EFW:
 2189817
 Client:
 IBM CORPORATION
 Doc # 6

(\$ IN MILLIONS)	St Ac	ommon ock and lditional -in Capital	Retained Earnings		Accumulated Gains and (Losses) Treasury not Affecting Stock Retained Earnings		Gains and (Losses) Treasury not Affecting			Total
2008										,
Stockholders' equity, January 1, 2008	\$	35,188	\$	60,640	\$	(63,945)	\$	(3,414)	\$	28,470
Net income plus gains and (losses) not										
affecting retained earnings:										
Net income				12,334					\$	12,334
Gains and (losses) not affecting retained										
earnings (net of tax):										
Net unrealized gains on cash flow										
hedge derivatives (net of tax										
expense of \$79)								301		301
Foreign currency translation										
adjustments (net of tax benefit of								(3,552)		(3,552)
\$153*)										
Retirement-related benefit plans:										
Prior service credits (net of tax										
benefit of \$86)								(136)		(136)
Net (losses)/gains (net of tax										
benefit of \$8,436)								(15,245)		(15,245)
Curtailments and settlements (net										
of tax expense of \$9)								16		16
Amortization of prior service										
(credits)/costs (net of tax benefit										
of \$73)								(132)		(132)
Amortization of net gains/(losses)										
(net of tax expense of \$358)								640		640
Net unrealized losses on marketable										
securities (net of tax benefit of										
\$207)								(324)		(324)
Total gains and (losses) not affecting										
retained earnings										(18,431)
Subtotal: Net income plus gains and										
(losses) not affecting retained earnings									\$	(6,097)
Cash dividends declared — common stock				(2,585)						(2,585)
Common stock issued under employee		• • • •								• • • •
plans (39,374,439 shares)		3,919								3,919
Purchases (1,505,107 shares) and sales										
(5,882,800 shares) of treasury stock				(0.5)		201				255
under employee plans — net				(36)		391				355
Other treasury shares purchased, not						(40.440)				
retired (89,890,347 shares)		54				(10,618)				(10,563)
Decrease in shares remaining to be issued		2								2
in acquisition		3								3
Income tax expense — stock transactions		(36)								(36)
STOCKHOLDERS' EQUITY,	ф	20.120	ф	E0 050	ф	(84 484)	ф	(01.045)	ф	10.465
DECEMBER 31, 2008	\$	39,129	3	70,353	\$	<u>(74,171</u>)	\$	<u>(21,845</u>)	\$	13,465

^{*} Foreign currency translation adjustments are presented gross with associated hedges shown net of tax.

 JMS Job Number: 08-30758-3
 Printed: 24-Feb-2009;11:34:05
 (v.214)
 HTML Page: 50

 File: DISK114:[08ZDV3.08ZDV15803]30758-3-KW-17_ZDV15803.CHC
 Created: Feb 21 07:25 2009
 Chksum: 455654
 Folio: 66

 User: CARIASB
 EFW: 2189817
 Lient: IBM CORPORATION
 Doc # 6

Notes to Consolidated Financial Statements

INTERNATIONAL BUSINESS MACHINES CORPORATION and Subsidiary Companies

NOTE A. Significant Accounting Policies

BASIS OF PRESENTATION

The accompanying consolidated financial statements and footnotes thereto of the International Business Machines Corporation (IBM and/or the company) have been prepared in accordance with accounting principles generally accepted in the United States of America (GAAP).

On December 31, 2002, the company sold its hard disk drive (HDD) business to Hitachi, Ltd. (Hitachi). The HDD business was accounted for as a discontinued operation and therefore, the HDD results of operations and cash flows have been removed from the company's results of continuing operations and cash flows for all periods presented in this document except 2008, in which there was no activity. For 2006, income from discontinued operations, net of tax, was related to tax benefits from tax audit settlements.

Within the financial tables presented, certain columns and rows may not add due to the use of rounded numbers for disclosure purposes. Percentages presented are calculated from the underlying whole-dollar amounts. Certain prior year amounts have been reclassified to conform to the current year presentation. This is annotated where applicable.

PRINCIPLES OF CONSOLIDATION

The Consolidated Financial Statements include the accounts of IBM and its controlled subsidiaries, which are generally majority owned. The accounts of variable interest entities (VIEs) as defined by Financial Accounting Standards Board (FASB) Interpretation No. 46(R), "Accounting for Variable Interest Entities," (FIN 46(R)), are included in the Consolidated Financial Statements, if required. Investments in business entities in which the company does not have control, but has the ability to exercise significant influence over operating and financial policies, are accounted for using the equity method and the company's proportionate share of income or loss is recorded in other (income) and expense. The accounting policy for other investments in equity securities is described on page 75 within "Marketable Securities." Equity investments in non-publicly traded entities are primarily accounted for using the cost method. All intercompany transactions and accounts have been eliminated in consolidation.

USE OF ESTIMATES

The preparation of financial statements in conformity with GAAP requires management to make estimates and assumptions that affect the amounts of assets, liabilities, revenue, costs, expenses and gains and losses not affecting retained earnings that are reported in the Consolidated Financial Statements and accompanying disclosures. These estimates are based on management's best knowledge of current events, historical experience, actions that the company may undertake in the future and on various other assumptions that are believed to be reasonable under the circumstances. As a result, actual results may be different from these estimates. See pages 48 to 51 for a discussion of the company's critical accounting estimates.

REVENUE

The company recognizes revenue when it is realized or realizable and earned. The company considers revenue realized or realizable and earned when it has persuasive evidence of an arrangement, delivery has occurred, the sales price is fixed or determinable and collectibility is reasonably assured. Delivery does not occur until products have been shipped or services have been provided to the client, risk of loss has transferred to the client, and either client acceptance has been obtained, client acceptance provisions have lapsed, or the company has objective evidence that the criteria specified in the client acceptance provisions have been satisfied. The sales price is not considered to be fixed or determinable until all contingencies related to the sale have been resolved.

The company recognizes revenue on sales to solution providers, resellers and distributors (herein referred to as "resellers") when the reseller has economic substance apart from the company, credit risk, title and risk of loss to the inventory, the fee to the company is not contingent upon resale or payment by the end user, the company has no further obligations related to bringing about resale or delivery and all other revenue recognition criteria have been met.

The company reduces revenue for estimated client returns, stock rotation, price protection, rebates and other similar allowances. (See Schedule II, "Valuation and Qualifying Accounts and Reserves" included in the company's Annual Report on Form 10-K). Revenue is recognized only if these estimates can be reasonably and reliably determined. The company bases its estimates on historical results taking into consideration the type of client, the type of transaction and the specifics of each arrangement. Payments made under cooperative marketing programs are recognized as an expense only if the company receives from the client an identifiable benefit sufficiently separable from the product sale whose fair value can be reasonably and reliably estimated. If the company does not receive an identifiable

Management Discussion	18
Consolidated Statements	60
Notes	66
A - E	66
A. SIGNIFICANT ACCOUNTING POLICIES	66
B. ACCOUNTING CHANGES	76
C. ACQUISITIONS/DIVESTITURES	78
D. FAIR VALUE	84
E. FINANCIAL INSTRUMENTS (EXCLUDING	
DERIVATIVES)	85
F - J	86
K - Q	88
R - W	102

 JMS Job Number: 08-30758-3
 Printed: 24-Feb-2009;11:34:05
 (v.214)
 HTML Page: 51

 File: DISK114:[08ZDV3.08ZDV15803]30758-3-KW-17_ZDV15803.CHC
 Created: Feb 21 07:25 2009
 Chksum: 984966
 Folio: 67

 User: CARIASB
 EFW: 2189817
 Client: IBM CORPORATION
 Doc # 6

benefit sufficiently separable from the product sale whose fair value can be reasonably estimated, such payments are recorded as a reduction of revenue.

Revenue from sales of third-party vendor products or services is recorded net of costs when the company is acting as an agent between the client and vendor and gross when the company is a principal to the transaction. Several factors are considered to determine whether the company is an agent or principal, most notably whether the company is the primary obligor to the client, or has inventory risk. Consideration is also given to whether the company adds meaningful value to the vendor's product or service, was involved in the selection of the vendor's product or service, has latitude in establishing the sales price or has credit risk.

The company reports revenue net of any revenue-based taxes assessed by governmental authorities that are imposed on and concurrent with specific revenue-producing transactions. In addition to the aforementioned general policies, the following are the specific revenue recognition policies for multiple-element arrangements and for each major category of revenue.

Multiple-Element Arrangements

The company enters into multiple-element revenue arrangements, which may include any combination of services, software, hardware and/or financing. To the extent that a deliverable in a multiple-element arrangement is subject to specific guidance, such as, leased hardware which is subject to Statement of Financial Accounting Standards (SFAS) No. 13, "Accounting for Leases," or software which is subject to the American Institute of Certified Public Accountants (AICPA) Statement of Position (SOP) No. 97-2, "Software Revenue Recognition," (see "Software" on page 68) on whether and/or how to separate multiple deliverable arrangements into separate units of accounting (separability) and how to allocate the arrangement consideration among those separate units of accounting (allocation), that deliverable is accounted for in accordance with such specific guidance. For all other deliverables in multiple-element arrangements, the guidance below is applied for separability and allocation. A multiple-element arrangement is separated into more than one unit of accounting if all of the following criteria are met:

- The delivered item(s) has value to the client on a stand-alone basis;
- There is objective and reliable evidence of the fair value of the undelivered item(s); and
- If the arrangement includes a general right of return relative to the delivered item(s), delivery or performance of the undelivered item(s) is considered probable and substantially in the control of the company.

If these criteria are not met, the arrangement is accounted for as one unit of accounting which would result in revenue being recognized on a straight-line basis or being deferred until the earlier of when such criteria are met or when the last undelivered element is delivered. If these criteria are met for each element and there is objective and reliable evidence of fair value for all units of accounting in an arrangement, the arrangement consideration is allocated to the separate units of accounting based on each unit's relative fair value. There may be cases, however, in which there is objective and reliable evidence of fair value of the undelivered item(s) but no such evidence for the delivered item(s). In those cases, the residual method is used to allocate the arrangement consideration. Under the residual method, the amount of consideration allocated to the delivered item(s) equals the total arrangement consideration less the aggregate fair value of the undelivered item(s). The revenue policies described below are then applied to each unit of accounting, as applicable.

Services

The company's primary services offerings include information technology (IT) datacenter and business process outsourcing, application management services, consulting and systems integration, technology infrastructure and system maintenance, Web hosting and the design and development of complex IT systems to a client's specifications (design and build). These services are provided on a time-and-material basis, as a fixed-price contract or as a fixed-price per measure of output contract and the contract terms range from less than one year to over 10 years.

Revenue from IT datacenter and business process outsourcing contracts is recognized in the period the services are provided using either an objective measure of output or a straight-line basis over the term of the contract. Under the output method, the amount of revenue recognized is based on the services delivered in the period.

Revenue from application management services, technology infrastructure and system maintenance and Web hosting contracts is recognized on a straight-line basis over the terms of the contracts. Revenue from time-and-material contracts is recognized as labor hours are delivered and direct expenses are incurred. Revenue related to extended warranty and product maintenance contracts is recognized on a straight-line basis over the delivery period.

Revenue from fixed-price design and build contracts is recognized in accordance with SOP No. 81-1, "Accounting for Performance of Construction-Type and Certain Production-Type Contracts," under the percentage-of-completion (POC) method. Under the POC method, revenue is recognized based on the labor costs incurred to date as a percentage of the total estimated labor costs to fulfill the contract. If circumstances arise that change the original estimates of revenues, costs, or extent of progress toward completion, revisions to the estimates are made. These revisions may result in increases or decreases in estimated revenues or costs, and such revisions are reflected in income in the period in which the circumstances that gave rise to the revision become known by management.

The company performs ongoing profitability analyses of its services contracts accounted for under the POC method in order to determine whether the latest estimates of revenue, costs and profits require updating. If at any time these estimates indicate that the contract will be unprofitable, the entire estimated loss for the remainder of the contract is recorded immediately. For non-POC service contracts, losses are recorded as incurred.

 JMS Job Number: 08-30758-3
 Printed: 24-Feb-2009;11:34:05
 (v.214)
 HTML Page: 52

 File: DISK114:[08ZDV3.08ZDV15803]30758-3-KW-17_ZDV15803.CHC
 Created: Feb 21 07:25 2009
 Chksum: 824006
 Folio: 68

 User: CARIASB
 EFW: 2189817
 Lient: IBM CORPORATION
 Doc # 6

In some of the company's services contracts, the company bills the client prior to recognizing revenue from performing the services. Deferred income of \$6,403 million and \$5,997 million at December 31, 2008 and 2007, respectively, is included in the Consolidated Statement of Financial Position. The year-to-year increase was driven by growth in the Global Services business and the impacts of currency. In other services contracts, the company performs the services prior to billing the client. Unbilled accounts receivable of \$2,090 million and \$2,192 million at December 31, 2008 and 2007, respectively, are included in notes and accounts receivable-trade in the Consolidated Statement of Financial Position. Billings usually occur in the month after the company performs the services or in accordance with specific contractual provisions. Unbilled receivables are expected to be billed within four months.

Hardware

Revenue from hardware sales and sales-type leases is recognized when risk of loss has transferred to the client and there are no unfulfilled company obligations that affect the client's final acceptance of the arrangement. Any cost of standard warranties and remaining obligations that are inconsequential or perfunctory are accrued when the corresponding revenue is recognized. Revenue from rentals and operating leases is recognized on a straight-line basis over the term of the rental or lease.

Software

Revenue from perpetual (one-time charge) license software is recognized at the inception of the license term if all revenue recognition criteria have been met. Revenue from term (recurring license charge) license software is recognized on a subscription basis over the period that the client is entitled to use the license. Revenue from maintenance, unspecified upgrades on a when-and-if-available basis and technical support is recognized on a straight-line basis over the period such items are delivered. In multiple-element revenue arrangements that include software that is more than incidental to the products or services as a whole (software multiple-element arrangements), software and software-related elements are accounted for in accordance with the following criteria. Software-related elements include software products and services, as well as any non-software deliverable for which a software deliverable is essential to its functionality.

A software multiple-element arrangement is separated into more than one unit of accounting if all of the following criteria are met:

- The functionality of the delivered element(s) is not dependent on the undelivered element(s);
- There is vendor-specific objective evidence (VSOE) of fair value of the undelivered element(s). VSOE of fair value is based on the price charged when the deliverable is sold separately by the company on a regular basis and not as part of the multiple-element arrangement; and
- Delivery of the delivered element(s) represents the culmination of the earnings process for that element(s).

If any one of these criteria are not met, the arrangement is accounted for as one unit of accounting which would result in revenue being recognized on a straight-line basis or being deferred until the earlier of when such criteria are met or when the last undelivered element is delivered. If these criteria are met for each element and there is VSOE of fair value for all units of accounting in an arrangement, the arrangement consideration is allocated to the separate units of accounting based on each unit's relative VSOE of fair value. There may be cases, however, in which there is VSOE of fair value of the undelivered item(s) but no such evidence for the delivered item(s). In these cases, the residual method is used to allocate the arrangement consideration. Under the residual method, the amount of consideration allocated to the delivered item(s) equals the total arrangement consideration less the aggregate VSOE of fair value of the undelivered elements.

Financing

Financing income attributable to sales-type leases, direct financing leases and loans is recognized on the accrual basis using the effective interest method. Operating lease income is recognized on a straight-line basis over the term of the lease.

SERVICES COSTS

Recurring operating costs for services contracts, including costs related to bid and proposal activities, are recognized as incurred. For fixed price design and build contracts, the costs of external hardware and software accounted for under the POC method are deferred and recognized based on the labor costs incurred to date, as a percentage of the total estimated labor costs to fulfill the contract. Certain eligible, nonrecurring costs incurred in the initial phases of outsourcing contracts are deferred and subsequently amortized. These costs consist of transition and setup costs related to the installation of systems and processes and are amortized on a straight-line basis over the expected period of benefit, not to exceed the term of the contract. Additionally, fixed assets associated with outsourcing contracts are capitalized and depreciated on a straight-line basis over the expected useful life of the asset. If an asset is contract specific, then the depreciation period is the shorter of the useful life of the asset or the contract term.

Management Discussion	18
Consolidated Statements	60
Notes	66
A — E	66
A. SIGNIFICANT ACCOUNTING POLICIES	66
B. ACCOUNTING CHANGES	76
C. ACQUISITIONS/DIVESTITURES	78
D. FAIR VALUE	84
E. FINANCIAL INSTRUMENTS (EXCLUDING DERIVATIVES)	85
F—J	86
K—Q	88
R—W	102

 JMS Job Number: 08-30758-3
 Printed: 24-Feb-2009;11:34:05
 (v.214)
 HTML Page: 53

 File: DISK114:[08ZDV3.08ZDV15803]30758-3-KW-19_ZDV15803.CHC
 Created: Feb 24 07:04 2009
 Chksum: 109445
 Folio: 69

 User: CARIASB
 EFW: 2189817
 Client: IBM CORPORATION
 Doc # 6

Amounts paid to clients in excess of the fair value of acquired assets used in outsourcing arrangements are deferred and amortized on a straight-line basis as a reduction of revenue over the expected period of benefit not to exceed the term of the contract. The company performs periodic reviews to assess the recoverability of deferred contract transition and setup costs. This review is done by comparing the estimated minimum remaining undiscounted cash flows of a contract to the unamortized contract costs. If such minimum undiscounted cash flows are not sufficient to recover the unamortized costs, a loss is recognized.

Deferred services transition and setup costs were \$2,023 million and \$1,881 million at December 31, 2008 and December 31, 2007, respectively. The primary driver of the increase was the continued growth of the Global Services business. Amortization expense of deferred services transition and setup costs is estimated at December 31, 2008 to be \$522 million in 2009, \$435 million in 2010, \$379 million in 2011, \$280 million in 2012 and \$407 million thereafter.

Deferred amounts paid to clients in excess of the fair value of acquired assets used in outsourcing arrangements were \$119 million and \$202 million at December 31, 2008 and December 31, 2007, respectively. Amortization of deferred amounts paid to clients in excess of the fair value of acquired assets is recorded as an offset of revenue and is estimated at December 31, 2008 to be \$44 million in 2009, \$44 million in 2010, \$21 million in 2011, \$4 million in 2012 and \$6 million thereafter.

In situations in which an outsourcing contract is terminated, the terms of the contract may require the client to reimburse the company for the recovery of unbilled accounts receivable, unamortized deferred costs incurred to purchase specific assets utilized in the delivery of services and to pay any additional costs incurred by the company to transition the services.

SOFTWARE COSTS

Costs that are related to the conceptual formulation and design of licensed programs are expensed as incurred to research, development and engineering expense; costs that are incurred to produce the finished product after technological feasibility has been established are capitalized as an intangible asset. Capitalized amounts are amortized using the straight-line method, which is applied over periods ranging up to three years. The company performs periodic reviews to ensure that unamortized program costs remain recoverable from future revenue. Costs to support or service licensed programs are charged to software cost as incurred.

The company capitalizes certain costs that are incurred to purchase or to create and implement internal-use computer software, which includes software coding, installation, testing and certain data conversions. These capitalized costs are amortized on a straight-line basis over two years and are recorded in selling, general and administrative expense. See note J, "Intangible Assets Including Goodwill," on pages 87 and 88.

PRODUCT WARRANTIES

The company offers warranties for its hardware products that range up to three years, with the majority being either one or three years. Estimated costs for warranty terms standard to the deliverable are recognized when revenue is recorded for the related deliverable. The company estimates its warranty costs standard to the deliverable based on historical warranty claim experience and applies this estimate to the revenue stream for products under warranty. Estimated future costs for warranties applicable to revenue recognized in the current period are charged to cost of revenue. The warranty accrual is reviewed quarterly to verify that it properly reflects the remaining obligation based on the anticipated expenditures over the balance of the obligation period. Adjustments are made when actual warranty claim experience differs from estimates. Costs from fixed-price support or maintenance contracts, including extended warranty contracts, are recognized as incurred.

Revenue from extended warranty contracts, for which the company is obligated to perform, is recorded as deferred income and subsequently recognized on a straight-line basis over the delivery period.

Changes in the company's deferred income for extended warranty contracts and warranty liability for standard warranties, which are included in other accrued expenses and liabilities and other liabilities on the Consolidated Statement of Financial Position, are presented in the following tables:

Standard Warranty Liability

(\$ IN MILLIONS)	 2008		2007	
Balance at January 1	\$ 412	\$	582	
Current period accruals	390		466	
Accrual adjustments to reflect actual experience	16		(29)	
Charges incurred	(460)		(607)	
BALANCE AT DECEMBER 31	\$ 358	\$	412	

Extended Warranty Liability

(\$ IN MILLIONS)	2008	2007
Aggregate deferred revenue at January 1	\$ 409	\$ 131
Revenue deferred for new extended warranty contracts	335	331
Amortization of deferred revenue	(134)	(61)
Other(a)	 (21)	7
BALANCE AT DECEMBER 31	\$ 589	\$ 409
Current portion	\$ 234	\$ 161
Noncurrent portion	355	247
BALANCE AT DECEMBER 31	\$ 589	\$ 409

⁽a) Other consists primarily of foreign currency translation adjustments.

 JMS Job Number: 08-30758-3
 Printed: 24-Feb-2009;11:34:05
 (v.214)
 HTML Page: 54

 File: DISK114:[08ZDV3.08ZDV15803]30758-3-KW-19_ZDV15803.CHC
 Created: Feb 24 07:04 2009
 Chksum: 413019
 Folio: 70

 User: CARIASB
 EFW: 2189817
 Client: IBM CORPORATION
 Doc # 6

SHIPPING AND HANDLING

Costs related to shipping and handling are recognized as incurred and included in cost in the Consolidated Statement of Earnings.

EXPENSE AND OTHER INCOME

Selling, General and Administrative

Selling, general and administrative (SG&A) expense is charged to income as incurred. Expenses of promoting and selling products and services are classified as selling expense and include such items as compensation, advertising, sales commissions and travel. General and administrative expense includes such items as compensation, office supplies, non-income taxes, insurance and office rental. In addition, general and administrative expense includes other operating items such as a provision for doubtful accounts, workforce accruals for contractually obligated payments to employees terminated in the ongoing course of business, amortization of certain intangible assets and environmental remediation costs.

Advertising and Promotional Expense

The company expenses advertising and promotional costs when incurred. Cooperative advertising reimbursements from vendors are recorded net of advertising and promotional expense in the period the related advertising and promotional expense is incurred. Advertising and promotional expense, which includes media, agency and promotional expense, was \$1,259 million, \$1,242 million and \$1,195 million in 2008, 2007 and 2006, respectively, and is recorded in SG&A expense in the Consolidated Statement of Earnings.

Research, Development and Engineering

Research, development and engineering (RD&E) costs are expensed as incurred.

Intellectual Property and Custom Development Income

As part of the company's business model and as a result of ongoing investment in research and development, the company licenses and sells the rights to certain of its intellectual property (IP) including internally developed patents, trade secrets and technological know-how. Certain transfers of IP to third parties are licensing/royalty-based and other transfers are transaction-based sales and other transfers. Licensing/royalty-based fees involve transfers in which the company earns the income over time, or the amount of income is not fixed or determinable until the licensee sells future related products (i.e., variable royalty, based upon licensee's revenue). Sales and other transfers typically include transfers of IP whereby the company has fulfilled its obligations and the fee received is fixed or determinable at the transfer date. The company also enters into cross-licensing arrangements of patents, and income from these arrangements is recorded only to the extent cash is received. Furthermore, the company earns income from certain custom development projects for strategic technology partners and specific clients. The company records the income from these projects when the fee is realized or realizable and earned, is not refundable and is not dependent upon the success of the project.

Other (Income) and Expense

Other (income) and expense includes interest income (other than from Global Financing external business transactions), gains and losses on certain derivative instruments, gains and losses from securities and other investments, gains and losses from certain real estate transactions, foreign currency transaction gains and losses, gains and losses from the sale of businesses and amounts related to accretion of asset retirement obligations.

BUSINESS COMBINATIONS AND INTANGIBLE ASSETS INCLUDING GOODWILL

The company accounts for business combinations using the purchase method and accordingly, the assets and liabilities of the acquired entities are recorded at their estimated fair values at the acquisition date. Goodwill represents the excess of the purchase price over the fair value of net assets, including the amount assigned to identifiable intangible assets. The primary drivers that generate goodwill are the value of synergies between the acquired entities and the company and the acquired assembled workforce, neither of which qualifies as an identifiable intangible asset. Identifiable intangible assets with finite lives are amortized over their useful lives. See note C, "Acquisitions/ Divestitures," on pages 78 through 83 and note J, "Intangible Assets Including Goodwill," on pages 87 and 88, for additional information. The results of operations of acquired businesses are included in the Consolidated Financial Statements from the acquisition date. In conjunction with the adoption of SFAS 141(R), "Business Combinations," the company expensed transaction costs as incurred for acquisitions not completed in 2008. There are no deferred acquisition costs recorded on the December 31, 2008 Consolidated Statement of Financial Position.

IMPAIRMENT

Long-lived assets, other than goodwill, are tested for impairment based on undiscounted cash flows and, if impaired, written down to fair value based on either discounted cash flows or appraised values. Goodwill is tested annually for impairment, or sooner when circumstances indicate an impairment may exist, using a fair-value approach

Management Discussion Consolidated Statements Notes A-E A. SIGNIFICANT ACCOUNTING POLICIES B. ACCOUNTING CHANGES C. ACQUISITIONS/DIVESTITURES D. FAIR VALUE E. FINANCIAL INSTRUMENTS (EXCLUDING	18 60 66 66 66 76 78 84
E. FINANCIAL INSTRUMENTS (EXCLUDING DERIVATIVES) F-J K-Q R-W	85 86 88 102

 JMS Job Number:
 08-30758-3
 Printed:
 24-Feb-2009;11:34:05
 (v.214)
 HTML Page:
 55

 File:
 DISK114:[08ZDV3.08ZDV15803]30758-3-KW-19_ZDV15803.CHC
 Created:
 Feb 24 07:04 2009
 Chksum:
 842373
 Folio:
 71

 User:
 CARIASB
 EFW:
 2189817
 Client:
 IBM CORPORATION
 Doc # 6

at the reporting unit level. A reporting unit is the operating segment, or a business, which is one level below that operating segment (the "component" level) if discrete financial information is prepared and regularly reviewed by management at the segment level. Components are aggregated as a single reporting unit if they have similar economic characteristics.

DEPRECIATION AND AMORTIZATION

Plant, rental machines and other property are carried at cost and depreciated over their estimated useful lives using the straight-line method. The estimated useful lives of certain depreciable assets are as follows: buildings, 50 years; building equipment, 10 to 20 years; land improvements, 20 years; plant, laboratory and office equipment, 2 to 15 years; and computer equipment, 1.5 to 5 years. Leasehold improvements are amortized over the shorter of their estimated useful lives or the related lease term, rarely exceeding 25 years.

Capitalized software costs incurred or acquired after technological feasibility has been established are amortized over periods ranging up to 3 years. Capitalized costs for internal-use software are amortized on a straight-line basis over periods up to 2 years. (See "Software Costs" on page 69 for additional information). Other intangible assets are amortized over periods between 2 and 7 years.

ENVIRONMENTAL

The cost of internal environmental protection programs that are preventative in nature are expensed as incurred. When a cleanup program becomes likely, and it is probable that the company will incur cleanup costs and those costs can be reasonably estimated, the company accrues remediation costs for known environmental liabilities. The company's maximum exposure for all environmental liabilities cannot be estimated and no amounts are recorded for environmental liabilities that are not probable or estimable.

ASSET RETIREMENT OBLIGATIONS

Asset retirement obligations (ARO) are legal obligations associated with the retirement of long-lived assets. These liabilities are initially recorded at fair value and the related asset retirement costs are capitalized by increasing the carrying amount of the related assets by the same amount as the liability. Asset retirement costs are subsequently depreciated over the useful lives of the related assets. Subsequent to initial recognition, the company records period-to-period changes in the ARO liability resulting from the passage of time in interest expense and revisions to either the timing or the amount of the original expected cash flows to the related assets.

DEFINED BENEFIT PENSION AND NONPENSION POSTRETIREMENT BENEFIT PLANS

The funded status of the company's defined benefit pension plans and nonpension postretirement benefit plans (retirement-related benefit plans) is recognized in the Consolidated Statement of Financial Position. The funded status is measured as the difference between the fair value of plan assets and the benefit obligation at December 31, the measurement date. For defined benefit pension plans, the benefit obligation is the projected benefit obligation (PBO), which represents the actuarial present value of benefits expected to be paid upon retirement based on estimated future compensation levels. For the nonpension postretirement benefit plans, the benefit obligation is the accumulated postretirement benefit obligation (APBO), which represents the actuarial present value of postretirement benefits attributed to employee services already rendered. The fair value of plan assets represents the current market value of cumulative company and participant contributions made to an irrevocable trust fund, held for the sole benefit of participants, which are invested by the trust fund. Overfunded plans, with the fair value of plan assets exceeding the benefit obligation, are aggregated and recorded as a prepaid pension asset equal to this excess. Underfunded plans, with the benefit obligation exceeding the fair value of plan assets, are aggregated and recorded as a retirement and nonpension postretirement benefit obligation equal to this excess.

The current portion of the retirement and nonpension postretirement benefit obligations represents the actuarial present value of benefits payable in the next 12 months exceeding the fair value of plan assets, measured on a plan-by-plan basis. This obligation is recorded in compensation and benefits in the Consolidated Statement of Financial Position.

Net periodic pension and nonpension postretirement benefit cost/(income) is recorded in the Consolidated Statement of Earnings and includes service cost, interest cost, expected return on plan assets, amortization of prior service costs/(credits) and (gains)/losses previously recognized as a component of gains and (losses) not affecting retained earnings and amortization of the net transition asset remaining in accumulated gains and (losses) not affecting retained earnings. Service cost represents the actuarial present value of participant benefits earned in the current year. Interest cost represents the time value of money cost associated with the passage of time. Certain events, such as changes in employee base, plan amendments and changes in actuarial assumptions, result in a change in the benefit obligation and the corresponding change in the gains and (losses) not affecting retained earnings. The result of these events is amortized as a component of net periodic cost/(income) over the service lives of the participants, provided such amounts exceed thresholds which are based upon the benefit obligation or the value of plan assets. The average service lives of the participants in the IBM Personal Pension Plan, a United States (U.S.) defined benefit pension plan, currently

 JMS Job Number: 08-30758-3
 Printed: 24-Feb-2009;11:34:05
 (v.214)
 HTML Page: 56

 File: DISK114:[08ZDV3.08ZDV15803]30758-3-KW-19_ZDV15803.CHC
 Created: Feb 24 07:04 2009
 Chksum: 535819
 Folio: 72

 User: CARIASB
 EFW: 2189817
 EFW: Disk CORPORATION
 Doc # 6

approximates 10 years and varies for participants in non-U.S. plans. Net periodic cost/(income) is recorded in cost, SG&A and RD&E in the Consolidated Statement of Earnings based on the employees' respective function.

(Gains)/losses and prior service costs/(credits) not recognized as a component of net periodic cost/(income) in the Consolidated Statement of Earnings as they arise are recognized as a component of gains and (losses) not affecting retained earnings in the Consolidated Statement of Stockholders' Equity, net of tax. Those (gains)/losses and prior service costs/(credits) are subsequently recognized as a component of net periodic cost/(income) pursuant to the recognition and amortization provisions of applicable accounting standards. (Gains)/ losses arise as a result of differences between actual experience and assumptions or as a result of changes in actuarial assumptions. Prior service costs/(credits) represent the cost of benefit improvements attributable to prior service granted in plan amendments.

The measurement of benefit obligations and net periodic cost/ (income) is based on estimates and assumptions approved by the company's management. These valuations reflect the terms of the plans and use participant-specific information such as compensation, age and years of service, as well as certain assumptions, including estimates of discount rates, expected return on plan assets, rate of compensation increases, interest crediting rates and mortality rates.

DEFINED CONTRIBUTION PLANS

The company records expense for defined contribution plans for the company's contribution when the employee renders service to the company, essentially coinciding with the cash contributions to the plans. The expense is recorded in cost, SG&A and RD&E in the Consolidated Statement of Earnings based on the employees' respective function.

STOCK-BASED COMPENSATION

Stock-based compensation represents the cost related to stock-based awards granted to employees. The company measures stock-based compensation cost at grant date, based on the estimated fair value of the award and recognizes the cost on a straight-line basis (net of estimated forfeitures) over the employee requisite service period. The company estimates the fair value of stock options using a Black-Scholes valuation model. The cost is recorded in cost, SG&A, and RD&E in the Consolidated Statement of Earnings based on the employees' respective function.

The company records deferred tax assets for awards that result in deductions on the company's income tax returns, based on the amount of compensation cost recognized and the statutory tax rate in the jurisdiction in which it will receive a deduction. Differences between the deferred tax assets recognized for financial reporting purposes and the actual tax deduction reported on the income tax return are recorded in additional paid-in capital (if the tax deduction exceeds the deferred tax asset) or in the Consolidated Statement of Earnings (if the deferred tax asset exceeds the tax deduction and no additional paid-in capital exists from previous awards).

See note T, "Stock-Based Compensation," on pages 103 to 106 for additional information.

INCOME TAXES

Income tax expense is based on reported income before income taxes. Deferred income taxes reflect the tax effect of temporary differences between asset and liability amounts that are recognized for financial reporting purposes and the amounts that are recognized for income tax purposes. These deferred taxes are measured by applying currently enacted tax laws. Valuation allowances are recognized to reduce deferred tax assets to the amount that will more likely than not be realized. In assessing the need for a valuation allowance, management considers all available evidence for each jurisdiction including past operating results, estimates of future taxable income and the feasibility of ongoing tax planning strategies. When the company changes its determination as to the amount of deferred tax assets that can be realized, the valuation allowance is adjusted with a corresponding impact to income tax expense in the period in which such determination is made.

The company recognizes tax liabilities when, despite the company's belief that its tax return positions are supportable, the company believes that certain positions may not be fully sustained upon review by tax authorities. Benefits from tax positions are measured at the largest amount of benefit that is greater than 50 percent likely of being realized upon settlement. The current portion of tax liabilities is included in taxes and the noncurrent portion of tax liabilities is included in other liabilities in the Consolidated Statement of Financial Position. To the extent that the final tax outcome of these matters is different than the amounts recorded, such differences impact income tax expense in the period in which such determination is made. Interest and penalties, if any, related to accrued liabilities for potential tax assessments are included in income tax expense.

TRANSLATION OF NON-U.S. CURRENCY AMOUNTS

Assets and liabilities of non-U.S. subsidiaries that have a local functional currency are translated to U.S. dollars at year-end exchange rates. Translation adjustments are recorded in accumulated gains and (losses) not affecting retained earnings in the Consolidated Statement of Stockholders' Equity. Income and expense items are translated at weighted-average rates of exchange prevailing during the year.

Management Discussion	18
Consolidated Statements	60
Notes	66
A-E	66
A. SIGNIFICANT ACCOUNTING POLICIES	66
B. ACCOUNTING CHANGES	76
C. ACQUISITIONS/DIVESTITURES	78
D. FAIR VALUE	84
E. FINANCIAL INSTRUMENTS (EXCLUDING	
DERIVATIVES)	85
F-J	86
K-Q	88
R-W	102

 JMS Job Number: 08-30758-3
 Printed: 24-Feb-2009;11:34:05
 (v.214)
 HTML Page: 57

 File: DISK114:[08ZDV3.08ZDV15803]30758-3-KW-19_ZDV15803.CHC
 Created: Feb 24 07:04 2009
 Chksum: 290998
 Folio: 73

 User: CARIASB
 EFW: 2189817
 Client: IBM CORPORATION
 Doc # 6

Inventories, plant, rental machines and other property—net and other non-monetary assets and liabilities of non-U.S. subsidiaries and branches that operate in U.S. dollars are translated at the approximate exchange rates prevailing when the company acquired the assets or liabilities. All other assets and liabilities denominated in a currency other than U.S. dollars are translated at year-end exchange rates with the transaction gain or loss recognized in other (income) and expense. Cost of sales and depreciation are translated at historical exchange rates. All other income and expense items are translated at the weighted-average rates of exchange prevailing during the year. These translation gains and losses are included in net income for the period in which exchange rates change.

DERIVATIVES

All derivatives are recognized in the Consolidated Statement of Financial Position at fair value and are reported in prepaid expenses and other current assets, investments and sundry assets, other accrued expenses and liabilities or other liabilities. Classification of each derivative as current or noncurrent is based upon whether the maturity of the instrument is less than or greater than 12 months. To qualify for hedge accounting in accordance with SFAS No. 133, "Accounting for Derivative Instruments and Hedging Activities," as amended by SFAS No. 138, "Accounting for Certain Derivative Instruments and Certain Hedging Activities," SFAS No. 149, "Amendment of Statement 133 on Derivative Instruments and Hedging Activities," and SFAS No. 155, "Accounting for Certain Hybrid Financial Instruments—An Amendment of FASB Statements No. 133 and140" (collectively, "SFAS No. 133"), the company requires that the instruments be effective in reducing the risk exposure that they are designated to hedge. For instruments that hedge cash flows, hedge effectiveness criteria also require that it be probable that the underlying transaction will occur. Instruments that meet established accounting criteria are formally designated as hedges. These criteria demonstrate that the derivative is expected to be highly effective at offsetting changes in fair value or cash flows of the underlying exposure both at inception of the hedging relationship and on an ongoing basis. The method of assessing hedge effectiveness and measuring hedge ineffectiveness is formally documented at hedge inception. The company assesses hedge effectiveness and measures hedge ineffectiveness at least quarterly throughout the designated hedge period.

The company applies hedge accounting in accordance with SFAS No. 133, whereby the company designates each derivative as a hedge of: (1) the fair value of a recognized financial asset or liability or of an unrecognized firm commitment (fair value hedge); (2) the variability of anticipated cash flows of a forecasted transaction or the cash flows to be received or paid related to a recognized financial asset or liability (cash flow hedge); or (3) a hedge of a long-term investment (net investment hedge) in a foreign operation. In addition, the company may enter into derivative contracts that economically hedge certain of its risks, even though hedge accounting does not apply or the company elects not to apply hedge accounting under SFAS No. 133. In these cases, there exists a natural hedging relationship in which changes in the fair value of the derivative, which are recognized currently in net income, act as an economic offset to changes in the fair value of the underlying hedged item(s).

Changes in the fair value of a derivative that is designated as a fair value hedge, along with offsetting changes in the fair value of the underlying hedged exposure, are recorded in earnings each period. For hedges of interest rate risk, the fair value adjustments are recorded as adjustments to interest expense and cost of financing in the Consolidated Statement of Earnings. For hedges of currency risk associated with recorded financial assets or liabilities, derivative fair value adjustments are recognized in other (income) and expense in the Consolidated Statement of Earnings. Changes in the fair value of a derivative that is designated as a cash flow hedge are recorded, net of applicable taxes, in the accumulated gains and (losses) not affecting retained earnings, a component of stockholders' equity. When net income is affected by the variability of the underlying cash flow, the applicable offsetting amount of the gain or loss from the derivative that is deferred in stockholders' equity is released to net income and reported in interest expense, cost, SG&A expense or other (income) and expense in the Consolidated Statement of Earnings based on the nature of the underlying cash flow hedged. Effectiveness for net investment hedging derivatives is measured on a spot-to-spot basis. The effective portion of changes in the fair value of net investment hedging derivatives and other non-derivative financial instruments designated as net investment hedges are recorded as foreign currency translation adjustments, net of applicable taxes, in the accumulated gains and (losses) not affecting retained earnings section of the Consolidated Statement of Stockholders' Equity. Changes in the fair value of the portion of a net investment hedging derivative excluded from the effectiveness assessment are recorded in interest expense.

When the underlying hedged item ceases to exist, all changes in the fair value of the derivative are included in net income each period until the instrument matures. When the derivative transaction ceases to exist, a hedged asset or liability is no longer adjusted for changes in its fair value except as required under other relevant accounting standards. Derivatives that are not designated as hedges, as well as changes in the fair value of derivatives that do not effectively offset changes in the fair value of the underlying hedged item throughout the designated hedge period (collectively, "ineffectiveness"), are recorded in net income each period and are reported in other (income) and expense.

The company reports cash flows arising from derivative financial instruments designated as fair value or cash flow hedges consistent with the classification of cash flows from the underlying hedged items that these derivatives are hedging. Accordingly, the cash flows associated with derivatives designated as fair value or cash flow hedges are classified in cash flows from operating activities in the Consolidated Statement of Cash Flows. Cash flows from derivatives

 JMS Job Number: 08-30758-3
 Printed: 24-Feb-2009;11:34:05
 (v.214)
 HTML Page: 58

 File: DISK114:[08ZDV3.08ZDV15803]30758-3-KW-19_ZDV15803.CHC
 Created: Feb 24 07:04 2009
 Chksum: 918503
 Folio: 74

 User: CARIASB
 EFW: 2189817
 Client: IBM CORPORATION
 Doc # 6

designated as net investment hedges and derivatives that do not qualify as hedges are reported in investing activities. For currency swaps designated as hedges of foreign currency denominated debt (included in the company's debt risk management program as addressed in note L, "Derivatives and Hedging Transactions," on pages 90 to 94), cash flows directly associated with the settlement of the principal element of these swaps are reported in payments to settle debt in the cash flow from financing activities section of the Consolidated Statement of Cash Flows.

FINANCIAL INSTRUMENTS

In determining the fair value of its financial instruments, the company uses a variety of methods and assumptions that are based on market conditions and risks existing at each balance sheet date. Refer to note E, "Financial Instruments (Excluding Derivatives)," on pages 85 and 86 for further information. All methods of assessing fair value result in a general approximation of value, and such value may never actually be realized.

FAIR VALUE MEASUREMENT

Exit prices are used to measure assets and liabilities that fall within the scope of SFAS No. 157, "Fair Value Measurements." Under SFAS No. 157, the company is required to classify certain assets and liabilities based on the following fair value hierarchy:

- Level 1—Quoted prices in active markets that are unadjusted and accessible at the measurement date for identical, unrestricted assets or liabilities;
- Level 2—Quoted prices for identical assets and liabilities in markets that are not active, quoted prices for similar assets
 and liabilities in active markets or financial instruments for which significant inputs are observable, either directly or
 indirectly; and
- Level 3—Prices or valuations that require inputs that are both significant to the fair value measurement and unobservable.

SFAS No. 157 requires the use of observable market data if such data is available without undue cost and effort.

When available, the company uses unadjusted quoted market prices to measure the fair value and classifies such items within Level 1. If quoted market prices are not available, fair value is based upon internally developed models that use current market-based or independently-sourced market parameters such as interest rates and currency rates. Items valued using internally generated models are classified according to the lowest level input or value driver that is significant to the valuation.

The determination of fair value considers various factors including interest rate yield curves and time value underlying the financial instruments. For derivatives and debt securities, the company uses a discounted cash flow analysis using discount rates commensurate with the duration of the instrument. In the event of an other-than-temporary impairment of a nonpublic equity method investment, the company uses the net asset value of its investment in the investee adjusted using discounted cash flows for the company's estimate of the price that it would receive to sell the investment to a market participant that would consider all factors that would impact the investment's fair value.

In determining the fair value of financial instruments, the company considers certain market valuation adjustments to the 'base valuations' calculated using the methodologies described below for several parameters that market participants would consider in determining fair value.

- Counterparty credit risk adjustments are applied to financial instruments, where the base valuation uses market parameters based on an AA (or equivalent) credit rating. Due to the fact that not all counterparties have a AA (or equivalent) credit rating, it is necessary to take into account the actual credit risk of a counterparty as observed in the credit default swap market to determine the true fair value of such an instrument.
- Credit risk adjustments are applied to reflect the company's own credit risk when valuing all liabilities measured at fair value. The methodology is consistent with that applied in developing counterparty credit risk adjustments, but incorporates the company's own credit risk as observed in the credit default swap market.

Certain assets are measured at fair value on a nonrecurring basis. These assets include equity method investments that are recognized at fair value at the end of the period to the extent that they are deemed to be other-than-temporarily impaired. Certain assets that are measured at fair value on a recurring basis can be subject to nonrecurring fair value measurements. These assets include public cost method investments that are deemed to be other-than-temporarily impaired.

CASH EQUIVALENTS

All highly liquid investments with maturities of three months or less at the date of purchase are considered to be cash equivalents.

Management Discussion Consolidated Statements	18 60
Notes	66
A-E	66
A. SIGNIFICANT ACCOUNTING POLICIES	66
B. ACCOUNTING CHANGES	76
C. ACQUISITIONS/DIVESTITURES	78
D. FAIR VALUE	84
E. FINANCIAL INSTRUMENTS (EXCLUDING	
DERIVATIVES)	85
F-J	86
K-Q	88
R-W	102

 JMS Job Number: 08-30758-3
 Printed: 24-Feb-2009;11:34:05
 (v.214)
 HTML Page: 59

 File: DISK114:[08ZDV3.08ZDV15803]30758-3-KW-19_ZDV15803.CHC
 Created: Feb 24 07:04 2009
 Chksum: 501573
 Folio: 75

 User: CARIASB
 EFW: 2189817
 Client: IBM CORPORATION
 Doc # 6

MARKETABLE SECURITIES

Debt securities included in current assets represent securities that are expected to be realized in cash within one year of the balance sheet date. Long-term debt securities that are not expected to be realized in cash within one year and alliance equity securities that are within the scope of SFAS No. 115, "Accounting for Certain Investments in Debt and Equity Securities," are included in investments and sundry assets. Those securities are considered available for sale and are reported at fair value with unrealized gains and losses, net of applicable taxes, recorded in accumulated gains and (losses) not affecting retained earnings within stockholders' equity. Realized gains and losses are calculated based on the specific identification method. Other-than-temporary declines in market value from original cost are charged to other (income) and expense in the period in which the loss occurs. In determining whether an other-than-temporary decline in the market value has occurred, the company considers the duration that, and extent to which, the fair value of the investment is below its cost. Realized gains and losses also are included in other (income) and expense in the Consolidated Statement of Earnings.

INVENTORIES

Raw materials, work in process and finished goods are stated at the lower of average cost or market. In accordance with SFAS No. 95, "Statement of Cash Flows," cash flows related to the sale of inventories are reflected in net cash from operating activities from continuing operations in the Consolidated Statement of Cash Flows.

ALLOWANCE FOR UNCOLLECTIBLE RECEIVABLES

Trade

An allowance for uncollectible trade receivables is estimated based on a combination of write-off history, aging analysis and any specific, known troubled accounts.

Financing

Financing receivables include sales-type leases, direct financing leases and loans. The methodologies that the company uses to calculate both its specific and its unallocated reserves, which are applied consistently to its different portfolios are as follows:

SPECIFIC—The company reviews all financing account receivables considered at risk on a quarterly basis. The review primarily consists of an analysis based upon current information available about the client, such as financial statements, news reports, published credit ratings, current market-implied credit analysis, as well as the current economic environment, collateral net of repossession cost and prior collection history. For loans that are collateral dependent, impairment is measured using the fair value of the collateral when foreclosure is probable. Using this information, the company determines the expected cash flow for the receivable and calculates a recommended estimate of the potential loss and the probability of loss. For those accounts in which the loss is probable, the company records a specific reserve.

UNALLOCATED—The company records an unallocated reserve that is calculated by applying a reserve rate to its different portfolios, excluding accounts that have been specifically reserved. This reserve rate is based upon credit rating, probability of default, term, asset characteristics and loss history.

Receivable losses are charged against the allowance when management believes the uncollectibility of the receivable is confirmed. Subsequent recoveries, if any, are credited to the allowance.

Certain receivables for which the company recorded specific reserves may also be placed on non-accrual status. Non-accrual assets are those receivables (impaired loans or non-performing leases) with specific reserves and other accounts for which it is likely that the company will be unable to collect all amounts due according to original terms of the lease or loan agreement. Income recognition is discontinued on these receivables. Cash collections are first applied as a reduction to principal outstanding. Any cash received in excess of principal payments outstanding is recognized as interest income. Receivables may be removed from non-accrual status, if appropriate, based upon changes in client circumstances.

ESTIMATED RESIDUAL VALUES OF LEASE ASSETS

The recorded residual values of the company's lease assets are estimated at the inception of the lease to be the expected fair value of the assets at the end of the lease term. The company periodically reassesses the realizable value of its lease residual values. Any anticipated increases in specific future residual values are not recognized before realization through remarketing efforts. Anticipated decreases in specific future residual values that are considered to be other-than-temporary are recognized immediately upon identification and are recorded as an adjustment to the residual-value estimate. For sales-type and direct financing leases, this reduction lowers the recorded net investment and is recognized as a loss charged to financing income in the period in which the estimate is changed, as well as an adjustment to unearned income to reduce future-period financing income.

COMMON STOCK

Common stock refers to the \$.20 par value per share capital stock as designated in the company's Certificate of Incorporation. Treasury stock is accounted for using the cost method. When treasury stock is reissued, the value is computed and recorded using a weighted-average basis.

 JMS Job Number:
 08-30758-3
 Printed:
 24-Feb-2009;11:34:05
 (v.214)
 HTML Page:
 60

 File:
 DISK114:[08ZDV3.08ZDV15803]30758-3-KW-19_ZDV15803.CHC
 Created:
 Feb 24 07:04 2009
 Chksum:
 83162
 Folio:
 76

 User:
 CARIASB
 EFW:
 2189817
 Client:
 IBM CORPORATION
 Doc # 6

EARNINGS PER SHARE OF COMMON STOCK

Basic earnings per share of common stock is computed by dividing net income by the weighted-average number of common shares outstanding for the period. Diluted earnings per share of common stock reflects the maximum potential dilution that could occur if securities or other contracts to issue common stock were exercised or converted into common stock and would then share in the net income of the company. See note R, "Earnings Per Share of Common Stock," on page 102 for additional information.

Note B. Accounting Changes

NEW STANDARDS TO BE IMPLEMENTED

In December 2008, the FASB issued FASB Staff Position (FSP) Financial Accounting Standard (FAS) 132(R)-1 "Employers' Disclosures about Postretirement Benefit Plan Assets". This FSP amends SFAS No. 132(R), "Employers' Disclosures about Pensions and Other Postretirement Benefits" to require more detailed disclosures about the fair value measurements of employers' plan assets including (a) investment policies and strategies; (b) major categories of plan assets; (c) information about valuation techniques and inputs to those techniques, including the fair value hierarchy classifications (as defined by SFAS No. 157) of the major categories of plan assets; (d) the effects of fair value measurements using significant unobservable inputs (Level 3) on changes in plan assets; and (e) significant concentrations of risk within plan assets. The disclosures required by the FSP will be made in the December 31, 2009 Consolidated Financial Statements. This Statement does not impact the consolidated financial results as it is disclosure-only in nature.

In November 2008, the FASB ratified the Emerging Issues Task Force (EITF) Issue 08-7, "Accounting for Defensive Intangible Assets". A defensive intangible asset is an asset acquired in a business combination or in an asset acquisition that an entity does not intend to actively use. According to the guidance, defensive intangible assets are considered to be a separate unit of account and valued based on their highest and best use from the perspective of an external market participant. EITF 08-7 is effective January 1, 2009. The adoption of this EITF issue is not expected to have an impact on the Consolidated Financial Statements.

In June 2008, the FASB issued FSP EITF 03-6-1, "Determining Whether Instruments Granted in Share-Based Payment Transactions Are Participating Securities," which will become effective in 2009 via retrospective application. Under the FSP, unvested share-based payment awards that contain non-forfeitable rights to dividends or dividend equivalents are participating securities and, therefore, are included in computing earnings per share (EPS) pursuant to the two-class method. The two-class method determines earnings per share for each class of common stock and participating securities according to dividends or dividend equivalents and their respective participation rights in undistributed earnings. Restricted Stock Units (RSUs) granted to employees prior to December 31, 2007 are considered participating securities as they receive non-forfeitable dividend equivalents at the same rate as common stock. RSUs granted after December 31, 2007 do not receive dividend equivalents and are not considered participating securities. The company will adopt the FSP in fiscal year 2009. The implementation of the FSP is expected to decrease diluted EPS by \$0.04 and \$0.03 for the years ended December 31, 2008 and December 31, 2007, respectively. Basic EPS is expected to decrease by \$0.05 in each of the years ended December 31, 2008 and 2007.

In March 2008, the FASB issued SFAS No. 161, "Disclosures about Derivative Instruments and Hedging Activities—an amendment of FASB Statement No. 133." SFAS No. 161 expands the current disclosure requirements of SFAS No. 133, "Accounting for Derivative Instruments and Hedging Activities," such that entities must now provide enhanced disclosures on a quarterly basis regarding how and why the entity uses derivatives; how derivatives and related hedged items are accounted for under SFAS No. 133 and how derivatives and related hedged items affect the entity's financial position, financial results and cash flow. Pursuant to the transition provisions of the Statement, the company will adopt SFAS No. 161 in fiscal year 2009 and will present the required disclosures in the prescribed format on a prospective basis. This Statement does not impact the consolidated financial results as it is disclosure-only in nature.

In February 2008, the FASB issued FSP FAS 157-2, "Effective Date of FASB Statement No. 157." FSP FAS 157-2 delayed the effective date of SFAS No. 157 "Fair Value Measurements" from 2008 to 2009 for all nonfinancial assets and nonfinancial liabilities, except those that are recognized or disclosed at fair value in the financial statements on a recurring basis (at least annually). The adoption of the provisions of SFAS No. 157 related to nonfinancial assets and nonfinancial liabilities is not expected to have a material impact on the Consolidated Financial Statements. See the "Standards Implemented" section of this note for a further discussion of SFAS No. 157.

In December 2007, the FASB issued SFAS No. 160, "Noncontrolling Interests in Consolidated Financial Statements—an amendment of ARB No. 51." This Statement requires that the noncontrolling interest in the equity of a subsidiary be accounted for and reported as equity, provides revised guidance on the treatment of net income and losses attributable to the noncontrolling interest and changes in ownership interests in a subsidiary and requires additional disclosures that

Management Discussion	18
Consolidated Statements	60
Notes	66
A-E	66
A. SIGNIFICANT ACCOUNTING POLICIES	66
B. ACCOUNTING CHANGES	76
C. ACQUISITIONS/DIVESTITURES	78
D. FAIR VALUE	84
E. FINANCIAL INSTRUMENTS (EXCLUDING	
DERIVATIVES)	85
F-J	86
K-Q	88
R-W	102

 JMS Job Number: 08-30758-3
 Printed: 24-Feb-2009;11:34:05
 (v.214)
 HTML Page: 61

 File: DISK114:[08ZDV3.08ZDV15803]30758-3-KW-19_ZDV15803.CHC
 Created: Feb 24 07:04 2009
 Chksum: 181774
 Folio: 77

 User: CARIASB
 EFW: 2189817
 Client: IBM CORPORATION
 Doc # 6

identify and distinguish between the interests of the controlling and noncontrolling owners. Pursuant to the transition provisions of SFAS No. 160, the company will adopt the Statement on January 1, 2009 via retrospective application of the presentation and disclosure requirements. The company does not expect the adoption of this Statement to have a material effect on the Consolidated Financial Statements.

In December 2007, the FASB issued SFAS No. 141(R), "Business Combinations," which will become effective in 2009 via prospective application to business combinations. This Statement requires that the acquisition method of accounting be applied to a broader set of business combinations, amends the definition of a business combination, provides a definition of a business, requires an acquirer to recognize an acquired business at its fair value at the acquisition date and requires the assets and liabilities assumed in a business combination to be measured and recognized at their fair values as of the acquisition date (with limited exceptions). The company will adopt this Statement in fiscal year 2009 and its effects on future periods will depend on the nature and significance of business combinations subject to this statement.

STANDARDS IMPLEMENTED

In September 2006, the FASB finalized SFAS No. 157 which became effective January 1, 2008 except as amended by FSP FAS 157-2 as previously described and FSP FAS 157-1 and FSP FAS 157-3 as discussed below. This Statement defines fair value, establishes a framework for measuring fair value and expands disclosures about fair value measurements; however, it does not require any new fair value measurements. On January 1, 2008, the provisions of this Statement were applied prospectively to fair value measurements and disclosures of (a) financial assets and financial liabilities and (b) nonfinancial assets and nonfinancial liabilities which are recognized or disclosed at fair value in the financial statements on a recurring basis (at least annually). The adoption of this Statement did not have a material effect on the Consolidated Financial Statements for fair value measurements made for the year ended December 31, 2008. See note D, "Fair Value," on page 84 for additional information.

In February 2008, the FASB issued FSP FAS 157-1, "Application of FASB Statement No. 157 to FASB Statement No. 13 and Other Accounting Pronouncements That Address Fair Value Measurements for Purposes of Lease Classification or Measurement under Statement 13". FSP FAS 157-1 removed leasing from the scope of SFAS No. 157. In October 2008, the FASB issued FSP FAS 157-3, "Determining the Fair Value of a Financial Asset When the Market for That Asset is Not Active". FSP FAS 157-3 clarified the application of SFAS 157 in a market that is not active and provided an example to illustrate key considerations in determining the fair value of a financial asset when the market for that financial asset is not active. FSP FAS 157-3 became effective immediately upon issuance, and its adoption did not have an effect on the Consolidated Financial Statements.

In February 2007, the FASB issued SFAS No. 159, "The Fair Value Option for Financial Assets and Financial Liabilities, Including an amendment of FASB Statement No. 115," which became effective January 1, 2008. SFAS No. 159 permits entities to measure eligible financial assets, financial liabilities and firm commitments at fair value, on an instrument-by-instrument basis, that are otherwise not permitted to be accounted for at fair value under other generally accepted accounting principles. The fair value measurement election is irrevocable and subsequent changes in fair value must be recorded in earnings. The company adopted this Statement as of January 1, 2008 but has not applied the fair value option to any eligible assets or liabilities. Thus, the adoption of this Statement did not affect the Consolidated Financial Statements.

In the first quarter of 2007, the company adopted SFAS No. 156, "Accounting for Servicing of Financial Assets—an amendment of FASB Statement No. 140," that provides guidance on accounting for separately recognized servicing assets and servicing liabilities. In accordance with the provisions of SFAS No. 156, separately recognized servicing assets and servicing liabilities must be initially measured at fair value, if practicable. Subsequent to initial recognition, the company may use either the amortization method or the fair value measurement method to account for servicing assets and servicing liabilities within the scope of this Statement. The adoption of this Statement did not have a material effect on the Consolidated Financial Statements.

On January 1, 2007, the company adopted SFAS No. 155, "Accounting for Certain Hybrid Financial Instruments—an amendment of FASB Statements No. 133 and 140," which permits fair value remeasurement for any hybrid financial instrument that contains an embedded derivative that otherwise would require bifurcation in accordance with the provisions of SFAS No. 133, "Accounting for Derivative Instruments and Hedging Activities." The adoption of this Statement did not have a material effect on the Consolidated Financial Statements.

The company adopted FASB Interpretation No. 48, "Accounting for Uncertainty in Income Taxes—an Interpretation of FASB Statement No. 109" (FIN 48) on January 1, 2007. FIN 48 clarifies the accounting and reporting for uncertainties in income tax law. This Interpretation prescribes a comprehensive model for the financial statement recognition, measurement, presentation and disclosure of uncertain tax positions taken or expected to be taken in income tax returns. The cumulative effect of adopting FIN 48 was a decrease in tax reserves and an increase of \$117 million to the January 1, 2007 retained earnings balance.

 JMS Job Number: 08-30758-3
 Printed: 24-Feb-2009;11:34:05
 (v.214)
 HTML Page: 62

 File: DISK114:[08ZDV3.08ZDV15803]30758-3-KW-19_ZDV15803.CHC
 Created: Feb 24 07:04 2009
 Chksum: 914251
 Folio: 78

 User: CARIASB
 EFW: 2189817
 EFW: Disk CORPORATION
 Doc # 6

Effective December 31, 2006, the company adopted SFAS No. 158, "Employer's Accounting for Defined Benefit Pension and Other Postretirement Plans, an Amendment of FASB Statements No. 87, 88, 106 and 132(R)," which requires the recognition of the funded status of the retirement-related benefit plans in the Consolidated Statement of Financial Position and the recognition of the changes in that funded status in the year in which the changes occur through gains and (losses) not affecting retained earnings, net of applicable tax effects. The provisions of SFAS No. 158 were adopted pursuant to the transition provisions therein. The company measures defined benefit plan assets and obligations as of December 31 and SFAS No. 158 did not affect the company's existing valuation practices. The adoption of SFAS No. 158 had a significant non-cash impact on the company's 2006 reported financial position and stockholders' equity, reducing equity by \$9.5 billion, net of tax. The adoption of SFAS No. 158 had no impact on the company's existing debt covenants, credit ratings or financial flexibility.

In September 2006, the Securities and Exchange Commission (SEC) issued Staff Accounting Bulletin (SAB) No. 108, codified as SAB Topic 1.N, "Considering the Effects of Prior Year Misstatements when Quantifying Misstatements in Current Year Financial Statements." SAB No. 108 describes the approach that should be used to quantify the materiality of a misstatement and provides guidance for correcting prior-year errors. The company early adopted SAB No. 108 in the third quarter of 2006 and accordingly, follows SAB No. 108 requirements when quantifying financial statement misstatements. The adoption of SAB No. 108 did not require any changes to the Consolidated Financial Statements.

In the third quarter of 2006, the company adopted FSP FIN 46(R)-6, "Determining the Variability to Be Considered in Applying FASB Interpretation No. 46(R)." FSP FIN No. 46(R)-6 clarifies that the variability to be considered in applying FASB Interpretation 46(R) shall be based on an analysis of the design of the variable interest entity. The adoption of this FSP did not have a material effect on the Consolidated Financial Statements.

In the first quarter of 2006, the company adopted SFAS No. 154, "Accounting Changes and Error Corrections—a replacement of APB Opinion No. 20 and FASB Statement No. 3." SFAS No. 154 changed the requirements for the accounting for and reporting of a voluntary change in accounting principle. The adoption of this statement did not affect the Consolidated Financial Statements.

Beginning January 2006, the company adopted SFAS No. 151, "Inventory Costs—an amendment of ARB No. 43, Chapter 4." SFAS No. 151 requires certain abnormal expenditures to be recognized as expenses in the current period versus being capitalized in inventory. It also requires that the amount of fixed production overhead allocated to inventory be based on the normal capacity of the production facilities. The adoption of this statement did not have a material effect on the Consolidated Financial Statements.

Note C. Acquisitions/Divestitures

ACQUISITIONS

2008

In 2008, the company completed 15 acquisitions at an aggregate cost of \$6,796 million. The Cognos, Inc. and Telelogic AB acquisitions are shown separately given their significant purchase prices.

COGNOS, INC. (COGNOS) – On January 31, 2008, the company acquired 100 percent of the outstanding common shares of Cognos for consideration of \$5,021 million consisting of \$4,998 million of cash and \$24 million of equity instruments. Through this acquisition, IBM and Cognos will become a leading provider of technology and services for business intelligence and performance management, delivering the industry's most complete, open standards-based platform with the broadest range of expertise to help companies expand the value of their information, optimize their business processes and maximize performance across their enterprises. The company acquired Cognos to accelerate its Information on Demand strategy, a cross-company initiative that combines the company's strength in information integration, content and data management and business consulting services to unlock the business value of information. Cognos was integrated into the Software segment upon acquisition, and goodwill, as reflected in the table on page 79, has been entirely assigned to the Software segment. It is expected that 20-30 percent of the goodwill will be deductible for tax purposes. The overall weighted-average useful life of the intangible assets acquired, excluding goodwill, is 6.5 years.

Management Discussion Consolidated Statements	18 60
Notes	66
A-E	66
A. SIGNIFICANT ACCOUNTING POLICIES	66
B. ACCOUNTING CHANGES	76
C. ACQUISITIONS/DIVESTITURES	78
D. FAIR VALUE	84
E. FINANCIAL INSTRUMENTS (EXCLUDING	
DERIVATIVES)	85
F-J	86
K-O	88
R-Ŵ	102

TELELOGIC, AB (TELELOGIC) – On April 3, 2008, IBM acquired 100 percent of the outstanding common shares of Telelogic for cash consideration of \$885 million. Telelogic is a leading global provider of solutions that enable organizations to align the development of products, complex systems and software with business objectives and customer needs. This results in improved quality and predictability, while reducing time-to-market and overall costs. Clients will benefit from the combined technologies and services of both companies, providing them a wider range of software and system development capabilities used to build complex systems. Telelogic was integrated into the Software segment upon acquisition, and goodwill, as reflected in the table below has been entirely assigned to the Software segment. Substantially all of the goodwill is not deductible for tax purposes. The overall weighted-average useful life of the intangible assets acquired, excluding

OTHER ACQUISITIONS – The company acquired 13 additional companies at an aggregate cost of \$889 million that are presented in the table below as "Other Acquisitions."

goodwill, is 7.0 years.

The Software segment completed eight other acquisitions, seven of which were privately held companies: in the first quarter; AptSoft Corporation, Solid Information Technology, Net Integration Technologies Inc., and Encentuate, Inc; in the second quarter; Infodyne, Beijing Super Info and FilesX. In the fourth quarter, ILOG S.A. (ILOG), a publicly held company, was acquired for \$295 million. ILOG adds significant capability across the company's entire software platform and bolsters its existing rules management offerings.

Global Technology Services (GTS) completed one acquisition in the first quarter: Arsenal Digital Solutions, a privately held company. Arsenal provides global clients with security rich information protection services designed to handle increasing data retention requirements.

Global Business Services (GBS) completed one acquisition in the first quarter: u9consult, a privately held company. u9consult complements the company's existing capabilities in value chain consulting.

Systems and Technology completed three acquisitions: in the second quarter; Diligent Technologies Corporation and Platform Solutions, Inc (PSI), both privately held companies. Diligent will be an important component of IBM's New Enterprise Data Center model, which helps clients improve IT efficiency and facilitates the rapid deployment of new IT services for future business growth. PSI's technologies and skills, along with its intellectual capital, will be integrated into the company's mainframe product engineering cycles and future product plans. In the second quarter, \$24 million of the purchase price of PSI was attributed to the settlement of a preexisting lawsuit between IBM and PSI and recorded in SG&A expense. See note O, "Contingencies and Commitments," on pages 97 to 99 for additional information regarding this litigation. Also, the company recorded a \$24 million in-process research and development (IPR&D) charge related to this acquisition in the second quarter. The acquisition of Transitive Corporation (Transitive) was completed in the fourth quarter. Transitive's cross-platform technology will allow clients to consolidate their Linux-based applications onto the IBM systems that make the most sense for their business needs.

Purchase price consideration for the "Other Acquisitions" was paid all in cash. All acquisitions are reported in the Consolidated Statement of Cash Flows net of acquired cash and cash equivalents.

2008 ACQUISITIONS (\$ IN MILLIONS)	Amortization Life (in Years)	Cognos*	Telelogic*	Other Acquisitions
Current assets		\$ 504	\$ 242	\$ 185
Fixed assets/noncurrent		126	7	75
Intangible assets:				
Goodwill	N/A	4,207	690	676
Completed technology	3 to 7	534	108	94
Client relationships	3 to 7	512	127	39
In-process R&D	N/A	_	_	24
Other	3 to 7	78	15	19
Total assets acquired		5,960	1,189	1,112
Current liabilities		(798)	(141)	(233)
Noncurrent liabilities		(141)	(163)	(14)
Total liabilities assumed		(939)	(304)	(247)
Settlement of preexisting litigation				24
TOTAL PURCHASE PRIČE		\$ 5,021	\$ 885	\$ 889

^{*} Purchase price allocation at December 31, 2008 reflects immaterial adjustments from the September 30, 2008 balances. N/A–Not applicable

 JMS Job Number: 08-30758-3
 Printed: 24-Feb-2009;11:34:05
 (v.214)
 HTML Page: 64

 File: DISK114:[08ZDV3.08ZDV15803]30758-3-KW-21_ZDV15803.CHC
 Created: Feb 21 08:24 2009
 Chksum: 986721
 Folio: 80

 User: CARIASB
 EFW: 2189817
 Client: IBM CORPORATION
 Doc # 6

The table on page 79 reflects the purchase price related to these acquisitions and the resulting purchase price allocations as of December 31, 2008.

The acquisitions were accounted for as purchase transactions, and accordingly, the assets and liabilities of the acquired entities were recorded at their estimated fair values at the date of acquisition. The primary items that generated the goodwill are the value of the synergies between the acquired companies and IBM and the acquired assembled workforce, neither of which qualify as an amortizable intangible asset. For the "Other Acquisitions," the overall weighted-average life of the identified amortizable intangible assets acquired is 4.3 years. With the exception of goodwill, these identified intangible assets will be amortized on a straight-line basis over their useful lives. Goodwill of \$676 million has been assigned to the Software (\$328 million), Global Technology Services (\$68 million) and Systems and Technology (\$280 million) segments. Substantially, all of the goodwill related to "Other Acquisitions" is not deductible for tax purposes.

See note A, "Significant Accounting Policies," on page 70 for further description of the company's accounting policies related to business combinations and intangible assets, including goodwill.

2007

In 2007, the company completed 12 acquisitions at an aggregate cost of \$1,144 million.

The Software segment completed six acquisitions: in the first quarter, Consul Risk Management International BV and Vallent Corporation, both privately held companies. Four acquisitions were completed in the third quarter: Watchfire Corporation, WebDialogs Inc. and Princeton Softech Inc., all privately held companies, and DataMirror Corporation, a publicly held company. Each acquisition further complemented and enhanced the software product portfolio.

Global Technology Services completed four acquisitions: in the first quarter, Softek Storage Solutions Corporation (Softek) and DM Information Systems, Ltd. (DMIS), both privately held companies. Two acquisitions were completed in the fourth quarter: Novus Consulting Group, Inc. and Serbian Business Systems, both privately held companies. Softek augments the company's unified data mobility offerings and worldwide delivery expertise for managing data in storage array, host and virtualized IT environments. DMIS will enhance and complement the Technology Service offerings. Novus CG, a storage solution company, will provide improved access to business information, enable stronger regulatory and corporate compliance and improve overall information technology performance. Serbian Business Systems establishes the company's maintenance and technical support services business in Serbia.

Global Business Services completed one acquisition in the fourth quarter: IT Gruppen AS, which will add to the company's presence in the retail and media sectors.

Systems and Technology completed one acquisition in the fourth quarter: XIV, Ltd., a privately held company focused on storage systems technology.

Purchase price consideration was paid in cash. These acquisitions are reported in the Consolidated Statement of Cash Flows net of acquired cash and cash equivalents.

The table on page 81 reflects the purchase price related to these acquisitions and the resulting purchase price allocations as of December 31, 2007.

The acquisitions were accounted for as purchase transactions, and accordingly, the assets and liabilities of the acquired entities were recorded at their estimated fair values at the date of acquisition. The primary items that generated the goodwill are the value of the synergies between the acquired companies and IBM and the acquired assembled workforce, neither of which qualify as an amortizable intangible asset. Substantially all of the goodwill is not deductible for tax purposes. The overall weighted-average life of the identified amortizable intangible assets acquired is 5.4 years. With the exception of goodwill, these identified intangible assets will be amortized over their useful lives. Goodwill of \$999 million was assigned to the Software (\$639 million), Global Business Services (\$14 million), Global Technology Services (\$76 million) and Systems and Technology (\$269 million) segments.

Management Discussion	18
Consolidated Statements	60
Notes	66
A–E	66
A. SIGNIFICANT ACCOUNTING POLICIES	66
B. ACCOUNTING CHANGES	76
C. ACQUISITIONS/DIVESTITURES	78
D. FAIR VALUE	84
E. FINANCIAL INSTRUMENTS (EXCLUDING	
DERIVATIVES)	85
F-J	86
K-Q	88
R-W	102

 JMS Job Number:
 08-30758-3
 Printed:
 24-Feb-2009;11:34:05
 (v.214)
 HTML Page:
 65

 File:
 DISK114:[08ZDV3.08ZDV15803]30758-3-KW-21_ZDV15803.CHC
 Created:
 Feb 21 08:24 2009
 Chksum:
 1019724
 Folio:
 81

 User:
 CARIASB
 EFW:
 2189817
 Client:
 IBM CORPORATION
 Doc # 6

2007 ACQUISITIONS (\$ IN MILLIONS)	Amortization Life (in Years)	Acan	isitions
Current assets	Die (in Tears)	\$	184
Fixed assets/noncurrent			31
Intangible assets:			
Goodwill	N/A		999
Completed technology	3 to 7		93
Client relationships	3 to 7		91
Other	2 to 5		17
Total assets acquired			1,415
Current liabilities		_	(136)
Noncurrent liabilities			(135)
Total liabilities assumed			(271)
TOTAL PURCHASE PRICE		\$	1,144

N/A-Not applicable

2006

In 2006, the company completed 13 acquisitions at an aggregate cost of \$4,817 million, which was paid in cash. The cost of these acquisitions are reported in the Consolidated Statement of Cash Flows net of acquired cash and cash equivalents. The tables on pages 82 and 83 represent the purchase price allocations for all of the 2006 acquisitions. The Micromuse Inc., FileNet Corporation, Internet Security Systems, Inc. and MRO Software, Inc. acquisitions are shown separately given their significant purchase prices.

MICROMUSE, INC. – On February 15, 2006, the company acquired 100 percent of the outstanding common shares of Micromuse, Inc. for cash consideration of \$862 million. Micromuse is a leading provider of network management software used by banks, telecommunications carriers, governments, retailers and other organizations to monitor and manage their sophisticated technology infrastructures. The software helps customers manage increasingly complex IT systems that support the proliferation of voice, data and video traffic due to the growing adoption of voice over IP (VoIP)-based audio and video services delivered over the Internet. The combination of Micromuse's software and the company's IT services management technology can provide a comprehensive approach to help customers reduce the complexity of their IT environments, lower operational costs and address compliance mandates. Micromuse was integrated into the Software segment upon acquisition and goodwill, as reflected in the table on page 82, has been entirely assigned to the Software segment. The overall weighted-average useful life of the intangible assets purchased, excluding goodwill, is 4.0 years.

In the fourth quarter of 2006, as a result of completing the integration of Micromuse's legal and intercompany structure into the company's legal structure, the company recorded an increase in current assets and current liabilities with a corresponding offset in goodwill totaling \$137 million. These increases relate to an increase in both deferred tax assets and current tax liabilities. These adjustments are reflected in the table on page 82.

FILENET CORPORATION – On October 12, 2006, the company acquired 100 percent of the outstanding common shares of FileNet Corporation for cash consideration of \$1,609 million. FileNet is a leading provider of business process and content management solutions that help companies simplify critical and everyday decision making processes and give organizations a competitive advantage. The FileNet acquisition enhances the company's ability to meet increasing client demand for a combination of content- and process- centric business process management capabilities, which is driven by changing governance and compliance mandates, as well as the need to integrate content-centric business processes with enterprise applications. The company has integrated its business process management and service oriented architecture (SOA) technologies with the FileNet platform to allow customers to access content wherever it may reside and use it in the context of business processes. FileNet was integrated into the Software segment upon acquisition and goodwill, as reflected in the table on page 82, has been entirely assigned to the Software segment. The overall weighted-average useful life of the intangible assets purchased, excluding goodwill, is 5.9 years.

INTERNET SECURITY SYSTEMS, INC. – On October 20, 2006, the company acquired 100 percent of the outstanding common shares of Internet Security Systems, Inc. (ISS) for cash consideration of \$1,368 million. ISS provides security solutions to thousands of the world's leading companies and governments, helping to proactively protect against Internet threats across networks, desktops and servers. ISS software, appliances and services monitor and manage network

 JMS Job Number: 08-30758-3
 Printed: 24-Feb-2009;11:34:05
 (v.214)
 HTML Page: 66

 File: DISK114:[08ZDV3.08ZDV15803]30758-3-KW-21_ZDV15803.CHC
 Created: Feb 21 08:24 2009
 Chksum: 98646
 Folio: 82

 User: CARIASB
 EFW: 2189817
 Lient: IBM CORPORATION
 Doc # 6

vulnerabilities and rapidly respond in advance of potential threats. The acquisition advances the company's strategy to utilize IT services, software and consulting expertise to automate labor-based processes into standardized, software-based services that can help clients optimize and transform their businesses. ISS was integrated into the Global Technology Services segment upon acquisition and goodwill, as reflected in the table on page 83 has been entirely assigned to the Global Technology Services segment. The overall weighted-average useful life of the intangible assets purchased, excluding goodwill, is 5.6 years.

MRO SOFTWARE INC. – On October 5, 2006, the company acquired 100 percent of the outstanding common shares of MRO Software, Inc. for cash consideration of \$739 million. MRO's asset and service management software and consulting services are used by many of the world's top companies to effectively manage how they buy, maintain and retire assets—such as production equipment, facilities, transportation and information technology hardware and software—in a wide variety of industries including utilities, manufacturing, energy, pharmaceutical and telecommunications. The acquisition builds upon the company's strategy to leverage business consulting, IT services, and software to develop repeatable tools that help clients optimize and transform their business. MRO was integrated into the Software, Global Technology Services and Global Business Services segments upon acquisition and goodwill, as reflected in the table on page 83, has been assigned to the Software segment for \$337 million, Global Technology Services segment for \$49 million and Global Business Services segment for \$122 million. The overall weighted-average useful life of the intangible assets purchased, excluding goodwill, is 5.6 years.

OTHER ACQUISITIONS – The company acquired nine additional companies that are presented as "Other Acquisitions" in the table on page 83. Three of the acquisitions were Global Services-related companies: two were integrated into the Global Technology Services segment: Viacore, Inc. and Palisades Technology Partners, LLP; the third, Valchemy, Inc., was integrated into the Global Business Services segment. Six of the acquisitions were software-related companies that were integrated into the Software segment: Cims Lab; Language Analysis Systems, (LAS) Inc.; Buildforge; Unicorn Solutions, Inc.; Rembo Technology; and Webify Solutions. The purchase price allocations resulted in aggregate goodwill of \$211 million, of which \$161 million was assigned to the Software segment and \$51 million was assigned to the Global Technology Services segment. The overall weighted-average useful life of the intangible assets purchased in these acquisitions, excluding goodwill, is 3.4 years.

			Micromuse, Inc.		
2006 ACQUISITIONS (\$ IN MILLIONS)	Amortization Life (in Years)	Original Amount Disclosed in First Qtr. 2006	Purchase Adjustments*	Total Allocation	FileNet Corporation
Current assets		\$ 201	\$ 56	\$ 257	\$ 681
Fixed assets/noncurrent		8	_	8	69
Intangible assets:					
Goodwill	N/A	694	137	831	894
Completed technology	3 to 5	46	_	46	73
Client relationships	3 to 7	46		46	194
Other	2 to 4	4	_	4	55
In-process R&D	N/A	1		1	3
Total assets acquired		1,000	193	1,193	1,969
Current liabilities		(89)	(193)	(282)	(252)
Noncurrent liabilities		(49)		(49)	(108)
Total liabilities assumed		(138)	(193)	(331)	(360)
TOTAL PURCHASE PRICE		\$ 862	<u>\$</u>	\$ 862	\$ 1,609

^{*} Adjustments primarily relate to acquisition costs, deferred taxes and other accruals. N/A–Not applicable

Management Discussion Consolidated Statements Notes	18 60 66
A–E	66
A. SIGNIFICANT ACCOUNTING POLICIES	66
B. ACCOUNTING CHANGES	76
C. ACQUISITIONS/DIVESTITURES	78
D. FAIR VALUE	84
E. FINANCIAL INSTRUMENTS (EXCLUDING	
DERIVATIVES)	85
F-J	86
K-Q	88
R-W	102

 JMS Job Number: 08-30758-3
 Printed: 24-Feb-2009;11:34:05
 (v.214)
 HTML Page: 67

 File: DISK114:[08ZDV3.08ZDV15803]30758-3-KW-21_ZDV15803.CHC
 Created: Feb 21 08:24 2009
 Chksum: 810963
 Folio: 83

 User: CARIASB
 EFW: 2189817
 Client: IBM CORPORATION
 Doc # 6

2006 ACQUISITIONS (\$ IN MILLIONS)	Amortization Life (in Years)	Internet Security Systems, Inc.	MRO Software, Inc.	Other Acquisitions
Current assets		\$ 309	\$ 227	\$ 28
Fixed assets/noncurrent		62	20	4
Intangible assets:				
Goodwill	N/A	967	508	211
Completed technology	3 to 5	135	71	8
Client relationships	3 to 7	60	42	22
Other	2 to 4	21	4	4
In-process R&D	N/A	3	_	_
Total assets acquired		1,557	872	277
Current liabilities		(92)	(69)	(24)
Noncurrent liabilities		(97)	(64)	(13)
Total liabilities assumed		(189)	(133)	(37)
TOTAL PURCHASE PRICE		\$ 1,368	\$ 739	\$ 240

N/A-Not applicable

DIVESTITURES

2008

In the fourth quarter, the company announced the sale of certain processes, resources, assets and third-party contracts related to its core logistics operations to Geodis. As part of this transaction, the company will outsource its logistics operations to Geodis which will enable the company to leverage industry-leading skills and scale and improve the productivity of the company's supply chain. The company expects to record a gain when this transaction closes, which is anticipated to be in the first quarter of 2009.

2007

In January 2007, the company announced an agreement with Ricoh Company Limited (Ricoh), a publicly traded company, to form a joint venture company based on the Printing System Division (a division of the Systems and Technology segment).

The company initially created a wholly owned subsidiary, InfoPrint Solutions Company, LLC (InfoPrint), by contributing specific assets and liabilities from its printer business. The Printing Systems Division generated approximately \$1 billion of revenue in 2006. The InfoPrint portfolio includes solutions for production printing for enterprises and commercial printers as well as solutions for office workgroup environments and industrial segments. On June 1, 2007 (closing date), the company divested 51 percent of its interest in InfoPrint to Ricoh. The company will divest its remaining 49 percent ownership to Ricoh quarterly over the next three years from the closing date. At December 31, 2008, the company's ownership in InfoPrint was 24.4 percent.

The total consideration the company agreed to on January 24, 2007 (the date the definitive agreement was signed) was \$725 million which was paid in cash to the company on the closing date. The cash received was consideration for the initial 51 percent acquisition of InfoPrint by Ricoh as well as a prepayment for the remaining 49 percent to be acquired and certain royalties and services to be provided by the company to InfoPrint. Final consideration for this transaction will be determined at the end of the three-year period based upon the participation in the profits and losses recorded by the equity partners. The company evaluated its ownership and participation in InfoPrint under the requirements of FIN 46(R). The company concluded that InfoPrint met the requirements of a variable interest entity, the company is not the primary beneficiary of the entity and that deconsolidation of the applicable net assets was appropriate. The company's investment in InfoPrint will be accounted for under the equity method of accounting.

The company will provide maintenance services for one year, certain hardware products for three years and other information technology and business process services to InfoPrint for up to five years. The company assessed the fair value of these arrangements, and, as a result, deferred \$274 million of the proceeds. This amount will be recorded as revenue, primarily in the company's services segments, as services are provided to InfoPrint.

The royalty agreements are related to the use of certain of the company's trademarks for up to 10 years. The company assessed the fair value of these royalty agreements, and, as a result, deferred \$116 million of the proceeds. This amount will be recognized as intellectual property and custom development income as it is earned in subsequent periods.

Net assets contributed, transaction related expenses and provisions were \$90 million, resulting in an expected total pre-tax gain of \$245 million, of which \$81 million was recorded in other (income) and expense in the Consolidated Statement of Earnings in the second quarter of 2007.

The deferred pre-tax gain of \$164 million at the closing date was primarily related to: (1) the transfer of the company's remaining 49 percent interest in InfoPrint to Ricoh, and, (2) the transfer of certain maintenance services employees to InfoPrint. The company will recognize this amount over a three-year period as the remaining ownership interest is divested and the employees are transferred. The pre-tax gain will be recorded in other (income) and expense in the Consolidated Statement of Earnings.

JMS Job Number: 08-30758-3 Printed: 24-Feb-2009;11:34:05 HTML Page: 68 (v.214)Chksum: 912271 Folio: 84 Doc#6

File: DISK114:[08ZDV3.08ZDV15803]30758-3-KW-21_ZDV15803.CHC Created: Feb 21 08:24 2009 Client: IBM CORPORATION User: CARIASB EFW: 2189817

Note D. Fair Value

FINANCIAL ASSETS AND FINANCIAL LIABILITIES MEASURED AT FAIR VALUE ON A RECURRING

The following table presents the company's financial assets and financial liabilities that are measured at fair value on a recurring basis at December 31, 2008 consistent with the fair value hierarchy provisions of SFAS No. 157.

(\$ IN MILLIONS)

I	Level 1	1	Level 2	L	evel 3	Ne	tting(1)		Total
\$	1,950	\$	8,059	\$	_	\$	_	\$	10,009
	_		166				_		166
	56		1,834		_		(875)		1,015
	165		6		_		_		171
\$	2,171	\$	10,065	\$		\$	(875)	\$	11,361
	_		_						
\$	_	\$	2,116	\$	_	\$	(875)	\$	1,241
\$		\$	2,116	\$		\$	(875)	\$	1,241
	\$ \$ \$ \$	- 56	\$ 1,950 \$ 	\$ 1,950 \$ 8,059 166 56 1,834 165 6 \$ 2,171 \$ 10,065	\$ 1,950 \$ 8,059 \$	\$ 1,950 \$ 8,059 \$ — — 166 — 56 1,834 — 165 6 — \$ 2,171 \$ 10,065 \$ =	\$ 1,950 \$ 8,059 \$ — \$	\$ 1,950 \$ 8,059 \$ — \$ — — 166 — — 56 1,834 — (875) 165 6 — — \$ 2,171 \$ 10,065 \$ — \$ (875) \$ — \$ 2,116 \$ — \$ (875)	\$ 1,950 \$ 8,059 \$ — \$ — \$ — 166 — — — — — — — — — — — — — — — — —

- Represents netting of derivative exposures covered by a qualifying master netting agreement in accordance with FASB Interpretation No. 39, "Offsetting of Amounts Relating to Certain Contracts," and credit risk adjustments, if material.
- The gross balances of derivative assets contained within prepaid expenses and other current assets, and investments and sundry assets in the Consolidated Statement of Financial Position at December 31, 2008 are \$773 million and \$1,117 million, respectively.
- The gross balances of derivative liabilities contained within other accrued expenses and liabilities, and other liabilities in the Consolidated Statement of Financial Position at December 31, 2008 are \$1,414 million and \$702 million,

At December 31, 2008, the company did not have any assets or liabilities measured at fair value on a recurring basis using significant unobservable inputs (Level 3) in the Consolidated Statement of Financial Position.

ITEMS MEASURED AT FAIR VALUE ON A NONRECURRING BASIS

In the fourth quarter, the company recorded an other-than-temporary impairment of \$81 million for an equity method investment. The resulting investment which is classified as Level 3 in the fair value hierarchy was valued using a discounted cash flow model. The valuation inputs included an estimate of future cash flows, expectations about possible variations in the amount and timing of cash flows and a discount rate based on the risk-adjusted cost of capital. Potential results were assigned probabilities that resulted in a weighted average or most-likely discounted cash flow fair value as of December 31, 2008. The fair value of the investment after impairment was \$7 million at December 31, 2008.

Management Discussion	18
Consolidated Statements	60
Notes	66
A–E	66
A. SIGNIFICANT ACCOUNTING POLICIES	66
B. ACCOUNTING CHANGES	76
C. ACQUISITIONS/DIVESTITURES	78
D. FAIR VALUE	84
E. FINANCIAL INSTRUMENTS (EXCLUDING	
DERIVATIVES)	85
F-J	86
K-Q	88
R-W	102

 JMS Job Number: 08-30758-3
 Printed: 24-Feb-2009;11:34:05
 (v.214)
 HTML Page: 69

 File: DISK114:[08ZDV3.08ZDV15803]30758-3-KW-23_ZDV15803.CHC
 Created: Feb 22 07:47 2009
 Chksum: 692878
 Folio: 85

 User: CARIASB
 EFW: 2189817
 Client: IBM CORPORATION
 Doc # 6

Note E.

Financial Instruments (Excluding Derivatives)

FAIR VALUE OF FINANCIAL INSTRUMENTS

Cash and cash equivalents, debt and marketable equity securities and derivative financial instruments are recognized and measured at fair value in the company's financial statements. Notes and other accounts receivable and other investments are financial assets with carrying values that approximate fair value. Accounts payable, other accrued expenses and short-term debt are financial liabilities with carrying values that approximate fair value. In the absence of quoted prices in active markets, considerable judgment is required in developing estimates of fair value. Estimates are not necessarily indicative of the amounts the company could realize in a current market transaction. The following methods and assumptions are used to estimate fair values:

Loans and Long-term Receivables

Estimates of fair value are based on discounted future cash flows using current interest rates offered for similar loans to clients with similar credit ratings for the same remaining maturities.

Long-Term Debt

For publicly-traded debt, estimates of fair value are based on market prices. For other debt, fair value is estimated based on rates currently available to the company for debt with similar terms and remaining maturities. The carrying amount of long-term debt is \$22,689 million and \$23,039 million and the estimated fair value is \$23,351 million and \$26,544 million at December 31, 2008 and 2007, respectively.

DEBT AND MARKETABLE EQUITY SECURITIES

The following table summarizes the company's debt and marketable equity securities all of which are considered available-for-sale and recorded at fair value in the Consolidated Statement of Financial Position.

(\$ IN MILLIONS)	Fair Value			
At December 31:		2008	2007	
Cash and cash equivalents:*				
Time deposits and certificates of deposit	\$	4,805	\$	5,573
Commercial paper		3,194		3,375
Money market funds		1,950		3,632
Other securities		60		4
TOTAL	\$	10,009	\$	12,584
Debt securities—current:**	· 			
Commercial paper	\$	166	\$	_
Time deposits and certificates of deposit		_		782
Securities of other U.S. political subdivisions (states and municipalities)		_		283
Other securities		_		90
TOTAL	\$	166	\$	1,155
Debt securities—noncurrent:***	· 			
Securities of U.S. federal government and its agencies	\$	_	\$	106
Other securities		6		425
TOTAL	\$	6	\$	531
Non-equity method alliance investments***	\$	165	\$	746

^{*} Included within cash and cash equivalents in the Consolidated Statement of Financial Position.

Gross unrealized gains (before taxes) on debt securities were \$1 million and \$7 million at December 31, 2008 and 2007, respectively. Gross unrealized gains (before taxes) on marketable equity securities were \$31 million and \$545 million at December 31, 2008 and 2007, respectively. Gross unrealized losses (before taxes) on debt securities were immaterial to the Consolidated Financial Statements at December 31, 2008 and 2007. Gross unrealized losses (before taxes) on marketable equity securities were \$27 million and \$18 million at December 31, 2008 and 2007, respectively. Based on an evaluation of available evidence as of December 31, 2008, the company believes that unrealized losses on marketable equity securities are temporary and do not represent a need for an other-than-temporary impairment. See note N, "Stockholders' Equity Activity," on page 96 for net change in unrealized gains and losses on debt and marketable equity securities.

^{**} Reported as marketable securities within the Consolidated Statement of Financial Position.

^{***} Included within investments and sundry assets in the Consolidated Statement of Financial Position. See note I, "Investments and Sundry Assets," on page 87.

 JMS Job Number: 08-30758-3
 Printed: 24-Feb-2009;11:34:05
 (v.214)
 HTML Page: 70

 File: DISK114:[08ZDV3.08ZDV15803]30758-3-KW-23_ZDV15803.CHC
 Created: Feb 22 07:47 2009
 Chksum: 616962
 Folio: 86

 User: CARIASB
 EFW: 2189817
 Client: IBM CORPORATION
 Doc # 6

Proceeds from sales of debt securities and marketable equity securities were approximately \$787 million and \$286 million at December 31, 2008 and 2007, respectively. The gross realized gains and losses (before taxes) on these sales totaled \$182 million and \$13 million, respectively in 2008. The gross realized gains and losses (before taxes) on these sales totaled \$85 million and \$3 million, respectively, in 2007.

The contractual maturities of substantially all available-for-sale debt securities are due in less than one year at December 31, 2008.

Note F. Inventories

(\$ IN MILLIONS) At December 31:	2008	2007
Finished goods	\$ 524	\$ 668
Work in process and raw materials	2,176	1,996
TOTAL	\$ 2,701	\$ 2,664

Note G. Financing Receivables

(\$ IN MILLIONS) At December 31:	2008	2007
Current:		
Net investment in sales-type and direct financing leases	\$ 4,226	\$ 4,746
Commercial financing receivables	5,781	6,263
Client loan receivables	4,861	4,652
Installment payment receivables	608	629
TOTAL	\$ 15,477	\$ 16,289
Noncurrent:		
Net investment in sales-type and direct financing leases	\$ 5,938	\$ 6,085
Commercial financing receivables	94	113
Client loan receivables	4,718	4,931
Installment payment receivables	433	474
TOTAL	\$ 11,183	\$ 11,603

Net investment in sales-type and direct financing leases is for leases that relate principally to the company's equipment and are for terms ranging from two to seven years. Net investment in sales-type and direct financing leases includes unguaranteed residual values of \$916 million and \$915 million at December 31, 2008 and 2007, respectively, and is reflected net of unearned income of \$1,049 million and \$1,016 million and of allowance for uncollectible accounts receivable of \$217 million and \$127 million at those dates, respectively. Scheduled maturities of minimum lease payments outstanding at December 31, 2008, expressed as a percentage of the total, are approximately: 2009, 45 percent; 2010, 30 percent; 2011, 17 percent; 2012, 6 percent; and 2013 and beyond, 2 percent.

Commercial financing receivables relate primarily to inventory and accounts receivable financing for dealers and remarketers of IBM and non-IBM products. Payment terms for inventory and accounts receivable financing generally range from 30 to 90 days.

Client loan receivables are loans that are provided by Global Financing primarily to the company's clients to finance the purchase of the company's software and services. Separate contractual relationships on these financing arrangements are for terms ranging from two to seven years. Each financing contract is priced independently at competitive market rates. The company has a history of enforcing the terms of these separate financing agreements.

The company utilizes certain of its financing receivables as collateral for non-recourse borrowings. Financing receivables pledged as collateral for borrowings were \$373 million and \$258 million at December 31, 2008 and 2007, respectively. These borrowings are included in note K, "Borrowings," on pages 88 to 90.

The company did not have any financing receivables held for sale as of December 31, 2008 and 2007.

Note H. Plant, Rental Machines and Other Property

(\$ IN MILLIONS) At December 31:	2008	2007
Land and land improvements	\$ 729	\$ 701
Buildings and building improvements	8,819	8,498
Plant, laboratory and office equipment	24,950	25,273
	34,499	34,471
Less: Accumulated depreciation	22,178	21,625
Plant and other property – net	12,321	12,847
Rental machines	3,946	4,113
Less: Accumulated depreciation	1,962	1,878
Rental machines – net	1,984	2,235
TOTAL – NET	\$ 14,305	\$ 15,081

Management Discussion	18
Consolidated Statements	60
Notes	66
A–E	66
F–J	86
F. INVENTORIES	86
G. FINANCING RECEIVABLES	86
H. PLANT, RENTAL MACHINES AND OTHER	
PROPERTY	86
I. INVESTMENTS AND SUNDRY ASSETS	87
J. INTANGIBLE ASSETS INCLUDING GOODWILL	87
K-Q	88
R-W	102

 JMS Job Number: 08-30758-3
 Printed: 24-Feb-2009;11:34:05
 (v.214)
 HTML Page: 70.1

 File: DISK114:[08ZDV3.08ZDV15803]30758-3-KW-23_ZDV15803.CHC
 Created: Feb 22 07:47 2009
 Chksum: 616962
 Folio: 86

 User: CARIASB
 EFW: 2189817
 Client: IBM CORPORATION
 IBM CORPORATION
 Doc # 6

 JMS Job Number:
 08-30758-3
 Printed:
 24-Feb-2009;11:34:05
 (v.214)
 HTML Page:
 71

 File:
 DISK114:[08ZDV3.08ZDV15803]30758-3-KW-23_ZDV15803.CHC
 Created:
 Feb 22 07:47 2009
 Chksum:
 398520
 Folio:
 87

 User:
 CARIASB
 EFW:
 2189817
 Client:
 IBM CORPORATION
 Doc # 6

Note I. Investments and Sundry Assets

(\$ IN MILLIONS) At December 31:	2008	2007*
Deferred transition and setup costs and other deferred arrangements**	\$ 1,548	\$ 1,475
Derivatives—noncurrent+	1,117	259
Alliance investments:		
Equity method	167	271
Non-equity method	285	879
Prepaid software	370	221
Long-term deposits	277	285
Marketable securities	6	531
Other assets	1,289	1,327
TOTAL	\$ 5,058	\$ 5,248

^{*} Reclassified to conform with 2008 presentation of deferred taxes, previously combined in investments and sundry assets.

- ** Deferred transition and setup costs and other deferred arrangements are related to Global Services client arrangements. Also see note A, "Significant Accounting Policies," on pages 68 and 69 for additional information.
- + See note L, "Derivatives and Hedging Transactions," on pages 90 to 94 for the fair value of all derivatives reported in the Consolidated Statement of Financial Position.

Note J. Intangible Assets Including Goodwill

INTANGIBLE ASSETS

The following table details the company's intangible asset balances by major asset class.

	At December 31, 2008						
		Gross				Net	
(\$ IN MILLIONS)	Ca	ırrying	Accu	mulated	Carrying		
Intangible Asset Class	A	mount	t Amortization			Amount	
Capitalized software	\$	1,861	\$	(839)	\$	1,022	
Client-related		1,532		(663)		869	
Completed technology		1,167		(327)		840	
Strategic alliances		_		_		_	
Patents/trademarks		188		(76)		112	
Other*		154		(121)		35	
TOTAL	\$	4,901	\$	(2,023)	\$	2,878	

^{*} Other intangibles are primarily acquired proprietary and nonproprietary business processes, methodologies and systems, and impacts from currency translation.

	At December 31, 2007					
(\$ IN MILLIONS) Intangible Asset Class		Gross Carrying Amount		cumulated ortization		Net Carrying Amount
Capitalized software	\$	1,926	\$	(826)	\$	1,100
Client-related		1,054		(495)		559
Completed technology		536		(194)		342
Strategic alliances		103		(103)		_
Patents/trademarks		128		(61)		67
Other*		154		(115)		39
TOTAL	\$	3,901	\$	(1,794)	\$	2,107

^{*} Other intangibles are primarily acquired proprietary and nonproprietary business processes, methodologies and systems, and impacts from currency translation.

The company amortizes intangible assets over their estimated useful lives unless such lives are deemed indefinite. Amortizable intangible assets are tested for impairment based on undiscounted cash flows, and, if impaired, written down to fair value based on either discounted cash flows or appraised values. Intangible assets with indefinite lives are tested annually for impairment and written down to fair value as required. No impairment of intangible assets has been recorded during any of the periods presented.

The net carrying amount of intangible assets increased by \$771 million for the year ended December 31, 2008, primarily due to acquisitions of intangibles offset by amortization.

Total amortization was \$1,310 million and \$1,163 million for the years ended December 31, 2008 and 2007, respectively. The aggregate amortization expense for acquired intangibles (excluding capitalized software) was \$520 million and \$367 million for the years ended December 31, 2008 and 2007, respectively. In addition, in 2008 the company retired \$1,053 million of fully amortized intangible assets, impacting both the gross carrying amount and accumulated amortization for this amount.

The future amortization expense for each of the five succeeding years related to all intangible assets that are currently recorded in the Consolidated Statement of Financial Position is estimated to be as follows at December 31, 2008:

(\$ IN MILLIONS)	Capitalized Software	Acquired Intangibles	Total
2009	\$ 634	\$ 500	\$ 1,135
2010	314	407	722
2011	74	358	432
2012	_	290	290
2013	_	211	211

 JMS Job Number: 08-30758-3
 Printed: 24-Feb-2009;11:34:05
 (v.214)
 HTML Page: 71.1

 File: DISK114:[08ZDV3.08ZDV15803]30758-3-KW-23_ZDV15803.CHC
 Created: Feb 22 07:47 2009
 Chsum: 398520
 Folio: 87

 User: CARIASB
 EFW: 2189817
 Client: IBM CORPORATION
 IBM CORPORATION
 Doc # 6

 JMS Job Number: 08-30758-3
 Printed: 24-Feb-2009;11:34:05
 (v.214)
 HTML Page: 72

 File: DISK114:[08ZDV3.08ZDV15803]30758-3-KW-23_ZDV15803.CHC
 Created: Feb 22 07:47 2009
 Chksum: 1006984
 Folio: 88

 User: CARIASB
 EFW: 2189817
 EFW: 1BM CORPORATION
 Doc # 6

GOODWILL

The changes in the carrying amount of goodwill, by reportable segment, for the year ended December 31, 2008, are presented in the table below. There was no impairment of goodwill recorded in 2008.

(\$ IN MILLIONS) Segment	Salance nuary 1, 2008	oodwill lditions	P	rchase rice stments	Divest	titures	Cu Tra and	oreign orrency nslation l Other ostments	Balance tember 31, 2008
Global Business Services	\$ 4,041	\$ _	\$	(4)	\$	(16)	\$	(151)	\$ 3,870
Global Technology Services	2,914	68		(5)		_		(361)	2,616
Software	6,846	5,225		(85)		_		(1,018)	10,966
Systems and Technology	484	280		9		_		(1)	772
TOTAL	\$ 14,285	\$ 5,573	\$	(85)	\$	(16)	\$	(1,531)	\$ 18,226

Note K. Borrowings

SHORT-TERM DEBT

(\$ IN MILLIONS) At December 31:	2008	2007
Commercial paper	\$ 468	\$ 5,831
Short-term loans	1,827	2,714
Long-term debt—current maturities	8,942	3,690
TOŤAL	\$ 11,236	\$ 12,235

The weighted-average interest rates for commercial paper at December 31, 2008 and 2007, were 3.1 percent and 4.4 percent, respectively. The weighted-average interest rates for short-term loans were 4.5 percent and 4.8 percent at December 31, 2008 and 2007, respectively.

Management Discussion	18
Consolidated Statements	60
Notes	66
A–E	66
F–J	86
K-Q	88
K. BORROWINGS	88
L. DERIVATIVES AND HEDGING TRANSACTIONS	90
M.OTHER LIABILITIES	94
N. STOCKHOLDERS' EQUITY ACTIVITY	95
O. CONTINGENCIES AND COMMITMENTS	97
P. TAXES	99
Q. RESEARCH, DEVELOPMENT AND	
ENGINEERING	101
R-W	102

 JMS Job Number: 08-30758-3
 Printed: 24-Feb-2009;11:34:05
 (v.214)
 HTML Page: 73

 File: DISK114:[08ZDV3.08ZDV15803]30758-3-KW-23_ZDV15803.CHC
 Created: Feb 22 07:47 2009
 Chksum: 856878
 Folio: 89

 User: CARIASB
 EFW: 2189817
 Lient: IBM CORPORATION
 Doc # 6

LONG-TERM DEBT

Pre-Swap Borrowing

(\$ IN MILLIONS)			
At December 31:	Maturities	2008	2007
U.S. Dollar Notes and Debentures (average interest rate at December 31,			
2008):			
3.55%	2009–2011	\$ 10,496*	
5.67%	2012–2013	5,053*	
6.25%	2014-2018	4,761*	
8.375%	2019	750	750
7.00%	2025	600	600
6.22%	2027	469	469
6.50%	2028	313	313
5.875%	2032	600	600
8.00%	2038	1,000	_
7.00%	2045	150	150
7.125%	2096	850	850
		25,041	22,598
Other currencies (average interest rate at December 31, 2008, in parentheses):			
Euros (4.4%)	2010-2014	3,330	2,466
Japanese yen (1.8%)	2010-2014	1,457	767
Swiss francs (3.4%)	2011-2014	470	442
Other (10.2%)	2009-2013	203	89
` '		30,502	26,362
Less: Net unamortized discount		81	65
Add: SFAS No. 133 fair value adjustment**		1,210	432
J		31,631	26,729
Less: Current maturities		8,942	3,690
TOTAL		\$ 22,689	\$ 23,039

^{* \$8.1} billion in debt securities issued by IBM International Group Capital LLC, which is an indirect, 100 percent owned finance subsidiary of the company, is included in 2009-2011 (\$6.5 billion), 2012-2013 (\$1.5 billion) and 2014-2018 (\$0.1 billion). Debt securities issued by IBM International Group Capital LLC are fully and unconditionally guaranteed by the company.

POST-SWAP BORROWING (LONG-TERM DEBT, INCLUDING CURRENT PORTION)

(\$ IN MILLIONS)	200	08	20	2007		
At December 31:	Amount Average Rate		Amount	Average Rate		
Fixed-rate debt*	\$ 16,608	6.16 % \$	10,922	5.48%		
Floating-rate debt**	15,023	3.35%	15,807	4.76%		
TOTAL	\$ 31,631	\$	26,729			

^{*} Includes \$1,700 million in 2008 and \$2,600 million in 2007 of notional interest rate swaps that effectively convert floating-rate long-term debt into fixed-rate debt. (See note L, "Derivatives and Hedging Transactions," on pages 90 to 94)

^{**} In accordance with the requirements of SFAS No. 133, the portion of the company's fixed-rate debt obligations that is hedged is reflected in the Consolidated Statement of Financial Position as an amount equal to the sum of the debt's carrying value plus an SFAS No. 133 fair value adjustment representing changes in the fair value of the hedged debt obligations attributable to movements in benchmark interest rates.

^{**} Includes \$7,435 million in 2008 and \$9,606 million in 2007 of notional interest rate swaps that effectively convert the fixed-rate long-term debt into floating-rate debt.

 JMS Job Number: 08-30758-3
 Printed: 24-Feb-2009;11:34:05
 (v.214)
 HTML Page: 74

 File: DISK114:[08ZDV3.08ZDV15803]30758-3-KW-23_ZDV15803.CHC
 Created: Feb 22 07:47 2009
 Chksum: 580593
 Folio: 90

 User: CARIASB
 EFW: 2189817
 Client: IBM CORPORATION
 Doc # 6

Pre-swap annual contractual maturities of long-term debt outstanding at December 31, 2008, are as follows:

(\$ IN MILLIONS)	
2009	\$ 8,931
2010	2,170
2011	3,097
2011 2012	3,078
2013	2,557
2014 and beyond	10,668
TOTAL	\$ 30,502

INTEREST ON DEBT

(\$ IN MILLIONS)				
For the year ended December 31:	2	2008	2007	2006
Cost of financing	\$	788	\$ 811	\$ 692
Interest expense		687	753	398
Net investment derivative activity		(13)	(142)	(120)
Interest capitalized		15	9	11
TOTAL INTEREST PAID AND ACCRUED	\$	1,477	\$ 1,431	\$ 981

Refer to the related discussion on page 118 in note V, "Segment Information," for total interest expense of the Global Financing segment. See note L, "Derivatives and Hedging Transactions," on pages 90 to 94 for a discussion of the use of currency and interest rate swaps in the company's debt risk management program.

LINES OF CREDIT

The company maintains a five-year, \$10 billion Credit Agreement (the "Credit Agreement"), which expires on June 28, 2012. The total expense recorded by the company related to this facility was \$6.2 million in 2008, \$6.2 million in 2007 and \$7.4 million in 2006. The amended Credit Agreement permits the company and its Subsidiary Borrowers to borrow up to \$10 billion on a revolving basis. Borrowings of the Subsidiary Borrowers will be unconditionally backed by the company. The company may also, upon the agreement of either existing lenders, or of the additional banks not currently party to the Credit Agreement, increase the commitments under the Credit Agreement up to an additional \$2.0 billion. Subject to certain terms of the Credit Agreement, the company and Subsidiary Borrowers may borrow, prepay and reborrow amounts under the Credit Agreement at any time during the Credit Agreement. Interest rates on borrowings under the Credit Agreement will be based on prevailing market interest rates, as further described in the Credit Agreement. The Credit Agreement contains customary representations and warranties, covenants, events of default, and indemnification provisions. The company believes that circumstances that might give rise to breach of these covenants or an event of default, as specified in the Credit Agreement are remote. The company's other lines of credit, most of which are uncommitted, totaled approximately \$11,031 million and \$9,992 million at December 31, 2008 and 2007, respectively. Interest rates and other terms of borrowing under these lines of credit vary from country to country, depending on local market conditions.

(\$ IN MILLIONS)					
At December 31:	2008		008 2007		
Unused lines:					
From the committed global credit facility	\$	9,888	\$	9,792	
From other committed and uncommitted lines		8,376		7,895	
TOTAL UNUSED LINES OF CREDIT	\$	18,264	\$	17,687	

Note L. Derivatives and Hedging Transactions

The company operates in multiple functional currencies and is a significant borrower and lender in the global markets. In the normal course of business, the company is exposed to the impact of interest rate changes and foreign currency fluctuations, and to a lesser extent equity price changes and client credit risk. The company limits these risks by following established risk management policies and procedures, including the use of derivatives, and, where cost effective, financing with debt in the currencies in which assets are denominated. For interest rate exposures, derivatives are used to align rate movements between the interest rates associated with the company's lease and other financial assets and the interest rates associated with its financing debt. Derivatives are also used to manage the related cost of debt. For foreign currency exposures, derivatives are used to limit the effects of foreign exchange rate fluctuations on financial results.

As a result of the use of derivative instruments, the company is exposed to the risk that counterparties to derivative contracts will fail to meet their contractual obligations. To mitigate the counterparty credit risk, the company has a policy of only entering into contracts with carefully selected major financial institutions based upon their credit ratings and other factors, and maintains strict dollar limits that correspond to each institution's credit rating. The company's established policies and procedures for mitigating credit risk on principal transactions include reviewing and establishing limits for credit exposure and continually assessing the creditworthiness of counterparties. Master agreements with counterparties include master netting arrangements as further mitigation of credit exposure to

Management Discussion	18
Consolidated Statements	60
Notes	66
A–E	66
F–J	86
K-Q	88
K. BORROWINGS	88
L. DERIVATIVES AND HEDGING	
TRANSACTIONS	90
M. OTHER LIABILITIES	94
N. STOCKHOLDERS' EQUITY ACTIVITY	95
O. CONTINGENCIES AND COMMITMENTS	97
P. TAXES	99
Q. RESEARCH, DEVELOPMENT AND	
ENGINEERING	101
R-W	102

 JMS Job Number:
 08-30758-3
 Printed:
 24-Feb-2009;11:34:05
 (v.214)
 HTML Page:
 75

 File:
 DISK114:[08ZDV3.08ZDV15803]30758-3-KW-25_ZDV15803.CHC
 Created:
 Feb 22 07:51 2009
 Chksum:
 18536
 Folio:
 91

 User:
 CARIASB
 EFW:
 2189817
 Client:
 IBM CORPORATION
 Doc # 6

counterparties. These arrangements permit the company to net amounts due from the company to a counterparty with amounts due to the company from a counterparty reducing the maximum loss from credit risk in the event of counterparty default

The company employs derivative instruments to hedge the volatility in stockholders' equity resulting from changes in currency exchange rates of significant foreign subsidiaries of the company with respect to the U.S. dollar. These instruments, designated as net investment hedges in accordance with SFAS No. 133, expose the company to liquidity risk as the derivatives have an immediate cash flow impact upon maturity which is not offset by the translation of the underlying hedged equity. The company monitors the cash loss potential on an ongoing basis and may discontinue some of these hedging relationships by de-designating the derivative instrument to manage this liquidity risk. Although not designated as accounting hedges, the company may utilize derivatives to offset the changes in fair value of the de-designated instruments from the date of de-designation until maturity. The company expended \$546 million and \$258 million related to maturities of derivative instruments that existed in qualifying net investment hedge relationships in 2008 and 2007, respectively. At December 31, 2008, the company had net liabilities of \$244 million, representing the fair value of derivative instruments in qualifying net investment hedge relationships. Of this amount, \$50 million is expected to mature in fiscal 2009. In addition, at December 31, 2008, the company had net liabilities of \$458 million, representing the fair value of derivative instruments that were designated in qualifying net investment hedging relationships as of December 31, 2007, but were subsequently de-designated in fiscal 2008. This amount will fully mature in fiscal 2009. At December 31, 2008 the weighted-average remaining maturity of all derivative instruments designated as net investment hedges was approximately 2.4 years as compared to 1.5 years at December 31, 2007.

In its hedging programs, the company uses forward contracts, futures contracts, interest-rate swaps and currency swaps, depending upon the underlying exposure.

A brief description of the major hedging programs follows.

DEBT RISK MANAGEMENT

The company issues debt in the global capital markets, principally to fund its financing lease and loan portfolio. Access to cost-effective financing can result in interest rate and/or currency mismatches with the underlying assets. To manage these mismatches and to reduce overall interest cost, the company uses interest-rate swaps to convert specific fixed-rate debt into variable-rate (or "floating-rate") debt (i.e., fair value hedges) and to convert specific variable-rate debt into fixed-rate debt (i.e., cash flow hedges).

The company is exposed to exchange rate volatility on foreign currency denominated debt. To manage this risk, the company employs cross-currency swaps to convert fixed-rate foreign currency denominated debt to fixed-rate debt denominated in the functional currency of the borrowing entity. These swaps are accounted for as cash flow hedges.

The company is exposed to interest rate volatility on forecasted debt issuances. To manage this risk, the company may use forward starting interest-rate swaps to lock in a portion of the rate on the interest payments related to the forecasted debt issuance. These swaps are accounted for as cash flow hedges.

At December 31, 2008 and 2007, the weighted-average remaining maturity of all swaps in the debt risk management program was approximately five years.

LONG-TERM INVESTMENTS IN FOREIGN SUBSIDIARIES (NET INVESTMENT)

A significant portion of the company's foreign currency denominated debt portfolio is designated as a hedge of net investment which reduces the volatility in stockholders' equity caused by changes in foreign currency exchange rates in the functional currency of major foreign subsidiaries with respect to the U.S. dollar. The company also uses cross-currency interest rate swaps and foreign exchange forward contracts for this risk management purpose. The currency effects of these hedges (approximately \$243 million losses in 2008, \$880 million losses in 2007 and \$350 million losses in 2006, net of tax) were reflected in accumulated gains and (losses) not affecting retained earnings within the Consolidated Statement of Stockholders' Equity, thereby offsetting a portion of the translation adjustment of the applicable foreign subsidiaries' net

ANTICIPATED ROYALTIES AND COST TRANSACTIONS

The company's operations generate significant nonfunctional currency, third-party vendor payments and intercompany payments for royalties and goods and services among the company's non-U.S. subsidiaries and with the parent company. In anticipation of these foreign currency cash flows and in view of the volatility of the currency markets, the company selectively employs foreign exchange forward contracts to manage its currency risk. These forwards are accounted for as cash flow hedges. The maximum length of time over which the company is hedging its exposure to the variability in future cash flows is approximately four years. At December 31, 2008, the weighted-average remaining maturity of these derivative instruments was approximately 446 days as compared to 281 days at December 31, 2007.

 JMS Job Number: 08-30758-3
 Printed: 24-Feb-2009;11:34:05
 (v.214)
 HTML Page: 76

 File: DISK114:[08ZDV3.08ZDV15803]30758-3-KW-25_ZDV15803.CHC
 Created: Feb 22 07:51 2009
 Chksum: 1010238
 Folio: 92

 User: CARIASB
 EFW: 2189817
 Client: IBM CORPORATION
 Doc # 6

SUBSIDIARY CASH AND FOREIGN CURRENCY ASSET/LIABILITY MANAGEMENT

The company uses its Global Treasury Centers to manage the cash of its subsidiaries. These centers principally use currency swaps to convert cash flows in a cost-effective manner. In addition, the company uses foreign exchange forward contracts to economically hedge, on a net basis, the foreign currency exposure of a portion of the company's nonfunctional currency assets and liabilities. The terms of these forward and swap contracts are generally less than six months. The changes in the fair values of these contracts and of the underlying hedged exposures are generally offsetting and are recorded in other (income) and expense in the Consolidated Statement of Earnings.

EQUITY RISK MANAGEMENT

The company is exposed to equity price changes related to certain obligations to employees. These equity exposures are primarily related to market price movements in certain broad equity market indices and in the company's common stock. Changes in the overall value of these employee compensation obligations are recorded in SG&A expense in the Consolidated Statement of Earnings. Although not designated as accounting hedges, the company utilizes equity derivatives, including equity swaps and futures, to economically hedge the exposures related to certain employee compensation obligations. The derivatives are linked to the total return on certain broad equity market indices or the total return on the company's common stock. They are recorded at fair value with gains or losses also reported in SG&A expense in the Consolidated Statement of Earnings.

OTHER DERIVATIVES

The company holds warrants in connection with certain investments that are deemed derivatives because they contain net share or net cash settlement provisions. The company records the changes in the fair value of these warrants in other (income) and expense in the Consolidated Statement of Earnings.

The company is exposed to a potential loss if a client fails to pay amounts due under contractual terms (credit risk). The company utilizes credit default swaps to economically hedge its credit exposures. The swaps are recorded at fair value with gains and losses reported in other (income) and expense in the Consolidated Statement of Earnings. The company had no credit default swaps outstanding at December 31, 2008.

To economically hedge its foreign exchange exposure not covered by any of the previously discussed programs, the company also uses certain forward contracts that are not designated as accounting hedges. These derivatives are recorded at fair value with gains and losses reported in other (income) and expense in the Con-solidated Statement of Earnings.

The tables on page 93 summarize the net fair value of the derivative instruments and the carrying value of foreign currency denominated debt designated as a hedge of net investment at December 31, 2008 and 2007 (included in the Consolidated Statement of Financial Position).

Management Discussion	18
Consolidated Statements	60
Notes	66
A–E	66
F–J	86
K-Q	88
K. BORROWINGS	88
L. DERIVATIVES AND HEDGING	90
TRANSACTIONS	
M. OTHER LIABILITIES	94
N. STOCKHOLDERS' EQUITY ACTIVITY	95
O. CONTINGENCIES AND COMMITMENTS	97
P. TAXES	99
Q. RESEARCH, DEVELOPMENT AND	101
ENGINEERING	
R–W	102

 JMS Job Number:
 08-30758-3
 Printed:
 24-Feb-2009;11:34:05

 File:
 DISK114:[08ZDV3.08ZDV15803]30758-3-KW-25_ZDV15803.CHC
 Created:
 Feb 22 07:51 2009

 User:
 CARIASB
 EFW:
 2189817
 Client:
 IBM CORPORATION

 HTML Page: 77 Folio: 93 (v.214) Chksum: 1021051 Doc # 6

(\$ IN MILLIONS) At December 31, 2008	Fair	Hedge Designation Fair value Cash Flow		Net Investment		Non-H Otl		
Derivatives—net asset/(liability):						_		
Debt risk management	\$	848	\$	19	\$	_	\$	77
Long-term investments in foreign subsidiaries (net								
investments)		_		_		(244)		(458)
Anticipated royalties and cost transactions		_		(404)		_		_
Subsidiary cash and foreign currency asset/liability								
management		_		_		_		(88)
Equity risk management		_		_		_		24
Other derivatives		_		_		_		_
Total derivatives		848 (a	a)	(385)(b)	(244)(c)	(445)(d)
Debt:								
Long-term investments in foreign subsidiaries (net								
investments)		_				(3,819)(e))	_
TOTAL	\$	848	\$	(385)	\$	(4,063)	\$	<u>(445</u>)

⁽a) (b)

Comprises assets of \$858 million and liabilities of \$10 million.
Comprises assets of \$593 million and liabilities of \$978 million.
Comprises assets of \$109 million and liabilities of \$353 million.
Comprises assets of \$330 million and liabilities of \$775 million.
Represents foreign currency denominated debt formally designated as a hedge of net investment. (e)

(\$ IN MILLIONS)				~			on-Hedge/
At December 31, 2008	Fan	r value	Ca	sh Flow_	Inv	vestment	Other
Derivatives—net asset/(liability):							
Debt risk management	\$	167	\$	291	\$	— \$	50
Long-term investments in foreign subsidiaries (net							
investments)		_		_		(937)	
Anticipated royalties and cost transactions		_		(203)		_	_
Subsidiary cash and foreign currency asset/liability							
management		_		_		_	(56)
Equity risk management		_		_		_	30
Other derivatives		_		_		_	6
Total derivatives		167 (a	ı)	88 (b)	(937)(c)	30(d)
Debt:							
Long-term investments in foreign subsidiaries (net							
investments)						(2,787)(e)	_
TOTAL	\$	167	\$	88	\$	(3,724) \$	30

⁽a) (b)

⁽c) (d)

Comprises assets of \$181 million and liabilities of \$14 million. Comprises assets of \$526 million and liabilities of \$438 million. Comprises liabilities of \$937 million. Comprises assets of \$90 million and liabilities of \$60 million.

⁽c)

⁽d)

Represents foreign currency denominated debt formally designated as a hedge of net investment. (e)

 JMS Job Number:
 08-30758-3
 Printed:
 24-Feb-2009;11:34:05
 (v.214)
 HTML Page:
 78

 File:
 DISK114:[08ZDV3.08ZDV15803]30758-3-KW-25_ZDV15803.CHC
 Created:
 Feb 22 07:51 2009
 Chksum:
 549659
 Folio:
 94

 User:
 CARIASB
 EFW:
 2189817
 Client:
 IBM CORPORATION
 Doc # 6

ACCUMULATED DERIVATIVE GAINS OR LOSSES

At December 31, 2008, in connection with its cash flow hedges of anticipated royalties and cost transactions, the company recorded net gains of \$88 million, net of tax, in accumulated gains and (losses) not affecting retained earnings. Of this amount, \$235 million of gains are expected to be reclassified to net income within the next year, providing an offsetting economic impact against the underlying anticipated transactions. At December 31, 2008, net losses of approximately \$14 million, net of tax, were recorded in accumulated gains and (losses) not affecting retained earnings in connection with cash flow hedges of the company's borrowings. Of this amount, \$10 million of gains are expected to be reclassified to net income within the next year, providing an offsetting economic impact against the underlying transactions.

The following table summarizes activity in the accumulated gains and (losses) not affecting retained earnings section of the Consolidated Statement of Stockholders' Equity related to all derivatives classified as cash flow hedges.

(\$ IN MILLIONS, NET OF TAX)	(Cred	lit)/Debit
December 31, 2005	\$	(238)
Net gains reclassified into earnings from equity during 2006		205
Changes in fair value of derivatives in 2006		138
December 31, 2006		104
Net losses reclassified into earnings from equity during 2007		(116)
Changes in fair value of derivatives in 2007		239
December 31, 2007		227
Net losses reclassified into earnings from equity during 2008		(303)
Changes in fair value of derivatives in 2008		2
DECEMBER 31, 2008	\$	<u>(74</u>)

For the years ending December 31, 2008, 2007 and 2006, there were no significant gains or losses recognized in earnings representing hedge ineffectiveness or excluded from the assessment of hedge effectiveness (for fair value hedges and cash flow hedges), or associated with an underlying exposure that did not or was not expected to occur (for cash flow hedges); nor are there any anticipated in the normal course of business.

Note M. Other Liabilities

(\$ IN MILLIONS) At December 31:		2008	2007
Income tax reserves	- \$	3,557	\$ 2,107
Executive compensation accruals		860	1,058
Disability benefits		743	734
Derivatives liabilities		702	534
Restructuring actions		476	631
Workforce reductions		415	476
Deferred taxes		270	1,064
Environmental accruals		246	231
Noncurrent warranty accruals		189	157
Asset retirement obligations		119	114
Other		735	 864
TOTAL	\$	8,311	\$ 7,970

In response to changing business needs, the company periodically takes workforce reduction actions to improve productivity, cost competitiveness and to rebalance skills. The noncurrent contractually obligated future payments associated with these activities are reflected in the workforce reductions caption in the previous table.

In addition, the company executed certain special actions as follows: (1) the second quarter of 2005 associated with Global Services segments, primarily in Europe, (2) the second quarter of 2002 associated with the Microelectronics Division and rebalancing of both the company's workforce and leased space resources, (3) the fourth quarter of 2002 associated with the acquisition of the PricewaterhouseCoopers consulting business, (4) the 2002 actions associated with the HDD business for reductions in workforce, manufacturing capacity and space, (5) the actions taken in 1999, and (6) the actions that were executed prior to 1994.

The table on page 95 provides a roll forward of the current and noncurrent liabilities associated with these special actions. The current liabilities presented in the table are included in other accrued expenses and liabilities in the Consolidated Statement of Financial Position.

Management Discussion 1 Consolidated Statements 6	60
Notes 6	66
A–E	66
F–J	36
K-Q	88
K. BORROWINGS	88
L. DERIVATIVES AND HEDGING	00
TRANSACTIONS	
M. OTHER LIABILITIES)4
N. STOCKHOLDERS' EQUITY ACTIVITY 9) 5
	97
P. TAXES	99
O. RESEARCH, DEVELOPMENT AND)1
ENGINEERING	
R-W 10)2

 JMS Job Number: 08-30758-3
 Printed: 24-Feb-2009;11:34:05
 (v.214)
 HTML Page: 79

 File: DISK114:[08ZDV3.08ZDV15803]30758-3-KW-25_ZDV15803.CHC
 Created: Feb 22 07:51 2009
 Chksum: 134708
 Folio: 95

 User: CARIASB
 EFW: 2189817
 Client: IBM CORPORATION
 Doc # 6

(\$ IN MILLIONS) Current:	Liability as of Dec. 31, 2007		_	Payments		Other Adjustments*	Liability as of c. 31, 2008
Workforce	\$	130	\$	(127)	\$	93	\$ 95
Space		30		(55)		47	23
Other		7		_		_	7
TOTAL CURRENT	\$	167	\$	(182)	\$	140	\$ 125
						_	
Noncurrent:							
Workforce	\$	557	\$	_	\$	(104)	\$ 453
Space		74				(50)	23
TOTAL NONCURRENT	\$	631	\$		\$	(154)	\$ 476

^{*} The other adjustments column in the table above principally includes the reclassification of noncurrent to current, foreign currency translation adjustments and interest accretion.

The workforce accruals primarily relate to terminated employees who are no longer working for the company who were granted annual payments to supplement their incomes in certain countries. Depending on the individual country's legal requirements, these required payments will continue until the former employee begins receiving pension benefits or dies. Included in the December 31, 2008 workforce accruals above is \$38 million associated with the HDD divestiture discussed in note A, "Significant Accounting Policies," on page 66. The space accruals are for ongoing obligations to pay rent for vacant space that could not be sublet or space that was sublet at rates lower than the committed lease arrangement. The length of these obligations varies by lease with the longest extending through 2020. Other accruals are primarily the remaining liabilities (other than workforce or space) associated with the HDD divestiture.

The company employs extensive internal environmental protection programs that primarily are preventive in nature. The company also participates in environmental assessments and cleanups at a number of locations, including operating facilities, previously owned facilities and Superfund sites. The company's maximum exposure for all environmental liabilities cannot be estimated and no amounts have been recorded for non-ARO environmental liabilities that are not probable or estimable. The total amounts accrued for non-ARO environmental liabilities, including amounts classified as current in the Consolidated Statement of Financial Position, that do not reflect actual or anticipated insurance recoveries, were \$267 million and \$261 million at December 31, 2008 and 2007, respectively. Estimated environmental costs are not expected to materially affect the consolidated financial position or consolidated results of the company's operations in future periods. However, estimates of future costs are subject to change due to protracted cleanup periods and changing environmental remediation regulations.

Note N. Stockholders' Equity Activity

The authorized capital stock of IBM consists of 4,687,500,000 shares of common stock with a \$.20 per share par value, of which 1,339,095,922 shares were outstanding at December 31, 2008 and 150,000,000 shares of preferred stock with a \$.01 per share par value, none of which were outstanding at December 31, 2008.

STOCK REPURCHASES

The Board of Directors authorizes the company to repurchase IBM common stock. The company repurchased 89,890,347 common shares at a cost of \$10,563 million, 178,385,436 common shares at a cost of \$18,783 million and 97,564,462 common shares at a cost of \$8,022 million in 2008, 2007 and 2006, respectively.

Included in the 2007 repurchases highlighted above, in May 2007, IBM International Group (IIG), a wholly owned foreign subsidiary of the company, repurchased 118.8 million shares of common stock for \$12.5 billion under accelerated share repurchase (ASR) agreements with three banks.

Pursuant to the ASR agreements, executed on May 25, 2007, IIG paid an initial purchase price of \$105.18 per share for the repurchase. The initial purchase price was subject to adjustment based on the volume weighted-average price of IBM common stock over a settlement period of three months for each of the banks. The adjustment also reflected certain other amounts including the banks' carrying costs, compensation for ordinary dividends declared by the company during the settlement period and interest benefits for receiving the \$12.5 billion payment in advance of the anticipated purchases by each bank of shares in the open market during the respective settlement periods. The adjustment amount could be settled in cash, registered shares or unregistered shares at IIG's option. Under the ASR agreements, IIG had a separate settlement with each of the three banks. The first settlement occurred on September 6, 2007, resulting in a settlement payment to the bank of \$151.8 million. The

 JMS Job Number: 08-30758-3
 Printed: 24-Feb-2009;11:34:05
 (v.214)
 HTML Page: 80

 File: DISK114:[08ZDV3.08ZDV15803]30758-3-KW-25_ZDV15803.CHC
 Created: Feb 22 07:51 2009
 Chksum: 254971
 Folio: 96

 User: CARIASB
 EFW: 2189817
 EFW: Disk CORPORATION
 Doc # 6

second settlement occurred on December 5, 2007, resulting in a settlement payment to the bank of \$253.1 million. The third settlement occurred on March 4, 2008, resulting in a settlement payment to the company of \$54.2 million. The adjusted average price paid per share during the ASR was \$108.13, resulting in a total purchase price of \$12,581 million. The \$351 million difference was settled in cash. The settlement amounts were paid in cash at the election of IIG in accordance with the provisions of the ASR agreements and were recorded as adjustments to stockholders' equity in the Consolidated Statement of Financial Position on the settlement dates.

The company issued 5,882,800 treasury shares in 2008, 9,282,055 treasury shares in 2007 and 3,489,803 treasury shares in 2006, as a result of exercises of stock options by employees of certain recently acquired businesses and by non-U.S. employees. At December 31, 2008, \$5,647 million of Board authorized common stock repurchases was still available. The company plans to purchase shares on the open market or in private transactions from time to time, depending on market conditions. In connection with the issuance of stock as part of the company's stock-based compensation plans, 1,505,107 common shares at a cost of \$166 million, 1,282,131 common shares at a cost of \$134 million and 633,769 common shares at a cost of \$52 million in 2008, 2007 and 2006, respectively, were remitted by employees to the company in order to satisfy minimum statutory tax withholding requirements. These amounts are included in the treasury stock balance in the Consolidated Statement of Financial Position and the Consolidated Statement of Stockholders' Equity.

ACCUMULATED GAINS AND (LOSSES) NOT AFFECTING RETAINED EARNINGS (NET OF TAX)

(\$ IN MILLIONS)	Gains/(on Cas		Tr	Foreign Currency Translation Adjustments*		Net Change rement-related enefit Plans	Net Unrealiz Gains/(Losses Marketable Seco) on	ies Retained Earn		
December 31, 2006	\$	(104)	\$	2,929	\$	(11,846)	\$	119	\$	(8,901)	
Change for period		(123)		726		4,678		206		5,487	
December 31, 2007		(227)		3,655		(7,168)		325		(3,414)	
Change for period		301		(3,552)		(14,856)		(324)		(18,431)	
DECEMBER 31, 2008	\$	74	\$	103	\$	(22,025)	\$	2	\$	(21,845)	

^{*} Foreign currency translation adjustments are presented gross with associated hedges shown net of tax.

NET CHANGE IN UNREALIZED (LOSSES)/GAINS ON MARKETABLE SECURITIES (NET OF TAX)

(\$ IN MILLIONS)			
For the period ended December 31:		2008	2007*
Net unrealized (losses)/gains arising during the period	\$	(224)	\$ 255
Less: Net gains included in net income for the period**		100	49
NET CHANGE IN UNREALIZED (LOSSES)/GAINS ON MARKETABLE	' <u></u>		
SECURITIES	\$	(324)	\$ 206

^{*} Reclassified to conform with 2008 presentation.

^{**} Includes writedowns of \$3.0 million and \$0.5 million in 2008 and 2007, respectively.

Management Discussion	18
Consolidated Statements	60
Notes	66
A-E	66
F-J	86
K-Q	88
K. BORROWINGS	88
L. DERIVATIVES AND HEDGING	90
TRANSACTIONS	
M. OTHER LIABILITIES	94
N. STOCKHOLDERS' EQUITY ACTIVITY	95
O. CONTINGENCIES AND COMMITMENTS	97
P. TAXES	99
Q. RESEARCH, DEVELOPMENT AND	101
ENGINEERING	
R-W	102

 JMS Job Number:
 08-30758-3
 Printed:
 24-Feb-2009;11:34:05
 (v.214)
 HTML Page:
 81

 File:
 DISK114:[08ZDV3.08ZDV15803]30758-3-KW-27_ZDV15803.CHC
 Created:
 Feb 22 07:52 2009
 Chksum:
 642276
 Folio:
 97

 User:
 CARIASB
 EFW:
 2189817
 Client:
 IBM CORPORATION
 Doc # 6

Note O. Contingencies and Commitments

CONTINGENCIES

The company is involved in a variety of claims, demands, suits, investigations, tax matters and proceedings that arise from time to time in the ordinary course of its business, including actions with respect to contracts, intellectual property (IP), product liability, employment, benefits, securities, foreign operations and environmental matters. These actions may be commenced by a number of different parties, including competitors, partners, clients, current or former employees, government and regulatory agencies, stockholders and representatives of the locations in which the company does business.

The following is a summary of some of the more significant legal matters involving the company.

The company is a defendant in an action filed on March 6, 2003 in state court in Salt Lake City, Utah by The SCO Group (SCO v. IBM). The company removed the case to Federal Court in Utah. Plaintiff is an alleged successor in interest to some of AT&T's Unix IP rights, and alleges copyright infringement, unfair competition, interference with contract and breach of contract with regard to the company's distribution of AIX and Dynix and contribution of code to Linux. The company has asserted counterclaims, including breach of contract, violation of the Lanham Act, unfair competition, intentional torts, unfair and deceptive trade practices, breach of the General Public License that governs open source distributions, promissory estoppel and copyright infringement. In October 2005, the company withdrew its patent counterclaims in an effort to simplify and focus the issues in the case and to expedite their resolution. Motions for summary judgment were heard in March 2007, and the court has not yet issued its decision. On August 10, 2007, the court in another suit, The SCO Group, Inc. v. Novell, Inc., issued a decision and order determining, among other things, that Novell is the owner of UNIX and UnixWare copyrights, and obligating SCO to recognize Novell's waiver of SCO's claims against IBM and Sequent for breach of UNIX license agreements. At the request of the court in SCO v. IBM, on August 31, 2007, each of the parties filed a status report with the court concerning the effect of the August 10th Novell ruling on the SCO v. IBM case, including the pending motions. On September 14, 2007, plaintiff filed for bankruptcy protection, and all proceedings in this case were stayed. In the SCO v. Novell case, on November 25, 2008, SCO filed its notice of appeal to the U.S. Court of Appeals for the Tenth Circuit, which included an appeal of the August 10, 2007 ruling.

On November 29, 2006, the company filed a lawsuit against Platform Solutions, Inc. (PSI) in the United States District Court for the Southern District of New York, alleging that PSI violated certain intellectual property rights of IBM. PSI asserted counterclaims against IBM. On January 11, 2008, the court permitted T3 Technologies, a reseller of PSI computer systems, to intervene as a counterclaim-plaintiff. T3 claims that IBM violated certain antitrust laws by refusing to license its patents and trade secrets to PSI and by tying the sales of its mainframe computers to its mainframe operating systems. On June 30, 2008, IBM acquired PSI. As a result of this transaction, IBM and PSI dismissed all claims against each other, and PSI withdrew a complaint it had filed with the European Commission in October 2007 with regard to IBM. Litigation between the company and T3 continues. In January 2009, T3 filed a complaint with the European Commission alleging that IBM violated European Commission competition law based on the facts alleged in the pending U.S. litigation.

The company is a defendant in an action filed on March 16, 2007 in the United States District Court for the Eastern District of Texas by SuperSpeed LLC, which alleges that certain IBM products infringe five patents relating generally to cache coherency techniques. SuperSpeed seeks damages and injunctive relief. The case is set for trial in June 2009.

The company and certain of its subsidiaries are defendants in an action filed on August 17, 2007 in the United District Court for the Eastern District of Texas by JuxtaComm Technologies, Inc., which alleges that certain IBM products infringe a patent relating to the transformation and exchange of data between different computer systems. JuxtaComm seeks damages and injunctive relief. The case is set for trial in November 2009.

In October 2003, a purported collective action lawsuit was filed against IBM in the United States District Court for the Northern District of California by 10 former IBM employees alleging, on behalf of themselves and allegedly similarly situated former employees, that the company engaged in a pattern and practice of discriminating against employees on the basis of age when it terminated employees, both in connection with reductions in force and individualized determinations (Syverson v. IBM). Initially, the District Court dismissed the lawsuit on the basis of release agreements signed by all the plaintiffs. On appeal, the Ninth Circuit reversed the trial court's finding that the release barred these claims, and in January 2007, after denial of IBM's petition for rehearing, the matter was returned to the trial court for further proceedings. On October 3, 2007, the court dismissed with prejudice plaintiffs' claim for relief under the Older Workers Benefit Protection Act, and dismissed with leave to amend plaintiffs' claim asserting disparate impact age discrimination with respect to individualized terminations. On November 6, 2007, plaintiffs filed a Third Amended Complaint, amending the disparate impact claim. IBM filed its answer on November 26, 2007. On January 29, 2009, the case was dismissed with prejudice.

In January 2004, the Seoul District Prosecutors Office in South Korea announced it had brought criminal bid-rigging charges against several companies, including IBM Korea and LG IBM (a joint venture between IBM Korea and LG Electronics, which has since been dissolved, effective January, 2005) and had also charged employees of some of those entities with, among other things, bribery of certain

 JMS Job Number: 08-30758-3
 Printed: 24-Feb-2009;11:34:05
 (v.214)
 HTML Page: 82

 File: DISK114:[08ZDV3.08ZDV15803]30758-3-KW-27_ZDV15803.CHC
 Created: Feb 22 07:52 2009
 Chksum: 499329
 Folio: 98

 User: CARIASB
 EFW: 2189817
 Client: IBM CORPORATION
 Doc # 6

officials of government-controlled entities in Korea and bid rigging. IBM Korea and LG IBM cooperated fully with authorities in these matters. A number of individuals, including former IBM Korea and LG IBM employees, were subsequently found guilty and sentenced. IBM Korea and LG IBM were also required to pay fines. Debarment orders were imposed at different times, covering a period of no more than a year from the date of issuance, which barred IBM Korea from doing business directly with certain government-controlled entities in Korea. All debarment orders have since expired and when they were in force did not prohibit IBM Korea from selling products and services to business partners who sold to government-controlled entities in Korea. In addition, the U.S. Department of Justice and the SEC have both contacted the company in connection with this matter. In March 2008, the company received a request from the SEC for additional information.

On March 27, 2008, the company was temporarily suspended from participating in new business with U.S. Federal government agencies. The notice of temporary suspension was issued by the Environmental Protection Agency (EPA) and related to an investigation by the EPA of possible violations of the Procurement Integrity provisions of the Office of Federal Procurement Policy Act regarding a specific bid for business with the EPA originally submitted in March 2006. In addition, the U.S. Attorney's Office for the Eastern District of Virginia served the company and certain employees with grand jury subpoenas related to the bid, requesting testimony and documents regarding interactions between employees of the EPA and certain company employees. On April 4, 2008, the company announced an agreement with the EPA that terminated the temporary suspension order. In January 2009, the U.S. Attorney's Office for the Eastern District of Virginia confirmed that it was closing its investigation and would bring no charges in this matter. The company is continuing to cooperate with the EPA

The company is a defendant in a civil lawsuit brought in Tokyo District Court by Tokyo Leasing Co., Ltd., which seeks to recover losses that it allegedly suffered after IXI Co., Ltd. initiated civil rehabilitation (bankruptcy) proceedings in Japan and apparently failed to pay Tokyo Leasing amounts for which Tokyo Leasing now seeks to hold IBM and others liable. The claims in this suit include tort and breach of contract.

The company is a defendant in numerous actions filed after January 1, 2008 in the Supreme Court for the State of New York, county of Broome, on behalf of hundreds of plaintiffs. The complaints allege numerous and different causes of action, including for negligence and recklessness, private nuisance and trespass. Plaintiffs in these cases seek medical monitoring and claim damages in unspecified amounts for a variety of personal injuries and property damages allegedly arising out of the presence of groundwater contamination and vapor intrusion of groundwater contaminants into certain structures in which plaintiffs reside or resided, or conducted business, allegedly resulting from the release of chemicals into the environment by the company at its former manufacturing and development facility in Endicott. These complaints also seek punitive damages in an unspecified amount.

The company is party to, or otherwise involved in, proceedings brought by U.S. federal or state environmental agencies under the Comprehensive Environmental Response, Compensation and Liability Act (CERCLA), known as "Superfund," or laws similar to CERCLA. Such statutes require potentially responsible parties to participate in remediation activities regardless of fault or ownership of sites. The company is also conducting environmental investigations, assessments or remediations at or in the vicinity of several current or former operating sites globally pursuant to permits, administrative orders or agreements with country, state or local environmental agencies, and is involved in lawsuits and claims concerning certain current or former operating sites.

The company is also subject to ongoing tax examinations and governmental assessments in various jurisdictions. Along with many other U.S. companies doing business in Brazil, the company is involved in various challenges with Brazilian authorities regarding non-income tax assessments and non-income tax litigation matters. These matters principally relate to claims for taxes on the importation of computer software. The total amounts related to these matters are approximately \$2.0 billion, including amounts currently in litigation and other amounts. In November 2008, the company won a significant case in the Superior Chamber of the federal administrative tax court in Brazil and is awaiting the published decision of the case. Assuming this decision is upheld, the remaining total potential amount related to these matters for all applicable years is approximately \$500 million. In addition, the company has received an income tax assessment from Mexican authorities relating to the deductibility of certain warranty payments. In response, the company has filed an appeal in the Mexican Federal Fiscal court. The total potential amount related to this matter for all applicable years is approximately \$450 million. The company believes it will prevail on these matters and that these amounts are not meaningful indicators of liability.

In accordance with SFAS No. 5, "Accounting for Contingencies," (SFAS No. 5), the company records a provision with respect to a claim, suit, investigation or proceeding when it is probable that a liability has been incurred and the amount of the loss can be reasonably estimated. Provisions related to income tax matters are recorded in accordance with FIN 48. Claims and proceedings are reviewed at

Management Discussion	18
Consolidated Statements	60
Notes	66
A–E	66
F–J	86
K-Q	88
K. BORROWINGS	88
L. DERIVATIVES AND HEDGING	90
TRANSACTIONS	
M. OTHER LIABILITIES	94
N. STOCKHOLDERS' EQUITY ACTIVITY	95
O. CONTINGENCIES AND COMMITMENTS	97
P. TAXES	99
Q. RESEARCH, DEVELOPMENT AND	101
ENGINEERING	
R-W	102

 JMS Job Number: 08-30758-3
 Printed: 24-Feb-2009;11:34:05
 (v.214)
 HTML Page: 83

 File: DISK114:[08ZDV3.08ZDV15803]30758-3-KW-27_ZDV15803.CHC
 Created: Feb 22 07:52 2009
 Chksum: 280752
 Folio: 99

 User: CARIASB
 EFW: 2189817
 EFW: Disk CORPORATION
 Doc # 6

least quarterly and provisions are taken or adjusted to reflect the impact and status of settlements, rulings, advice of counsel and other information pertinent to a particular matter. Any recorded liabilities including any changes to such liabilities for the year ended December 31, 2008, were not material to the Consolidated Financial Statements. Based on its experience, the company believes that the damage amounts claimed in the matters previously referred to are not a meaningful indicator of the potential liability. Claims, suits, investigations and proceedings are inherently uncertain and it is not possible to predict the ultimate outcome of the matters previously discussed. While the company will continue to defend itself vigorously in all such matters, it is possible that the company's business, financial condition, results of operations or cash flows could be affected in any particular period by the resolution of one or more of these matters.

Whether any losses, damages or remedies finally determined in any such claim, suit, investigation or proceeding could reasonably have a material effect on the company's business, financial condition, results of operations or cash flows will depend on a number of variables, including the timing and amount of such losses or damages; the structure and type of any such remedies; the significance of the impact any such losses, damages or remedies may have on the Consolidated Financial Statements; and the unique facts and circumstances of the particular matter which may give rise to additional factors.

COMMITMENTS

The company's extended lines of credit to third-party entities include unused amounts of \$4,403 million and \$3,702 million at December 31, 2008 and 2007, respectively. A portion of these amounts was available to the company's business partners to support their working capital needs. In addition, the company has committed to provide future financing to its clients in connection with client purchase agreements for approximately \$3,342 million and \$3,654 million at December 31, 2008 and 2007, respectively. The change over the prior year is due to increased signings of long-term IT infrastructure arrangements in which financing is committed by the company to fund a client's future purchases from the company.

The company has applied the provisions of FIN 45, "Guarantor's Accounting and Disclosure Requirements for Guarantees, Including Guarantees of Indebtedness of Others," to its agreements that contain guarantee or indemnification clauses. These provisions expand those required by SFAS No. 5, by requiring a guarantor to recognize and disclose certain types of guarantees, even if the likelihood of requiring the guarantor's performance is remote. The following is a description of arrangements in which the company is the guarantor.

The company is a party to a variety of agreements pursuant to which it may be obligated to indemnify the other party with respect to certain matters. Typically, these obligations arise in the context of contracts entered into by the company, under which the company customarily agrees to hold the other party harmless against losses arising from a breach of representations and covenants related to such matters as title to assets sold, certain IP rights, specified environmental matters, third-party performance of nonfinancial contractual obligations and certain income taxes. In each of these circumstances, payment by the company is conditioned on the other party making a claim pursuant to the procedures specified in the particular contract, which procedures typically allow the company to challenge the other party's claims. Further, the company's obligations under these agreements may be limited in terms of time and/or amount, and in some instances, the company may have recourse against third parties for certain payments made by the company.

It is not possible to predict the maximum potential amount of future payments under these or similar agreements due to the conditional nature of the company's obligations and the unique facts and circumstances involved in each particular agreement. Historically, payments made by the company under these agreements have not had a material effect on the company's business, financial condition or results of operations.

In addition, the company guarantees certain loans and financial commitments. The maximum potential future payment under these financial guarantees was \$50 million and \$23 million at December 31, 2008 and 2007, respectively. The fair value of the guarantees recognized in the Consolidated Statement of Financial Position is not material.

Note P. Taxes

(\$ IN MILLIONS)							
For the year ended December 31:	 2008		2007		2007		2006
Income from continuing operations before income taxes:							
U.S. operations	\$ 8,424	\$	7,667	\$	7,277		
Non-U.S. operations	8,291		6,822		6,040		
TOTAL INCOME FROM CONTINUING OPERATIONS BEFORE							
INCOME TAXES	\$ 16,715	\$	14.489	\$	13.317		

The continuing operations provision for income taxes by geographic operations is as follows:

(\$ IN MILLIONS)				
For the year ended December 31:	 2008	 2007	2006	
U.S. operations	\$ 2,348	\$ 2,280	\$	2,413
Non-U.S. operations	2,033	1,791		1,488
TOTAL CONTINUING OPERATIONS PROVISION FOR	 			
INCOME TAXES	\$ 4,381	\$ 4,071	\$	3,901

 JMS Job Number: 08-30758-3
 Printed: 24-Feb-2009;11:34:05
 (v.214)
 HTML Page: 84

 File: DISK114:[08ZDV3.08ZDV15803]30758-3-KW-27_ZDV15803.CHC
 Created: Feb 22 07:52 2009
 Chksum: 195609
 Folio: 100

 User: CARIASB
 EFW: 2189817
 Client: IBM CORPORATION
 Doc # 6

The components of the continuing operations provision for income taxes by taxing jurisdiction are as follows:

(\$ IN MILLIONS)					
For the year ended December 31:	2008		2007		2006
U.S. federal:					
Current	\$	338	\$	1,085	\$ 602
Deferred		1,263		683	1,326
		1,601		1,768	1,928
U.S. state and local:					
Deferred		216		141	11
Current		205		(19)	198
		421		122	209
Non-U.S.:				_	
Current		1,927		2,105	1,564
Deferred		432		76	200
		2,359		2,181	1,764
Total continuing operations provision for income taxes		4,381		4,071	3,901
Provision for social security, real estate, personal property and other					
taxes		4,076		3,832	3,461
TOTAL TAXES INCLUDED IN INCOME FROM CONTINUING					
OPERATIONS	\$	8,457	\$	7,903	\$ 7,362

A reconciliation of the statutory U.S. federal tax rate to the company's continuing operations effective tax rate is as follows:

For the year ended December 31:	2008	2007	2006
Statutory rate	35%	35%	35%
Foreign tax differential	(8)	(6)	(5)
State and local	1	1	1
Other	(2)	(2)	(2)
EFFECTIVE RATE	26%	28%	29%

During the second quarter of 2008, the company reached agreement with the Internal Revenue Service (IRS) regarding claims for certain tax incentives. The resolution of this matter resulted in a net tax benefit of \$281 million. Also, during the second quarter, the company completed its analysis with respect to certain issues associated with newly published U.S. tax regulations. The review resulted in a tax benefit of \$200 million. The above benefits were predominately offset by the second-quarter 2008 tax cost associated with the intercompany transfer of certain intellectual property during the quarter.

During the fourth quarter of 2008, the IRS concluded its examination of the company's income tax returns for 2004 and 2005 and issued 100 a final Revenue Agent's Report (RAR). The company has agreed with all of the adjustments contained in the RAR, with the exception of a proposed adjustment, with a pre-tax amount in excess of \$2 billion, relating to valuation matters associated with the intercompany transfer of certain intellectual property in 2005 and computational issues related to certain tax credits. The company disagrees with the IRS on these specific matters and intends to contest the proposed adjustments through the IRS appeals process and the courts, if necessary. The company has redetermined its unrecognized tax benefits, including all similar items during open tax years, based on the agreed and disputed adjustments contained in the RAR and associated information and analysis. As a result, the company has recorded a net increase in tax reserves and an associated charge to the provision for income taxes of \$85 million.

In addition, in 2008, the company's effective tax rate also benefited from a net increase in the utilization of foreign tax credits.

The significant components of deferred tax assets and liabilities that are recorded in the Consolidated Statement of Financial Position were as follows:

DEFERRED TAX ASSETS

(\$ IN MILLIONS) At December 31:	2008	2007*
Retirement-related benefits	\$ 5,215	\$ 2,505
Stock-based and other compensation	2,579	2,920
Federal/State tax loss/state credit carryforwards	862	781
Capitalized research and development	795	1,050
Foreign tax loss/credit carryforwards	642	498
Deferred income	739	645
Bad debt, inventory and warranty reserves	561	647
Other	 2,061	1,962
Gross deferred tax assets	 13,454	11,008
Less: valuation allowance	720	772
NET DEFERRED TAX ASSETS	\$ 12,734	\$ 10,236

^{*} Reclassified to conform with 2008 presentation.

DEFERRED TAX LIABILITIES

(\$ IN MILLIONS) At December 31:	2008	2007*
Leases	\$ 1,913	\$ 1,635
Depreciation	941	478
Software development costs	449	462
Retirement-related benefits	104	4,964
Other	1,059	856
GROSS DEFERRED TAX LIABILITIES	\$ 4,466	\$ 8,395

^{*} Reclassified to conform with 2008 presentation.

Management Discussion	18
Consolidated Statements	60
Notes	66
A–E	66
F–J	86
K-Q	88
K. BORROWINGS	88

JMS Job Number: 08-30758-3	Printed: 24-Feb-2009;11:34:05	(v.214)	HTML Page: 84.1
File: DISK114:[08ZDV3.08ZDV15803]30758-3-KW-27_ZDV15803.CHC		Chksum: 195609	Folio: 100
User: CARIASB EFW: 2189817	Client: IBM CORPORATION		Doc # 6
L. DERIVATIVES AND HEDGING	90		
TRANSACTIONS			
M. OTHER LIABILITIES	94		
N. STOCKHOLDERS' EQUITY ACTIVITY	95		
O. CONTINGENCIES AND COMMITMENTS	97		
P. TAXES	99		
Q. RESEARCH, DEVELOPMENT AND	101		
ENGINEERING			
R-W	102		
	100		

JMS Job Number: 08-30758-3 Printed: 24-Feb-2009;11:34:05 HTML Page: 85 File: DISK114:[08ZDV3.08ZDV15803]30758-3-KW-27_ZDV15803.CHC Created: Feb 22 07:52 2009 Chksum: 1036901 EFW: 2189817 Client: IBM CORPORATION User: CARIASB

For income tax return purposes, the company has foreign and domestic loss carryforwards, the tax effect of which is \$989 million as well as state tax credit carryforwards of \$515 million. Substantially all of these carryforwards are available for at least two years or are available for ten years or more.

Folio: 101

Doc# 6

The company has certain foreign tax loss carryforwards that have not been reflected in the gross deferred tax asset balance. These losses, the potential tax benefit of which is approximately \$1.3 billion, have not been recorded in the Consolidated Statement of Financial Position as the company has not determined if it will claim these losses. The company is currently evaluating whether to claim these losses and expects to make a decision within the next six months.

The valuation allowance at December 31, 2008, principally applies to certain foreign, state and local loss carryforwards that, in the opinion of management, are more likely than not to expire unutilized. However, to the extent that tax benefits related to these carryforwards are realized in the future, the reduction in the valuation allowance will reduce income tax expense. The year-to-year change in the allowance balance was a decrease of \$52 million.

The amount of unrecognized tax benefits at December 31, 2008 determined in accordance with the provisions of FIN 48 increased by \$804 million in 2008 to \$3,898 million. A reconciliation of the beginning and ending amount of unrecognized tax benefits is as follows:

(\$ IN MILLIONS)	2008	 2007
Balance at January 1	\$ 3,094	\$ 2,414
Additions based on tax positions related to the current year	1,481	745
Additions for tax positions of prior years	747	195
Reductions for tax positions of prior years (including impacts due to a lapse in statute)	(1,209)	(144)
Settlements	(215)	(116)
BALANCE AT DECEMBER 31	\$ 3,898	\$ 3,094

The additions to the unrecognized tax benefits related to the current and prior years are primarily attributable to various transfer pricing and related valuation matters, certain tax incentives and credits, acquisition related matters and other non-U.S. and state matters.

The settlements and reductions to the unrecognized tax benefits for tax positions of prior years are primarily attributable to the conclusion of the company's various U.S. and non-U.S. income tax examinations, the agreement reached with the IRS regarding claims for certain tax incentives, the company's analysis with respect to certain issues associated with newly published U.S. tax regulations and various non-U.S. matters including impacts due to lapses in statutes of limitation.

The liability at December 31, 2008 of \$3,898 million can be reduced by \$532 million of offsetting tax benefits associated with the correlative effects of potential transfer pricing adjustments, state income taxes and timing adjustments. The net amount of \$3,366 million, if recognized, would favorably affect the company's effective tax rate.

Interest and penalties related to income tax liabilities are included in income tax expense. During the year ended December 31, 2008, the company recognized \$96 million in interest and penalties; in 2007, the company recognized \$85 million in interest and penalties. The company has \$286 million for the payment of interest and penalties accrued at December 31, 2008 and had \$195 million accrued at December 31, 2007.

It is not anticipated that the amount of unrecognized tax benefits reflected as of December 31, 2008 will materially change in the next 12 months; any changes are not expected to have a significant impact on the results of operations, cash flows or the financial position of the company.

With limited exception, the company is no longer subject to U.S. federal, state and local or non-U.S. income tax audits by taxing authorities for years through 2002. The years subsequent to 2002 contain matters that could be subject to differing interpretations of applicable tax laws and regulations as it relates to the amount and/or timing of income, deductions and tax credits. Although the outcome of tax audits is always uncertain, the company believes that adequate amounts of tax and interest have been provided for any adjustments that are expected to result for these years.

It is expected that the audit of the company's 2006 and 2007 U.S. income tax returns will commence in the first quarter of 2009.

The company has not provided deferred taxes on \$21.9 billion of undistributed earnings of non-U.S. subsidiaries at December 31, 2008, as it is the company's policy to indefinitely reinvest these earnings in non-U.S. operations. However, the company periodically repatriates a portion of these earnings to the extent that it does not incur an additional U.S. tax liability. Quantification of the deferred tax liability, if any, associated with indefinitely reinvested earnings is not practicable.

For additional information on the company's effective tax rate refer to the "Looking Forward" section of the Management Discussion on page 45.

Research, Development and Engineering

RD&E expense was \$6,337 million in 2008, \$6,153 million in 2007 and \$6,107 million in 2006.

The company incurred expense of \$6,015 million in 2008, \$5,754 million in 2007 and \$5,682 million in 2006 for scientific research and the application of scientific advances to the development of new and improved products and their uses, as well as services and their application. Within these amounts, software-related expense was \$3,359 million, \$3,037 million and \$2,842 million in 2008, 2007 and 2006, respectively. In addition, included in the expense was a charge of \$24 million in 2008 and \$7 million in 2006 for acquired IPR&D.

Expense for product-related engineering was \$322 million, \$399 million and \$425 million in 2008, 2007 and 2006, respectively.

 JMS Job Number:
 08-30758-3
 Printed:
 24-Feb-2009;11:34:05
 (v.214)
 HTML Page:
 86

 File:
 DISK114:[08ZDV3.08ZDV15803]30758-3-KW-27_ZDV15803.CHC
 Created:
 Feb 22 07:52 2009
 Chssum:
 178327
 Folio:
 102

 User:
 CARIASB
 EFW:
 2189817
 Client:
 IBM CORPORATION
 18327
 Doc # 6

Note R. Earnings Per Share of Common Stock

The following table presents the computation of basic and diluted earnings per share of common stock.

For the year ended December 31:		2008		2007		2006
Weighted-average number of shares on which earnings per share						
calculations are based:						
BASIC:	1,35	59,769,923	1.	,423,039,79		1,530,806,987
Add-incremental shares under stock compensation plans	2	20,190,885		22,730,97	1	18,074,331
Add-incremental shares associated with Accelerated Share						
Repurchase agreements		_		1,891,09	5	_
Add-incremental shares associated with convertible notes		_		1,362,19	1	3,273,706
Add-incremental shares associated with contingently issuable shares		1,812,328		1,546,52	9	1,380,360
ASSUMING DILUTION	1,38	31,773,136	1.	,450,570,57	9	1,553,535,384
(\$ IN MILLIONS EXCEPT PER SHARE AMOUNTS)						
BASIC						
Income from continuing operations	\$	12,334	\$	10,418	\$	9,416
(Loss)/income from discontinued operations				(00)		76
NET INCOME FROM TOTAL OPERATIONS ON WHICH				/		
BASIC EARNINGS PER SHARE IS CALCULATED	\$	12,334	\$	10,418	\$	9,492
ASSUMING DILUTION:		,	_		_	
Income from continuing operations	\$	12,334	\$	10,418	\$	9,416
Less–net income applicable to contingently issuable shares		1				_
Income/(loss) from discontinued operations		_		(00)		76
NET INCOMÉ FROM TOTAL OPERATIONS ON WHICH						
DILUTEDEARNINGS PER SHARE IS CALCULATED	\$	12,333	\$	10,418	\$	9,492
Earnings/(loss) per share of common stock:						
ASSUMING DILUTION:						
Continuing operations	\$	8.93	\$	7.18	\$	6.06
Discontinued operations		_		(0.00)		0.05
TOTAL ASSUMING DILUTION	\$	8.93	\$	7.18	\$	6.11
BASIC:	-					
Continuing operations	\$	9.07	\$	7.32	\$	6.15
Discontinued operations		_		(0.00)		0.05
TOTAL BASIC	\$	9.07	\$	7.32	\$	6.20

Weighted-average stock options to purchase 42,981,463 common shares in 2008, 62,782,516 common shares in 2007 and 157,942,283 common shares in 2006 were outstanding, but were not included in the computation of diluted earnings per share because the exercise price of the options was greater than the average market price of the common shares for the full year, and therefore, the effect would have been antidilutive.

Management Discussion	18
Consolidated Statements	60
Notes	66
A–E	66
F–J	86
K-Q	88
R-W	102
R. EARNINGS PER SHARE OF COMMON	102
STOCK	
S. RENTAL EXPENSE AND LEASE	103
COMMITMENTS	
T. STOCK-BASED COMPENSATION	103
U. RETIREMENT-RELATED BENEFITS	106
V. SEGMENT INFORMATION	116
W. SUBSEQUENT EVENT	119
	102

 JMS Job Number: 08-30758-3
 Printed: 24-Feb-2009;11:34:05
 (v.214)
 HTML Page: 87

 File: DISK114:[08ZDV3.08ZDV15803]30758-3-KW-29_ZDV15803.CHC
 Created: Feb 24 07:05 2009
 Chksum: 543484
 Folio: 103

 User: CARIASB
 EFW: 2189817
 Client: IBM CORPORATION
 Doc # 6

Note S. Rental Expense and Lease Commitments

Rental expense from continuing operations, including amounts charged to inventories and fixed assets, and excluding amounts previously reserved, was \$1,681 million in 2008, \$1,559 million in 2007 and \$1,446 million in 2006. Rental expense in agreements with rent holidays and scheduled rent increases is recorded on a straight-line basis over the lease term. Contingent rentals are included in the determination of rental expense as accruable. Rental expense in prior periods is presented to conform with 2008 presentation, inclusive of rental expenses associated with automobile leases within certain countries. The table below depicts gross minimum rental commitments from continuing operations under noncancelable leases, amounts related to vacant space associated with infrastructure reductions and restructuring actions taken prior to 1994, and in 1999, 2002 and 2005 (previously reserved), sublease income commitments and capital lease commitments. These amounts reflect activities primarily related to office space, as well as manufacturing facilities.

(\$ IN MILLIONS)	2009	2010	2011	2	2012	2013	Beyo	ond 2013
Operating lease commitments:								
Gross minimum rental commitments								
(including vacant space below)	\$ 1,481	\$ 1,299	\$ 1,013	\$	748	\$ 614	\$	814
Vacant space	\$ 52	\$ 38	\$ 28	\$	24	\$ 17	\$	61
Sublease income commitments	\$ 58	\$ 38	\$ 26	\$	17	\$ 12	\$	8
Capital lease commitments	\$ 57	\$ 56	\$ 22	\$	30	\$ 10	\$	38

Note T. Stock-Based Compensation

Stock-based compensation cost is measured at grant date, based on the fair value of the award, and is recognized over the employee requisite service period. See note A, "Significant Accounting Policies," on page 72 for additional information.

The following table presents total stock-based compensation cost included in the Consolidated Statement of Earnings.

(\$ IN MILLIONS)				
For the year ended December 31:	 2008	2007		2006
Cost	\$ 116	\$	166	\$ 216
Selling, general and administrative	484		480	541
Research, development and engineering	58		68	89
Other (income) and expense*	_		(1)	_
Pre-tax stock-based compensation cost	659		713	846
Income tax benefits	(224)		(248)	(305)
TOTAL STOCK-BASED COMPENSATION COST	\$ 435	\$	464	\$ 541

^{*} Reflects the one-time effects of the divestiture of the Printing Systems business in the second quarter of 2007.

Total unrecognized compensation cost related to non-vested awards at December 31, 2008 and 2007 was \$1,076 million and \$1,101 million, respectively, and is expected to be recognized over a weighted-average period of approximately three years.

There was no significant capitalized stock-based compensation cost at December 31, 2008, 2007 and 2006.

INCENTIVE AWARDS

Stock-based incentive awards are provided to employees under the terms of the company's long-term performance plans (the "Plans"). The Plans are administered by the Executive Compensation and Management Resources Committee of the Board of Directors (the "Committee"). Awards available under the Plans principally include at-the-money stock options, restricted stock units, performance share units, premium-priced stock options or any combination thereof. The nonmanagement members of the IBM Board of Directors also received stock options under a director stock option plan through December 31, 2006. The director stock option plan was terminated effective January 1, 2007.

The amount of shares originally authorized to be issued under the company's existing Plans was 274.1 million at December 31, 2008 and 2007. In addition, certain incentive awards granted under previous plans, if and when those awards were canceled, could be reissued under the company's existing Plans. As such, 47.6 million and 46.7 million additional awards were considered authorized to be issued under the company's existing Plans as of December 31, 2008 and 2007, respectively. There were 23.8 million and 34.8 million option awards outstanding (which were included in the total options outstanding at December 31, 2008 and 2007, respectively) under previous plans that, if and when canceled, would increase the number of authorized shares. There were 130.1 million and 131.4 million unused shares available to be granted under the Plans as of December 31, 2008 and 2007, respectively.

Under the company's long-standing practices and policies, all awards are approved prior to or on the date of grant. The exercise price of at-the-money stock options is the average of the high and

JMS Job Number: 08-30758-3 Printed: 24-Feb-2009;11:34:05 HTML Page: 88 (v.214)File: DISK114:[08ZDV3.08ZDV15803]30758-3-KW-29_ZDV15803.CHC Created: Feb 24 07:05 2009 Chksum: 166053 Folio: 104 Client: IBM CORPORATION User: CARIASB Doc# 6

low market price on the date of grant. The options approval process specifies the individual receiving the grant, the number of options or the value of the award, the exercise price or formula for determining the exercise price and the date of grant. All awards for senior management are approved by the Committee. All awards for employees other than senior management are approved by senior management pursuant to a series of delegations that were approved by the Committee, and the grants made pursuant to these delegations are reviewed periodically with the Committee. Awards that are given as part of annual total compensation for senior management and other employees are made on specific cycle dates scheduled in advance. With respect to awards given in connection with promotions or new hires, the company's policy requires approval of such awards prior to the grant date, which is typically the date of the promotion or the date of hire. The exercise price of these options is the average of the high and low market price on the date of grant.

Stock Options

Stock options are awards which allow the employee to purchase shares of the company's stock at a fixed price. Stock options are granted at an exercise price equal to or greater than the company stock price on the date of grant. These awards, which generally vest 25 percent per year, are fully vested four years from the date of grant and have a contractual term of ten years. The company also had a stock-based program under the Plans for its senior executives, designed to drive improved performance and increase the ownership executives have in the company. These executives had the opportunity to receive at-the-money stock options by agreeing to defer a certain percentage of their annual incentive compensation into IBM equity, where it is held for three years or until retirement. In 2005, this program was expanded to cover all executives of the company. Options under this program become fully vested three years from the date of grant and have a contractual term of ten years. The plan element permitting executives to defer annual incentive compensation into IBM equity and receive at-the-money stock options was terminated at December 31, 2006.

The company estimates the fair value of stock options using the Black-Scholes valuation model, consistent with the provisions of SFAS No. 123(R), "Share-Based Payment" (SFAS No. 123(R)) and SAB No. 107. Key inputs and assumptions used to estimate the fair value of stock options include the grant price of the award, the expected option term, volatility of the company's stock, the risk-free rate and the company's dividend yield. Estimates of fair value are not intended to predict actual future events or the value ultimately realized by employees who receive equity awards, and subsequent events are not indicative of the reasonableness of the original estimates of fair value made by the company.

The fair value of each stock option grant was estimated at the date of grant using a Black-Scholes option pricing model. The following table presents the weighted-average assumptions used in the valuation and the resulting weighted-average fair value per option granted.

For the year ended December 31:	2008+	2007	2006
Option term (years)*		5	5
Volatility**		23.1%	26.2%
Risk-free interest rate (zero coupon U.S. treasury note)	_	4.5%	4.9%
Dividend yield	_	1.4%	1.3%
Weighted-average fair value per option granted	_ :	\$ 26 \$	23

During the year ended December 31, 2008, the company did not grant stock options.

The option term is the number of years that the company estimates, based upon history, that options will be outstanding

prior to exercise or forfeiture.

The company's estimates of expected volatility are principally based on daily price changes of the company's stock over the expected option term, as well as the additional requirements included in the provisions of SFAS No. 123(R) and the guidance provided by SAB No. 107.

The following table summarizes option activity under the Plans during the years ended December 31, 2008, 2007 and 2006.

	20	08		20	07	2006						
	. Avg. se Price	No. of Shares Under Option	Wtd. Exercis		No. of Shares Under Option	Wtd. Avg. Exercise Price	No. of Shares Under Option					
Balance at January 1	\$ 100	157,661,257	\$	95	207,663,223	\$ 91						
Options granted	_	_		103	1,087,381	85	2,013,623					
Options exercised	91	(36,282,000)		77	(46,961,380)	53	(21,685,948)					
Options canceled/expired	109	(2,072,087)		106	(4,127,967)	100	(8,734,492)					
BALANCE AT		·										
DECEMBER 31	\$ 102	119,307,170	\$	100	157,661,257	\$ 95	207,663,223					
EXERCISABLE AT												
DECEMBER 31	\$ 102	114,445,381	\$	100	144,092,169	\$ 95	177,318,905					

Management Discussion	18
Consolidated Statements	60
Notes	66
A-E	66
F-J	86
K-Q	88
	102
R. EARNINGS PER SHARE OF COMMON STOCK	102
S. RENTAL EXPENSE AND LEASE	103
COMMITMENTS	
T. STOCK-BASED COMPENSATION	103
U. RETIREMENT-RELATED BENEFITS	106
V. SEGMENT INFORMATION	116
W. SUBSEQUENT EVENT	119

 JMS Job Number: 08-30758-3
 Printed: 24-Feb-2009;11:34:05
 (v.214)
 HTML Page: 89

 File: DISK114:[08ZDV3.08ZDV15803]30758-3-KW-29_ZDV15803.CHC
 Created: Feb 24 07:05 2009
 Chksum: 72443
 Folio: 105

 User: CARIASB
 EFW: 2189817
 Client: IBM CORPORATION
 Doc # 6

During the year ended December 31, 2007, the company did not grant any stock options with exercise prices greater than the stock price at the date of grant. During the year ended December 31, 2006, the company granted approximately 0.5 million stock options with exercise prices greater than the stock price at the date of grant with weighted-average exercise prices of \$91, which are included in the table on the bottom of page 104.

The shares under option at December 31, 2008 were in the following exercise price ranges:

		Options Outstanding													
Exercise Price Range	E	d. Avg. kercise Price	Number of Shares Under Option		Aggregate Intrinsic Value	Wtd. Avg. Remaining Contractual Life (in years)									
\$60-\$85	\$	77	23,335,453	\$	169,255,650	4									
\$85-\$105		98	48,113,395		_	4									
\$105 and over		118	47,858,322		_	2									
	\$	102	119,307,170	\$	169,255,650	3									
			Options I	Exerci	sable										
Exercise Price Range	E	d. Avg. kercise Price	Number of Shares Under Option		Aggregate Intrinsic Value	Wtd. Avg. Remaining Contractual Life (in years)									
\$60-\$85	\$	77	21,972,870	\$	167,281,212	4									
\$85-\$105		98	44,616,356		_	4									
\$105 and over		118	47,856,155			2									
	\$	102	114,445,381	\$	167,281,212	3									

In connection with various acquisition transactions, there were an additional 2.0 million options outstanding at December 31, 2008, as a result of the company's assumption of options granted by the acquired entities. The weighted-average exercise price of these options was \$56 per share.

Exercises of Employee Stock Options

The total intrinsic value of options exercised during the years ended December 31, 2008, 2007 and 2006 was \$1,073 million, \$1,414 million and \$727 million, respectively. The total cash received from employees as a result of employee stock option exercises for the years ended December 31, 2008, 2007 and 2006 was approximately \$3,320 million, \$3,619 million and \$1,149 million, respectively. In connection with these exercises, the tax benefits realized by the company for the years ended December 31, 2008, 2007 and 2006 were \$356 million, \$481 million and \$242 million, respectively.

The company settles employee stock option exercises primarily with newly issued common shares and, occasionally, with treasury shares. Total treasury shares held at December 31, 2008 and 2007 were approximately 758 million and 672 million shares, respectively.

Stock Awards

In lieu of stock options, currently the company grants its employees stock awards. These awards are made in the form of Restricted Stock Units (RSUs), including Retention Restricted Stock Units (RRSUs), or Performance Share Units (PSUs). RSUs are stock awards granted to employees that entitle the holder to shares of common stock as the award vests, typically over a two- to five-year period. The fair value of the awards is determined and fixed on the grant date based on the company's stock price. For RSUs awarded after December 31, 2007, dividend equivalents will not be paid. The fair value of such RSUs is determined and fixed on the grant date based on the company's stock price adjusted for the exclusion of dividend equivalents.

The following table summarizes RSU activity under the Plans during the years ended December 31, 2008, 2007 and 2006.

		20	008	2	007	20	006
	Wtd.	Avg.	Number	Wtd. Avg.	Number	Wtd. Avg.	Number
	Gran	t Price	of Units	Grant Price	of Units	Grant Price	of Units
Balance at January 1	\$	94	11,887,746	\$ 84	10,217,258	\$ 83	6,813,698
RSUs granted		107	4,587,011	104	4,929,141	85	4,831,227
RSUs released		88	(3,526,580)	77	(2,747,110)	76	(1,037,927)
RSUs canceled/forfeited		98	(550,662)	88	(511,543)	85	(389,740)
BALANCE AT DECEMBER 31	\$	100	12,397,515	\$ 94	11,887,746	\$ 84	10,217,258

JMS Job Number: 08-30758-3 Printed: 24-Feb-2009;11:34:05 HTML Page: 90 (v.214)File: DISK114:[08ZDV3.08ZDV15803]30758-3-KW-29_ZDV15803.CHC Created: Feb 24 07:05 2009 Chksum: 528999 Folio: 106 Client: IBM CORPORATION Doc# 6

The remaining weighted-average contractual term of RSUs at December 31, 2008, 2007 and 2006 is the same as the period over which the remaining cost of the awards will be recognized, which is approximately three years. The fair value of RSUs granted during the years ended December 31, 2008, 2007 and 2006 was \$490 million, \$513 million and \$410 million, respectively. The total fair value of RSUs vested and released during the years ended December 31, 2008, 2007 and 2006 was \$311 million, \$213 million and \$79 million. As of December 31, 2008, 2007 and 2006, there was \$863 million, \$740 million and \$501 million, respectively, of unrecognized compensation cost related to nonvested RSUs. The company received no cash from employees as a result of employee vesting and release of RSUs for the years ended December 31, 2008, 2007 and

PSUs are stock awards where the number of shares ultimately received by the employee depends on the company's performance against specified targets and typically vest over a three-year period. The fair value of each PSU is determined on the grant date, based on the company's stock price, and assumes that performance targets will be achieved. Over the performance period, the number of shares of stock that will be issued is adjusted upward or downward based upon the probability of achievement of performance targets. The ultimate number of shares issued and the related compensation cost recognized as expense will be based on a comparison of the final performance metrics to the specified targets. The fair value of PSUs granted during the years ended December 31, 2008, 2007 and 2006 was \$126 million, \$116 million and \$104 million, respectively. Total fair value of PSUs vested and released during the years ended December 31, 2008, 2007 and 2006 was \$78 million, \$88 million and \$67 million, respectively.

In connection with vesting and release of RSUs and PSUs, the tax benefits realized by the company for the years ended December 31, 2008, 2007 and 2006 were \$165 million, \$133 million and \$59 million, respectively.

IBM EMPLOYEES STOCK PURCHASE PLAN

The company maintains a non-compensatory Employees Stock Purchase Plan (ESPP). The ESPP enables eligible participants to purchase full or fractional shares of IBM common stock at a five-percent discount off the average market price on the day of purchase through payroll deductions of up to 10 percent of eligible compensation. Eligible compensation includes any compensation received by the employee during the year. The ESPP provides for offering periods during which shares may be purchased and continues as long as shares remain available under the ESPP, unless terminated earlier at the discretion of the Board of Directors. Individual ESPP participants are restricted from purchasing more than \$25,000 of common stock in one calendar year or 1,000 shares in an offering period.

Employees purchased 3.5 million, 4.0 million and 5.8 million shares under the ESPP during the years ended December 31, 2008, 2007 and 2006, respectively. Cash dividends declared and paid by the company on its common stock also include cash dividends on the company stock purchased through the ESPP. Dividends are paid on full and fractional shares and can be reinvested in the ESPP. The company stock purchased through the ESPP is considered outstanding and is included in the weighted-average outstanding shares for purposes of computing basic and diluted earnings per share.

Approximately 12.8 million, 16.3 million and 20.3 million shares were available for purchase under the ESPP at December 31, 2008, 2007 and 2006, respectively.

Retirement-Related Benefits

DESCRIPTION OF PLANS

IBM sponsors defined benefit pension plans and defined contribution plans that cover substantially all regular employees, a supplemental retention plan that covers certain U.S. executives and nonpension postretirement benefit plans primarily consisting of retiree medical and dental benefits for eligible retirees and dependents.

DEFINED BENEFIT PENSION PLANS

IBM Personal Pension Plan

IBM provides U.S. regular, full-time and part-time employees hired prior to January 1, 2005 with noncontributory defined benefit pension benefits via the IBM Personal Pension Plan. Prior to 2008, the IBM Personal Pension Plan consisted of a tax qualified (qualified) plan and a non-tax qualified (nonqualified) plan. Effective January 1, 2008, the non-qualified plan was renamed the Excess Personal Pension Plan (Excess PPP) and the qualified plan is now referred to as the Qualified PPP. The combined plan is now referred to as the PPP. The Qualified PPP is funded by company contributions to an irrevocable trust fund, which is held for the sole benefit of participants and beneficiaries. The Excess PPP, which is unfunded, provides benefits in excess of IRS limitations for qualified plans.

Benefits provided to the PPP participants are calculated using benefit formulas that vary based on the participant. Pension benefits are calculated using one of two methods based upon specified criteria used to determine each participant's eligibility. The first method uses a five-year, final pay formula that determines benefits based on salary, years of service, mortality and other participant-specific factors. The

Management Discussion	18
Consolidated Statements	60
Notes	66
A-E	66
F-J	86
K-Q	88
R-W	102
R. EARNINGS PER SHARE OF COMMON STOCK	102
S. RENTAL EXPENSE AND LEASE	103
COMMITMENTS	
T. STOCK-BASED COMPENSATION	103
U. RETIREMENT-RELATED BENEFITS	106
V. SEGMENT INFORMATION	116
W. SUBSEQUENT EVENT	119
	106

 JMS Job Number:
 08-30758-3
 Printed:
 24-Feb-2009;11:34:05
 (v.214)
 HTML Page:
 91

 File:
 DISK114:[08ZDV3.08ZDV15803]30758-3-KW-29_ZDV15803.CHC
 Created:
 Feb 24 07:05 2009
 Chksum:
 907494
 Folio:
 107

 User:
 CARIASB
 EFW:
 2189817
 Client:
 IBM CORPORATION
 Doc # 6

second method is a cash balance formula that calculates benefits using a percentage of employees' annual salary, as well as an interest crediting rate.

Benefit accruals under the IBM Personal Pension Plan ceased December 31, 2007 for all participants.

U.S. Supplemental Executive Retention Plan

The company also sponsors a non-qualified U.S. Supplemental Executive Retention Plan (Retention Plan). The Retention Plan, which is unfunded, provides benefits to eligible U.S. executives based on average earnings, years of service and age at termination of employment. Effective July 1, 1999, the company replaced the then-effective Retention Plan with the current Retention Plan. Some participants in the previous Retention Plan will still be eligible for benefits under that prior plan if those benefits are greater than the benefits provided under the current plan.

Benefit accruals under the Retention Plan ceased December 31, 2007 for all participants.

DEFINED CONTRIBUTION PLANS

IBM 401(k) Plus Plan

U.S. regular, full-time and part-time employees are eligible to participate in the IBM 401(k) Plus Plan, which is a qualified defined contribution plan under section 401(k) of the Internal Revenue Code. Effective January 1, 2008, under the IBM 401(k) Plus Plan, eligible employees receive a dollar-for-dollar match of their contributions up to 6 percent of eligible compensation for those hired prior to January 1, 2005, and up to 5 percent of eligible compensation for those hired on or after January 1, 2005. In addition, eligible employees receive automatic contributions from the company equal to 1, 2 or 4 percent of eligible compensation based on their eligibility to participate in the PPP as of December 31, 2007. Employees receive automatic contributions and matching contributions after the completion of one year of service.

Prior to January 1, 2008, the company match equaled 50 percent of the first 6 percent of eligible compensation that participants contributed to the plan for those hired before January 1, 2005, and 100 percent of the first 6 percent contributed for those hired after December 31, 2004.

The company's matching contributions vest immediately and participants are always fully vested in their own contributions. All contributions, including the company match, are made in cash and invested in accordance with participants' investment elections. There are no minimum amounts that must be invested in company stock, and there are no restrictions on transferring amounts out of company stock to another investment choice, other than excessive trading rules applicable to such investments.

IBM Excess 401(k) Plus Plan

Effective January 1, 2008, the company replaced the IBM Executive Deferred Compensation Plan, an unfunded, non-qualified, defined contribution plan, with the IBM Excess 401(k) Plus Plan (Excess 401(k)), an unfunded, non-qualified defined contribution plan. All employees whose eligible compensation is expected to exceed the IRS compensation limit for qualified plans are eligible to participate in the Excess 401(k). The purpose of the Excess 401(k) is to provide benefits that would be provided under the qualified IBM 401(k) Plus Plan if the compensation limits did not apply.

Amounts deferred into the Excess 401(k) are recordkeeping (notional) accounts and are not held in trust for the participants. Participants in the Excess 401(k) may invest their notional accounts in the primary investment options available to all employees through the 401(k) Plus Plan. Participants in the Excess 401(k) are also eligible to receive company match, automatic contributions and transition credits, if applicable, on eligible compensation deferred into the Excess 401(k) and on compensation earned in excess of the Internal Revenue Code pay limit once they have completed one year of service. Amounts deferred into the Excess 401(k), including company contributions are recorded as liabilities.

NONPENSION POSTRETIREMENT BENEFIT PLAN

U.S. Nonpension Postretirement Plan

The company sponsors a defined benefit nonpension postretirement benefit plan that provides medical and dental benefits to eligible U.S. retirees and eligible dependents, as well as life insurance for eligible U.S. retirees. Effective July 1, 1999, the company established a Future Health Account (FHA) for employees who were more than five years from retirement eligibility. Employees who were within five years of retirement eligibility are covered under the company's prior retiree health benefits arrangements. Under either the FHA or the prior retiree health benefit arrangements, there is a maximum cost to the company for retiree health benefits.

Since January 1, 2004, new hires, as of that date or later, are not eligible for company subsidized postretirement benefits.

Non-U.S. Plans

Most subsidiaries and branches outside the United States sponsor defined benefit and/or defined contribution plans that cover substantially all regular employees. The company deposits funds under various fiduciary-type arrangements, purchases annuities under group contracts or provides reserves for these plans. Benefits under the defined benefit plans are typically based either on years of service and the employee's compensation (generally during a fixed number of years immediately before retirement) or on annual credits. The range of assumptions that are used for the non-U.S. defined benefit plans reflect the different economic environments within the various countries.

In addition, certain of the company's non-U.S. subsidiaries sponsor defined benefit nonpension postretirement benefit plans that provide medical and dental benefits to eligible non-U.S. retirees and eligible dependents, as well as life insurance for certain eligible non-U.S. retirees. However, most of the non-U.S. retirees are covered by local government sponsored and administered programs.

 JMS Job Number:
 08-30758-3
 Printed:
 24-Feb-2009;11:34:05
 (v.214)
 HTML Page:
 92

 File:
 DISK114:[08ZDV3.08ZDV15803]30758-3-KW-29_ZDV15803.CHC
 Created:
 Feb 24 07:05 2009
 Chksum:
 626437
 Folio:
 108

 User:
 CARIASB
 EFW:
 2189817
 Client:
 IBM CORPORATION
 Doc # 6

PLAN FINANCIAL INFORMATION

Summary of Financial Information

The following table presents a summary of the total retirement-related benefits net periodic (income)/cost recorded in the Consolidated Statement of Earnings.

(\$ IN MILLIONS)		U.S	. Plans]	Non	-U.S. Pla	ns			Total						
For the year ended December 31:	 2008	2	2007*	- 1	2006*	2008		2007*	2006*		_	2008		2007*		2006*		
Defined benefit pension plans	\$ (948)	\$	473	\$	549	\$ 380	\$	822	\$	724	\$	(568)	\$	1,295	\$	1,273		
Retention Plan	13		23		20							13		23		20		
Total defined benefit pension plans																		
(income)/cost	\$ <u>(936</u>)	\$	496	\$	569	\$ 380	\$	822	\$	724	\$	<u>(556</u>)	\$	1,318	\$	1,293		
IBM 401(k) Plus Plan and Non-U.S.	 										_				_			
plans	\$ 1,034	\$	390	\$	358	\$ 540	\$	478	\$	377	\$	1,574	\$	868	\$	735		
Excess 401(k)	36		12		11							36		12		11		
Total defined contribution plans cost	\$ 1,069	\$	402	\$	370	\$ 540	\$	478	\$	377	\$	1,609	\$	880	\$	747		
Nonpension postretirement benefit																		
plans cost	\$ 310	\$	342	\$	335	\$ 53	\$	57	\$	53	\$	363	\$	399	\$	388		
TOTAL																		
RETIREMENT-RELATED																		
BENEFITS NET PERIODIC																		
COST	\$ 443	\$	1,240	\$	1,274	\$ 973	\$	1,357	\$	1,154	\$	1,416	\$	2,597	\$	2,428		

^{*} Reclassified to conform with 2008 presentation.

The following table presents a summary of the total projected benefit obligation (PBO) for defined benefit plans, accumulated postretirement benefit obligation (APBO) for nonpension postretirement benefit plans (benefit obligations), fair value of plan assets and the associated funded status recorded in the Consolidated Statement of Financial Position.

(\$ IN MILLIONS)		Ber Oblig	nefit ation	18		Fair of Plan		-		Funded	d Status*			
At December 31:		2008		2007**		2008		2007**		2008		2007**		
U.S. Plans:														
Overfunded plans:	_													
Qualified PPP	\$	_	\$	46,323	\$	_	\$	57,191	\$	_	\$	10,868		
Underfunded plans:	_													
Qualified PPP	\$	47,297	\$		\$	45,918	\$	_	\$	(1,379)	\$			
Excess PPP		1,224		1,135		_		_		(1,224)		(1,135)		
Retention Plan		235		215		_		_		(235)		(215)		
Nonpension postretirement benefit plan		5,224		5,472		113		504		(5,111)		(4,968)		
Total underfunded U.S. plans	\$	53,980	\$	6,822	\$	46,031	\$	504	\$	(7,949)	\$	(6,318)		
Non-U.S. Plans:														
Overfunded plans:	_													
Qualified defined benefit pension plans	\$	12,586	\$	29,168	\$,	\$	35,716	\$	1,598	\$	6,548		
Nonpension postretirement benefit plans		12				14				3		<u> </u>		
Total overfunded non-U.S. plans	\$	12,598	\$	29,168	\$	14,197	\$	35,716	\$	1,601	\$	6,548		
Underfunded plans:	_													
Qualified defined benefit pension plans	\$	21,179	\$	7,437	\$	14,980	\$	5,980	\$	(6,199)	\$	(1,457)		
Non-qualified defined benefit pension		5,406		5,686		_		_		(5,406)		(5,686)		
plans														
Nonpension postretirement benefit plans		<u>596</u>		769		65		121		(532)		(648)		
Total underfunded non-U.S. plans	\$	27,182	\$	13,892	\$	15,045	\$	6,101	\$	(12,137)	\$	(7,791)		
TOTAL OVERFUNDED PLANS	\$	12,598				14,197				1,601	\$	17,417		
TOTAL UNDERFUNDED PLANS	\$	81,162	\$	20,714	\$	61,076	\$	6,605	\$	(20,086)	\$	(14,109)		

^{*} Funded status is recognized in the Consolidated Statement of Financial Position as follows: Asset amounts as prepaid pension assets; (Liability) amounts as compensation and benefits (current liability) and retirement and nonpension postretirement benefit obligations (noncurrent liability).

^{**} Reclassified to conform with 2008 presentation.

Management Discussion	18
Consolidated Statements	60
Notes	66
A-E	66
F-J	86
K-Q	88
R-W	102
R. EARNINGS PER SHARE OF COMMON STOCK	102
S. RENTAL EXPENSE AND LEASE	103
COMMITMENTS	
T. STOCK-BASED COMPENSATION	103
U. RETIREMENT-RELATED BENEFITS	106
V. SEGMENT INFORMATION	116
W. SUBSEQUENT EVENT	119
•	

 JMS Job Number:
 08-30758-3
 Printed:
 24-Feb-2009;11:34:05
 (v.214)
 HTML Page:
 93

 File:
 DISK114:[08ZDV3.08ZDV15803]30758-3-KW-31_ZDV15803.CHC
 Created:
 Feb 22 07:55 2009
 Chksum:
 653413
 Folio:
 109

 User:
 CARIASB
 EFW:
 2189817
 Client:
 IBM CORPORATION
 Doc # 6

At December 31, 2008, the company's qualified defined benefit pension plans were 93 percent funded compared to the benefit obligations. The U.S. Qualified PPP was 97 percent funded. Overall, including non-qualifed plans, the company's defined benefit pension plans were 85 percent funded.

Defined Benefit Pension and Nonpension Postretirement Benefit Plan Financial Information

The following tables represent financial information for the company's retirement-related benefit plans. Defined benefit pension plans in U.S. Plans consist of the Qualified PPP, the Excess PPP and the Retention Plan. Defined benefit pension plans in the Non-U.S. Plans consist of all such plans sponsored by the company's subsidiaries. The nonpension postretirement benefit plan in the U.S. Plan represents the U.S. Nonpension Postretirement Benefit Plan. Nonpension postretirement benefit plans in the Non-U.S. Plans consist of all such plans sponsored by the company's subsidiaries. Prior year amounts were reclassified to conform with 2008 presentation.

The following table presents the components of net periodic (income)/cost of the company's retirement-related benefit plans recognized in Consolidated Statement of Earnings.

	Defined Benefit Pension Plans													
(\$ IN MILLIONS)			U	.S. Plans					Non	-U.S. Plans				
For the year ended December 31:		2008		2007		2006		2008		2007		2006		
Service cost	\$	_	\$	773	\$	791	\$	660	\$	688	\$	640		
Interest cost		2,756		2,660		2,525		2,042		1,825		1,626		
Expected return on plan assets		(3,978)		(3,703)		(3,613)		(2,725)		(2,528)		(2,314)		
Amortization of transition assets		_						0		(3)		(6)		
Amortization of prior service														
costs/(credits)		(7)		57		54		(129)		(125)		(105)		
Recognized actuarial losses		291		703		810		612		934		883		
Curtailments and settlements		2		5		_		(139)		2		_		
Multiemployer plan/other costs		_						59		29		1		
TOTAL NET PERIODIC														
(INCOME)/COST	\$	<u>(936</u>)	\$	496	\$	569	\$	380	\$	822	\$	724		

	Nonpension Postretirement Benefit Plans													
(\$ IN MILLIONS)			U.	.S. Plan					Non-	·U.S. Plans				
For the year ended December 31:		2008		2007		2006	20	008		2007	2006			
Service cost	\$	55	\$	69	\$	62	\$	10	\$	12	\$	12		
Interest cost		312		311		306		53		46		45		
Expected return on plan assets		(8)				_		(10)		(11)		(10)		
Amortization of transition assets		_				_		0		1		0		
Amortization of prior service														
costs/(credits)		(62)		(62)		(62)		(7)		(8)		(8)		
Recognized actuarial losses		9		24		29		14		17		15		
Curtailments and settlements		3						(6)						
TOTAL NET PERIODIC COST	\$	310	\$	342	\$	335	\$	53	\$	57	\$	53		

 JMS Job Number:
 08-30758-3
 Printed:
 24-Feb-2009;11:34:05
 (v.214)
 HTML Page:
 94

 File:
 DISK114:[08ZDV3.08ZDV15803]30758-3-KW-31_ZDV15803.CHC
 Created:
 Feb 22 07:55 2009
 Chssum:
 609924
 Folio:
 110

 User:
 CARIASB
 EFW:
 2189817
 Client:
 IBM CORPORATION
 609924
 Folio:
 10

The following table presents the changes in benefit obligations and plan assets of the company's retirement-related benefit plans.

		U.S. P		ed Benefit	Per	nsion Plan Non-U.S		one*		Nonpensi U.S.		Postretiren				
(\$ IN MILLIONS)	_	2008	Ian	2007	_	2008), FI	2007	_	2008	2007		Non-U. 2008			2007
Change in benefit obligation:																
Benefit obligation at beginning of year	\$	47,673	\$	47,839	\$	42,291	\$	40,861	\$	5,472	\$	5,773	\$	769	\$	680
Service cost		_		773		660		688		55		69		10		12
Interest cost		2,756		2,660		2,042		1,825		312		311		53		46
Plan participants' contributions		_		_		63		67		216		199		_		_
Acquisitions/divestitures, net		_		5		(6)		85		_		_		(1)		
Actuarial losses/(gains)		1,183		(484)		(64)		(2,388)		(191)		(203)		(12)		(44)
Benefits paid from trust		(2,999)		(3,046)		(1,814)		(1,638)		(656)		(650)		(31)		(6)
Direct benefit payments		(81)		(75)		(486)		(492)		(24)		(38)		(21)		(16)
Foreign exchange impact		_		_		(3,357)		3,279		_		_		(146)		98
Medicare subsidy		_		_		_		_		37		10		_		_
Plan amendments/curtailments/settlements		224		_		(157)		3		3				(13)		_
BENEFIT OBLIGATION AT END OF																
YEAR	\$	48,756	\$	47,673	\$	39,171	\$	42,291	\$	5,224	\$	5,472	\$	608	\$	769
Change in plan assets:										·						
Fair value of plan assets at beginning of																
year	\$		\$		\$	41,696	\$	38,207	\$	504	\$	47	\$		\$	99
Actual return on plan assets		(8,274)		7,324		(7,678)		1,483		4		15		10		11
Employer contributions		_		_		858		474		45		893		10		3
Acquisitions/divestitures, net						16		52				_		_		_
Plan participants' contributions		_		_		63		67		216		199		_		_
Benefits paid from trust		(2,999)		(3,046)		(1,814)		(1,638)		(656)		(650)		(31)		(6)
Foreign exchange impact		_		_		(3,978)		3,054		_		_		(30)		14
Plan amendments/curtailments/settlements						2		(3)								
FAIR VALUE OF PLAN ASSETS AT																
END OF YEAR	\$	45,918	\$	57,191	\$	29,164	\$	41,696	\$	113	\$	504	\$	79	\$	121
FUNDED STATUS AT END OF YEAR	\$	(2,838)	\$	9,519	\$	(10,007)	\$	(595)	\$	(5,111)	\$	(4,968)	\$	(529)	\$	(648)
Accumulated benefit obligation**	\$	48,756	\$	47,673	\$	37,759	\$	40,598		N/A		N/A		N/A		N/A

^{*} Excludes a defined benefit pension plan in Brazil due to restrictions on the use of plan assets imposed by governmental regulations.

N/A-Not applicable

The following table presents the net funded status recognized in the Consolidated Statement of Financial Position.

	 D	efin	ed Benefit	Pen	sion Plans					ent B	nt Benefit Plans				
	U.S. 1	Plan			Non-U.S	. PI	ans	U.S. I	Plan		N	on-U.S			
(\$ IN MILLIONS)	2008		2007		2008		2007	2008		2007	20	008	2	2007	
Prepaid pension assets	\$ 	\$	10,868	\$	1,598	\$	6,548	\$ 	\$		\$	3	\$		
Current															
liabilities—Compensation and															
benefits	(86)		(82)		(283)		(432)	(255)		_		(9)		(12)	
Noncurrent															
liabilities—Retirement and															
nonpension postretirement															
benefit obligations	(2,752)		(1,268)		(11,322)		(6,711)	(4,856)		(4,968)	((523)		(636)	
FUNDED STATUS—NET	\$ (2,838)	\$	9,519	\$	(10,007)	\$	(595)	\$ (5,111)	\$	(4,968)	\$ ((529)	\$	(648)	

The table on page 111 presents the pre-tax net loss and prior service costs/(credits) and transition (assets)/liabilities recognized in gains and (losses) not affecting retained earnings and the changes in pre-tax net loss, prior service costs/(credits) and transition (assets)/liabilities recognized in accumulated gains and (losses) not affecting retained earnings for the company's retirement-related benefit plans.

Management Discussion	18
Consolidated Statements	60
Notes	66
A-E	66
F-J	86
K-Q	88
R-Ŵ	102
R. EARNINGS PER SHARE OF COMMON	102
STOCK	
S. RENTAL EXPENSE AND LEASE	103
COMMITMENTS	
T. STOCK-BASED COMPENSATION	103
U. RETIREMENT-RELATED BENEFITS	106
V. SEGMENT INFORMATION	116
W. SUBSEQUENT EVENT	119
-	

^{**} Represents the Benefit Obligation assuming no future participant compensation increases.

 JMS Job Number:
 08-30758-3
 Printed:
 24-Feb-2009;11:34:05
 (v.214)
 HTML Page:
 95

 File:
 DISK114:[08ZDV3.08ZDV15803]30758-3-KW-31_ZDV15803.CHC
 Created:
 Feb 22 07:55 2009
 Chksum:
 866043
 Folio:
 111

 User:
 CARIASB
 EFW:
 2189817
 Client:
 IBM CORPORATION
 BM CORPORATION
 Doc # 6

	Defined Benefit Pension Plans						Nonpensio	ostretirem	ment Benefit Plans						
(\$ IN MILLIONS)	_	U.S. 1	Plan			Non-U.S	. Р		U.S. I	lan			Non-U.		
For the years ended December 31:		2008		2007		2008		2007	2008		2007		2008		2007
Net loss at January 1	\$	2,479	\$	7,286	\$	9,228	\$	11,504	\$ 657	\$	935	\$	186	\$	247
Current period loss/(gain)		13,435		(4,105)		10,339		(1,342)	(194)		(254)		(11)		(44)
Curtailments and settlements		_		_		(56)		_	_		_		(7)		—
Amortization of net loss included															
in net periodic (income)/cost		<u>(291</u>)		<u>(703</u>)		<u>(612</u>)	_	(934)	<u>(9)</u>		(24)		<u>(14</u>)		<u>(17</u>)
Net loss at December 31	\$	15,623	\$	2,479	\$	18,898	\$	9,228	\$ 454	\$	657	\$	155	\$	186
Prior service costs/(credits) at															
January 1	\$	(60)	\$	(3)	\$	(1,147)	\$	(1,323) §	\$ (115)	\$	(177)	\$	(28)	\$	(35)
Current period prior service															
costs/(credits)		222		_		_		51	_		_		_		—
Curtailments and settlements		_		_		38		_	_		_		_		_
Amortization of prior service															
(costs)/credits included in net															
periodic (income)/cost		7		(57)		129		125	62		62		7		8
Prior service costs/(credits) at		<u>.</u>									<u>.</u>				
December 31	\$	168	\$	(60)	\$	(980)	\$	(1,147)	\$ (53)	\$	(115)	\$	(21)	\$	(28)
Transition (assets)/liabilities at															
January 1	\$	_	\$	_	\$	(1)	\$	(4) 5	\$ _	\$	_	\$	1	\$	2
Amortization of transition															
assets/(liabilities) included in															
net periodic (income)/cost						0		3					0		(1)
Transition (assets)/liabilities at															
December 31	\$	_	\$	_	\$	(1)	\$	(1) \mathfrak{S}	\$ _	\$	_	\$	1	\$	1
TOTAL LOSS RECOGNIZED															
IN ACCUMULATED GAINS															
AND (LOSSES) NOT															
AFFECTING RETAINED															
EARNINGS*	\$	15,791	\$	2,418	\$	17,917	\$	8,080	\$ 401	\$	542	\$	135	\$	160

^{*} See note N, "Stockholders' Equity Activity," on page 96 for the total change in the accumulated gains and (losses) not affecting retained earnings and the Consolidated Statement of Stockholders' Equity for components of net periodic (income)/cost, including the related tax effects, recognized in gains and (losses) not affecting retained earnings for the company's retirement-related benefit plans.

The following table presents the pre-tax estimated net loss, estimated prior service costs/(credits) and estimated transition (assets)/liabilities of the company's retirement-related benefit plans that will be amortized from accumulated gains and (losses) not affecting retained earnings into net periodic (income)/cost and recorded in the Consolidated Statement of Earnings in 2009.

			ined		Nonpension			
		Benefit Pension Plans				Postretirement Benefit		
(\$ IN MILLIONS)	U.S	. Plans	Non-	U.S. Plans	U.	S. Plan	Non-U.	S. Plans
Net loss	\$	434	\$	703	\$		\$	10
Prior service costs/(credits)		9		(113)		(39)		(6)
Transition (assets)/liabilities		_		0		_		0

During the year ended December 31, 2008, the IBM Board of Directors approved a pension adjustment for certain U.S. retirees and beneficiaries in the PPP. This adjustment provided a pension increase to approximately 42,000 IBM retirees who retired before January 1, 1997. This adjustment resulted in an increase in the PBO of \$222 million and had no impact on the 2008 net periodic (income)/cost.

During the year ended December 31, 2008, the company terminated one of its defined benefit pension plans in Japan that resulted in a settlement gain of \$140 million recorded as part of the 2008 net periodic (income)/cost and resulted in a decrease to the PBO of \$157 million.

No significant amendments of the retirement-related benefit plans occurred during the years ended December 31, 2007 and 2006 that had a material effect on the Consolidated Statement of Earnings.

Assumptions Used to Determine Plan Financial Information

Underlying both the measurement of benefit obligations and net periodic (income)/cost are actuarial valuations. These valuations use participant-specific information such as salary, age and years of service, as well as certain assumptions, the most significant of which include estimates of discount rates, expected return on plan assets, rate of compensation increases, interest crediting rates and mortality rates. The company evaluates these assumptions, at a minimum, annually, and makes changes as necessary.

The table on page 112 presents the assumptions used to measure the net periodic (income)/cost and the year-end benefit obligations for the retirement-related benefit plans.

JMS Job Number: 08-30758-3 HTML Page: 96 Printed: 24-Feb-2009;11:34:05 (v.214)File: DISK114:[08ZDV3.08ZDV15803]30758-3-KW-31_ZDV15803.CHC Created: Feb 22 07:55 2009 Chksum: 264484 Folio: 112 Client: IBM CORPORATION User: CARIASB Doc # 6

	Defined Benefit Pension Plans								
		U.S. Plans	No						
For the year ended December 31:	2008	2007	2006	2008	2007	2006			
WEIGHTED-AVERAGE ASSUMPTIONS									
USED TO MEASURE NET PERIODIC									
(INCOME)/COST FOR THE YEAR ENDED									
DECEMBER 31:									
Discount rate	6.00%	5.75%	5.50%	5.06%	4.40%	4.19%			
Expected long-term returns on plan assets	8.00%	8.00%	8.00%	6.86%	6.95%	7.14%			
Rate of compensation increase*	N/A	4.00%	4.00%	3.23%	3.05%	3.11%			
WEIGHTED-AVERAGE ASSUMPTIONS									
USED TO MEASURE BENEFIT									
OBLIGATIONS AT DECEMBER 31:									
Discount rate	5.75%	6.00%	5.75%	4.89%	5.06%	4.40%			
Rate of compensation increase*	N/A	N/A	4.00%	3.09%	3.23%	3.05%			

Rate of compensation increase is not applicable to the U.S. defined benefit pension plans as benefit accruals ceased December 31, 2007 for all participants.

N/A—Not applicable

	Nonpension Postretirement Benefit Plans								
		U.S. Plan		No					
For the year ended December 31:	2008	2007	2006	2008	2007	2006			
WEIGHTED-AVERAGE ASSUMPTIONS									
USED TO MEASURE NET PERIODIC									
COST FOR THE YEAR ENDED									
DECEMBER 31:									
Discount rate	6.00%	5.75%	5.50%	7.13%	6.93%	6.58%			
Expected long-term returns on plan assets	3.02 %	N/A	N/A	9.04%	9.95%	11.50%			
WEIGHTED-AVERAGE ASSUMPTIONS									
USED TO MEASURE BENEFIT									
OBLIGATIONS AT DECEMBER 31:									
Discount rate	5.75%	6.00%	5.75%	7.36%	7.13%	6.93%			

N/A—Not applicable

DISCOUNT RATE

The discount rate assumptions used for the retirement-related benefit plans accounting reflect the yields available on high-quality, fixed income debt instruments at the measurement date. For the U.S. discount rate assumptions, a portfolio of high-quality corporate bonds is constructed with maturities that match the expected timing of the benefit obligation payments. In the non-U.S., where markets for high-quality long-term bonds are not generally as well developed, a portfolio of long-term government bonds is used as a base, to which a credit spread is added to simulate corporate bond yields at these maturities in the jurisdiction of each plan, as the benchmark for developing the respective discount rates. The value of the portfolios constructed in developing the discount rate assumptions is sufficient to effectively settle the benefit obligations and excludes any bonds that do not represent high-quality corporate bonds as a result of current market fluctuations.

For the U.S. defined benefit pension plans, the changes in discount rate assumptions impacted the net periodic (income)/cost and the PBO. The changes in discount rate assumptions resulted in an increase in the 2008 net periodic income of \$67 million, a decrease in the 2007 net periodic cost of \$92 million and an increase in the 2006 net periodic cost of \$94 million. The changes in discount rate assumptions resulted in an increase in the PBO of \$1,190 million and a decrease of \$1,192 million at December 31, 2008 and 2007, respectively.

For the non-U.S. defined benefit pension plans, the changes in discount rate assumptions resulted in a decrease in the 2008 net periodic cost of \$335 million and an increase in the 2007 and 2006 net periodic cost of \$30 million and \$274 million, respectively.

For the nonpension postretirement benefit plans, the changes in discount rate assumptions had no material impact on net periodic cost for the years ended December 31, 2008, 2007 and 2006 and on the APBO at December 31, 2008 and 2007.

EXPECTED LONG-TERM RETURNS ON PLAN ASSETS

Expected returns on plan assets, a component of net periodic (income)/cost, represent the expected long-term returns on plan assets based on the calculated market-related value of plan assets. The market-related value of plan assets recognizes changes in the fair value of plan assets systematically over a five-year period. Expected long-term returns on plan assets take into account long-term expectations for future returns and investment strategy. These rates of return are developed by the company, calculated using an arithmetic average

Management Discussion	18
Consolidated Statements	60
Notes	66
A-E	66
F-J	86
K-Q	88
R-W	102
R. EARNINGS PER SHARE OF COMMON	102
STOCK	
S. RENTAL EXPENSE AND LEASE	103
COMMITMENTS	
T. STOCK-BASED COMPENSATION	103
U. RETIREMENT-RELATED BENEFITS	106
V. SEGMENT INFORMATION	116
W. SUBSEQUENT EVENT	119
	112

and are tested for reasonableness against the historical return average, usually over a ten-year period. The use of expected long-term returns on plan assets may result in recognized pension income that is greater or less than the actual returns of those plan assets in any given year. Over time, however, the expected long-term returns are designed to approximate the actual long-term returns, and therefore result in a pattern of income and cost recognition that more closely matches the pattern of the services provided by the employees. Differences between actual and expected returns are recognized over five years in the expected return on plan assets line in net periodic (income)/cost and also as a component of net loss or gain in accumulated gains and (losses) not affecting retained earnings, which is recognized over the service lives of the employees in the plan, provided such amounts exceed thresholds which are based upon the obligation or the value of plan assets, as provided by accounting standards.

For the Qualified PPP, the expected long-term return on plan assets of 8.00 percent remained constant for the years ended December 31, 2008, 2007 and 2006 and, consequently, had no incremental impact on net periodic (income)/cost.

For the non-U.S. defined benefit pension plans, the changes in the expected long-term return on plan assets resulted in an increase in the 2008, 2007 and 2006 net periodic cost of \$41 million, \$50 million and \$18 million, respectively.

For the nonpension postretirement benefit plans, the company maintains a nominal, highly liquid trust fund balance to ensure payments are made timely. As a result, for the years ended December 31, 2008, 2007 and 2006, the expected long-term return on plan assets and the actual return on those assets were not material.

RATE OF COMPENSATION INCREASES AND MORTALITY RATE

The rate of compensation increases is determined by the company, based upon its long-term plans for such increases. The rate of compensation increase is not applicable to the U.S. defined benefit pension plans as benefit accruals ceased December 31, 2007 for all participants. Mortality rate assumptions are based on life expectancy and death rates for different types of participants. Mortality rates are periodically updated based on actual experience. Changes to defined benefit pension plans mortality rate assumptions increased the 2008 and 2007 net periodic cost by \$197 million and \$80 million, respectively, and increased the 2008 and 2007 benefit obligation by \$472 million and \$790 million, respectively. Changes to the rate of compensation increases reduced the 2006 net periodic cost by \$32 million.

INTEREST CREDITING RATE

Benefits for certain participants in the PPP are calculated using a cash balance formula. An assumption underlying this formula is an interest crediting rate, which impacts both net periodic (income)/cost and the PBO. This assumption provides a basis for projecting the expected interest rate that participants will earn on the benefits that they are expected to receive in the following year and is based on the average from August to October of the one-year U.S. Treasury Constant Maturity yield plus one percent.

For the PPP, the change in the interest crediting rate to 5.2 percent for the year ended December 31, 2008 from 6.0 percent for the year ended December 31, 2007 resulted in an increase in the 2008 net periodic income of \$65 million. The change in the interest crediting rate to 6.0 percent for the year ended December 31, 2007 from 5.0 percent for the year ended December 31, 2006 resulted in an increase in the 2007 net periodic cost of \$125 million. The change in the interest crediting rate to 5.0 percent for the year ended December 31, 2006 from 3.1 percent for the year ended December 31, 2005 resulted in an increase in the 2006 net periodic cost of \$170 million.

HEALTHCARE COST TREND RATE

For nonpension postretirement benefit plan accounting, the company reviews external data and its own historical trends for healthcare costs to determine the healthcare cost trend rates. However, the healthcare cost trend rate has an insignificant effect on plan costs and obligations as a result of the terms of the plan which limit the company's obligation to the participants. The company assumes that the healthcare cost trend rate for 2009 will be 7.5 percent. In addition, the company assumes that the same trend rate will decrease to 5 percent over the next four years. A one percentage point increase or decrease in the assumed healthcare cost trend rate would not have a material effect on the 2008, 2007 and 2006 net periodic cost or the benefit obligations as of December 31, 2008 and 2007.

Plan Assets

Retirement-related benefit plan assets are recognized and measured at fair value using quoted prices in active markets. In the absence of quoted prices in active markets, quoted prices for similar assets or financial instruments for which significant inputs are observable, either directly or indirectly, are used. Certain assets are measured using prices or valuations that require inputs that are both significant to the fair value measurement and unobservable. Because of the inherent uncertainty of valuations, these fair value measurements might not necessarily indicate the amounts the company could realize in current market transactions.

DEFINED BENEFIT PENSION PLANS

The company's defined benefit pension plans' asset allocations at December 31, 2008 and 2007 and target allocation for 2009, by asset category, are as follows:

U.S. Plan (Actual Allocations)

	Plan Asse at Decembe	r 31:	2009 Target
	2008	2007	Allocation
Asset Category:			
Equity securities*	37.1%	46.9%	46%
Debt securities	54.0	44.6	44
Real estate*	5.9	5.4	5
Other	3.0	3.1	5
TOTAL	<u>100.0</u> %	<u>100.0</u> %	100 %

^{*} See the discussion on page 114 regarding certain private market assets, and future funding commitments thereof, that are not as liquid as the publicly traded securities.

 JMS Job Number: 08-30758-3
 Printed: 24-Feb-2009;11:34:05
 (v.214)
 HTML Page: 98

 File: DISK114:[08ZDV3.08ZDV15803]30758-3-KW-33_ZDV15803.CHC
 Created: Feb 24 08:04 2009
 Chksum: 525197
 Folio: 114

 User: CARIASB
 EFW: 2189817
 Client: IBM CORPORATION
 Doc # 6

Non-U.S. Plans (Weighted-Average)

		Plan Assets at December 31:		
	2008	2007	Allocation	
Asset Category:				
Equity securities	46.0%	58.2%	47 %	
Debt securities	48.5	37.7	46	
Real estate	1.6	1.9	2	
Other	4.0	2.2	6	
TOTAL	100.0 %	100.0 %	100%	

The investment objectives of the Qualified PPP portfolio are designed to generate returns that will enable the Qualified PPP to meet its future obligations. The precise amount for which these obligations will be settled depends on future events, including the retirement dates and life expectancy of the plans' participants. The obligations are estimated using actuarial assumptions, based on the current economic environment. The Qualified PPP portfolio's investment strategy balances the requirement to generate returns, using potentially higher yielding assets such as equity securities, with the need to control risk in the portfolio with less volatile assets, such as fixed-income securities. Risks include, among others, inflation, volatility in equity values and changes in interest rates that could cause the plans to become underfunded, thereby increasing their dependence on contributions from the company. Within each asset class, careful consideration is given to balancing the portfolio among industry sectors, geographies, interest rate sensitivity, dependence on economic growth, currency and other factors that affect investment returns. During 2007, the company modified the asset allocation of the Qualified PPP portfolio primarily by reducing public equity securities, by increasing debt securities from 33 percent to 43 percent of total plan assets, and by increasing the duration of debt securities and increasing the use of derivatives, including interest rate swaps in debt securities, to further mitigate the effects of future interest rate changes. These changes were designed to reduce the potential negative impact that equity markets or interest rates might have on the funded status of the Qualified PPP. These changes did not impact the expected long-term return on plan assets assumption, which remained at 8.00 percent for 2008. The effect on expected long-term return on plan assets of increasing the duration of debt securities substantially offset the effect of reducing public equity securities. Derivatives ar

The assets are managed by professional investment firms, as well as by investment professionals who are employees of the company. They are bound by mandates and are measured against specific benchmarks. Among these managers, consideration is given, but not limited to, balancing security concentration, issuer concentration, investment style and reliance on particular active and passive investment strategies. Market liquidity risks are tightly controlled, with only a modest percentage of the Qualified PPP portfolio invested in private market assets consisting of private equities and private real estate investments, which are less liquid than publicly traded securities.

The Qualified PPP portfolio included private market assets comprising approximately 12.9 percent and 12.0 percent of total assets at December 31, 2008 and 2007, respectively. The target allocation for private market assets in 2009 is 12.9 percent. As of December 31, 2008, the Qualified PPP portfolio had \$3,999 million in commitments for future private market investments to be made over a number of years. These commitments are expected to be funded from plan assets.

Other assets in the Qualified PPP portfolio include commodities and non-traditional investments designed to further diversify the returns of the portfolio.

Equity securities include IBM common stock of \$83 million, representing 0.2 percent of the Qualified PPP plan assets at December 31, 2008 and \$111 million, representing 0.2 percent of the plan assets at December 31, 2007.

Outside the U.S., the investment objectives are similar, subject to local regulations. In some countries, a higher percentage allocation to fixed income securities is required. In others, the responsibility for managing the investments typically lies with a board that may include up to 50 percent of members elected by employees and retirees. This can result in slight differences compared with the strategies previously described. Generally, these non-U.S. funds do not invest in illiquid assets and their use of derivatives is usually limited to currency hedging, adjusting portfolio durations and reducing specific market risks. There was no significant change in the investment strategies of these plans during either 2008 or 2007.

Expected Contributions

DEFINED BENEFIT PENSION PLANS

It is the company's general practice to fund amounts for pensions sufficient to meet the minimum requirements set forth in applicable employee benefits laws and local tax laws. From time to time, the company contributes additional amounts as it deems appropriate.

The company contributed \$917 million and \$503 million in cash to non-U.S. plans, including non-U.S. multi-employer plans, during the years ended December 31, 2008 and 2007, respectively.

In 2009, the company is not legally required to make any contributions to the U.S. defined benefit pension plans. However, depending on market conditions, or other factors, the company may elect to make discretionary contributions to the Qualified PPP during the year.

The Pension Protection Act of 2006 (the Act), enacted into law in 2006, is a comprehensive reform package that, among other provisions, increases pension funding requirements for certain U.S. defined benefit plans, provides guidelines for measuring pension plan assets

Management Discussion	18
Consolidated Statements	60
Notes	66
A-E	66
F-J	86
K-Q	88
R-W	102
R. EARNINGS PER SHARE OF COMMON STOCK	102
S. RENTAL EXPENSE AND LEASE	103
COMMITMENTS	
T. STOCK-BASED COMPENSATION	103
U. RETIREMENT-RELATED BENEFITS	106

 JMS Job Number:
 08-30758-3
 Printed:
 24-Feb-2009;11:34:05
 (v.214)
 HTML Page:
 98.1

 File:
 DISK114:[08ZDV3.08ZDV15803]30758-3-KW-33_ZDV15803.CHC
 Created:
 Feb 24 08:04 2009
 Chksum:
 525197
 Folio:
 114

 User:
 CARIASB
 EFW:
 2189817
 Client:
 IBM CORPORATION
 Doc # 6

V. SEGMENT INFORMATION 116 W. SUBSEQUENT EVENT 119

114

 JMS Job Number: 08-30758-3
 Printed: 24-Feb-2009;11:34:05
 (v.214)
 HTML Page: 99

 File: DISK114:[08ZDV3.08ZDV15803]30758-3-KW-33_ZDV15803.CHC
 Created: Feb 24 08:04 2009
 Chksum: 74536
 Folio: 115

 User: CARIASB
 EFW: 2189817
 Client: IBM CORPORATION
 Doc # 6

and pension obligations for funding purposes and raises tax deduction limits for contributions to retirement-related benefit plans. The additional funding requirements by the Act apply to plan years beginning after December 31, 2007. The Act was updated by the Worker, Retiree and Employer Recovery Act of 2008, which revised the funding requirements in the Act by clarifying that pension plans may smooth the value of pension plans over 24 months. The adoption of the Act, as modified, is not expected to have a material effect on the company's minimum mandatory contributions to its PPP.

In 2009, the company estimates contributions to its non-U.S. plans to be approximately \$1,000 million, which will be mainly contributed to defined benefit pension plans in Japan, the Netherlands, Spain, Switzerland, Belgium and the United Kingdom. These 2009 contributions represent the legally mandated minimum contributions. Financial market performance in 2009 could increase the legally mandated minimum contribution in certain countries which require monthly or daily remeasurement of the funded status. The company could also elect to contribute more than the legally mandated amount based on market conditions or other factors.

NONPENSION POSTRETIREMENT BENEFIT PLANS

The company contributed \$10 million and \$850 million to the non-pension postretirement benefit plans during the years ended December 31, 2008 and 2007. These contribution amounts exclude the Medicare-related subsidy discussed below. The 2007 funding included a \$500 million voluntary contribution to the U.S. nonpension postretirement benefit plan to fund benefit payments.

Expected Benefit Payments

DEFINED BENEFIT PENSION PLAN EXPECTED PAYMENTS

The following table presents the total expected benefit payments to defined benefit pension plan participants. These payments have been estimated based on the same assumptions used to measure the plans' PBO at December 31, 2008 and include benefits attributable to estimated future compensation increases, where applicable.

(\$ IN MILLIONS)		Qualified PPP Payments		PPP Excess PPP Payments Payments			Qualified Non-U.S. Plans Payments		Non-qualified Non-U.S. Plans Payments		Total Expected Benefit Payments	
2009	\$	3,492	\$	86	\$	1,791	\$	349	\$	5,718		
2010		3,226		87		1,804		348		5,465		
2011		3,234		90		1,830		351		5,506		
2012		3,249		93		1,853		356		5,551		
2013		3,266		95		1,874		362		5,598		
2014 - 2018		16,630		511		9,888		1,922		28,952		

The 2009 expected benefit payments to defined benefit pension plan participants not covered by the respective plan assets (underfunded plans) represent a component of compensation and benefits, within current liabilities, in the Consolidated Statement of Financial Position.

NONPENSION POSTRETIREMENT BENEFIT PLAN EXPECTED PAYMENTS

The following table reflects the total expected benefit payments to nonpension postretirement benefit plan participants, as well as the expected receipt of the company's share of the Medicare subsidy described below. These payments have been estimated based on the same assumptions used to measure the plan's APBO at December 31, 2008.

(\$ IN MILLIONS)	U.S. Plan Payments	Less: IBM Share of Expected Medicare Subsidy	Net Expected U.S. Plan Payments	Qualified Non-U.S. Plans Payments	Non-qualified Non-U.S. Plans Payments	Total Expected Benefit Payments
2009	\$ 496	\$ 32	\$ 464	\$ 5	\$ 23	\$ 492
2010	487	34	453	4	25	482
2011	473	37	436	5	26	467
2012	453	39	414	5	28	447
2013	446	_	446	5	29	481
2014 - 2018	2,190	_	2,190	33	175	2,398

The 2009 expected benefit payments to nonpension postretirement benefit plan participants not covered by the respective plan assets represent a component of compensation and benefits, within current liabilities, in the Consolidated Statement of Financial Position.

MEDICARE PRESCRIPTION DRUG ACT

In connection with the Medicare Prescription Drug Improvement and Modernization Act of 2003, the company is expected to continue to receive a federal subsidy of approximately \$269 million to subsidize

 JMS Job Number: 08-30758-3
 Printed: 24-Feb-2009;11:34:05
 (v.214)
 HTML Page: 100

 File: DISK114:[08ZDV3.08ZDV15803]30758-3-KW-33_ZDV15803.CHC
 Created: Feb 24 08:04 2009
 Chksum: 856664
 Folio: 116

 User: CARIASB
 EFW: 2189817
 Client: IBM CORPORATION
 Doc # 6

the prescription drug coverage provided by the U.S. nonpension postretirement benefit plan, which is expected to extend until 2012. Approximately \$143 million of the subsidy will be used by the company to reduce its obligation and cost related to the U.S. nonpension postretirement benefit plan. The company will contribute the remaining subsidy of \$126 million to the plan in order to reduce contributions required by the participants. The company received a total subsidy of \$45 million and \$46 million for prescription drug-related coverage during the years ended December 31, 2008 and 2007, which was utilized to reduce the company contributions to the U.S. non-pension postretirement benefit plan.

The company has included the impact of its portion of the subsidy in the determination of net periodic cost and APBO for the U.S. nonpension postretirement benefit plan at and for the years ended December 31, 2008, 2007 and 2006. The impact of the subsidy resulted in a reduction in APBO of \$127 million and \$139 million at December 31, 2008 and 2007, respectively. The impact of the subsidy resulted in a reduction in the 2008, 2007 and 2006 net periodic cost of \$40 million, \$36 million and \$40 million, respectively.

OTHER PLAN INFORMATION

The following table presents information for defined benefit pension plans with accumulated benefit obligations (ABO) in excess of plan assets. For a more detailed presentation of the funded status of the company's defined benefit pension plans, see table on page 110.

	2008						007		
(\$ IN MILLIONS)		Benefit				Benefit			
At December 31:	Obligation			Plan Assets		Obligation	Plan Assets		
Plans with PBO in excess of plan assets	\$	75,341	\$	60,898	\$	14,472	\$	5,980	
Plans with ABO in excess of plan assets		73,939		60,630		13,607		5,687	
Plans with assets in excess of PBO		12,586		14,183		75,491		92,908	

Note V. Segment Information

The company uses business insight and its broad range of IT capabilities to create client- and industry-specific information solutions. The company operates primarily in a single industry using several segments that create value by offering solutions that include, either singularly or in some combination, services, software, hardware and financing.

The company's major operations are comprised of a Global Technology Services segment; a Global Business Services segment; a Software segment; a predominantly hardware product segment—Systems and Technology; and a Global Financing segment. The segments represent components of the company for which separate financial information is available that is utilized on a regular basis by the chief executive officer in determining how to allocate the company's resources and evaluate performance. The segments are determined based on several factors, including client base, homogeneity of products, technology, delivery channels and similar economic characteristics.

Information about each segment's business and the products and services that generate each segment's revenue is located in the "Description of Business" section of the Management Discussion on pages 22 and 23, and "Segment Details," on pages 25 to 30.

Segment revenue and pre-tax income include transactions between the segments that are intended to reflect an arm's-length transfer price. Hardware and software that is used by the Global Technology Services segment in outsourcing engagements is primarily sourced internally from the Systems and Technology and Software segments. For the internal use of IT services, Global Technology Services and Global Business Services recover cost, as well as a reasonable fee, reflecting the arm's-length value of providing the services. The Global Services segments enter into arm's-length leases and loans at prices equivalent to market rates with the Global Financing segment to facilitate the acquisition of equipment used in services engagements. All internal transaction prices are reviewed annually, and reset if appropriate.

The company utilizes globally integrated support organizations to realize economies of scale and efficient use of resources. As a result, a considerable amount of expense is shared by all of the segments. This shared expense includes sales coverage, marketing and support functions such as Accounting, Treasury, Procurement, Legal, Human Resources and Billing and Collections. Where practical, shared expenses are allocated based on measurable drivers of expense, e.g., headcount. When a clear and measurable driver cannot be identified, shared expenses are allocated on a financial basis that is consistent with the company's management system; e.g., advertising is allocated based on the gross profits of the segments. The unallocated corporate amounts arising from certain divestitures, indirect infrastructure reductions, miscellaneous tax items and the unallocated corporate expense pool are recorded in net income but are not allocated to the segments.

Management Discussion	18
Consolidated Statements	60
Notes	66
A-E	66
F-J	86
K-Q	88
R-W	102
R. EARNINGS PER SHARE OF COMMON STOCK	102
S. RENTAL EXPENSE AND LEASE	103
COMMITMENTS	
T. STOCK-BASED COMPENSATION	103
U. RETIREMENT-RELATED BENEFITS	106
V. SEGMENT INFORMATION	116
W. SUBSEQUENT EVENT	119

 JMS Job Number:
 08-30758-3
 Printed:
 24-Feb-2009;11:34:05
 (v.214)
 HTML Page:
 101

 File:
 DISK114:[08ZDV3.08ZDV15803]30758-3-KW-33_ZDV15803.CHC
 Created:
 Feb 24 08:04 2009
 Chksum:
 209171
 Folio:
 117

 User:
 CARIASB
 EFW:
 2189817
 Client:
 IBM CORPORATION
 209171
 Doc # 6

The following tables reflect the results of continuing operations of the segments consistent with the company's management and measurement system. These results are not necessarily a depiction that is in conformity with GAAP; e.g., employee retirement plan costs are developed using actuarial assumptions on a country-by-country basis and allocated to the segments based on headcount. Different amounts could result if actuarial assumptions that are unique to the segment were used. Performance measurement is based on pre-tax income. These results are used, in part, by management, both in evaluating the performance of, and in allocating resources to, each of the segments.

MANAGEMENT SYSTEM SEGMENT VIEW

(\$ IN MILLIONS) For the year ended December 31: 2008:	Te	Global Serv Global echnology Services	I	egments Global Business Services	_ <u></u> S	Software_		stems and chnology		Global nancing	Se	Total egments
External revenue	\$	39,264	\$	19,628	\$	22,089	\$	19,287	\$	2,559	¢ 1	102,827
Internal revenue	Ф	1,546	Ψ	1,044	Ф	2,761	Ψ	882	φ	1,892	φ.	8,125
TOTAL REVENUE	\$	40,810	\$	20,671	\$	24.850	\$	20,169	\$	4,451	Φ 1	110.951
PRE-TAX INCOME	Φ	4,607	Φ	2,681	<u>\$</u>	7.075	\$ \$	1,550	<u>φ</u>	1,617	Φ.	17,531
Revenue year-to-year change	Ψ	8.1	/- "	7.5%		10.9%		(9.6)%	/- "	11.7%	Ψ	5.0 %
Pre-tax income year-to-year		0.1	′0	1.5 /	0	10.5 /	0	(3.0) /	0	11.7 /0)	3.0 /0
•		29.5%	/	29.9%	/	17.9%	/	(28.0)%	/	16.7%		15.6%
change Pre-tax income margin		11.3%		13.0%		28.5%		7.7%		36.3%		15.0 %
rie-tax income margin		11.5	0	13.0 /	0	40.5 /	0	7.7 /0	,	30.3 /0)	13.0 /0
2007:												
External revenue	\$	36,103	\$	18,041	\$	19,982	\$	21,317	\$	2,502	\$	97,944
Internal revenue	Ψ	1.636	Ψ	1.193	Ψ	2,416	Ψ	998	Ψ	1.482	Ψ	7.726
TOTAL REVENUE	\$	37,739	\$	19,234	\$	22,398	\$	22,315	\$	3,984	\$	105,670
PRE-TAX INCOME	\$	3,557	\$	2,064	\$	6,002	\$	2,153	\$	1,386	\$	15,163
Revenue year-to-year change	Ψ	10.79		10.9%		9.7%		(3.6)%		2.4%	Ψ	6.9%
Pre-tax income year-to-year		10.7 /	U	10.9 /	U	9.1 /	0	(3.0)/	J	Z. 4 /0		0.9 /0
change		8.29	6	21.0%	6	9.3%	6	23.8%		(4.7)%		10.8%
Pre-tax income margin		9.49		10.7%		26.8%		9.6%		34.8%	,	14.3%
Tie-tax income margin		7. ₩ /	U	10.7 /	U	20.6 /	0	9.0 /0		J 4 .0 /0		14.5 /0
2006:												
External revenue	\$	32,322	\$	15,969	\$	18,161	\$	21,970	\$	2,365	\$	90,787
Internal revenue	Ψ	1.763	Ψ	1,373	Ψ	2.249	Ψ	1.168	Ψ	1.527	Ψ	8.080
TOTAL REVENUE	\$	34,086	\$	17,341	\$	20,409	\$	23,138	\$	3,892	\$	98,867
PRE-TAX INCOME	\$	3,288	\$	1,706	\$	5,493	\$	1,739	\$	1.455	\$	13,682
Revenue year-to-year change	Ψ	1.49		0.6%		8.5%		4.7%	Ψ	(0.4)%		0.3%
Pre-tax income year-to-year		1.7	U	0.0 /	U	0.5 /	U	7.7 70		(0.4)/(,	0.5 70
change		25.69	6	116.9%	6	14.9%	6	(7.6)%	<u></u>	(8.1)%		19.1%
Pre-tax income margin		9.69		9.89	-	26.9%	-	7.5%	J	37.4%	,	13.8%
Tie-tax meome margin		7.0 /	U	7.0 /	U	20.7	U	7.5 70		J1. T /0		13.6 /0
Reconciliations of IBM as Repo	rted											
(\$ IN MILLIONS)												
For the year ended December 31:								2008	_	2007	_	2006
REVENUE:							ф	110.051	Ф	105 (50	ф	00.067
Total reportable segments							\$	110,951	\$	105,670	\$	98,867
Other revenue and adjustments								803		842		637
Elimination of internal revenue	D D T						Φ.	(8,125)	_	(7,726)	Ф	(8,080)
TOTAL IBM CONSOLIDATE	D KE	EVENUE					<u>\$</u>	103,630	\$	98,786	\$	91,424
(\$ IN MILLIONS)												
For the year ended December 31:								2008		2007		2006
PRE-TAX INCOME:												
Total reportable segments							\$	17,531	\$	15,163	\$	13,682
Elimination of internal transaction	ıs							(433)		(194)		(171)
Unallocated corporate amounts								(382)		(480)		(194)
TOTAL IBM CONSOLIDATE	D PR	E-TAX I	NCC	ME FRO	M			,				
CONTINUING OPERATION	NS						<u>\$</u>	16,715	\$	14,489	\$	13,317

Within pre-tax income from continuing operations, unallocated corporate amounts in 2008 and 2007 include the interest expense associated with the incremental debt to support the ASR executed in 2007. The gain from the divestiture of the printing business is also included in the unallocated corporate amount for 2007.

 JMS Job Number: 08-30758-3
 Printed: 24-Feb-2009;11:34:05
 (v.214)
 HTML Page: 102

 File: DISK114:[08ZDV3.08ZDV15803]30758-3-KW-33_ZDV15803.CHC
 Created: Feb 24 08:04 2009
 Chksum: 195965
 Folio: 118

 User: CARIASB
 EFW: 2189817
 Client: IBM CORPORATION
 Doc # 6

IMMATERIAL ITEMS

Investment in Equity Alliances and Equity Alliances Gains/(Losses)

The investments in equity alliances and the resulting gains and (losses) from these investments that are attributable to the segments did not have a material effect on the financial position or the financial results of the segments.

SEGMENT ASSETS AND OTHER ITEMS

Global Technology Services assets are primarily accounts receivable, plant, property and equipment including those associated with the segment's outsourcing business, goodwill, acquired intangible assets, deferred services arrangement transition costs and maintenance parts inventory. Global Business Services assets are primarily goodwill and accounts receivable. Software segment assets are mainly goodwill, intangible assets and accounts receivable. Systems and Technology assets are primarily plant, property and equipment, manufacturing inventory and accounts receivable. The assets of the Global Financing segment are primarily financing receivables and fixed assets under operating leases.

To accomplish the efficient use of the company's space and equipment, it usually is necessary for several segments to share plant, property and equipment assets. Where assets are shared, landlord ownership of the assets is assigned to one segment and is not allocated to each user segment. This is consistent with the company's management system and is reflected accordingly in the table below. In those cases, there will not be a precise correlation between segment pre-tax income and segment assets.

Similarly, the depreciation amounts reported by each segment are based on the assigned landlord ownership and may not be consistent with the amounts that are included in the segments' pre-tax income. The amounts that are included in pre-tax income reflect occupancy charges from the landlord segment and are not specifically identified by the management reporting system. Capital expenditures that are reported by each segment also are consistent with the landlord ownership basis of asset assignment.

The Global Financing segment amounts for interest income and interest expense reflect the interest income and interest expense associated with the Global Financing business, including the intercompany financing activities discussed on page 53, as well as the income from investment in cash and marketable securities. The explanation of the difference between cost of financing and interest expense for segment presentation versus presentation in the Consolidated Statement of Earnings is included on page 56 of the Management Discussion.

MANAGEMENT SYSTEM SEGMENT VIEW

V. SEGMENT INFORMATION

W. SUBSEQUENT EVENT

		lobal Service Global		ments Flobal					
(\$ IN MILLIONS)		chnology		usiness			stems and	Global	Total
For the year ended December 31:		Services	S	ervices	Software	Te	chnology	Financing	Segments
2008:	Φ.	4 - 4 - 4	Φ.	< 0 = 4	4.5.22	Φ.	= 010	A. 2.4.4.0	Φ 04 000
Assets Depreciation/amortization of intangibles	\$	15,456 1,797	\$	6,874 99	\$ 15,336 905	\$	7,313 851	\$ 36,119 2,065	\$ 81,098 5,718
Capital expenditures/investments in		ĺ						ĺ	ĺ
intangibles		1,607		54	504		754	2,143	5,062
Interest income		_		_	_		_	2,604	2,604
Interest expense		_		_	_		_	988	988
2007:									
Assets	\$	16,157	\$	7,226	\$ 10,042	\$	7,338	\$ 37,586	\$ 78,348
Depreciation/amortization of intangibles		1,714		122	684		894	2,034	5,448
Capital expenditures/investments in									
intangibles		1,803		61	559		840	2,432	5,694
Interest income		_		_	_		_	2,421	2,421
Interest expense		_		_	_		_	966	966
•									
2006:									
Assets	\$	14,483	\$	6,517	\$ 9,262	\$	7,437	\$ 33,945	\$ 71,643
Depreciation/amortization of intangibles		1,575		136	632		1,024	1,691	5,058
Capital expenditures/investments in									
intangibles		1,714		43	423		777	2,514	5,470
Interest income		· —		_	_		_	2,265	2,265
Interest expense		_		_	_		_	792	792
•									
Management Discussion			1	8					
Management Discussion Consolidated Statements				60					
Notes				66					
A-E				56					
F-J				36					
K-Q				88					
R-W	n ic	NI CTOCK	10						
R. EARNINGS PER SHARE OF COM	IMIC	IN STOCK							
S. RENTAL EXPENSE AND LEASE			10	15					
COMMITMENTS T. STOCK PASED COMPENSATION	A.T		1.0	12					
T. STOCK-BASED COMPENSATION			10						
U. RETIREMENT-RELATED BENE	FITS	•	10	16					

116

 JMS Job Number: 08-30758-3
 Printed: 24-Feb-2009;11:34:05
 (v.214)
 HTML Page: 103

 File: DISK114:[08ZDV3.08ZDV15803]30758-3-KW-33_ZDV15803.CHC
 Created: Feb 24 08:04 2009
 Chksum: 337748
 Folio: 119

 User: CARIASB
 EFW: 2189817
 Client: IBM CORPORATION
 Doc # 6

Reconciliations of IBM as Reported

(\$ IN MILLIONS) At December 31:	2008	2007	2006
Assets:	 		
Total reportable segments	\$ 81,098	\$ 78,348	\$ 71,643
Elimination of internal transactions	(5,594)	(5,964)	(5,347)
Unallocated amounts:			
Cash and marketable securities	11,631	16,007	10,191
Notes and accounts receivable	3,632	3,639	3,743
Deferred tax assets	8,341	2,664	5,299
Plant, other property and equipment	3,172	3,098	3,091
Pension assets	1,594	17,397	10,614
Other	5,647	5,242	4,001
TOTAL IBM CONSOLIDATED	\$ 109,524	\$ 120,431	\$ 103,234

MAJOR CLIENTS

No single client represents 10 percent or more of the company's total revenue.

GEOGRAPHIC INFORMATION

The following provides information for those countries that are 10 percent or more of the specific category.

Revenue*

(\$ IN MILLIONS) For the year ended December 31: United States 2007 36,686 36,511 35,917 Japan 10,403 9,632 9,638 56,541 Other countries 52,643 45,869 91,424 **TOTAL** 103,630 98,786

Net Plant, Property and Equipment

(\$ IN MILLIONS) At December 31: United States 2007 2006 2008 6,469 6,592 6,708 Japan 1,055 890 844 365 4,849 Other countries TOTAL 12,321 12.847 12,401

REVENUE BY CLASSES OF SIMILAR PRODUCTS OR SERVICES

The table below presents external revenue for similar classes of products or services within the company's reportable segments. Within Global Technology Services and Global Business Services, client solutions often include IBM software and hardware and other suppliers' products if the client solution requires it. Within Software, product license charges and ongoing subscription and support are reported as Software and consulting, education, training and other product-related services are reported as Services. Within Systems and Technology, Microelectronics original equipment manufacturer (OEM) revenue is primarily from the sale of semiconductors. Microelectronics Services revenue includes circuit and component design services and technology and manufacturing consulting services. See "Description of the Business" beginning on page 20 for additional information. The data is presented on a continuing operations basis.

(\$ IN MILLIONS)	Consolidated						
For the year ended December 31:		2008		2007*	2006*		
Global Technology Services:							
Services	\$	29,928	\$	27,482	\$	24,570	
Maintenance		7,250		6,670		5,986	
Hardware		1,648		1,496		1,511	
Software		438		454		255	
Global Business Services:							
Services	\$	19,176	\$	17,579	\$	15,462	
Software		237		289		348	
Hardware		215		173		159	
Software:							
Software	\$	20,695		18,992		17,425	
Services		1,394		990		735	
Systems and Technology:							
Servers	\$	12,717	\$	13,348	\$	13,171	
Storage		3,612		3,738		3,558	
Microelectronics OEM		1,862		2,589		2,930	
Retail Store Solutions		741		872		761	
Microelectronics Services		355		383		499	
Printing Systems		_		386		1,050	
Global Financing:							
Financing	\$	1,946	\$	1,803	\$	1,740	
Remarketing		613		699		625	

^{*} Reclassified to conform with 2008 presentation.

Note W. Subsequent Event

^{*} Revenues are attributed to countries based on location of client.

 JMS Job Number:
 08-30758-3
 Printed:
 24-Feb-2009;11:34:05
 (v.214)
 HTML Page:
 103.1

 File:
 DISK114:[08ZDV3.08ZDV15803]30758-3-KW-33_ZDV15803.CHC
 Created:
 Feb 24 08:04 2009
 Chksum:
 337748
 Folio:
 119

 User:
 CARIASB
 EFW:
 2189817
 Client:
 IBM CORPORATION
 337748
 Doc # 6

On January 27, 2009, the company announced that the Board of Directors approved a quarterly dividend of \$0.50 per common share. The dividend is payable March 10, 2009 to shareholders of record on February 10, 2009.

 JMS Job Number:
 08-30758-3
 Printed:
 24-Feb-2009;11:34:05

 File:
 DISK114:[08ZDV3.08ZDV15803]30758-3-KW-33_ZDV15803.CHC
 Created:
 Feb 24 08:04 2009

 User:
 CARIASB
 EFW:
 2189817
 Client:
 IBM CORPORATION

 HTML Page: 104 Folio: 120 Doc # 6 (v.214) Chksum: 872957

Five-year Comparison of Selected Financial Data *INTERNATIONAL BUSINESS MACHINES CORPORATION and Subsidiary Companies*

(\$ IN MILLIONS EXCEPT PER SHARE AMOUNTS) For the year ended December 31:		2008		2007		2006		2005		2004
Revenue	\$	103,630	\$	98,786	\$	91,424	\$	91,134	\$	96,293
Income from continuing operations	\$	12,334	\$	10,418	\$	9,416	\$	7,994	\$	7,497
Income/(loss) from discontinued operations	Ψ		Ψ	(00)	Ψ	76	Ψ	(24)	Ψ	(18)
Income before cumulative effect of change in	_			(00)	_	, 0		(= .)	_	(10)
accounting principle		12,334		10,418		9,492		7,970		7,479
Cumulative effect of change in accounting		,		-, -		. , .		. ,		, ,
principle*		_		_		_		(36)		_
Net income	\$	12,334	\$	10,418	\$	9,492	\$	7,934	\$	7,479
Earnings/(loss) per share of common stock:	_						_			-
Assuming dilution:										
Continuing operations	\$	8.93	\$	7.18	\$	6.06	\$	4.91	\$	4.39
Discontinued operations		_		(0.00)		0.05		(0.01)		(0.01)
Before cumulative effect of change in										
accounting principle		8.93		7.18		6.11		4.90		4.38
Cumulative effect of change in accounting										
principle*								(0.02)		
Total	\$	8.93	\$	7.18	\$	6.11	\$	4.87	\$	4.38
Basic:										
Continuing operations	\$	9.07	\$	7.32	\$	6.15	\$	4.99	\$	4.48
Discontinued operations				(0.00)		0.05		(0.02)		(0.01)
Before cumulative effect of change in										
accounting principle		9.07		7.32		6.20		4.98		4.47
Cumulative effect of change in accounting								(0.00)		
principle*	Φ.		Φ.		Φ.		Ф	(0.02)	Φ.	
Total	\$	9.07	<u>\$</u>	7.32	<u>\$</u>	6.20	\$	4.96	\$	4.47
Cash dividends paid on common stock	\$	2,585	\$	2,147	\$	1,683	\$	1,250	\$	1,174
Per share of common stock		1.90		1.50		1.10		0.78		0.70
Investment in plant, rental machines and other	φ	4 171	Φ	4.620	Φ	1.262	Ф	2.042	Ф	4.260
property	\$	4,171	\$	4,630	\$	4,362	\$	3,842	\$	4,368
Return on stockholders' equity**		48.8 %	O	42.7%)	29.3%)	25.6%)	25.6%
At December 31:		2008		2007		2006		2005		2004
Total assets	\$	109,524	\$	120,431	\$	103,234	\$	105,748	\$	111,003
Net investment in plant, rental machines and	Ψ.	107,021	Ψ	120, 131	Ψ	103,231	Ψ	105,710	Ψ	111,003
other property		14,305		15,081		14,440		13,756		15,175
Working capital		6,568		8,867		4,569		10,509		7,357
Total debt		33,926		35,274		22,682		22,641		22,927
Stockholders' equity		13,465		28,470		28,506		33,098		31,688

^{*} Reflects implementation of FASB Interpretation No. 47, "Accounting for Conditional Asset Retirement Obligations." ** Restated to conform with 2008 presentation using a five-quarter average for stockholders' equity.

Selected Quarterly Data INTERNATIONAL BUSINESS MACHINES CORPORATION and Subsidiary Companies

(\$ IN MILLIONS EXCEPT PER SHARE AMOUNTS AND STOCK PRICES) 2008:		First Duarter		Second Ouarter		Third Ouarter		Fourth Ouarter		Full Year
Revenue	\$	24,502		26,820	\$	25,302	\$	27,006	\$	103,630
Gross profit	\$	10,166	\$	11,599	\$	10,959	\$	12,936	\$	45,661
Income from continuing operations	\$	2,319	\$	2,765	\$	2,824	\$	4,427		12,334
Income/(loss) from discontinued operations	Ψ		Ψ	2 ,700	Ψ		Ψ		Ψ	
Net income	\$	2,319	\$	2,765	\$	2,824	\$	4,427	\$	12,334
Earnings per share of common stock:	<u> </u>		<u> </u>	2,1.00	<u> </u>		<u>*</u>	-,,	<u>*</u>	12,00
Assuming dilution:										
Continuing operations	\$	1.65	\$	1.98	\$	2.05	\$	3.28	\$	8.93*
Discontinued operations										_
Total	\$	1.65	\$	1.98	\$	2.05	\$	3.28	\$	8.93*
Basic:			-							
Continuing operations	\$	1.68	\$	2.02	\$	2.09	\$	3.31	\$	9.07*
Discontinued operations		_		_		_		_		_
Total	\$	1.68	\$	2.02	\$	2.09	\$	3.31	\$	9.07*
Dividends per share of common stock	\$	0.40	<u>\$</u>	0.50	\$	0.50	\$	0.50	\$	1.90
Stock prices:**										
High	\$	119.78	\$	129.99	\$	130.92	\$	116.80		
Low		97.04		113.86		109.95		69.50		
		F:4		C3		TL:1		E4b		F11
2007:	(First Duarter		Second Ouarter	(Third Ouarter		Fourth Ouarter		Full Year
2007: Revenue	\$				\$				\$	
	\$ \$	Quarter	\$	Quarter	\$ \$	Quarter	\$	Quarter	\$ \$	Year
Revenue Gross profit	\$	22,029	\$	Quarter 23,772	\$	Quarter 24,119	\$	Quarter 28,866		Year 98,786
Revenue	\$ \$	22,029 8,866 1,844	\$	Quarter 23,772 9,938 2,261 (1)	\$ \$	Quarter 24,119 9,956	\$	Quarter 28,866 12,970 3,951	\$	Year 98,786 41,729
Revenue Gross profit Income from continuing operations (Loss)/income from discontinued operations Net income	\$ \$	Quarter 22,029 8,866	\$	23,772 9,938 2,261	\$ \$	Quarter 24,119 9,956 2,362	\$	Quarter 28,866 12,970	\$	Year 98,786 41,729 10,418
Revenue Gross profit Income from continuing operations (Loss)/income from discontinued operations Net income	\$ \$	22,029 8,866 1,844	\$ \$ \$	Quarter 23,772 9,938 2,261 (1)	\$ \$ \$	Quarter 24,119 9,956 2,362 (1)	\$ \$ \$	Quarter 28,866 12,970 3,951	\$ \$	Year 98,786 41,729 10,418 (00)
Revenue Gross profit Income from continuing operations (Loss)/income from discontinued operations Net income Earnings/(loss) per share of common stock: Assuming dilution:	\$ \$ \$	22,029 8,866 1,844 — 1,844	\$ \$ \$ \$	Quarter 23,772 9,938 2,261 (1)	\$ \$ \$	Quarter 24,119 9,956 2,362 (1) 2,361	\$ \$ \$	Quarter 28,866 12,970 3,951 1 3,952	\$ \$	Year 98,786 41,729 10,418 (00) 10,418
Revenue Gross profit Income from continuing operations (Loss)/income from discontinued operations Net income Earnings/(loss) per share of common stock: Assuming dilution: Continuing operations	\$ \$	22,029 8,866 1,844	\$ \$ \$	Quarter 23,772 9,938 2,261 (1) 2,260	\$ \$ \$	Quarter 24,119 9,956 2,362 (1) 2,361	\$ \$ \$	Quarter 28,866 12,970 3,951 1 3,952	\$ \$	Year 98,786 41,729 10,418 (00) 10,418 7.18*
Revenue Gross profit Income from continuing operations (Loss)/income from discontinued operations Net income Earnings/(loss) per share of common stock: Assuming dilution: Continuing operations Discontinued operations	\$ \$ \$	22,029 8,866 1,844 — 1,844 — 1.21	\$ \$ \$ \$	Quarter 23,772 9,938 2,261 (1) 2,260 1.55 (0.00)	\$ \$ \$	Quarter 24,119 9,956 2,362 (1) 2,361 1.68 (0.00)	\$ \$ \$	Quarter 28,866 12,970 3,951 1 3,952 2.80 0.00	\$ \$ \$	Year 98,786 41,729 10,418 (00) 10,418 7.18* (0.00)
Revenue Gross profit Income from continuing operations (Loss)/income from discontinued operations Net income Earnings/(loss) per share of common stock: Assuming dilution: Continuing operations Discontinued operations Total	\$ \$ \$	22,029 8,866 1,844 — 1,844	\$ \$ \$ \$	Quarter 23,772 9,938 2,261 (1) 2,260	\$ \$ \$	Quarter 24,119 9,956 2,362 (1) 2,361	\$ \$ \$	Quarter 28,866 12,970 3,951 1 3,952	\$ \$	Year 98,786 41,729 10,418 (00) 10,418 7.18*
Revenue Gross profit Income from continuing operations (Loss)/income from discontinued operations Net income Earnings/(loss) per share of common stock: Assuming dilution: Continuing operations Discontinued operations Total Basic:	\$ \$ \$ \$	22,029 8,866 1,844 — 1,844 1.21 — 1.21	\$ \$ \$ \$	Quarter 23,772 9,938 2,261 (1) 2,260 1.55 (0.00) 1.55	\$ \$ \$ \$	Quarter 24,119 9,956 2,362 (1) 2,361 1.68 (0.00) 1.68	\$ \$ \$ \$	28,866 12,970 3,951 1 3,952 2.80 0.00 2.80	\$ \$ \$ \$	Year 98,786 41,729 10,418 (00) 10,418 7.18* (0.00) 7.18*
Revenue Gross profit Income from continuing operations (Loss)/income from discontinued operations Net income Earnings/(loss) per share of common stock: Assuming dilution: Continuing operations Discontinued operations Total Basic: Continuing operations	\$ \$ \$	22,029 8,866 1,844 — 1,844 — 1.21	\$ \$ \$ \$	Quarter 23,772 9,938 2,261 (1) 2,260 1.55 (0.00) 1.55	\$ \$ \$	Quarter 24,119 9,956 2,362 (1) 2,361 1.68 (0.00) 1.68 1.72	\$ \$ \$	Quarter 28,866 12,970 3,951 1 3,952 2.80 0.00 2.80 2.85	\$ \$ \$	Year 98,786 41,729 10,418 (00) 10,418 7.18* (0.00) 7.18* 7.32*
Revenue Gross profit Income from continuing operations (Loss)/income from discontinued operations Net income Earnings/(loss) per share of common stock: Assuming dilution: Continuing operations Discontinued operations Total Basic: Continuing operations Discontinued operations Discontinued operations	\$ \$ \$ \$	22,029 8,866 1,844 ———————————————————————————————————	\$ \$ \$ \$ \$	Quarter 23,772 9,938 2,261 (1) 2,260 1.55 (0.00) 1.55 1.57 (0.00)	\$ \$ \$ \$	Quarter 24,119 9,956 2,362 (1) 2,361 1.68 (0.00) 1.68 1.72 (0.00)	\$ \$ \$ \$ \$	Quarter 28,866 12,970 3,951 1 3,952 2.80 0.00 2.80 2.85 0.00	\$ \$ \$ \$	Year 98,786 41,729 10,418 (00) 10,418 7.18* (0.00) 7.18* (0.00) 7.18*
Revenue Gross profit Income from continuing operations (Loss)/income from discontinued operations Net income Earnings/(loss) per share of common stock: Assuming dilution: Continuing operations Discontinued operations Total Basic: Continuing operations Discontinued operations Total Total Discontinued operations Total Total Total	\$ \$ \$ \$	2uarter 22,029 8,866 1,844 — 1,844 1.21 — 1.21 — 1.23 — 1.23	\$ \$ \$ \$ \$	Quarter 23,772 9,938 2,261 (1) 2,260 1.55 (0.00) 1.55 (0.00) 1.57	\$ \$ \$ \$	Quarter 24,119 9,956 2,362 (1) 2,361 1.68 (0.00) 1.68 1.72 (0.00) 1.72	\$ \$ \$ \$ \$	28,866 12,970 3,951 1 3,952 2.80 0.00 2.80 2.85 0.00 2.86	\$ \$ \$ \$	Year 98,786 41,729 10,418 (00) 10,418 7.18* (0.00) 7.18* (0.00) 7.32* (0.00) 7.32*
Revenue Gross profit Income from continuing operations (Loss)/income from discontinued operations Net income Earnings/(loss) per share of common stock: Assuming dilution: Continuing operations Discontinued operations Total Basic: Continuing operations Discontinued operations Total Dividends per share of common stock	\$ \$ \$ \$	22,029 8,866 1,844 ———————————————————————————————————	\$ \$ \$ \$	Quarter 23,772 9,938 2,261 (1) 2,260 1.55 (0.00) 1.55 1.57 (0.00)	\$ \$ \$ \$	Quarter 24,119 9,956 2,362 (1) 2,361 1.68 (0.00) 1.68 1.72 (0.00)	\$ \$ \$ \$	Quarter 28,866 12,970 3,951 1 3,952 2.80 0.00 2.80 2.85 0.00	\$ \$ \$ \$	Year 98,786 41,729 10,418 (00) 10,418 7.18* (0.00) 7.18* (0.00) 7.18*
Revenue Gross profit Income from continuing operations (Loss)/income from discontinued operations Net income Earnings/(loss) per share of common stock: Assuming dilution: Continuing operations Discontinued operations Total Basic: Continuing operations Discontinued operations Total Dividends per share of common stock Stock prices:**	\$ \$ \$ \$ \$ \$	22,029 8,866 1,844 1,844 1.21 1.21 1.23 1.23 0.30	\$ \$ \$ \$ \$	20arter 23,772 9,938 2,261 (1) 2,260 1.55 (0.00) 1.55 (0.00) 1.57 (0.00) 0.40	\$ \$ \$ \$ \$	Quarter 24,119 9,956 2,362 (1) 2,361 1.68 (0.00) 1.68 1.72 (0.00) 1.72 0.40	\$ \$ \$ \$ \$ \$ \$ \$ \$ \$ \$ \$ \$ \$ \$ \$ \$ \$ \$	Quarter 28,866 12,970 3,951 1 3,952 2.80 0.00 2.80 2.85 0.00 2.86 0.40	\$ \$ \$ \$	Year 98,786 41,729 10,418 (00) 10,418 7.18* (0.00) 7.18* (0.00) 7.32* (0.00) 7.32*
Revenue Gross profit Income from continuing operations (Loss)/income from discontinued operations Net income Earnings/(loss) per share of common stock: Assuming dilution: Continuing operations Discontinued operations Total Basic: Continuing operations Discontinued operations Total Dividends per share of common stock	\$ \$ \$ \$	2uarter 22,029 8,866 1,844 — 1,844 1.21 — 1.21 — 1.23 — 1.23	\$ \$ \$ \$ \$	Quarter 23,772 9,938 2,261 (1) 2,260 1.55 (0.00) 1.55 (0.00) 1.57	\$ \$ \$ \$	Quarter 24,119 9,956 2,362 (1) 2,361 1.68 (0.00) 1.68 1.72 (0.00) 1.72	\$ \$ \$ \$ \$	28,866 12,970 3,951 1 3,952 2.80 0.00 2.80 2.85 0.00 2.86	\$ \$ \$ \$	Year 98,786 41,729 10,418 (00) 10,418 7.18* (0.00) 7.18* (0.00) 7.32* (0.00) 7.32*

^{*} Earnings Per Share (EPS) in each quarter is computed using the weighted-average number of shares outstanding during that quarter while EPS for the full year is computed using the weighted-average number of shares outstanding during the year. Thus, the sum of the four quarter's EPS does not equal the full-year EPS.

** The stock prices reflect the high and low prices for IBM's common stock on the New York Stock Exchange composite type for the left type years.

tape for the last two years.

 JMS Job Number:
 08-30758-3
 Printed:
 24-Feb-2009;11:34:05
 (v.214)
 HTML Page:
 106

 File:
 DISK114:[08ZDV3.08ZDV15803]30758-3-KW-35_ZDV15803.CHC
 Created:
 Feb 24 08:52 2009
 Chksum:
 598438
 Folio:
 122

 User:
 CARIASB
 EFW:
 2189817
 Client:
 IBM CORPORATION
 598438
 Doc # 6

Performance Graphs

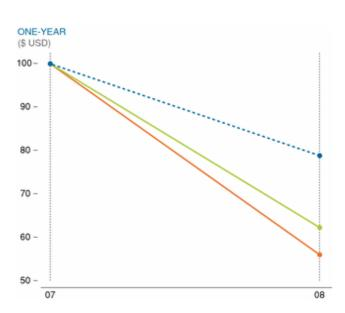
INTERNATIONAL BUSINESS MACHINES CORPORATION and Subsidiary Companies

Comparison of One-, Five- and Ten-year Cumulative Total Return for IBM, S&P 500 Stock Index and S&P Information Technology Index

The following graphs compare the one-, five- and ten-year cumulative total returns for IBM common stock with the comparable cumulative return of certain Standard & Poor's (S&P) indices. Due to the fact that IBM is a company included in the S&P 500 Stock Index, the SEC's rules require the use of that index for the required five-year graph. Under those rules, the second index used for comparison may be a published industry or line-of-business index. The S&P Information Technology Index is such an index. IBM is also included in this index.

Each graph assumes \$100 invested on December 31 (of the initial year shown in the graph) in IBM common stock and \$100 invested on the same date in each of the S&P indices. The comparisons assume that all dividends are reinvested.

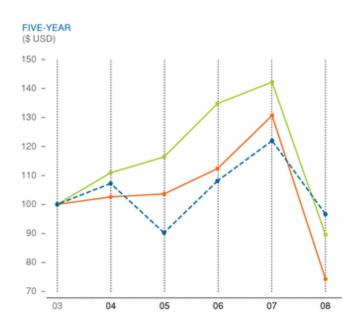
ONE-YEAR



One-year

	2007	2008
• IBM Common Stock	\$ 100.00	\$ 79.24
• S&P 500 Index	100.00	63.00
S&P Information Technology Index	100.00	56.86

FIVE-YEAR



Five-year

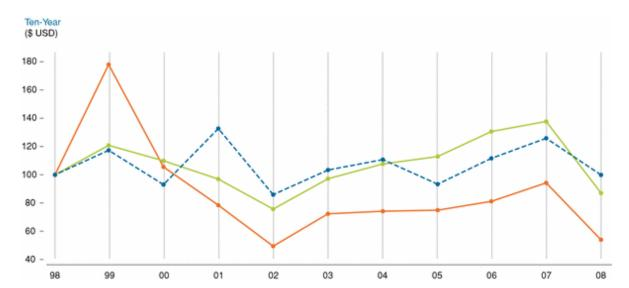
	2003	2004	2005	2006	2007	2008
 IBM Common Stock 	\$ 100.00	\$ 107.19	\$ 90.22	\$ 108.06	\$ 121.93	\$ 96.61
 S&P 500 Index 	100.00	110.88	116.33	134.70	142.10	89.53
 S&P Information Technology Index 	100.00	102.56	103.57	112.29	130.61	74.26

 JMS Job Number:
 08-30758-3
 Printed:
 24-Feb-2009;11:34:05
 (v.214)
 HTML Page:
 107

 File:
 DISK114:[08ZDV3.08ZDV15803]30758-3-KW-35_ZDV15803.CHC
 Created:
 Feb 24 08:52 2009
 Chksum:
 412081
 Folio:
 123

 User:
 CARIASB
 EFW:
 2189817
 Client:
 IBM CORPORATION
 Lient:
 412081
 Doc # 6

TEN-YEAR



Ten-year

	1998	1999	2000	2001	2002	2003	2004	2005	2006	2007	2008
 IBM Common Stock 	\$100.00	\$117.50	\$93.01	\$133.01	\$85.83	\$103.42	\$110.86	\$93.31	\$111.75	\$126.10	\$99.92
 S&P 500 Index 	100.00	121.04	110.02	96.95	75.52	97.18	107.76	113.05	130.91	138.10	87.01
 S&P Information 											
Technology Index	100.00	178.74	105.63	78.31	49.01	72.16	74.00	74.73	81.03	94.24	53.58

 JMS Job Number:
 08-30758-3
 Printed:
 24-Feb-2009;11:34:05
 (v.214)
 HTML Page:
 108

 File:
 DISK114:[08ZDV3.08ZDV15803]30758-3-KW-35_ZDV15803.CHC
 Created:
 Feb 24 08:52 2009
 Chksum:
 861808
 Folio:
 124

 User:
 CARIASB
 EFW:
 2189817
 Client:
 IBM CORPORATION
 5
 00c # 6

Board of Directors and Senior Leadership

INTERNATIONAL BUSINESS MACHINES CORPORATION and Subsidiary Companies

BOARD OF DIRECTORS

Alain J.P. Belda Chairman Alcoa Inc.

Cathleen Black President Hearst Magazines

William R. Brody
President
Salk Institute for Biological Studies

Kenneth I. ChenaultChairman and Chief Executive Officer
American Express Company

Michael L. Eskew Retired Chairman and Chief Executive Officer United Parcel Service, Inc. Shirley Ann Jackson

President Rensselaer Polytechnic Institute

Taizo Nishimuro Chairman Tokyo Stock Exchange Group, Inc.

Chairman and Chief Executive Officer Caterpillar Inc.

Samuel J. Palmisano

Joan E. Spero
Visiting Fellow
Foundation Center

Chairman, President and

Chief Executive Officer

James W. Owens

Sidney Taurel
Chairman Emeritus
Eli Lilly and Company

Lorenzo H. Zambrano Chairman and Chief Executive Officer CEMEX, S.A.B. de C.V.

SENIOR LEADERSHIP

Rodney C. Adkins Senior Vice President Development and Manufacturing Systems and Technology Group

Andrew Bonzani
Vice President,
Assistant General Counsel and Secretary

Michael E. Daniels Senior Vice President Global Technology Services

Jesse J. Greene, Jr. Vice President Financial Management

Jon C. Iwata
Senior Vice President
Marketing and Communications

James J. Kavanaugh
Vice President and Controller

John E. Kelly III Senior Vice President Research and Intellectual Property

R. Franklin Kern IIISenior Vice President
Global Business Services

Mark Loughridge Senior Vice President and Chief Financial Officer

J. Randall MacDonald Senior Vice President Human Resources

Steven A. Mills Senior Vice President Software Group

Robert W. Moffat, Jr.Senior Vice President
Systems and Technology Group

Samuel J. Palmisano Chairman, President and Chief Executive Officer

Virginia M. Rometty
Senior Vice President
Global Sales and Distribution

Linda S. Sanford
Senior Vice President
Enterprise On Demand Transformation

Martin J. Schroeter Treasurer

Timothy S. Shaughnessy Vice President Services Delivery

Robert C. Weber
Senior Vice President
Legal and Regulatory Affairs, and
General Counsel

 JMS Job Number: 08-30758-3
 Printed: 24-Feb-2009;11:34:05
 (v.214)
 HTML Page: 109

 File: DISK114:[08ZDV3.08ZDV15803]30758-3-KW-35_ZDV15803.CHC
 Created: Feb 24 08:52 2009
 Chksum: 65895
 Folio: 125

 User: CARIASB
 EFW: 2189817
 Client: IBM CORPORATION
 Doc # 6

Stockholder Information

INTERNATIONAL BUSINESS MACHINES CORPORATION and Subsidiary Companies

IBM STOCKHOLDER SERVICES

Stockholders with questions about their accounts should contact:

Computershare Trust Company, N.A. P.O. Box 43072 Providence, Rhode Island 02940-3072 (888) IBM-6700

Investors residing outside the United States, Canada and Puerto Rico should call (781) 575-2727.

Stockholders can also reach Computershare Trust Company, N.A. via e-mail at: ibm@computershare.com

Hearing-impaired stockholders with access to a telecommunications device (TDD) can communicate directly with Computershare Trust Company, N.A., by calling (800) 490-1493. Stockholders residing outside the United States, Canada and Puerto Rico should call (781) 575-2694.

IBM ON THE INTERNET

Topics featured in this Annual Report can be found via the IBM home page on the Internet (http://www.ibm.com). Financial results, news on IBM products, services and other activities can also be found via that address.

Stockholders of record can receive online account information and answers to frequently asked questions regarding stockholder accounts via the Internet (http://www.ibm.com/investor).

Stockholders of record can also consent to receive future IBM Annual Reports and Proxy Statements online through the Internet at this site.

IBM files reports with the Securities and Exchange Commission (SEC), including the annual report on Form 10-K, quarterly reports on Form 10-Q, current reports on Form 8-K and any other filings required by the SEC. Certifications by IBM's Chief Executive Officer and Chief Financial Officer are included as exhibits to the company's SEC reports as required (including the company's Form 10-K filed in 2009), and Certifications by IBM's Chief Executive Officer are included in the company's filings with the New York Stock Exchange and the Chicago Stock Exchange as required (including filings in 2008).

IBM's website (http://www.ibm.com) contains a significant amount of information about IBM, including the company's annual report on Form 10-K, quarterly reports on Form 10-Q, current reports on Form 8-K, and all amendments to those reports as soon as reasonably practicable after such material is electronically filed with or furnished to the SEC (http://www.ibm.com/investor). These materials are available free of charge on or through our website.

The public may read and copy any materials the company files with the SEC at the SEC's Public Reference Room at 100 F Street, NE, Washington, DC 20549. The public may obtain information on the operation of the Public Reference Room by calling the SEC at 1-800-SEC-0330. The SEC maintains an Internet site (http://www.sec.gov) that contains reports, proxy and information statements, and other information regarding issuers that file electronically with the SEC.

IBM INVESTOR SERVICES PROGRAM

The Investor Services Program brochure outlines a number of services provided for IBM stockholders and potential IBM investors, including the reinvestment of dividends, direct purchase and the deposit of IBM stock certificates for safekeeping. Call (888) IBM-6700 for a copy of the brochure. Investors residing outside the United States, Canada and Puerto Rico should call (781) 575-2727.

Investors with other requests may write to:

IBM Stockholder Relations New Orchard Road Armonk, New York 10504

IBM STOCK

IBM common stock is listed on the New York Stock Exchange, the Chicago Stock Exchange, and outside the United States.

ANNUAL MEETING

The IBM Annual Meeting of Stockholders will be held on Tuesday, April 28, 2009, at 10 a.m. in Hall D of the Miami Convention Center, 1901 Convention Center Drive, Miami Beach, Florida.

STOCKHOLDER COMMUNICATIONS

Stockholders in the United States and Canada can get quarterly financial results, listen to a summary of the Annual Meeting remarks and hear voting results from the meeting by calling (800) IBM-7800. Callers can also request printed copies of the information via mail or fax. Stockholders residing outside the United States, Canada and Puerto Rico should call (402) 573-9861.

LITERATURE FOR IBM STOCKHOLDERS

The following literature on IBM is available without charge from:

Computershare Trust Company, N.A. P.O. Box 43072 Providence, Rhode Island 02940-3072

 JMS Job Number: 08-30758-3
 Printed: 24-Feb-2009;11:34:05
 (v.214)
 HTML Page: 109.1

 File: DISK114:[08ZDV3.08ZDV15803]30758-3-KW-35_ZDV15803.CHC
 Created: Feb 24 08:52 2009
 Chksum: 65895
 Folio: 125

 User: CARIASB
 EFW: 2189817
 Client: IBM CORPORATION
 Doc # 6

(888) IBM-6700

Investors residing outside the United States, Canada and Puerto Rico should call (781) 575-2727.

The Form 10-K Annual Report and Form 10-Q Quarterly Reports to the SEC provide additional information on IBM's business. The 10-K report is released by the end of February; 10-Q reports are released by early May, August and November.

An audio of the 2008 Annual Report will be available for sight-impaired stockholders in June.

The IBM Corporate Responsibility Report details the company's distinct strategy and results in the areas of governance, supply chain, environmental performance, employment policies and practices, client solutions, community engagements and collaborative practices. The report also highlights how hundreds of IBMers from around the world will take part in IBM's Corporate Service Corps, a new program to develop employee leadership skills while addressing socio-economic challenges in emerging markets. The report includes key performance metrics for energy and climate, supply chain social responsibility, employee learning and diversity. Further information and a downloadable copy of the report is available on IBM's corporate responsibility reporting website: www.ibm.com/ibm/responsibility.

GENERAL INFORMATION

For answers to general questions about IBM from within the continental United States, call (800) IBM-4YOU. From outside the United States, Canada and Puerto Rico, call (404) 238-1234.

CORPORATE OFFICES

International Business Machines Corporation New Orchard Road Armonk, New York 10504 (914) 499-1900

The IBM Annual Report is printed on recycled paper and is recyclable.

Cognos, DataMirror, Diligent Technologies, Domino, DS8000, FileNet, IBM, Lotus, Lotus Notes, Micromuse, MRO Software, Notes, POWER, POWER5+, POWER6, Rational, System i, System p, System x, System z, Tivoli, WatchFire, WebDialogs and WebSphere are trademarks or registered trademarks of International Business Machines Corporation or its wholly owned subsidiaries. Java is a trademark of Sun Microsystems, Inc. Linux is a trademark of Linus Torvalds. UNIX is a registered trademark of The Open Group in the United States and other countries. Other company, product and service names may be trademarks or service marks of others.

Printed in the U.S.A. G507-0501-16

 JMS Job Number:
 08-30758-1

 File:
 [08ZDV15801]DOCUMENT-END

 User:
 CARIASB
 EFW:
 2189817

Printed: 24-Feb-2009;11:34:05 Created: N/A Client: IBM CORPORATION

(v.214)

HTML Page:

Doc # 6

</TEXT>
</DOCUMENT>

 JMS Job Number:
 08-30758-1
 Printed:
 24-Feb-2009;11:34:05
 (v.214)
 HTML Page:

 File:
 [08ZDV15801]DOCUMENT-BEGIN
 Created:
 N/A
 N/A
 Doc # 7

 User:
 CARIASB
 EFW:
 2189817
 Client:
 IBM CORPORATION
 Doc # 7

<DOCUMENT> <TYPE> EX-21 <DESCRIPTION> Exhibit 21 <FILENAME> a2189817zex-21.htm <TEXT>
 JMS Job Number:
 08-30758-1
 Printed:
 24-Feb-2009;11:34:05
 (v.214)
 HTML Page:
 1

 File:
 DISK114:[08ZDV1.08ZDV15801]KC15801A.;16
 Created:
 20-FEB-2009;01:50
 Chksum:
 167483
 Folio:
 blank

 User:
 SRIOSA
 EFW:
 2189817
 Client:
 IBM CORPORATION
 167483
 Doc # 7

QuickLinks-- Click here to rapidly navigate through this document

EXHIBIT 21

INTERNATIONAL BUSINESS MACHINES CORPORATION SUBSIDIARIES

Subsidiaries—as of December 31, 2008

Company Name	State or country of incorporation or organization	Voting percent owned directly or indirectly by registrant
IBM Argentina Sociedad Anonima	Argentina	100.00
IBM Australia Limited	Australia	100.00
IBM Oesterreich Internationale Bueromaschinen Gesellschaft m.b.H.	Austria	100.00
IBM Bahamas Limited	Bahamas	100.00
IBM Foreign Sales Corporation	Barbados	100.00
International Business Machines of Belgium S.A.	Belgium	100.00
WTC Insurance Corporation, Ltd.	Bermuda	100.00
IBM de Bolivia, S.A.	Bolivia	100.00
IBM Brasil—Industria, Maquinas e Servicos Limitada	Brazil	100.00
IBM Bulgaria Ltd.	Bulgaria	100.00
IBM Canada Limited—IBM Canada Limitee	Canada	100.00
IBM de Chile S.A.C.	Chile	100.00
IBM (China) Investment Company Limited	China (P.R.C.)	100.00
IBM de Colombia & C.I.A. S.C.A.	Colombia	100.00
IBM Business Transformation Center, S.r.l.	Costa Rica	100.00
IBM Croatia Ltd./IBM Hrvatska d.o.o.	Croatia	100.00
IBM Ceska Republika spol. s.r.o.	Czech Republic	100.00
IBM Danmark A/S	Denmark	100.00
IBM del Ecuador, C.A.	Ecuador	100.00
IBM Egypt Business Support Services	Egypt	100.00
IBM Eesti Osauhing (IBM Estonia Ou)	Estonia	100.00
Oy International Business Machines AB	Finland	100.00
Compagnie IBM France, S.A.S.	France	100.00
IBM Deutschland GmbH	Germany	100.00
IBM Hellas Information Handling Systems S.A.	Greece	100.00
IBM China/Hong Kong Limited	Hong Kong	100.00
International Business Machines Corporation Magyarorszagi Kft.	Hungary	100.00
IBM India Private Limited	India	100.00
PT IBM Indonesia	Indonesia	100.00
IBM Ireland Limited	Ireland	100.00
IBM Ireland Product Distribution Limited	Ireland	100.00
IBM Israel Limited	Israel	100.00
IBM Italia S.p.A.	Italy	100.00
IBM Japan, Ltd.	Japan	100.00
IBM East Africa Limited	Kenya	100.00
IBM Korea, Inc.	Korea (South)	100.00
Sabiedriba ar irobezotu atbildibu IBM Latvija	Latvia	100.00
IBM Lietuva	Lithuania	100.00
IBM Services Financial Sector Luxembourg Sarl	Luxembourg	100.00
IBM Malaysia Sdn. Bhd.	Malaysia	100.00
IBM Malta Limited	Malta	100.00
IBM de Mexico, S. de R.L.	Mexico	99.99(A)
IBM Maroc	Morocco	100.00
IBM International Group B.V.	Netherlands	100.00
IBM International Holdings B.V.	Netherlands	100.00
IBM Nederland B.V.	Netherlands	100.00

Company Name	State or country of incorporation or organization	Voting percent owned directly or indirectly by registrant
IBM New Zealand Limited	New Zealand	100.00
International Business Machines West Africa Limited	Nigeria	100.00
International Business Machines AS	Norway	100.00
IBM del Peru, S.A.	Peru	100.00
IBM Philippines, Incorporated	Philippines	100.00
IBM Polska Sp.z.o.o.	Poland	100.00
Companhia IBM Portuguesa, S.A.	Portugal	100.00
IBM Romania Srl	Romania	100.00
IBM East Europe/Asia Ltd.	Russia	100.00
IBM—International Business Machines d.o.o., Belgrade	Serbia	100.00
IBM Singapore Pte. Ltd.	Singapore	100.00
IBM Slovensko spol s.r.o.	Slovak Republic	100.00
IBM Slovenija d.o.o.	Slovenia	100.00
IBM South Africa (Pty) Ltd.	South Africa	100.00
International Business Machines, S.A.	Spain	100.00
International Busines Machines Svenska A.B.	Sweden	100.00
IBM Schweiz AG—IBM Suisse SA—IBM Suizzera SA—IBM		
Switzerland Ltd.	Switzerland	100.00
IBM Taiwan Corporation	Taiwan	100.00
IBM Thailand Company Limited	Thailand	99.99(A)
IBM Tunisie	Tunisia	100.00
IBM (International Business Machines) Turk Limited Sirketi	Turkey	100.00
IBM Ukraine	Ukraine	100.00
IBM Middle East FZ—LLC	United Arab Emirates	100.00
IBM United Kingdom Limited	United Kingdom	100.00
IBM del Uruguay, S.A.	Uruguay	100.00
IBM Capital Inc.	USA (Delaware)	100.00
IBM Credit LLC	USA (Delaware)	100.00
IBM International Group Capital LLC	USA (Delaware)	100.00
IBM International Foundation	USA (Delaware)	100.00
IBM World Trade Corporation	USA (Delaware)	100.00
IBM de Venezuela, S.A.	Venezuela	100.00
IBM Vietnam Company	Vietnam	100.00

⁽A) Minor percentage held by other IBM shareholders subject to repurchase option.

 JMS Job Number: 08-30758-1
 Printed: 24-Feb-2009;11:34:05
 (v.214)
 HTML Page:

 File: QUICKLINK
 User: CARIASB
 EFW: 2189817
 Client: IBM CORPORATION
 Doc # 7

QuickLinks

EXHIBIT 21

INTERNATIONAL BUSINESS MACHINES CORPORATION SUBSIDIARIES

 JMS Job Number:
 08-30758-1

 File:
 [08ZDV15801]DOCUMENT-END

 User:
 CARIASB
 EFW:
 2189817

Printed: 24-Feb-2009;11:34:05 Created: N/A Client: IBM CORPORATION

(v.214)

HTML Page:

Doc # 7

</TEXT>
</DOCUMENT>

 JMS Job Number:
 08-30758-1
 Printed:
 24-Feb-2009;11:34:05
 (v.214)
 HTML Page:

 File:
 [08ZDV15801]DOCUMENT-BEGIN
 Created:
 N/A
 N/A
 Doc # 8

 User:
 CARIASB
 EFW:
 2189817
 Client:
 IBM CORPORATION
 Doc # 8

<DOCUMENT>
<TYPE> EX-23.1
<DESCRIPTION> Exhibit 23.1
<FILENAME> a2189817zex-23_1.htm
<TEXT>

 JMS Job Number: 08-30758-1
 Printed: 24-Feb-2009;11:34:05
 (v.214)
 HTML Page: 1

 File: DISK114:[08ZDV1.08ZDV15801]KE15801A.;6
 Created: 20-FEB-2009;01:50
 Chksum: 387653
 Folio: blank

 User: SRIOSA
 EFW: 2189817
 Client: IBM CORPORATION
 Doc # 8

QuickLinks-- Click here to rapidly navigate through this document

Exhibit 23.1

CONSENT OF INDEPENDENT REGISTERED PUBLIC ACCOUNTING FIRM

We hereby consent to the incorporation by reference in the Registration Statements on Form S-8 (Nos. 2-77235, 33-29022, 33-33458, 33-34406, 33-53777, 33-60225, 33-60227, 33-60237, 33-60815, 333-01411, 33-52931, 33-33590, 333-76914, 333-87708, 333-09055, 333-23315, 333-31305, 333-41813, 333-44981, 333-48435, 333-81157, 333-87751, 333-87859, 333-87925, 333-30424, 333-33692, 333-36510, 333-102872, 333-102870, 333-103471, 333-104806, 333-114190, 333-131934, 333-138326, 333-138327, 333-148964 and 333-151673) and the Registration Statements on Form S-3 (Nos. 33-49475(1), 33-31732, 333-03763, 333-27669, 333-32690, 333-101034, 333-145104 and 333-145104-01) of International Business Machines Corporation of our report dated February 24, 2009, relating to the financial statements and effectiveness of internal control over financial reporting, which appears in the 2008 Annual Report to Shareholders, which is incorporated in this Annual Report on Form 10-K. We also consent to the incorporation by reference of our report dated February 24, 2009, relating to the Financial Statement Schedule, which appears in this Form 10-K.

/s/ PricewaterhouseCoopers LLP

PricewaterhouseCoopers LLP New York, New York February 24, 2009 JMS Job Number: 08-30758-1 File: QUICKLINK User: CARIASB EFW: Printed: 24-Feb-2009;11:34:05 (v.214) HTML Page: EFW: 2189817 Client: IBM CORPORATION Doc # 8

QuickLinks

Exhibit 23.1 CONSENT OF INDEPENDENT REGISTERED PUBLIC ACCOUNTING FIRM

 JMS Job Number:
 08-30758-1

 File:
 [08ZDV15801]DOCUMENT-END

 User:
 CARIASB
 EFW:
 2189817

Printed: 24-Feb-2009;11:34:05 Created: N/A Client: IBM CORPORATION

(v.214)

HTML Page:

Doc # 8

</TEXT>
</DOCUMENT>

 JMS Job Number:
 08-30758-1
 Printed:
 24-Feb-2009;11:34:05
 (v.214)
 HTML Page:

 File:
 [08ZDV15801]DOCUMENT-BEGIN
 Created:
 N/A
 N/A
 Doc # 9

 User:
 CARIASB
 EFW:
 2189817
 Client:
 IBM CORPORATION
 Doc # 9

<DOCUMENT>
<TYPE> EX-24.1
<DESCRIPTION> Exhibit 24.1
<FILENAME> a2189817zex-24_1.htm
<TEXT>

 JMS Job Number:
 08-30758-3
 Printed:
 24-Feb-2009;11:34:05
 (v.214)
 HTML Page:
 1

 File:
 DISK114:[08ZDV3.08ZDV15803]30758-3-KO_ZDV15803.CHC
 Created:
 Feb 11 13:34 2009
 Chksum:
 892038
 Folio:

 User:
 CARIASB
 EFW:
 2189817
 Lient:
 IBM CORPORATION
 IBM CORPORATION
 Doc # 9

EXHIBIT 24.1

POWER OF ATTORNEY OF SAMUEL J. PALMISANO

KNOW ALL PERSONS BY THESE PRESENTS, that the undersigned Chairman of the Board, President and Chief Executive Officer of International Business Machines Corporation, a New York corporation, which will file with the Securities and Exchange Commission, Washington, D.C., under the provisions of the securities laws, an Annual Report for 2008 on Form 10-K, hereby constitutes and appoints Andrew Bonzani, Jesse J. Greene, Jr., James J. Kavanaugh, Mark Loughridge and Robert C. Weber as true and lawful attorneys-in-fact and agents, and each of them with full power to act without the others, for him and in his name, place and stead, in any and all capacities, to sign said 10-K Annual Report and any and all amendments thereto, and any and all other documents in connection therewith, with the Securities and Exchange Commission, hereby granting unto said attorneys-in-fact and agents, and each of them, full power and authority to do and perform any and all acts and things requisite and necessary to be done in and about the premises, as fully to all intents and purposes as he might or could do in person, hereby ratifying and confirming all that said attorneys-in-fact and agents or any of them may lawfully do or cause to be done by virtue hereof.

IN WITNESS WHEREOF, the undersigned has executed this Power of Attorney this 24th day of February 2009.

/s/ Samuel J. Palmisano
Samuel J. Palmisano
Chairman of the Board, President and Chief Executive
Officer

 JMS Job Number: 08-30758-3
 Printed: 24-Feb-2009;11:34:05
 (v.214)
 HTML Page: 2

 File: DISK114:[08ZDV3.08ZDV15803]30758-3-KO_ZDV15803.CHC
 Created: Feb 11 13:34 2009
 Chksum: 595408
 Folio:

 User: CARIASB
 EFW: 2189817
 Client: IBM CORPORATION
 Doc # 9

POWER OF ATTORNEY OF MARK LOUGHRIDGE

KNOW ALL PERSONS BY THESE PRESENTS, that the undersigned Senior Vice President and Chief Financial Officer of International Business Machines Corporation, a New York corporation, which will file with the Securities and Exchange Commission, Washington, D.C., under the provisions of the securities laws, an Annual Report for 2008 on Form 10-K, hereby constitutes and appoints Andrew Bonzani, Jesse J. Greene, Jr., James J. Kavanaugh, Samuel J. Palmisano and Robert C. Weber as true and lawful attorneys-in-fact and agents, and each of them with full power to act without the others, for him and in his name, place and stead, in any and all capacities, to sign said 10-K Annual Report and any and all amendments thereto, and any and all other documents in connection therewith, with the Securities and Exchange Commission, hereby granting unto said attorneys-in-fact and agents, and each of them, full power and authority to do and perform any and all acts and things requisite and necessary to be done in and about the premises, as fully to all intents and purposes as he might or could do in person, hereby ratifying and confirming all that said attorneys-in-fact and agents or any of them may lawfully do or cause to be done by virtue hereof.

IN WITNESS WHEREOF, the undersigned has executed this Power of Attorney this 24th day of February 2009.

/s/ Mark Loughridge
Mark Loughridge
Senior Vice President and Chief Financial Officer

 JMS Job Number: 08-30758-3
 Printed: 24-Feb-2009;11:34:05
 (v.214)
 HTML Page: 3

 File: DISK114:[08ZDV3.08ZDV15803]30758-3-KO_ZDV15803.CHC
 Created: Feb 11 13:34 2009
 Chksum: 576247
 Folio:

 User: CARIASB
 EFW: 2189817
 Client: IBM CORPORATION
 Doc # 9

POWER OF ATTORNEY OF JAMES J. KAVANAUGH

KNOW ALL PERSONS BY THESE PRESENTS, that the undersigned Vice President and Controller of International Business Machines Corporation, a New York corporation, which will file with the Securities and Exchange Commission, Washington, D.C., under the provisions of the securities laws, an Annual Report for 2008 on Form 10-K, hereby constitutes and appoints Andrew Bonzani, Jesse J. Greene, Jr., Mark Loughridge, Samuel J. Palmisano and Robert C. Weber as true and lawful attorneys-in-fact and agents, and each of them with full power to act without the others, for him and in his name, place and stead, in any and all capacities, to sign said 10-K Annual Report and any and all amendments thereto, and any and all other documents in connection therewith, with the Securities and Exchange Commission, hereby granting unto said attorneys-in-fact and agents, and each of them, full power and authority to do and perform any and all acts and things requisite and necessary to be done in and about the premises, as fully to all intents and purposes as he might or could do in person, hereby ratifying and confirming all that said attorneys-in-fact and agents or any of them may lawfully do or cause to be done by virtue hereof.

IN WITNESS WHEREOF, the undersigned has executed this Power of Attorney this 24th day of February 2009.

/s/ James J. Kavanaugh
James J. Kavanaugh
Vice President and Controller

 JMS Job Number: 08-30758-3
 Printed: 24-Feb-2009;11:34:05
 (v.214)
 HTML Page: 4

 File: DISK114:[08ZDV3.08ZDV15803]30758-3-KO_ZDV15803.CHC
 Created: Feb 11 13:34 2009
 Chksum: 272179
 Folio:

 User: CARIASB
 EFW: 2189817
 Client: IBM CORPORATION
 Doc # 9

POWER OF ATTORNEY OF IBM DIRECTOR

KNOW ALL PERSONS BY THESE PRESENTS, that the undersigned Director of International Business Machines Corporation, a New York corporation, which will file with the Securities and Exchange Commission, Washington, D.C., under the provisions of the securities laws, an Annual Report for 2008 on Form 10-K, hereby constitutes and appoints Andrew Bonzani, Jesse J. Greene, Jr., James J. Kavanaugh, Mark Loughridge, Samuel J. Palmisano and Robert C. Weber as true and lawful attorneys-in-fact and agents for the undersigned director, and each of them with full power to act without the others, for such director and in his or her name, place and stead, in any and all capacities, to sign said 10-K Annual Report and any and all amendments thereto, and any and all other documents in connection therewith, with the Securities and Exchange Commission, hereby granting unto said attorneys-in-fact and agents, and each of them, full power and authority to do and perform any and all acts and things requisite and necessary to be done in and about the premises, as fully to all intents and purposes as he or she might or could do in person, hereby ratifying and confirming all that said attorneys-in-fact and agents or any of them may lawfully do or cause to be done by virtue hereof.

IN WITNESS WHEREOF, the undersigned has executed this Power of Attorney this 24th day of February 2009.

/s/ Alain J. P. Belda Director

 JMS Job Number: 08-30758-3
 Printed: 24-Feb-2009;11:34:05
 (v.214)
 HTML Page: 5

 File: DISK114:[08ZDV3.08ZDV15803]30758-3-KO_ZDV15803.CHC
 Created: Feb 11 13:34 2009
 Chksum: 396133
 Folio:

 User: CARIASB
 EFW: 2189817
 Client: IBM CORPORATION
 Doc # 9

POWER OF ATTORNEY OF IBM DIRECTOR

KNOW ALL PERSONS BY THESE PRESENTS, that the undersigned Director of International Business Machines Corporation, a New York corporation, which will file with the Securities and Exchange Commission, Washington, D.C., under the provisions of the securities laws, an Annual Report for 2008 on Form 10-K, hereby constitutes and appoints Andrew Bonzani, Jesse J. Greene, Jr., James J. Kavanaugh, Mark Loughridge, Samuel J. Palmisano and Robert C. Weber as true and lawful attorneys-in-fact and agents for the undersigned director, and each of them with full power to act without the others, for such director and in his or her name, place and stead, in any and all capacities, to sign said 10-K Annual Report and any and all amendments thereto, and any and all other documents in connection therewith, with the Securities and Exchange Commission, hereby granting unto said attorneys-in-fact and agents, and each of them, full power and authority to do and perform any and all acts and things requisite and necessary to be done in and about the premises, as fully to all intents and purposes as he or she might or could do in person, hereby ratifying and confirming all that said attorneys-in-fact and agents or any of them may lawfully do or cause to be done by virtue hereof.

IN WITNESS WHEREOF, the undersigned has executed this Power of Attorney this 24th day of February 2009.

/s/ Cathleen Black		
Director		

 JMS Job Number:
 08-30758-3
 Printed:
 24-Feb-2009;11:34:05
 (v.214)
 HTML Page:
 6

 File:
 DISK114:[08ZDV3.08ZDV15803]30758-3-KO_ZDV15803.CHC
 Created:
 Feb 11 13:34 2009
 Chksum:
 786432
 Folio:

 User:
 CARIASB
 EFW:
 2189817
 Client:
 IBM CORPORATION
 Doc # 9

POWER OF ATTORNEY OF IBM DIRECTOR

KNOW ALL PERSONS BY THESE PRESENTS, that the undersigned Director of International Business Machines Corporation, a New York corporation, which will file with the Securities and Exchange Commission, Washington, D.C., under the provisions of the securities laws, an Annual Report for 2008 on Form 10-K, hereby constitutes and appoints Andrew Bonzani, Jesse J. Greene, Jr., James J. Kavanaugh, Mark Loughridge, Samuel J. Palmisano and Robert C. Weber as true and lawful attorneys-in-fact and agents for the undersigned director, and each of them with full power to act without the others, for such director and in his or her name, place and stead, in any and all capacities, to sign said 10-K Annual Report and any and all amendments thereto, and any and all other documents in connection therewith, with the Securities and Exchange Commission, hereby granting unto said attorneys-in-fact and agents, and each of them, full power and authority to do and perform any and all acts and things requisite and necessary to be done in and about the premises, as fully to all intents and purposes as he or she might or could do in person, hereby ratifying and confirming all that said attorneys-in-fact and agents or any of them may lawfully do or cause to be done by virtue hereof.

IN WITNESS WHEREOF, the undersigned has executed this Power of Attorney this 24th day of February 2009.

/s/ William R. Brody Director

 JMS Job Number:
 08-30758-3
 Printed:
 24-Feb-2009;11:34:05
 (v.214)
 HTML Page:
 7

 File:
 DISK114:[08ZDV3.08ZDV15803]30758-3-KO_ZDV15803.CHC
 Created:
 Feb 11 13:34 2009
 Chksum:
 714657
 Folio:

 User:
 CARIASB
 EFW:
 2189817
 Client:
 IBM CORPORATION
 Doc # 9

POWER OF ATTORNEY OF IBM DIRECTOR

KNOW ALL PERSONS BY THESE PRESENTS, that the undersigned Director of International Business Machines Corporation, a New York corporation, which will file with the Securities and Exchange Commission, Washington, D.C., under the provisions of the securities laws, an Annual Report for 2008 on Form 10-K, hereby constitutes and appoints Andrew Bonzani, Jesse J. Greene, Jr., James J. Kavanaugh, Mark Loughridge, Samuel J. Palmisano and Robert C. Weber as true and lawful attorneys-in-fact and agents for the undersigned director, and each of them with full power to act without the others, for such director and in his or her name, place and stead, in any and all capacities, to sign said 10-K Annual Report and any and all amendments thereto, and any and all other documents in connection therewith, with the Securities and Exchange Commission, hereby granting unto said attorneys-in-fact and agents, and each of them, full power and authority to do and perform any and all acts and things requisite and necessary to be done in and about the premises, as fully to all intents and purposes as he or she might or could do in person, hereby ratifying and confirming all that said attorneys-in-fact and agents or any of them may lawfully do or cause to be done by virtue hereof.

IN WITNESS WHEREOF, the undersigned has executed this Power of Attorney this 24th day of February 2009.

/s/ Kenneth I. Chenault Director

 JMS Job Number: 08-30758-3
 Printed: 24-Feb-2009;11:34:05
 (v.214)
 HTML Page: 8

 File: DISK114:[08ZDV3.08ZDV15803]30758-3-KO_ZDV15803.CHC
 Created: Feb 11 13:34 2009
 Chksum: 619436
 Folio:

 User: CARIASB
 EFW: 2189817
 Client: IBM CORPORATION
 Doc # 9

POWER OF ATTORNEY OF IBM DIRECTOR

KNOW ALL PERSONS BY THESE PRESENTS, that the undersigned Director of International Business Machines Corporation, a New York corporation, which will file with the Securities and Exchange Commission, Washington, D.C., under the provisions of the securities laws, an Annual Report for 2008 on Form 10-K, hereby constitutes and appoints Andrew Bonzani, Jesse J. Greene, Jr., James J. Kavanaugh, Mark Loughridge, Samuel J. Palmisano and Robert C. Weber as true and lawful attorneys-in-fact and agents for the undersigned director, and each of them with full power to act without the others, for such director and in his or her name, place and stead, in any and all capacities, to sign said 10-K Annual Report and any and all amendments thereto, and any and all other documents in connection therewith, with the Securities and Exchange Commission, hereby granting unto said attorneys-in-fact and agents, and each of them, full power and authority to do and perform any and all acts and things requisite and necessary to be done in and about the premises, as fully to all intents and purposes as he or she might or could do in person, hereby ratifying and confirming all that said attorneys-in-fact and agents or any of them may lawfully do or cause to be done by virtue hereof.

IN WITNESS WHEREOF, the undersigned has executed this Power of Attorney this 24th day of February 2009.

/s/ Michael L. Eskew Director

 JMS Job Number: 08-30758-3
 Printed: 24-Feb-2009;11:34:05
 (v.214)
 HTML Page: 9

 File: DISK114:[08ZDV3.08ZDV15803]30758-3-KO_ZDV15803.CHC
 Created: Feb 11 13:34 2009
 Chksum: 747838
 Folio:

 User: CARIASB
 EFW: 2189817
 Client: IBM CORPORATION
 Doc # 9

POWER OF ATTORNEY OF IBM DIRECTOR

KNOW ALL PERSONS BY THESE PRESENTS, that the undersigned Director of International Business Machines Corporation, a New York corporation, which will file with the Securities and Exchange Commission, Washington, D.C., under the provisions of the securities laws, an Annual Report for 2008 on Form 10-K, hereby constitutes and appoints Andrew Bonzani, Jesse J. Greene, Jr., James J. Kavanaugh, Mark Loughridge, Samuel J. Palmisano and Robert C. Weber as true and lawful attorneys-in-fact and agents for the undersigned director, and each of them with full power to act without the others, for such director and in his or her name, place and stead, in any and all capacities, to sign said 10-K Annual Report and any and all amendments thereto, and any and all other documents in connection therewith, with the Securities and Exchange Commission, hereby granting unto said attorneys-in-fact and agents, and each of them, full power and authority to do and perform any and all acts and things requisite and necessary to be done in and about the premises, as fully to all intents and purposes as he or she might or could do in person, hereby ratifying and confirming all that said attorneys-in-fact and agents or any of them may lawfully do or cause to be done by virtue hereof.

IN WITNESS WHEREOF, the undersigned has executed this Power of Attorney this 24th day of February 2009.

/s/ Shirley Ann Jackson Director

 JMS Job Number: 08-30758-3
 Printed: 24-Feb-2009;11:34:05
 (v.214)
 HTML Page: 10

 File: DISK114:[08ZDV3.08ZDV15803]30758-3-KO_ZDV15803.CHC
 Created: Feb 11 13:34 2009
 Chksum: 492109
 Folio:

 User: CARIASB
 EFW: 2189817
 Client: IBM CORPORATION
 Doc # 9

POWER OF ATTORNEY OF IBM DIRECTOR

KNOW ALL PERSONS BY THESE PRESENTS, that the undersigned Director of International Business Machines Corporation, a New York corporation, which will file with the Securities and Exchange Commission, Washington, D.C., under the provisions of the securities laws, an Annual Report for 2008 on Form 10-K, hereby constitutes and appoints Andrew Bonzani, Jesse J. Greene, Jr., James J. Kavanaugh, Mark Loughridge, Samuel J. Palmisano and Robert C. Weber as true and lawful attorneys-in-fact and agents for the undersigned director, and each of them with full power to act without the others, for such director and in his or her name, place and stead, in any and all capacities, to sign said 10-K Annual Report and any and all amendments thereto, and any and all other documents in connection therewith, with the Securities and Exchange Commission, hereby granting unto said attorneys-in-fact and agents, and each of them, full power and authority to do and perform any and all acts and things requisite and necessary to be done in and about the premises, as fully to all intents and purposes as he or she might or could do in person, hereby ratifying and confirming all that said attorneys-in-fact and agents or any of them may lawfully do or cause to be done by virtue hereof.

IN WITNESS WHEREOF, the undersigned has executed this Power of Attorney this 24th day of February 2009.

/s/ Taizo Nishimuro		
Director		

 JMS Job Number: 08-30758-3
 Printed: 24-Feb-2009;11:34:05
 (v.214)
 HTML Page: 11

 File: DISK114:[08ZDV3.08ZDV15803]30758-3-KO_ZDV15803.CHC
 Created: Feb 11 13:34 2009
 Chksum: 719670
 Folio:

 User: CARIASB
 EFW: 2189817
 Client: IBM CORPORATION
 Doc # 9

POWER OF ATTORNEY OF IBM DIRECTOR

KNOW ALL PERSONS BY THESE PRESENTS, that the undersigned Director of International Business Machines Corporation, a New York corporation, which will file with the Securities and Exchange Commission, Washington, D.C., under the provisions of the securities laws, an Annual Report for 2008 on Form 10-K, hereby constitutes and appoints Andrew Bonzani, Jesse J. Greene, Jr., James J. Kavanaugh, Mark Loughridge, Samuel J. Palmisano and Robert C. Weber as true and lawful attorneys-in-fact and agents for the undersigned director, and each of them with full power to act without the others, for such director and in his or her name, place and stead, in any and all capacities, to sign said 10-K Annual Report and any and all amendments thereto, and any and all other documents in connection therewith, with the Securities and Exchange Commission, hereby granting unto said attorneys-in-fact and agents, and each of them, full power and authority to do and perform any and all acts and things requisite and necessary to be done in and about the premises, as fully to all intents and purposes as he or she might or could do in person, hereby ratifying and confirming all that said attorneys-in-fact and agents or any of them may lawfully do or cause to be done by virtue hereof.

IN WITNESS WHEREOF, the undersigned has executed this Power of Attorney this 24th day of February 2009.

/s/ James W. Owens Director

 JMS Job Number: 08-30758-3
 Printed: 24-Feb-2009;11:34:05
 (v.214)
 HTML Page: 12

 File: DISK114:[08ZDV3.08ZDV15803]30758-3-KO_ZDV15803.CHC
 Created: Feb 11 13:34 2009
 Chksum: 553619
 Folio:

 User: CARIASB
 EFW: 2189817
 Client: IBM CORPORATION
 Doc # 9

POWER OF ATTORNEY OF IBM DIRECTOR

KNOW ALL PERSONS BY THESE PRESENTS, that the undersigned Director of International Business Machines Corporation, a New York corporation, which will file with the Securities and Exchange Commission, Washington, D.C., under the provisions of the securities laws, an Annual Report for 2008 on Form 10-K, hereby constitutes and appoints Andrew Bonzani, Jesse J. Greene, Jr., James J. Kavanaugh, Mark Loughridge, Samuel J. Palmisano and Robert C. Weber as true and lawful attorneys-in-fact and agents for the undersigned director, and each of them with full power to act without the others, for such director and in his or her name, place and stead, in any and all capacities, to sign said 10-K Annual Report and any and all amendments thereto, and any and all other documents in connection therewith, with the Securities and Exchange Commission, hereby granting unto said attorneys-in-fact and agents, and each of them, full power and authority to do and perform any and all acts and things requisite and necessary to be done in and about the premises, as fully to all intents and purposes as he or she might or could do in person, hereby ratifying and confirming all that said attorneys-in-fact and agents or any of them may lawfully do or cause to be done by virtue hereof.

IN WITNESS WHEREOF, the undersigned has executed this Power of Attorney this 24th day of February 2009.

/s/ Joan E. Spero Director

 JMS Job Number: 08-30758-3
 Printed: 24-Feb-2009;11:34:05
 (v.214)
 HTML Page: 13

 File: DISK114:[08ZDV3.08ZDV15803]30758-3-KO_ZDV15803.CHC
 Created: Feb 11 13:34 2009
 Chksum: 612231
 Folio:

 User: CARIASB
 EFW: 2189817
 Client: IBM CORPORATION
 Doc # 9

POWER OF ATTORNEY OF IBM DIRECTOR

KNOW ALL PERSONS BY THESE PRESENTS, that the undersigned Director of International Business Machines Corporation, a New York corporation, which will file with the Securities and Exchange Commission, Washington, D.C., under the provisions of the securities laws, an Annual Report for 2008 on Form 10-K, hereby constitutes and appoints Andrew Bonzani, Jesse J. Greene, Jr., James J. Kavanaugh, Mark Loughridge, Samuel J. Palmisano and Robert C. Weber as true and lawful attorneys-in-fact and agents for the undersigned director, and each of them with full power to act without the others, for such director and in his or her name, place and stead, in any and all capacities, to sign said 10-K Annual Report and any and all amendments thereto, and any and all other documents in connection therewith, with the Securities and Exchange Commission, hereby granting unto said attorneys-in-fact and agents, and each of them, full power and authority to do and perform any and all acts and things requisite and necessary to be done in and about the premises, as fully to all intents and purposes as he or she might or could do in person, hereby ratifying and confirming all that said attorneys-in-fact and agents or any of them may lawfully do or cause to be done by virtue hereof.

IN WITNESS WHEREOF, the undersigned has executed this Power of Attorney this 24th day of February 2009.

/s/ Sidney Taurel		
Director		

 JMS Job Number: 08-30758-3
 Printed: 24-Feb-2009;11:34:05
 (v.214)
 HTML Page: 14

 File: DISK114:[08ZDV3.08ZDV15803]30758-3-KO_ZDV15803.CHC
 Created: Feb 11 13:34 2009
 Chksum: 699616
 Folio:

 User: CARIASB
 EFW: 2189817
 Client: IBM CORPORATION
 Doc # 9

POWER OF ATTORNEY OF IBM DIRECTOR

KNOW ALL PERSONS BY THESE PRESENTS, that the undersigned Director of International Business Machines Corporation, a New York corporation, which will file with the Securities and Exchange Commission, Washington, D.C., under the provisions of the securities laws, an Annual Report for 2008 on Form 10-K, hereby constitutes and appoints Andrew Bonzani, Jesse J. Greene, Jr., James J. Kavanaugh, Mark Loughridge, Samuel J. Palmisano and Robert C. Weber as true and lawful attorneys-in-fact and agents for the undersigned director, and each of them with full power to act without the others, for such director and in his or her name, place and stead, in any and all capacities, to sign said 10-K Annual Report and any and all amendments thereto, and any and all other documents in connection therewith, with the Securities and Exchange Commission, hereby granting unto said attorneys-in-fact and agents, and each of them, full power and authority to do and perform any and all acts and things requisite and necessary to be done in and about the premises, as fully to all intents and purposes as he or she might or could do in person, hereby ratifying and confirming all that said attorneys-in-fact and agents or any of them may lawfully do or cause to be done by virtue hereof.

IN WITNESS WHEREOF, the undersigned has executed this Power of Attorney this 24th day of February 2009.

/s/ Lorenzo H. Zambrano Director
 JMS Job Number:
 08-30758-1

 File:
 [08ZDV15801]DOCUMENT-END

 User:
 CARIASB
 EFW:
 2189817

Printed: 24-Feb-2009;11:34:05 Created: N/A Client: IBM CORPORATION

(v.214)

HTML Page:

Doc # 9

</TEXT> </DOCUMENT>

 JMS Job Number:
 08-30758-1
 Printed:
 24-Feb-2009;11:34:05
 (v.214)
 HTML Page:

 File:
 [08ZDV15801]DOCUMENT-BEGIN
 Created:
 N/A
 N/A
 Doc # 10

 User:
 CARIASB
 EFW:
 2189817
 Client:
 IBM CORPORATION
 Doc # 10

<DOCUMENT>
<TYPE> EX-24.2
<DESCRIPTION> Exhibit 24.2
<FILENAME> a2189817zex-24_2.htm
<TEXT>

 JMS Job Number: 08-30758-3
 Printed: 24-Feb-2009;11:34:05
 (v.214)
 HTML Page: 1

 File: DISK114:[08ZDV3.08ZDV15803]30758-3-KQ_ZDV15803.CHC
 Created: Feb 5 19:52 2009
 Chksum: 238721
 Folio:

 User: CARIASB
 EFW: 2189817
 Client: IBM CORPORATION
 Doc # 10

EXHIBIT 24.2

RESOLUTION REGARDING FILING FORM 10-K ANNUAL REPORT

RESOLVED, that the Form 10-K Annual Report for the year 2008 be, and hereby is, approved and that the Officers of the Corporation be, and they hereby are, authorized and empowered to execute by powers of attorney the Form 10-K and to make such additions, supplements and changes thereto as in their opinion may be necessary or desirable and to cause such material to be filed with the Securities and Exchange Commission and other appropriate regulatory agencies.

 JMS Job Number:
 08-30758-1

 File:
 [08ZDV15801]DOCUMENT-END

 User:
 CARIASB
 EFW:
 2189817

Printed: 24-Feb-2009;11:34:05 Created: N/A Client: IBM CORPORATION

(v.214)

HTML Page:

Doc # 10

</TEXT>

</DOCUMENT>

 JMS Job Number: 08-30758-1
 Printed: 24-Feb-2009;11:34:05
 (v.214)
 HTML Page:

 File: [08ZDV15801]DOCUMENT-BEGIN
 Created: N/A
 N/A
 Doc # 11

 User: CARIASB
 EFW: 2189817
 Client: IBM CORPORATION
 Doc # 11

<DOCUMENT>
<TYPE> EX-31.1
<DESCRIPTION> Exhibit 31.1
<FILENAME> a2189817zex-31_1.htm
<TEXT>

 JMS Job Number: 08-30758-1
 Printed: 24-Feb-2009;11:34:05
 (v.214)
 HTML Page: 1

 File: DISK114:[08ZDV1.08ZDV15801]KI15801A.;4
 Created: 20-FEB-2009;01:50
 Chksum: 490535
 Folio: blank

 User: SRIOSA
 EFW: 2189817
 Client: IBM CORPORATION
 Doc # 11

QuickLinks-- Click here to rapidly navigate through this document

Exhibit 31.1

CERTIFICATION PURSUANT TO RULE 13A-14(a)/15D-14(a) OF THE SECURITIES EXCHANGE ACT OF 1934, AS ADOPTED PURSUANT TO SECTION 302 OF THE SARBANES-OXLEY ACT OF 2002

I, Samuel J. Palmisano, certify that:

- 1. I have reviewed this annual report on Form 10-K of International Business Machines Corporation;
- Based on my knowledge, this report does not contain any untrue statement of a material fact or omit to state a material fact necessary to make the statements made, in light of the circumstances under which such statements were made, not misleading with respect to the period covered by this report;
- 3. Based on my knowledge, the financial statements, and other financial information included in this report, fairly present in all material respects the financial condition, results of operations and cash flows of the registrant as of, and for, the periods presented in this report;
- 4. The registrant's other certifying officer(s) and I are responsible for establishing and maintaining disclosure controls and procedures (as defined in Exchange Act Rules 13a-15(e) and 15d-15(e)) and internal control over financial reporting (as defined in Exchange Act Rules 13a-15(f) and 15d-15(f)) for the registrant and have:
 - designed such disclosure controls and procedures or caused such disclosure controls and procedures to be designed
 under our supervision, to ensure that material information relating to the registrant, including its consolidated
 subsidiaries, is made known to us by others within those entities, particularly during the period in which this report
 is being prepared;
 - designed such internal control over financial reporting, or caused such internal control over financial reporting to be
 designed under our supervision, to provide reasonable assurance regarding the reliability of financial reporting and
 the preparation of financial statements for external purposes in accordance with generally accepted accounting
 principles;
 - evaluated the effectiveness of the registrant's disclosure controls and procedures and presented in this report our
 conclusions about the effectiveness of the disclosure controls and procedures, as of the end of the period covered by
 this report based on such evaluation; and
 - d. disclosed in this report any change in the registrant's internal control over financial reporting that occurred during the registrant's most recent fiscal quarter (the registrant's fourth fiscal quarter in the case of an annual report) that has materially affected, or is reasonably likely to materially affect, the registrant's internal control over financial reporting; and
- 5. The registrant's other certifying officer(s) and I have disclosed, based on our most recent evaluation of internal control over financial reporting, to the registrant's auditors and the audit committee of registrant's board of directors (or persons performing the equivalent functions):
 - all significant deficiencies and material weaknesses in the design or operation of internal control over financial reporting which are reasonably likely to adversely affect the registrant's ability to record, process, summarize and report financial information; and
 - b. any fraud, whether or not material, that involves management or other employees who have a significant role in the registrant's internal control over financial reporting.

Date: February 24, 2009

/s/ SAMUEL J. PALMISANO

Samuel J. Palmisano

Chairman, President and Chief Executive Officer

 JMS Job Number: 08-30758-1
 Printed: 24-Feb-2009;11:34:05
 (v.214)
 HTML Page:

 File: QUICKLINK
 User: CARIASB
 EFW: 2189817
 Client: IBM CORPORATION
 Doc # 11

QuickLinks

Exhibit 31.1

 JMS Job Number:
 08-30758-1

 File:
 [08ZDV15801]DOCUMENT-END

 User:
 CARIASB
 EFW:
 2189817

Printed: 24-Feb-2009;11:34:05 Created: N/A Client: IBM CORPORATION

(v.214)

HTML Page:

Doc # 11

</TEXT>
</DOCUMENT>

 JMS Job Number: 08-30758-1
 Printed: 24-Feb-2009;11:34:05
 (v.214)
 HTML Page:

 File: [08ZDV15801]DOCUMENT-BEGIN
 Created: N/A
 N/A
 Doc # 12

 User: CARIASB
 EFW: 2189817
 Client: IBM CORPORATION
 Doc # 12

<DOCUMENT>
<TYPE> EX-31.2
<DESCRIPTION> Exhibit 31.2
<FILENAME> a2189817zex-31_2.htm
<TEXT>

 JMS Job Number: 08-30758-1
 Printed: 24-Feb-2009;11:34:05
 (v.214)
 HTML Page: 1

 File: DISK114:[08ZDV1.08ZDV15801]KK15801A.;4
 Created: 20-FEB-2009;01:50
 Chksum: 957007
 Folio: blank

 User: SRIOSA
 EFW: 2189817
 Client: IBM CORPORATION
 Doc # 12

QuickLinks-- Click here to rapidly navigate through this document

Exhibit 31.2

CERTIFICATION PURSUANT TO RULE 13A-14(a)/15D-14(a) OF THE SECURITIES EXCHANGE ACT OF 1934, AS ADOPTED PURSUANT TO SECTION 302 OF THE SARBANES-OXLEY ACT OF 2002

I, Mark Loughridge, certify that:

- 1. I have reviewed this annual report on Form 10-K of International Business Machines Corporation;
- Based on my knowledge, this report does not contain any untrue statement of a material fact or omit to state a material fact necessary to make the statements made, in light of the circumstances under which such statements were made, not misleading with respect to the period covered by this report;
- 3. Based on my knowledge, the financial statements, and other financial information included in this report, fairly present in all material respects the financial condition, results of operations and cash flows of the registrant as of, and for, the periods presented in this report;
- 4. The registrant's other certifying officer(s) and I are responsible for establishing and maintaining disclosure controls and procedures (as defined in Exchange Act Rules 13a-15(e) and 15d-15(e)) and internal control over financial reporting (as defined in Exchange Act Rules 13a-15(f) and 15d-15(f)) for the registrant and have:
 - designed such disclosure controls and procedures or caused such disclosure controls and procedures to be designed
 under our supervision, to ensure that material information relating to the registrant, including its consolidated
 subsidiaries, is made known to us by others within those entities, particularly during the period in which this report
 is being prepared;
 - designed such internal control over financial reporting, or caused such internal control over financial reporting to be
 designed under our supervision, to provide reasonable assurance regarding the reliability of financial reporting and
 the preparation of financial statements for external purposes in accordance with generally accepted accounting
 principles;
 - evaluated the effectiveness of the registrant's disclosure controls and procedures and presented in this report our
 conclusions about the effectiveness of the disclosure controls and procedures, as of the end of the period covered by
 this report based on such evaluation; and
 - d. disclosed in this report any change in the registrant's internal control over financial reporting that occurred during the registrant's most recent fiscal quarter (the registrant's fourth fiscal quarter in the case of an annual report) that has materially affected, or is reasonably likely to materially affect, the registrant's internal control over financial reporting; and
- 5. The registrant's other certifying officer(s) and I have disclosed, based on our most recent evaluation of internal control over financial reporting, to the registrant's auditors and the audit committee of registrant's board of directors (or persons performing the equivalent functions):
 - all significant deficiencies and material weaknesses in the design or operation of internal control over financial reporting which are reasonably likely to adversely affect the registrant's ability to record, process, summarize and report financial information; and
 - b. any fraud, whether or not material, that involves management or other employees who have a significant role in the registrant's internal control over financial reporting.

/s/ MARK LOU	JGHRIDGE	

Senior Vice President Chief Financial Officer

Mark Loughridge

Date: February 24, 2009

 JMS Job Number: 08-30758-1
 Printed: 24-Feb-2009;11:34:05
 (v.214)
 HTML Page:

 File: QUICKLINK
 User: CARIASB
 EFW: 2189817
 Client: IBM CORPORATION
 Doc # 12

QuickLinks

Exhibit 31.2

 JMS Job Number:
 08-30758-1

 File:
 [08ZDV15801]DOCUMENT-END

 User:
 CARIASB
 EFW:
 2189817

Printed: 24-Feb-2009;11:34:05 Created: N/A Client: IBM CORPORATION

(v.214)

HTML Page:

Doc # 12

</TEXT>
</DOCUMENT>

 JMS Job Number: 08-30758-1
 Printed: 24-Feb-2009;11:34:05
 (v.214)
 HTML Page:

 File: [08ZDV15801]DOCUMENT-BEGIN
 Created: N/A
 N/A
 Doc # 13

 User: CARIASB
 EFW: 2189817
 Client: IBM CORPORATION
 Doc # 13

<DOCUMENT>
<TYPE> EX-32.1
<DESCRIPTION> Exhibit 32.1
<FILENAME> a2189817zex-32_1.htm
<TEXT>

 JMS Job Number:
 08-30758-1
 Printed:
 24-Feb-2009;11:34:05
 (v.214)
 HTML Page:
 1

 File:
 DISK 114:[08ZDV1.08ZDV15801]KM15801A.;4
 Created:
 20-FEB-2009;01:50
 Chksum:
 897744
 Folio:
 blank

 User:
 SRIOSA
 EFW:
 2189817
 Client:
 IBM CORPORATION
 Doc # 13

QuickLinks-- Click here to rapidly navigate through this document

Exhibit 32.1

INTERNATIONAL BUSINESS MACHINES CORPORATION

CERTIFICATION PURSUANT TO 18 U.S.C. SECTION 1350, AS ADOPTED PURSUANT TO SECTION 906 OF THE SARBANES-OXLEY ACT OF 2002

In connection with the Annual Report of International Business Machines Corporation (the "Company") on Form 10-K for the period ending December 31, 2008, as filed with the Securities and Exchange Commission on the date hereof (the "Report"), I, Samuel J. Palmisano, Chairman, President and Chief Executive Officer of the Company, certify, pursuant to 18 U.S.C. ss. 1350, as adopted pursuant to ss. 906 of the Sarbanes-Oxley Act of 2002, that:

- (1) The Report fully complies with the requirements of section 13(a) or 15(d) of the Securities Exchange Act of 1934; and
- (2) The information contained in the Report fairly presents, in all material respects, the financial condition and results of operations of the Company.

/s/ SAMUEL J. PALMISANO

Samuel J. Palmisano Chairman, President and Chief Executive Officer February 24, 2009

A signed original of this written statement required by Section 906 has been provided to IBM and will be retained by IBM and furnished to the Securities and Exchange Commission or its staff upon request.

 JMS Job Number: 08-30758-1
 Printed: 24-Feb-2009;11:34:05
 (v.214)
 HTML Page:

 File: QUICKLINK
 User: CARIASB
 EFW: 2189817
 Client: IBM CORPORATION
 Doc # 13

QuickLinks

Exhibit 32.1

 $\underline{INTERNATIONAL\ BUSINESS\ MACHINES\ CORPORATION\ CERTIFICATION\ PURSUANT\ TO\ 18\ U.S.C.\ SECTION\ 1350,\ AS\ ADOPTED\ PURSUANT\ TO\ SECTION\ 906\ OF\ THE\ SARBANES-OXLEY\ ACT\ OF\ 2002}$

 JMS Job Number:
 08-30758-1

 File:
 [08ZDV15801]DOCUMENT-END

 User:
 CARIASB
 EFW:
 2189817

Printed: 24-Feb-2009;11:34:05 Created: N/A Client: IBM CORPORATION

(v.214)

HTML Page:

Doc # 13

</TEXT>
</DOCUMENT>

 JMS Job Number:
 08-30758-1
 Printed:
 24-Feb-2009;11:34:05
 (v.214)
 HTML Page:

 File:
 [08ZDV15801]DOCUMENT-BEGIN
 Created:
 N/A
 N/A
 Doc # 14

 User:
 CARIASB
 EFW:
 2189817
 Client:
 IBM CORPORATION
 Doc # 14

<DOCUMENT>
<TYPE> EX-32.2
<DESCRIPTION> Exhibit 32.2
<FILENAME> a2189817zex-32_2.htm
<TEXT>

 JMS Job Number:
 08-30758-1
 Printed:
 24-Feb-2009;11:34:05
 (v.214)
 HTML Page:
 1

 File:
 DISK 114:[08ZDV1.08ZDV15801]KO15801A.;4
 Created:
 20-FEB-2009;01:50
 Chksum:
 385834
 Folio:
 blank

 User:
 SRIOSA
 EFW:
 2189817
 Client:
 IBM CORPORATION
 Doc # 14

QuickLinks-- Click here to rapidly navigate through this document

Exhibit 32.2

INTERNATIONAL BUSINESS MACHINES CORPORATION

CERTIFICATION PURSUANT TO 18 U.S.C. SECTION 1350, AS ADOPTED PURSUANT TO SECTION 906 OF THE SARBANES-OXLEY ACT OF 2002

In connection with the Annual Report of International Business Machines Corporation (the "Company") on Form 10-K for the period ending December 31, 2008, as filed with the Securities and Exchange Commission on the date hereof (the "Report"), I, Mark Loughridge, Senior Vice President, Chief Financial Officer, of the Company, certify, pursuant to 18 U.S.C. ss. 1350, as adopted pursuant to ss. 906 of the Sarbanes-Oxley Act of 2002, that:

- The Report fully complies with the requirements of section 13(a) or 15(d) of the Securities Exchange Act of 1934;
 and
- (2) The information contained in the Report fairly presents, in all material respects, the financial condition and results of operations of the Company.

/s/ MARK LOUGHRIDGE

Mark Loughridge Senior Vice President, Chief Financial Officer February 24, 2009

A signed original of this written statement required by Section 906 has been provided to IBM and will be retained by IBM and furnished to the Securities and Exchange Commission or its staff upon request.

 JMS Job Number: 08-30758-1
 Printed: 24-Feb-2009;11:34:05
 (v.214)
 HTML Page:

 File: QUICKLINK
 User: CARIASB
 EFW: 2189817
 Client: IBM CORPORATION
 Doc # 14

QuickLinks

Exhibit 32.2

 $\underline{INTERNATIONAL\ BUSINESS\ MACHINES\ CORPORATION\ CERTIFICATION\ PURSUANT\ TO\ 18\ U.S.C.\ SECTION\ 1350,\ AS\ ADOPTED\ PURSUANT\ TO\ SECTION\ 906\ OF\ THE\ SARBANES-OXLEY\ ACT\ OF\ 2002}$

Printed: 24-Feb-2009;11:34:05 Created: N/A Client: IBM CORPORATION

(v.214)

HTML Page:

Doc # 14

</TEXT>
</DOCUMENT>

 JMS Job Number: 08-30758-1
 Printed: 24-Feb-2009;11:34:05
 (v.214)
 HTML Page:

 File: [08ZDV15801]DOCUMENT-BEGIN
 Created: N/A
 N/A
 Doc # 15

 User: CARIASB
 EFW: 2189817
 Client: IBM CORPORATION
 Doc # 15

<DOCUMENT> <TYPE> GRAPHIC <DESCRIPTION> g307583kw13i001.gif <FILENAME> g307583kw13i001.gif <TEXT>

Printed: 24-Feb-2009;11:34:05 Created: N/A Client: IBM CORPORATION

(v.214)

HTML Page:

Doc # 15

 JMS Job Number: 08-30758-1
 Printed: 24-Feb-2009;11:34:05
 (v.214)
 HTML Page:

 File: [08ZDV15801]DOCUMENT-BEGIN
 Created: N/A
 N/A
 Doc # 16

 User: CARIASB
 EFW: 2189817
 Client: IBM CORPORATION
 Doc # 16

<DOCUMENT> <TYPE> GRAPHIC <DESCRIPTION> g307583kw13i002.gif <FILENAME> g307583kw13i002.gif <TEXT>

Printed: 24-Feb-2009;11:34:05 Created: N/A Client: IBM CORPORATION

(v.214)

HTML Page:

Doc # 16

 JMS Job Number: 08-30758-1
 Printed: 24-Feb-2009;11:34:05
 (v.214)
 HTML Page:

 File: [08ZDV15801]DOCUMENT-BEGIN
 Created: N/A
 N/A
 Doc # 17

 User: CARIASB
 EFW: 2189817
 Client: IBM CORPORATION
 Doc # 17

<DOCUMENT> <TYPE> GRAPHIC <DESCRIPTION> g307583kw15i001.jpg <FILENAME> g307583kw15i001.jpg <TEXT>

Printed: 24-Feb-2009;11:34:05 Created: N/A Client: IBM CORPORATION

(v.214)

HTML Page:

Doc # 17

 JMS Job Number: 08-30758-1
 Printed: 24-Feb-2009;11:34:05
 (v.214)
 HTML Page:

 File: [08ZDV15801]DOCUMENT-BEGIN
 Created: N/A
 N/A
 Doc # 18

 User: CARIASB
 EFW: 2189817
 Client: IBM CORPORATION
 Doc # 18

<DOCUMENT> <TYPE> GRAPHIC <DESCRIPTION> g307583kw35i001.gif <FILENAME> g307583kw35i001.gif <TEXT>

Printed: 24-Feb-2009;11:34:05 Created: N/A Client: IBM CORPORATION

(v.214)

HTML Page:

Doc # 18

 JMS Job Number: 08-30758-1
 Printed: 24-Feb-2009;11:34:05
 (v.214)
 HTML Page:

 File: [08ZDV15801]DOCUMENT-BEGIN
 Created: N/A
 N/A
 Doc # 19

 User: CARIASB
 EFW: 2189817
 Client: IBM CORPORATION
 Doc # 19

<DOCUMENT>
<TYPE> GRAPHIC
<DESCRIPTION> g307583kw35i002.gif
<FILENAME> g307583kw35i002.gif
<TEXT>

Printed: 24-Feb-2009;11:34:05 Created: N/A Client: IBM CORPORATION

(v.214)

HTML Page:

Doc # 19

 JMS Job Number: 08-30758-1
 Printed: 24-Feb-2009;11:34:05
 (v.214)
 HTML Page:

 File: [08ZDV15801]DOCUMENT-BEGIN
 Created: N/A
 N/A
 Doc # 20

 User: CARIASB
 EFW: 2189817
 Client: IBM CORPORATION
 Doc # 20

<DOCUMENT> <TYPE> GRAPHIC <DESCRIPTION> g307583kw35i003.gif <FILENAME> g307583kw35i003.gif <TEXT>

Printed: 24-Feb-2009;11:34:05 Created: N/A Client: IBM CORPORATION

(v.214)

HTML Page:

Doc # 20

JMS Job Number: 08-30758-1 File: [08ZDV15801]SUBMISSION-END User: CARIASB EFW: 2189817 Printed: 24-Feb-2009;11:34:05 Created: N/A Client: IBM CORPORATION

(v.214)

HTML Page:

Doc # 20

</SUBMISSION>