NotesBench Disclosure Report

for

IBM Netfinity 5000

with

Lotus Domino R5.02 for Red Hat Linux 6.1

Certified January 14, 2000

IBM Corporation



Table of Contents

- **Executive Summary**
- **Benchmarking Objectives**
- Test Methodologies

Data

- Analysis
- Conclusions
- Statement by Auditor
- Appendix A: Overall Test Setup and Software Versions
- Appendix B: System Configurations
- Appendix C: Operating System Parameters Values
- Appendix D: Notes Parameters (NOTES.INI file)
- Appendix E: Network Configuration File(s)
- Appendix F: Guidelines for Information Usage
- Appendix G: Pricing
- Appendix H: Optional (vendor-defined information)

Edition Notice

Executive Summary

Performance measurements using NotesBench were conducted with the IBM Netfinity* 5000 (Model 8659-51Y) running Lotus** Domino** Server Release 5.02 on Red Hat** Linux** 6.1. Results for the IBM Netfinity 5000, which were obtained on the NotesBench WebMail workload run on a RAID-1 configuration, are summarized in the following table.

Test Script	Maximum Users	NotesMark (tpm)	Ave. Response Time (sec)	\$/User	\$/NotesMark
WebMail	800	410	0.626	\$21.62	\$42.19

The IBM Netfinity 5000, configured with one 550MHz¹ Intel** Pentium** III processor, 1GB of memory, and thirteen 9.1GB² hard disk drives (configured as RAID-1 arrays), supported a WebMail workload of 800 active mail users. All configuration details are provided in Appendix A: Overall Test Setup and Software Versions.

IBM's Netfinity Server Performance Laboratory in Research Triangle Park, NC, conducted the WebMail benchmark in December 1999, and KMDS Technical Associates, Inc., audited the results in January 2000.

NotesBench provides an objective method for evaluating the performance of different platforms running Lotus Domino Server Release 5.0x. NotesBench generates a transactions-per-minute (tpm) throughput metric, called a NotesMark, for each test, along with a value for the maximum capacity (number of users) supported, and the average response time.

Benchmarking Objectives

The benchmark objective was to show WebMail performance on Domino 5.02 running on Red Hat Linux 6.1 straight out-of-the-box, using a hardware configuration identical to what we used to obtain 900 WebMail users on the Windows NT 4.0 with Service Pack 6. Performance measurements on IBM Netfinity servers using NotesBench for the Domino Server Release 5.0x are ongoing.

Test Methodologies

Test Setup and Hardware/Software Configuration

The IBM Netfinity 5000 system under test used one 550MHz Pentium III processor (512KB of L2 write-back cache); 1GB of memory, and thirteen 9.1GB 10K-rpm Wide Ultra SCSI hard disks. Three Netfinity ServeRAID-3L Ultra2 SCSI Adapters and one Netfinity Ethernet 10/100 PCI Adapter were used for this test. The system under test and the client driver systems were connected to the SUT through a single 100Mbps Ethernet LAN segment, using the TCP/IP network protocol. IBM IntelliStation** M PRO systems were used as the client drivers and as the source driver (parent) system.

The IBM Netfinity 5000 system under test (SUT) ran Red Hat Linux 6.1 and Domino Server Release 5.02 for Linux. All clients used the SUT's Name and Address Book, which contained person documents for 1,600 mail recipients who were randomly selected by each active WebMail user. The SUT contained mail files for 800 WebMail users for the RAID-1 configuration.

The following NOTES.INI parameters were modified as recommended in the NotesBench operator's manual:

WebMail Workload
Mail_Number_Of_Mailboxes=1
NSF_Buffer_Pool_Size_MB=256
Log_Sessions = 0
Log_MailRouting = 10
Server_Show_Performance = 1
NAMES = names.nsf

The following parameters were added to suppress database activity logging after long runs and to capture server console output:

No_Forced_Activity_Logging = 1 DEBUG_OUTFILE=/local/notesdata/sut.txt

All Domino server tasks were disabled except Router and HTTP.

All Domino mail data files were distributed across the /data1 and /data2 partitions. The Domino data and mail data link files were located on the root (/) partition in /local/notesdata. The transaction logging option was disabled for all runs.

Test Procedures

Five child drivers were used; the number of users simulated in child drivers 1 through 5 were, respectively, 200, 200, 200, 175 and 25. The number of child drivers used and the number of users simulated by each child driver are defined by the "NumClientsN" parameters in the parent's NOTES.INI file. For each child driver, users' start times were staggered. Numerically by child driver they were, respectively, 5, 5, 5 and 5 seconds, as defined in the "ThreadStagger" parameter for each child driver. The start time of each child driver was staggered to allow sufficient time for all users simulated by each child driver to be connected at the SUT and to allow the SUT to settle for at least 5 minutes before releasing the users from the next child drivers. The ramp-up time was approximately 2 hours.

Our experience shows that ramp-up time increases non-linearly as a function of the number of users simulated by a child driver. This effect becomes even more pronounced as we approach the capacity of the server. Since the NotesBench audit rules do not put any restriction on ramp-up time, and we had a limited number of child drivers, the attempt to minimize ramp-up time was only carried far enough to ensure adequate benchmarking productivity. During the test runs, the tools used to determine steady state included Linux's 'ps' and 'top', the Notes Server SHOW command, and the child driver RES files.

To confirm steady state, we monitored the number of users, the number of transactions per minute, and pending mail at the SUT. We confirmed steady state when:

- The SUT Domino Server console sustained the peak user load
- Pending mail did not become backlogged, as verified by:
 - Inspection of the mail-routing log at the SUT after the test run ended
 - Server Mail statistics collected every 30 minutes throughout the test run.

We also used the Show Stat Mail command on the server to verify that at least 90 percent of the mail generated during the test period was delivered to the local mail databases during the test period. In fact, during the test period, the SUT Domino Server delivered more than 99.9 percent of the mail generated to the local mail databases.

To ensure that the test results were reproducible, the tests were repeated, and the results were compared and found to be consistent.

Data

IBM Netfinity 5000 Metrics for WebMail Test

The Netfinity 5000 server ran for a period of 6 hours and demonstrated that it can support 800 concurrent, active WebMail users. The NotesMark throughput value was 410. Average response time was .626 seconds. During the run, no errors were generated.

The WebMail workload executes Notes transactions that model a server for Web mail users at sites that rely only on mail for communication. The resulting capacity metric for a WebMail server is the maximum number of users that can be supported before the average user response time becomes unacceptable.

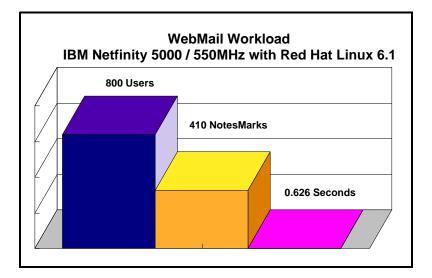
The Domino WebMail test script models an active user who is reading and sending mail via a Web interface. The table below shows the workload characteristics. Script iterations per user are 15 minutes long or four times an hour.

Workload Component	Iterations/User	Iterations/Hour Per User	Iterations/Hour for 800 Users
Open/Refresh Inbox View	1	4	3,200
Read Message from Inbox	5	20	16,000
Mark Messages as Read	5	20	16,000
Delete 1 Message	1	4	3,200
Create a Message	0.17	0.67	535
Lookup Recipients	0.5	2	1,600
Send E-mail Message	0.17	0.67	535
Total Activity	12.83	51.33	41,064
Gets Issued	65	260	208,000
Posts Issued (Sends, Deletes)	1.17	4.67	3,736

The script contains an average of 15 minutes of waiting; thus, the average user would execute this script a maximum of four times each hour. Compared to a Domino R5Mail-Only workload, the WebMail workload is much more resource-intensive, since it must not only simulate R5Mail type requests, but also the HTTP sends and gets associated with a Web interface.

NotesNum Output for WebMail Test

Min Start Time = 12/19/99 01:11:01 PM Max Stop Time = 12/19/99 09:11:53 PM Total Test Errors = 0 Total Test Time = 28800 sec Test Run: Users = 800 NotesMark = 410 Response Time = 626 msec (12/19/99 02:49:00 PM to 12/19/99 09:04:00 PM)



Analysis

Performance was monitored for the full 800-user run.

Steady State Values	Domino Data in RAID-1
Maximum Concurrent WebMail Users	800
Average CPU Utilization	87%
Average Memory Used *	980MB

In a Windows NT environment, the Average Memory Used is computed by subtracting the Average Available Bytes of Memory measured by PerfMon from the installed memory of 1GB. Since a PerfMon-like tool is not available with Red Hat Linux 6.1, the 'free' tool and the Domino console command 'show stat mem' was used to monitor memory. The 'top' utility was used to monitor CPU utilitization. While 980MB of memory was claimed by the system, not all of it may have been used profitably by Domino. All users ran error-free for more than 6 hours before the controller client performed an orderly stop of the run.

Conclusions

These NotesBench results demonstrate that the IBM Netfinity 5000 (Model 8659-51Y) can support 800 WebMail users in a Red Hat 6.1, Domino 5.02 environment. The results obtained are based on running the IBM Netfinity 5000 as a dedicated Domino server; the addition of other application workloads will affect the number of users supported as well as the response time. Achieving optimum performance in a customer environment is highly dependent upon selecting adequate processor power, memory and disk storage as well as balancing the configuration of that hardware and appropriately tuning the operating system and Domino software.

Statement by Auditor

The original "Lotus NotesBench Test Results Report Certification Letter" was signed by Daryl K. Thompson, NotesBench Auditor for KMDS Technical Associates, Inc., and is on file at IBM.

Appendix A: Overall Test Setup and Software Versions

Number of Client Systems

Six driver systems were used. Five of those systems were configured as client driver systems and one as the parent (source driver).

The client drivers were IBM IntelliStation M PRO systems, each configured with one 500MHz Pentium III processor. Each client driver was configured with 256MB of memory, one 9.1GB hard disk, and one IBM 100/10 Ethernet PCI Adapter.

The disk configuration used for the client systems is as follows:

- C: Partition (4GB NTFS) Windows NT Workstation 4.0 and Notes Client 5.02
- D: Partition (5GB NTFS) Unused space

Number of Server Platforms

One server platform, the IBM Netfinity 5000 with one 550MHz Pentium III processor and 1GB of memory, was benchmarked.

The disk configuration used for the system under test is as follows:

- / Partition (4GB ext2) Red Hat Linux 6.1 (boot partition) and Domino 5.02 executables and mail link files
- /data1 Partition (21GB ext2) Actual NotesBench mail files
- /data2 Partition (21GB ext2) Actual NotesBench mail files

Network

A single 100Mbps Ethernet LAN segment was used to connect all systems.

Software Versions

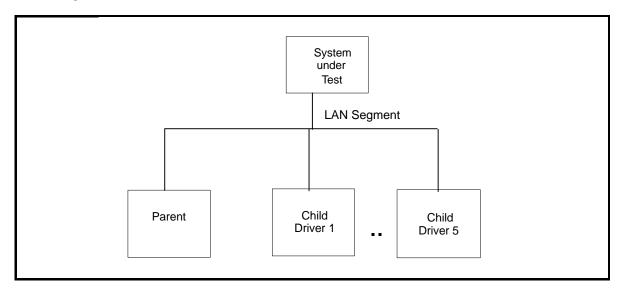
Software versions used on the system under test were as follows:

- Red Hat Linux 6.1 using the packaged, unmodified kernel (2.2.12-20)
- Lotus Domino Server Release 5.02 for Linux, released November 4, 1999

Software versions used on the child drivers were as follows:

- Microsoft Windows NT Workstation 4.0 with Service Pack 5
- Notes Client Release 5.02 for Windows NT Workstation 4.0
- NotesBench Version 5.02 Windows/32, released November 2, 1999

Test Setup



Details of Configuration

System Under Test	Child Drivers 1-5	Parent Source Driver	
IBM Netfinity 5000	IBM IntelliStation M PRO	IBM IntelliStation M PRO	
1 x 550MHz Pentium III	1 x 500MHz Pentium III	1 x 500MHz Pentium III	
1GB Memory	256MB Memory	256MB Memory	
13 x 9.1GB Drives	1 x 9.1GB Drive	1 x 9.1GB Drive	
3 x ServeRAID-3L Ultra2 SCSI Adapter			
IBM Ethernet 100/10 PCI Controller	IBM 100/10 Ethernet PCI Adapter	IBM 100/10 Ethernet PCI Adapter	
Red Hat Linux 6.1	Windows NT Workstation 4.0 with Service Pack 5	Windows NT 4.0 Workstation with Service Pack 5	

Appendix B: System Configurations

Server under Test			
System	IBM Netfinity 5000		
Processor	1 x 550MHz Pentium III Processor		
Memory	1GB		
Cache	512KB L2 Write-Back Cache		
Disk Controller	3 x Netfinity ServeRAID-3L Ultra2 SCSI Adapter		
Disk Drive	13 x 9.1GB 10K rpm Drives (10 drives contained two RAID-1 arrrays, 3 drives contained one RAID-1 array, including the boot drive)		
Network Interface Adapter	1 x Netfinity Ethernet 10/100 PCI Adapter		
I/O	PCI Bus		
Operating System	Red Hat Linux 6.1		
Notes	Lotus Domino Server Release 5.02 for Linux		
NotesBench Version	Not Available for Linux		

Clients 1-5			
System	IBM IntelliStation M PRO		
Processor	1 x 500MHz Pentium III Processor		
Memory	256MB		
Disk Drive	1 x 9.1GB		
Network Interface Adapter	1 x 100/10 Ethernet PCI Adapter		
I/O	PCI Bus		
Operating System	Microsoft Windows NT Workstation 4.0 with Service Pack 5		
Notes	Notes Client Release 5.02 for Windows NT Workstation 4.0		
NotesBench	NotesBench Version 5.02 - Windows/32, released November 2, 1999		

Parent Source Driver			
System	IBM IntelliStation M PRO		
Processor	1 x 500MHz Pentium III Processor		
Memory	256MB		
Disk Drive	1 x 9.1GB		
Network Interface Adapter	IBM 100/10 Ethernet PCI Adapter		
I/O	PCI Bus		
Operating System	Microsoft Windows NT Workstation 4.0 with Service Pack 5		
Notes	Notes Client Release 5.02 for Windows NT Workstation 4.0		
NotesBench	NotesBench Version 5.02 - Windows/32, released November 2, 1999		

Appendix C: Operating System Parameters

The default operating system parameters were used.

Appendix D: NOTES.INI Settings

NOTES.INI Files for the System under Test

[Notes]

Log_MailRouting=10 Mail_Number_Of_Mailboxes=1 SERVER_SHOW_PERFORMANCE=1 No_Forced_Activity_Logging=1 SetMailLogtoEventsOnly=1 NSF_Buffer_Pool_Size_MB=256 DEBUG_OUTFILE=/local/notesdata/sut.txt

Directory=/local/notesdata KitType=2 SetupDB=setupweb.nsf UserName= CompanyName= PhoneLog=2 Log=log.nsf, 1, 0, 7, 40000 Passthru_LogLevel=0 Console_LogLevel=2 DDETimeout=10 0000940400000000000000 NAMEDSTYLE0_FACE=Default Sans Serif 000049404000000000000 NAMEDSTYLE1_FACE=Default Sans Serif 000009404000000000000 NAMEDSTYLE2_FACE=Default Sans Serif DefaultMailTemplate=mail50.ntf Preferences=32 ServerTasks=Router,HTTP ;ServerTasks=Router,Replica,Update,Amgr,AdminP,CalConn,Sched,Event,Stats,HTTP,maps ServerTasksAt1=Catalog,Design ServerTasksAt2=UpdAll,Object Collect mailobj.nsf ServerTasksAt3=Object Info -Full ServerTasksAt5=Statlog TCPIP=TCP, 0, 15, 0 SPX=SPX, 0, 15, 0 Serial1=XPC,1,15,0, Serial2=XPC,2,15,0, Timezone=5 DST=0 \$\$HasLANPort=1 Ports=TCPIP DisabledPorts=SPX,Serial2,Serial1 LOG_REPLICATION=1 LOG SESSIONS=1 SETUP_PERCENTDONE=100 SETUP_STATUS=Updating network settings KeyFilename=/local/notesdata/server.id CertifierIDFile=/local/notesdata/cert.id MailServer=CN=sut/O=notesbench ServerKeyFileName=server.id Domain=notesbench Admin=CN=admin/O=notesbench TemplateSetup=59 Setup=60 ServerSetup=50 CleanSetup=1 TRANSLOG_AutoFixup=1 TRANSLOG_UseAll=0

TRANSLOG_Style=0 TRANSLOG_Performance=2 TRANSLOG_Status=0 MTEnabled=0 SCHEDULE_VERSION=3 WebAdminSetup=5

DominoConfigLevel=3

Appendix E: Network Configuration

In the system under test, all default network adapter settings were used.

Appendix F: Guidelines for Information Usage

This report is intended for IBM Business Partners, customers, and IBM marketing and technical support personnel. The report may be distributed in accordance with the requirements stated in the Edition notice.

Appendix G: Pricing

The table provides the IBM Estimated Reseller Price to end users for the U.S. only. Actual Reseller prices may vary, and prices may also vary by country. Prices are subject to change without notice. For additional information and current prices, contact your local IBM representative.

Item Description	Order Number	Qty	IBM Estimate d Reseller Unit Price	Extended IBM Estimated Reseller Price
IBM Netfinity 5000	8659-51Y	1	\$2,349	\$2,349
1 x 550MHz / 512KB L2 Cache Pentium III Processor				
1 x 128MB ECC DIMM				
Integrated 100/10Mbps Ethernet PCI Controller				
Netfinity ServeRAID-3L Ultra2 SCSI Adapter	01K7364	3	785	2,355
256MB SDRAM ECC DIMM	01K8043	4	849	3,396
Netfinity 9.1GB 10K Wide Ultra SCSI Hard Disk	36L9806	3	585	1,755
Netfinity EXP10 9.1GB 10K Wide Ultra SCSI Hard Disk	01K7959	10	465	4,650
Netfinity EXP15 Rack Storage Expansion Enclosure	35202RU	1	2,419	2,419
Netfinity Ethernet 100/10 PCI Adapter	34L1501	1	115	115
IBM G42 14" (13.2" Viewable) Color Monitor	654000N	1	209	209
Software				
Red Hat Linux 6.1		1	50	50
Lotus Domino Server Release 5.0 included on ServerGuide* with IBM Netfinity 5000 at no charge		1	0	0
Total System Price				\$17,298

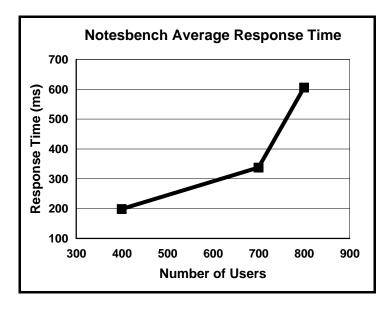
Appendix H: Optional (Vendor-Defined Information)

This report provides a sizing aid for a single mail-server installation in which the majority of users use a Notes Client while a small number of off-site or traveling employees access their mail via a Web browser. For this type of environment, we recommend that the server be optimized for the Notes Mail environment, as it was for the results documented in this report.

In December 1999, a similar report was published that showed the WebMail performance of an identical testbed and SUT hardware configuration running Domino for Windows NT. Also, this Red Hat Linux installation is an out-of-the-box configuration, without modification or tuning.

While the number of WebMail users sustained is the maximum given for this configuration, this configuration is not necessarily the one that would produce the lowest dollars-per-user metric.

The average response time of 0.626 seconds for the 800 WebMail users is well below the audit requirement of 5 seconds. The graph shows a predictable linear increase in the user response time as the system load increases to 700 users. Understanding the effect of increased system load on response time can be helpful in determining user capacity for a similarly configured system.



First Edition - January 2000

THE INFORMATION CONTAINED IN THIS DOCUMENT IS DISTRIBUTED ON AN AS IS BASIS WITHOUT ANY WARRANTY EITHER EXPRESSED OR IMPLIED. The use of this information or the implementation of any of these techniques is a customer's responsibility and depends on the customer's ability to evaluate and integrate them into the customer's operational environment. While each item has been reviewed by IBM for accuracy in a specific situation, there is no guarantee that the same or similar results will be obtained elsewhere. Customers attempting to adapt these techniques to their own environment do so at their own risk.

In this document, any references made to an IBM licensed program are not intended to state or imply that only IBM's licensed program may be used; any functionally equivalent program may be used.

This publication was produced in the United States. IBM may not offer the products, services, or features discussed in this document in other countries, and the information is subject to change without notice. Consult your local IBM representative for information on products and services available in your area.

© Copyright International Business Machines Corporation 2000. All rights reserved.

Permission is granted to reproduce this document in whole or in part, provided the copyright notice as printed above is set forth in full text at the beginning or end of each reproduced document or portion thereof.

U.S. Government Users - Documentation related to restricted rights: Use, duplication, or disclosure is subject to restrictions set forth in GSA ADP Schedule Contract with IBM Corp.

Trademarks

*IBM, Netfinity, IntelliStation and ServerGuide are registered trademarks of International Business Machines Corporation.

**Lotus and Domino are trademarks or registered trademarks of Lotus Development Corporation. Intel and Pentium are registered trademarks of Intel Corporation. Microsoft and Windows NT are trademarks or registered trademarks of Microsoft Corporation. Red Hat is a trademark or registered trademark of Red Hat, Inc., in the United States and other countries. Linux is a registered trademark of Linus Torvalds.

Other company, product, or service names, which may be denoted by two asterisks (**), may be trademarks or service marks of others.

Notes

¹ MHz only measures microprocessor internal clock speed, not application performance. Many factors affect application performance.

² When referring to hard disk capacity, GB equals one billion bytes. Total user-accessible capacity depends on operating environment.