
Transforming @ IBM The Journey to Smarter Computing

Leslie L. Gordon

Vice President Application and Infrastructure Services Management IBM



© 2011 IBM Corporation



IBM Transformation: The Journey to Smarter Computing

Foundation

Optimization

Innovation

Foundation

— IBM Transformation Strategy

Optimization

-Virtualization – Enterprise Computing Model (ECM)

Innovation

— Cloud Computing



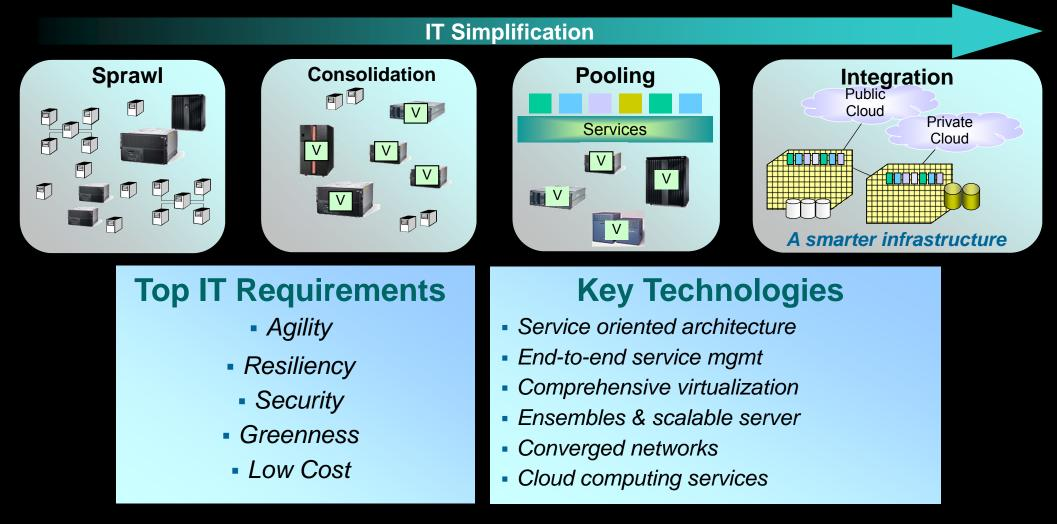
IBM's strategy

A decade ago we saw change coming and took decisive actions that have enabled IBM to turn today's disruption into opportunity.



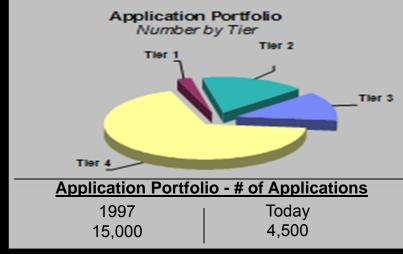


IT Infrastructure Evolution



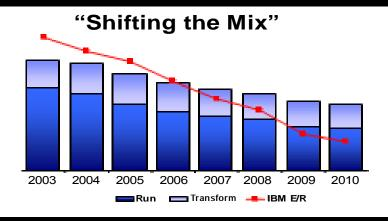


CIO Run Portfolio – Composition and Trends



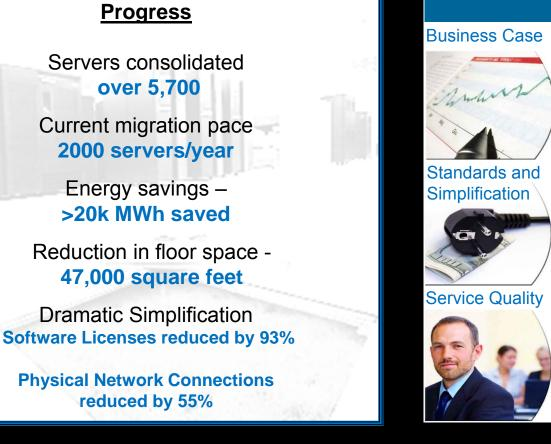
Continued cost take-down requires transformational change

Leveraging virtualization, standardization/automation and integrated service management





Project "Big Green" – Server Virtualization IBM's Enterprise Computing Model program is yielding significant benefits for the corporation



Benefits Realized

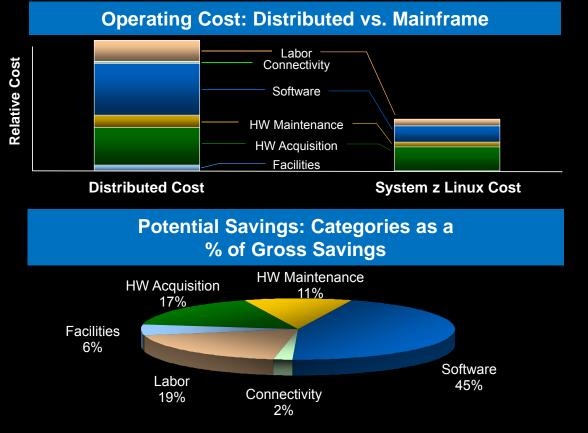
Energy savings

- Reduced IT costs
- Reduced capital req'ts
- HW/SW refresh
- Inventory hygiene
- Application mapping
- Faster provisioning
- Improved security
- Increased resiliency
- Simple, stable, available

© 2011 IBM Corporation



Client View of TCO Comparison for Similar Distributed Workload vs. System z Linux results in Potential 60-75% Gross Cost Savings / 5 years



Dramatic Simplification

Unit	Distributed	System z Linux	% Reduction
Software Licenses	26,700	1,800	93%
Ports	31,300	960	97%
Cables	19,500	700	96%
Physical Network Connections	15,700	7,000	55%



Managing the Migration – A "work in process" approach

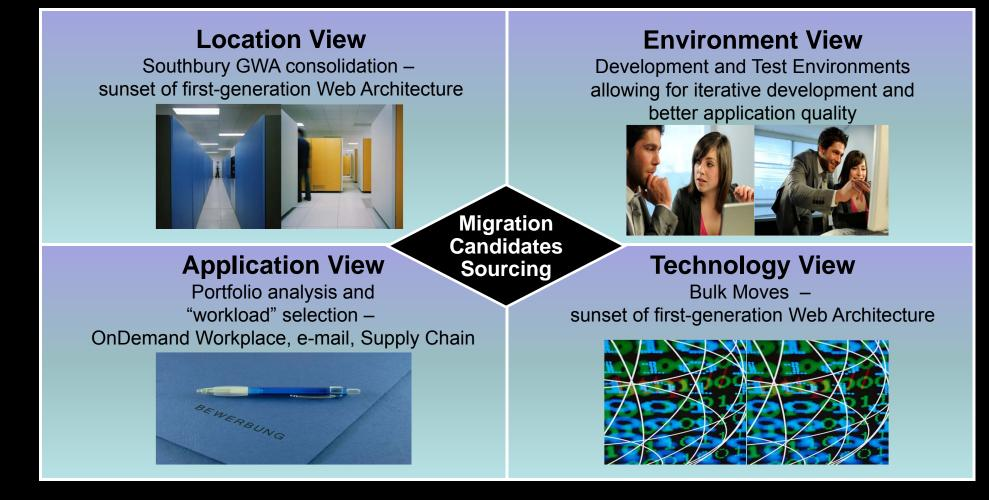
Management Approach and Reporting

	IBM ECM End to End Process						
Project Phase	Barver Lavenbary Vertfication	Server Apolicatio Qualificatio	en Higration Plarming	Server / Application Migration	Post Predu	ction Total Servers In Pipeline	
Ph 1: US							
Ph 2: US							
Ph 3: Americas							
Ph 4: Europe							
Ph 5: AP/Japan							
Total							
Pipeline							
Pipeline Managemen	nt Fin	ance	Comms	Proc	ess	Technica Solution	

- Process approach borrowed from factory line management
- Metrics for each sub-process
- Process fallout tracked by cause
- Daily status calls issue resolution
- Weekly management review cadence

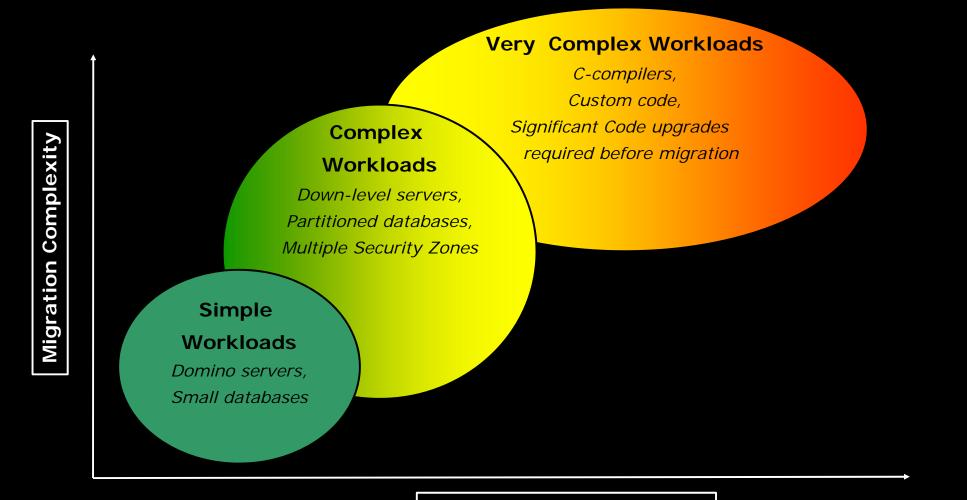


Enterprise view enables workload selection and migration success





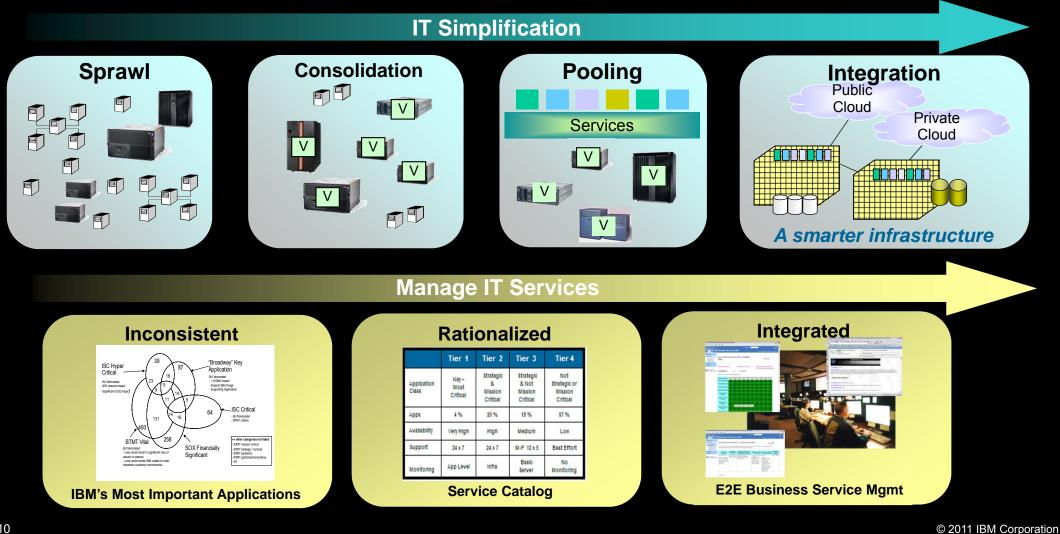
Workload Complexity influences Migration Cost



Migration Cost per Server



IT Infrastructure Evolution





IBM is applying Cloud across several key domains IBM's internal Cloud implementations move resources to more agile,


cost-effective platforms

Analytics	Collaboration	Develop/Test	Desktop	Storage	Prod Support
Blue Insight	LotusLive	Develop/Test Cloud	Workplace Cloud	Storage Cloud	Production Cloud
 Large, private analytics cloud powered by Cognos 	 Collaboration tools—web conferencing 	 Self-service computing capacity for development 	 Roles-based, virtual work environments 	 File storage cloud in place; block storage cloud in progress 	 Cloud-supported environment for production applications
 Expanded insight; cost savings 	 Standard platform supporting global, virtual workforce 	 Rapid provisioning' increased agility and flexibility; standard platform 	 Greater agility; increased security 	 Maximized utilization through automated provisioning and tiering 	 Standardized services by tier; lower labor costs for support; optimized



Foundation Optimization Innovation

- Enterprise view and sponsorship
- Strategic investment
- Clear goals with a dedicated team
- Inclusive leadership
- Continuity of leadership
- Leverage talent and capability to drive results



		l			
	_		_	-	
			t	•	
_		1	-	-	

Trademarks

The following are trademarks of the International Business Machines Corporation in the United States and/or other countries.

AIX*	IBM	System p System x	WebSphere*
DB2*	IBM Business Partner Logo*	System z	z10
Db2 Universal Database	IBM Logo*	System z9	z/OS*
Domino*	POWER5	System z10	zSeries*
GARS	Power Systems	Tivoli*	z/VM^*
HiperSockets	System I		

* Registered trademarks of IBM Corporation

The following are trademarks or registered trademarks of other companies.

Adobe, the Adobe logo, PostScript, and the PostScript logo are either registered trademarks of trademarks of Adobe Systems Incorporated in the United States, and/or other countries.

Cell Broadband Engine is a trademark of Sony Computer Entertainment, Inc. in the United States, other countries, or both and is used under license there from.

Java and all Java-based trademarks are trademarks of Sun Microsystems, Inc. in the United States, other countries, or both.

Microsoft, Windows, Windows NT, and the Windows logo are trademarks of Microsoft Corporation in the United States, other countries, or both.

Intel, Intel logo, Intel Inside, Intel Inside logo, Intel Centrino, Intel Centrino logo, Celeron, Intel Xeon, Intel SpeedStep, Itanium, and Pentium are trademarks or registered trademarks of Intel Corporation or its subsidiaries in the United States and other countries.

UNIX is a registered trademark of The Op en Group in the United States and other countries.

Linux is a registered trademark of Linus Torvalds in the United States, other countries, or both.

IT IL is a registered trademark, and a registered community trademark of the Office of Government Commerce, and is registered in the U.S. Patent and Trademark Office.

IT Infrastructure Library is a registered trademark of the Central Computer and Telecommunications Agency, which is now part of the Office of Government Commerce.

* All other products may be trademarks or registered trademarks of their respective companies.

Notes:

Performance is in Internal Throughput Rate (ITR) ratio based on measurements and projections using standard IBM benchmarks in a controlled environment. The actual throughput that any user will experience will vary depending upon considerations such as the amount of multiprogramming in the user's job stream, the I/O configuration, the storage configuration, and the workload processed. Therefore, no assurance can be given that an individual user will achieve throughput improvements equivalent to the performance ratios stated here.

All performance information was determined in a controlled environment. Actual results may vary. Performance information is provided "ASIS" and no warranties or guarantees are expressed or implied by IBM IBM hardware products are manufactured from new parts, or new and serviceable used parts. Regardless, our warranty terms apply.

All customer examples cited or described in this presentation are presented as illustrations of the manner in which some customers have used IBM products and the results they may have achieved. Actual environmental costs and performance characteristics will vary depending on individual customer configurations and conditions.

This publication was produced in the United States. IBM may not offer the products, services or features discussed in this document in other countries, and the information may be subject to change without notice. Consult your local IBM business contact for information on the product or services available in your area.

All statements regarding IBM's future direction and intent are subject to change or withdrawal without notice, and represent goals and objectives only.

Inform ation about non-IBM products is obtained from the manufacturers of those products or their published announcements. IBM has not tested those products and cannot confirm the performance, compatibility, or any other claims related to non-IBM products. Questions on the capabilities of non-IBM products should be addressed to the suppliers of those products.

Prices subject to change without notice. Contact your IBM representative or Business Partner for the most current pricing in your geography.