

Transformed by Technology

Transitioning a finance team to best support a business undergoing technology driven change




About Paymark

When you use your EFTPOS debit or credit card to pay for goods or services in shops or online, chances are Paymark has played a part in the transaction. We're essentially the middleman, speaking with your bank and the point of sale technology (e.g. EFTPOS machine) to move money from your bank account to the place you are purchasing from. From our beginnings in 1989, we've grown to become New Zealand's leading payments provider, processing over 75 per cent of all our nation's electronic transactions.





Payments is changing...





Win the Future



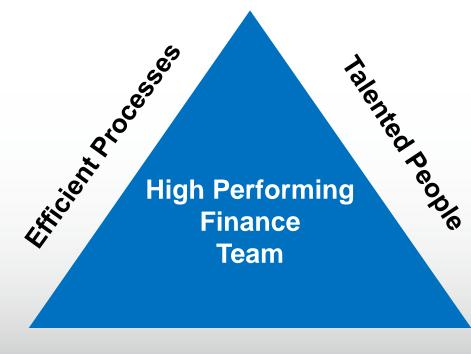
Speed Up the Business

"It is no longer big beats small, it is *fast* beats slow."

Warren Buffett



Finance Vision



Effective Systems



Finance Objectives

Efficiency Accuracy & Timeliness

Valued business partner Empowered team providing value – add services



Do it right


Do it the right way

Do the right role


Do it with the right team



Efficiency














Automate



Move Paymark



Valued Business Partner







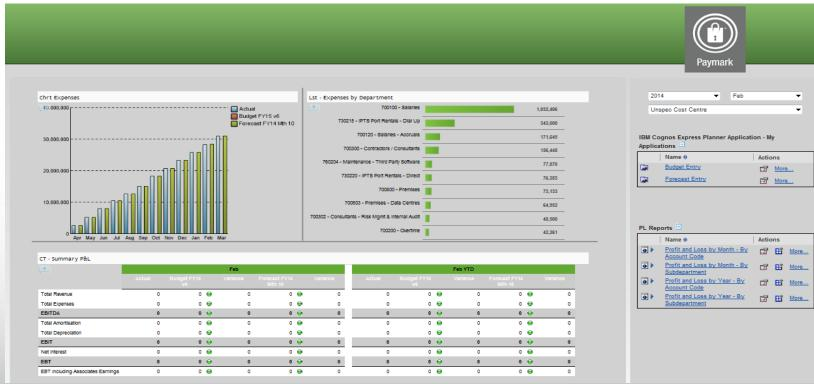
Build the Best **Team**







Cognos – Web Based Reporting





Cognos – Web Based Planning

Version Working Budget
Financial Year 2015
BudgetEntryMeasure Amount
Cost Centre 10 - Corporate Services

BUDGET ENTRY



Phasing driver

driver 0 - Manual Entry

1 - Even Phasing

2 - Quarterly Phasing (1st Month)

3 - Quarterly Phasing (last Month)

Account	April 2014	May 2014	June 2014	July 2014	August 2014	September 2014		November 2014	December 2014	January 2015	February 2015	March 2015	All months
	Working Budget	Working Budget	Working Budget	Working Budget	Working Budget	Working Budge	Working Budget	Working Budget	Working Budget				
100-610100-1200 - Depreciation - EDP Equipment	342	342	342	342	342	342	342	342	342	342	342	342	4,104
100-810100-1400 - Depreciation - EDP Equipment	0	0	0	0	0	0	0	0	0	0	0	0	0
100-810100-1800 - Depreciation - EDP Equipment	229	229	229	5,785	5,785	5,785	5,785	5,785	19,118	19,118	19,118	19,118	106,084
100-810100-1800 - Depreciation - EDP Equipment	1,908	1,908	1,908	6,769	6,769	6,769	6,769	6,769	6,769	6,769	6,769	6,769	66,645
100-610100-2600 - Depreciation - EDP Equipment	3,572	3,572	3,572	3,572	3,572	3,572	3,572	3,572	3,572	3,572	3,572	3,572	42,864
100-610100-2800 - Depreciation - EDP Equipment	48,356	48,356	62,728	62,728	183,880	183,880	183,880	183,880	183,880	183,880	183,880	183,880	1,693,208
100-610100-3000 - Depreciation - EDP Equipment	0	0	0	0	0	0	0	0	0	0	0	0	0
100-810100-9000 - Depreciation - EDP Equipment	88,599	91,146	93,692	96,238	98,784	101,331	119,155	121,701	124,247	126,794	129,340	131,886	1,322,913
100-610100-9020 - Depreciation - EDP Equipment	4,147	4,147	4,147	4,147	4,147	4,147	4,147	4,147	4,147	4,147	4,147	4,147	49,764
100-610100-9030 - Depreciation - EDP Equipment	0	0	0	0	0	0	0	0	0	0	0	0	0
100-610100-9040 - Depreciation - EDP Equipment	0	0	0	0	0	0	0	0	0	0	0	0	0
100-810100-9080 - Depreciation - EDP Equipment	3,964	3,964	3,964	3,964	3,964	3,964	3,964	3,964	3,964	3,964	3,964	3,964	47,568
100-610101-9000 - Depreciation - Furniture & Fitti	0	0	0	0	0	0	0	0	0	0	0	0	0
100-810101-9020 - Depreciation - Furniture & Fitti	4,202	4,202	4,202	4,202	4,202	4,202	4,202	4,202	4,202	4,202	4,202	4,202	50,424
100-610102-9000 - Depreciation - Office Equipment	16	16	16	14	16	16	16	16	16	16	16	16	190
100-610102-9020 - Depreciation - Office Equipment	0	0	0	0	0	0	0	0	0	0	0	0	0
100-610103-9020 - Depreciation - Leasehold Altera	16,597	16,597	16,597	16,597	16,597	16,597	16,597	16,597	16,597	16,597	16,597	16,597	199,164
100-610104-1900 - Depreciation - Software	0	0	0	0	0	0	0	0	0	0	0	0	0
100-610104-9000 - Depreciation - Software	43,707	43,707	43,707	43,707	43,707	43,707	43,707	43,707	43,707	43,707	43,707	43,707	524,484



Cognos – Product PL

Year:	2015	-
Month:	Jul	-
Version:	Actual	-
Rounding:	\$1 Rounding	-

Reprompt



Product Profit and Loss - Summary

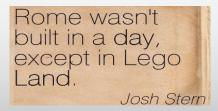
	All Products	POS	Terminal Provisioning	M Com	E Com	Data	ATM	Customised Solutions	Others	Customer Care	Switching	Product Innovation	PCMS
	All Products	1000	1200	1400	1600	1700	1800	1900	2400	2600	2800	3000	4000
otal POS Revenue	0	0	0	0	0	0	0	0	0	0	0	0	
otal Terminal Provisioning Revenue	0	0	0	0	0	0	0	0	0	0	0	0	
otal M-Commerce Revenue	0	0	0	0	0	0	0	0	0	0	0	0	
otal ATM Revenue	0	0	O	0	0	0	0	0	0	0	0	0	
tal E-Commerce Revenue	0	0	Ö	0	0	0	0	0	0	0	0	0	
tal Customised Solutions Revenue	0	0	Ö	0	0	0	0	0	0	0	0	0	
otal Data Revenue	0	0	0	0	0	0	0	0	0	0	0	0	
otal Helpdesk Revenue	0	0	0	0	0	0	0	0	0	0	0	0	
tal PCMS Revenue	0	0	0	0	0	0	0	0	0	0	0	0	
otal Misc Revenue	0	0	0	0	0	0	0	0	0	0	0	0	
otal Product Innovation Revenue	0	0	0	0	0	0	0	0	0	0	0	0	
ternal Switching services Revenue	0	0	0	0	0	0	0	0	0	0	0	0	
ternal Helpdesk Revenue	0	0	0	0	0	0	0	0	0	0	0	0	
tal Revenue	0	0	0	0	0	0	0	0	0	0	0	0	
tal Expenses (Excl Depn and Interest)	0	0	0	0	0	0	0	0	0	0	0	0	
ITDA	0	9	0	0	0	0	0	9	0	0	0	0	
tal Depreciation	0	0	0	0	0	0	0	0	0	0	0	0	
tal Amortisation	0	0	0	0	0	0	0	0	0	0	0	0	
т	0	0	0	0	0	0	0	0	0	0	0	0	
991 - Allocations - Switching Services	0	0	0	0	0	0	0	0	0	0	0	0	
997 - Allocations - Helpd desk	0	0	0	0	0	0	0	0	0	0	0	0	
1992 - Allocations - Staff Support	0	0	0	0	0	0	0	0	0	0	0	0	
tal Indirect Expenses	9	0	0	0	0	0	0	0	0	0	0	0	
Contribution (EBIT less Indirect expenses)	0	0	0	0	0	0	0	0	0	0	0	0	
990 - Allocations - Corporate Services	0	0	0	0	0	0	0	0	0	0	0	0	
993 - Allocations - Customer Management	0	0	0	0	0	0	0	0	0	0	0	0	
996 - Allocations - Project & Security	0	0	0	0	0	0	0	0	0	0	0	0	
995 - Allocations - Product Management	0	0	0	0	0	0	0	0	0	0	0	0	
994 - Allocations - Sales & Marketing	0	0	0	0	0	0	0	0	0	0	0	0	
10 - Allocations - Innovation	0	0	0	0	0	0	0	0	0	0	0	0	
al Allocations			0	0	0	0			0	0			



Learnings



Invest time upfront to ensure everyone is on the same bus



Manage expectations



Utilise expert external partners





Learning's



Engage the business early to ensure you understand their requirements



Don't work in isolation – involve the business in design and testing

You don't have to reinvent the wheel... just steal the hubcaps.

Michael P Naughton



