







- About Silver Chain
- Finance System Change
- I&E Reporting Project
- Development Methodology
- Key Benefits
- Questions









Introduction to Silver Chain



Silver Chain.avi

- Not-for-profit organisation
- Began over 100 years ago
- One of the largest providers of community, clinical and health care services in WA
- \$200m Turnover
- Over 2500 Staff and Volunteers
- Servicing 40,000 people of all ages each year.

About Silver Chain













About Silver Chain











EVERY MINUTE. EVERY HOUR. EVERY DAY. WE CARE.

Home care

Designed to meet individual needs and enable clients to live independently in their home, including:

- Aged care packages
- Allied health
- CareLink Personal Alarms



- Centre based day care
- Commonwealth Respite and Carelink
- Dementia care
- Domestic assistance
- Home maintenance
- Independence programs
- Personal care
- Respite
- Social support
- Transport

Nursing care and clinics

Our professional nursing staff provide advice and care for an extensive range of services including:

- Continence clinics
- Diabetes clinics
- Home oxygen
- Nursing
- Palliative care
- Primary health care
- Wound clinics





About Silver Chain











EVERY MINUTE. EVERY HOUR. EVERY DAY. WE CARE.

Home Hospital

Silver Chain Home Hospital caters for Perth metropolitan patients who have a range of short term clinical care requirements, offering the following services: Priority Response Assessment (PRA), Hospital@Home, Post Acute Care and Community Nursing.

All Silver Chain Home Hospital services also include the option of home support services or allied health as required.



Remote area health

Our nurses provide primary health care to the entire family in many remote locations around Western Australia where there is no resident doctor or hospital, and also provide support to emergency services.

Education and training

Silver Chain is a Registered Training Organisation, delivering nationally accredited courses, professional development and traineeships. We offer over 80 courses including Certificate III (Aged Care and Home and Community Care), clinical competencies, and information technology. Our comprehensive induction training and ongoing commitment to developing our staff enables our employees to provide quality care to our clients.

- Funded by multiple contracts and income streams:
 - Commonwealth & State Govt Grants & **Subsidies**
 - Fee for Service
 - Donations, Bequest & Fundraising
- 500 Reporting Levels
- 70 Report Users





 Change of finance system from Smartstream to Microsoft Dynamics AX

 Develop new Income & Expenditure Reports



PDF to Online Reporting









Silver Chain Nursing Association Summary Income and Expenditure Statement For the Period Ended 30 November 2009

This report l	nas	been 1	reviewed	ŀ	y:	Date:	//	
---------------	-----	--------	----------	---	----	-------	----	--

865.733.558 HACC Fees Layer 159 of 308

						24,70	01	
	Annual Budget	Actual Current Month 2010 09/10 Financial Year			2010 09/10 Financial Year November			
	2010 09/10 Financial Year							
		September	October	November	Year to Date Actual	Year to Date Budget	Variance	
0036 Total Donations and Fundraising	\$0	\$38	(\$64)	(\$166)	(\$15)	\$0	(\$15)	
0114 Total Fees	\$359,160	\$15,894	\$20,213	\$16,485	\$93,235	\$149,650	(\$56,415)	
Operating Income	\$359,160	\$15,932	\$20,148	\$16,320	\$93,220	\$149,650	(\$56,430)	
4050 Service Management Wages	\$151,538	\$7,245	\$8,780	\$5,645	\$38,372	\$63,286	(\$24,914)	
4144 Insurance - Workers Compensa	\$1,493	\$55	\$78	\$49	\$340	\$623	(\$283)	
4287 Training & Development - Adm	\$2,273	\$0	\$0	\$0	\$0	\$949	(\$949)	
4313 Superannuation	\$13,056	\$563	\$766	\$509	\$3,392	\$5,452	(\$2,060)	
4158 Total Motor Vehicle Running	\$8,800	\$742	\$742	\$708	\$3,675	\$3,675	\$0	
Total Service Management Expenses	\$177,160	\$8,605	\$10,365	\$6,912	\$45,779	\$73,986	(\$28,207)	
5427 Total Communication	\$84,000	\$4,032	\$4,134	\$4,133	\$20,689	\$35,000	(\$14,311)	
5860 Total Publications and Forms	\$8,000	\$0	\$0	\$0	\$247	\$3,333	(\$3,086)	
5870 Total Insurance, Audit and Bank	\$48,000	\$3,932	\$4,206	\$4,830	\$17,488	\$20,000	(\$2,512)	
5890 Total Doubtfull Debts and Write	\$42,000	\$194	\$1,443	\$695	\$9,267	\$17,500	(\$8,233)	
Total Other Operating Expenses	\$182,000	\$8,158	\$9,783	\$9,658	\$47,691	\$75,833	(\$28,142)	
								

- Generate financial reports from AX
- Online Access
- User friendly
- Drill down to transactions
- Security



New Online I&E Reporting

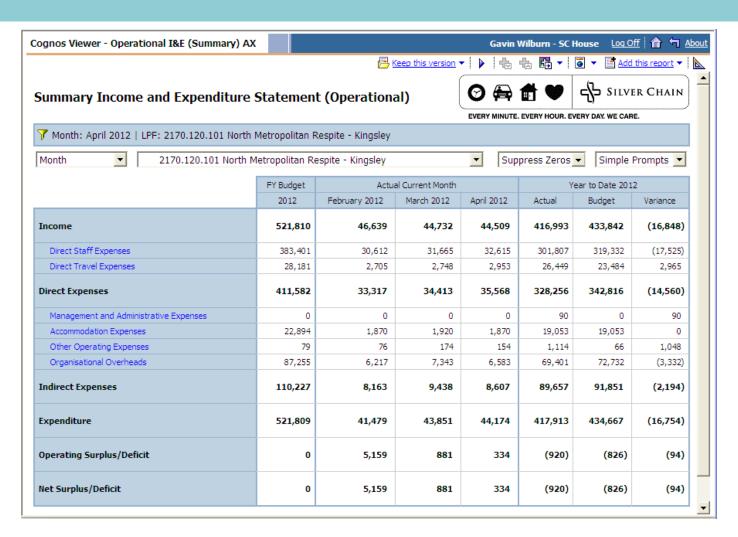








EVERY MINUTE. EVERY HOUR. EVERY DAY. WE CARE.



Online Summary I&E.mp4







EVERY MINUTE. EVERY HOUR. EVERY DAY. WE CARE.

Review of AX source data

- Investigation
- Document target tables and fields
- Talk to experts
- Confirm results
- Sign off



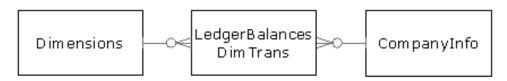








EVERY MINUTE. EVERY HOUR. EVERY DAY. WE CARE.



The LedgerBalancesDimTrans ta	ble contains the	posted I	edger amount per	account, dimension combination and date.
_				
Field Name	Report U sage	Cube	Data Type	Description/Comments
DEBITMST	Amount	Y	[numeric](28,12)	Total of normal debit transactions for the period
DEBITOPRMST			[numeric](28,12)	Total of operations debit transactions for the period
DEBITTAXMST			[numeric](28,12)	Total of tax debit transactions for the period
DIMENSION	Location	Y	[nvarchar](10)	Lookup description in DIMENSIONS table
DIMENSION2_	Product	Y	[nvarchar](10)	Lookup description in DIMENSIONS table
DIMENSION3	Funding	Y	[nvarchar](10)	Lookup description in DIMENSIONS table
ACCOUNTNUM	Account	Y	[nvarchar](20)	Lookup description in LED GER TABLE
CREDITMST	Amount	Y	[numeric](28,12)	Total of normal credit transactions for the period
CREDITOPRMST			[numeric](28,12)	Total of operations credit transactions for the period
CREDITTAXMST			[numeric](28,12)	Total of tax credit transactions for the period
PERIODCODE		Y	[int]	Use to separate opening balances
TRANSDATE	Date	Y	[datetime]	Date of the transaction
CREDITMSTSECOND			[numeric](28,12)	
DEBITMSTSECOND			[numeric](28,12)	
DEBITOPRMSTSECOND			[numeric](28,12)	
CREDITOPRMSTSECOND			[numeric](28,12)	
DEBITTAXMSTSECOND			[numeric](28,12)	
CREDITTAXMSTSECOND			[numeric](28,12)	
ΥΤΩ			[numeric](28,12)	
SYSTEMGENERATEDULTIMO			[int]	
DATAAREAID	Company	Y	[nvarchar](4)	Lookup description in COMPANYINFO table
RECVERSION			[int]	
RECID			[bigint]	
DIMENSION4_	Activity	Y	[nvarchar](10)	Lookup description in DIMENSIONS table

This table appears to contain the normal monthly activity for the ledger

It also contains opening balances for the year for balance sheet accounts

There are separate fields for Adjustments (normal, operations, tax)











EVERY MINUTE. EVERY HOUR. EVERY DAY. WE CARE.

Develop reporting hierarchy



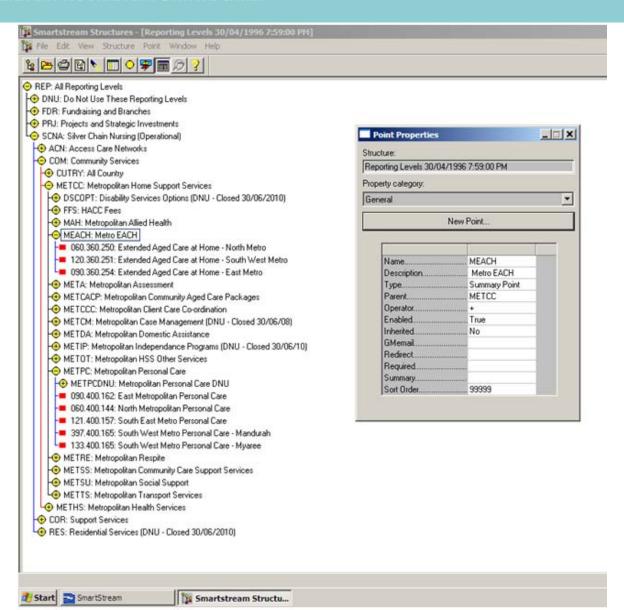
Reporting Structure - Old

















- Develop reporting hierarchy
 - Excel based
 - Simple format
 - Easy maintenance
 - Macro to export to CSV
 - Keep backups for roll back



Reporting Structure - New









4	А	A B		D	Е	F	
1	L1 Code ▼	L1 Desc ▼	L2 Code ▼	L2 Desc	Location oddo	Location Desc Info Only	
2	MET	Metropolitan			2000	Metro	
3	MET	Metropolitan	NTH	North Metropolitan	2100	North	
4	MET	Metropolitan	NTH	North Metropolitan	2145	Claremont	
5	MET	Metropolitan	NTH	North Metropolitan	2151	Stirling	
6	MET	Metropolitan	NTH	North Metropolitan	2160	North	
7	MET	Metropolitan	NTH	North Metropolitan	2167	Wanneroo	
8	MET	Metropolitan	NTH	North Metropolitan	2170	Kingsley	
9	MET	Metropolitan	EST	East Metropolitan	2200	East	
10	MET	Metropolitan	EST	East Metropolitan	2205	Guildford	
11	MET	Metropolitan	EST	East Metropolitan	2210	Mt Lawley	
12	MET	Metropolitan	EST	East Metropolitan	2217	Highgate	
13	MET	Metropolitan	STHE	South East Metropolitan	2300	South East	
14	MET	Metropolitan	STHE	South East Metropolitan	2340	Maddington	
15	MET	Metropolitan	STHE	South East Metropolitan	2366	Kelmscott	
16	MET	Metropolitan	STHE	South East Metropolitan	2384	Bentley	
17	MET	Metropolitan	STHW	South West Metropolitan	2400	South West	
18	MET	Metropolitan	STHW	South West Metropolitan	2410	Jandakot	
19	MET	Metropolitan	STHW	South West Metropolitan	2419	Murdoch	
20	MET	Metropolitan	STHW	South West Metropolitan	2430	Fremantle	
21	MET	Metropolitan	STHW	South West Metropolitan	2433	Myaree	
22	MET	Metropolitan	STHW	South West Metropolitan	2450	Rockingham	
23	MET	Metropolitan	STHW	South West Metropolitan	2461	Hilton	
24	MET	Metropolitan	STHW	South West Metropolitan	2497	Mandurah/Peel	
25	COU	Country			3000	Country	
26	COU	Country	GF	Goldfields	3100	Goldfields	
27	COU	Country	GF	Goldfields	3110	Eucla	
28	COU	Country	GF	Goldfields	3128	Kalgoorlie	
29	COU	Country	GS	Great Southern	3200	Great Southern	
30	COU	Country	GS	Great Southern	3210	Esperance	
31	COU	Country	GS	Great Southern	3283	Albany	
32	COU	Country	MW	Midwest	3300	Midwest	

System Requirements





- Ease of Use
 - Reporting Level Security
 - Manager only sees the areas relating to them
 - Optional Prompts
 - No questions when the report opens



- Drill Through on Reporting Level, Account and Amount
- Conditional Drill Through
 - Hyperlinks only appear where more detail is available
 - Test for hierarchy to conditionally display drill through
- Open in new windows when it makes sense

System Requirements









- Performance
 - Speed of operation
- Sign Control
 - Visual Presentation of Income and Expenditure values (+/-)

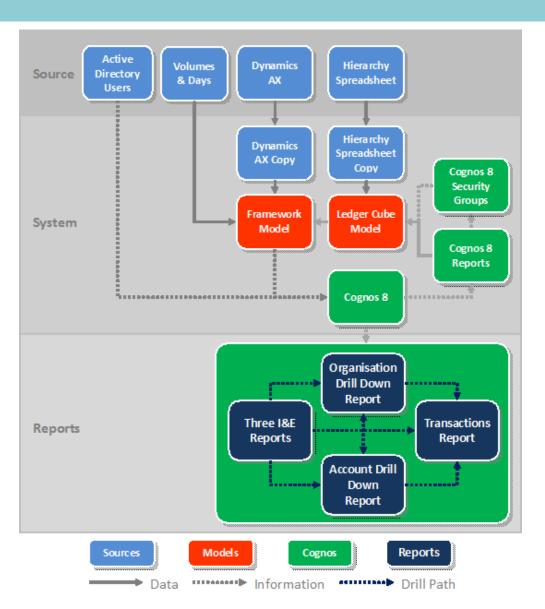












- No longer need to generate and email PDF reports
- No longer need to maintain report recipient database. Report access manage via system security

- Managers able to access more information than before:
 - Current & Prior Months
 - View data in different formats
 - Summary I&E, Detail I&E
 - HTML, PDF, Excel, XML & CSV
 - View data at different levels in the reporting hierarchy (i.e. High level roll ups as well as individual reporting levels)
 - Drill down to transaction level





- Managers provided with information relevant to their needs
- Assists managers to understand income and expenditure movements
- Reduced account queries
- Information remains in a standardised format

Questions











Thank You









