

Tririga:


The Integrated Workplace Management System Explained

Rick van Driel

Facilities Management Solution Executive IBM - Asia Pacific

Matthew Adair

Director Business Development Whitesmiths





IBM Smarter Building Overview

- Industry Leader in Provision of Solutions, including;
 - Maximo for Facility Management (Leader in Gartner Magic Quadrant (EAM))
 - Tririga IWMS (Leader in Gartner Magic Quadrant (IWMS))
 - IIBM (New Solution Offering, released June 2011)
- FM Customer Base WW
 - 1,000+ FM Customers
 - Cross Industry
 - FMMUG 500+ Members
- IBM Property
 - 10million square metres of Real Estate
 - Energy Initiatives \$370m cost reduction
 - 5.1b Kilowatt hours total reduction
 - 3.4m Tons Carbon Reduction (20years)







The need for progress is clear

2

Real estate is the second largest expense on the income statement for most companies.

2025

By 2025, buildings worldwide will become the top energy consumers.

3

In most organizations the real estate portfolio is on the balance sheet as the third most valuable or expensive single asset.

42 percent

Worldwide, buildings consume 42% of all electricity – up to 50% of which is wasted.

30 percent

Facilities investments and operating costs can be more than 30% of corporate annual spending.

1

Buildings are the number 1 contributor to global CO2 emissions.





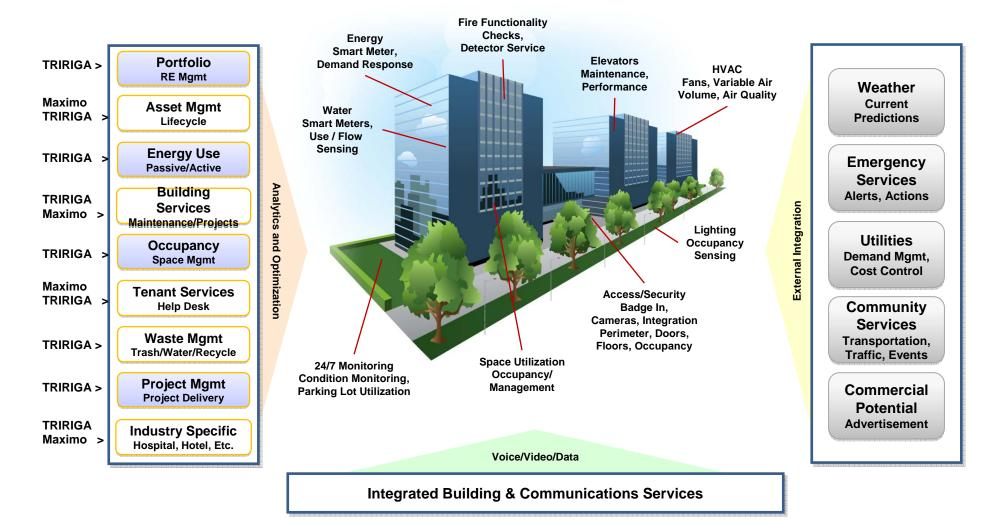
TRIRIGA and Maximo combine facility, real estate and enterprise asset management

IBM combines leadership solutions in two markets - Enterprise Asset Management and Integrated Workplace Management Systems (IWMS) - to create comprehensive Smarter Building solutions.



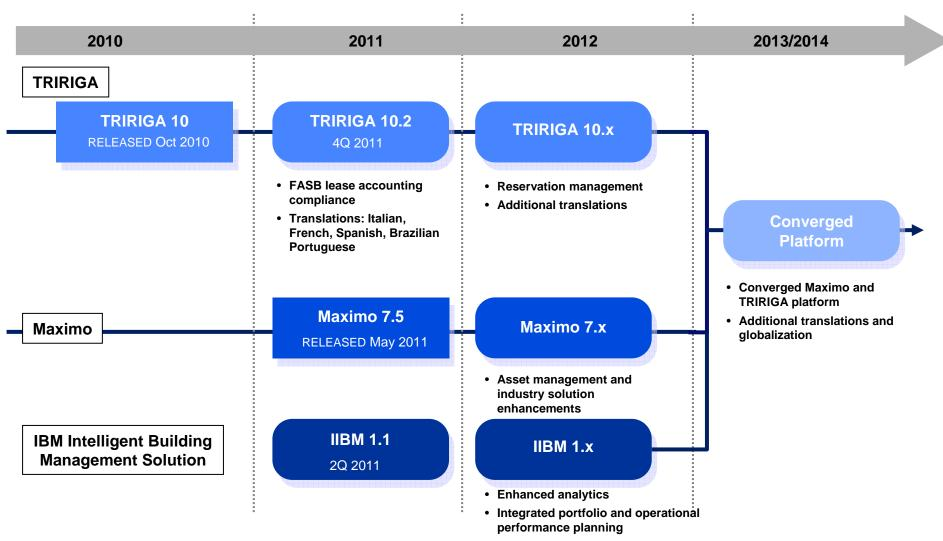


TRIRIGA extends IBM Maximo success in IBM Smarter Planet initiatives with key functionality for Intelligent Buildings solutions





Product roadmap for facilities, real estate, energy and environmental sustainability solutions



The information on the new product is intended to outline our general product direction and it should not be relied on in making a purchasing decision. The information on the new product is for informational purposes only and may not be incorporated into any contract. The information on the new product is not a commitment, promise, or legal obligation to deliver any material, code or functionality. The development, release, and timing of any features or functionality described for our products remains at our sole discretion. © 2011 IBM Corporation



TRIRIGA provides an enterprise software solution to help global organizations reduce operational costs of facilities, increase return on real estate assets and mitigate environmental regulatory risks.









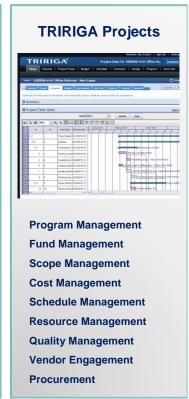






TRIRIGA Workplace Enterprise-Class Applications











TRIRIGA Core Components

Geographies
Locations
Organizations
Vendors

People
Specifications
Assets
Contracts

Receiving
Invoicing
Requests
Tasks

Customer Self Service

News Graphics

WPM Metrics
GIS Mapping

Reporting

Document Management GANTT Schedules



TRIRIGA links operational workplace functions





Space Utilization Metrics to RE

- Space Allocations



Lease Responsibilities to SLA (Call Center)



Integrated Workplace Management

Cascade down objectives Analyze plan performance Evaluate against goals



CAD Drawings available to construction Projects, consistent methodology



One System, One Truth





Acquired Assets & Warranty passed to Operations

Work Tasks
Tied to Projects







TRIRIGA Workplace Solution

One Technology Platform, One Common User Experience

Role/Process-based Navigation

Simple-to-Use Interface Adapts to User Needs

Reminders **Quick Links**


My Bookmarks



Performance Management and Reporting

Pre-built Metrics Crystal Reports Time-trends
CAD Reports

My Reports



Award-winning Applications

Real Estate Projects Facility
Operations

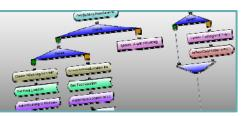
Sustainability



Single Technology Platform

Enterprise-class Database Document Repository

Web-based Configuration Upgrade Management



Interoperability

TRIRIGA Business Connect | TRIRIGA Off-line

TRIRIGA Data Connect ESRI GIS Server

AutoCAD MicroStation

RS Means

Maximo





Customers validate TRIRIGA's value proposition



One of the largest and most admired companies in the world improves financial performance with TRIRIGA.

Goals: Implement TRIRIGA to centralize global real estate and services operations for a portfolio of more than 340 million square feet at a corporate level.

Results: Improved operational processes and performance management resulted in reported real estate cost savings of \$925 million within first four years.



The world's leading manufacturer of mobile devices improves facility utilization with TRIRIGA.

Goals: Implement TRIRIGA to transform an ad-hoc workplace organization to a centralized performance-driven workplace organization.

Results: Increased space utilization reduced a global real estate portfolio of 17 million square feet by more than 17% and annual occupancy costs by €500M.



One of North America's leading providers of renewable energy improves operational performance with TRIRIGA.

Goals: Implement TRIRIGA to replace eleven disparate systems into a single "One Hydro" view of more than 189,000 locations and more than 266,000 agreements.

Results: Standardized processes across province reduced project cycle time and service delivery costs to improve operational performance.



TRIRIGA leads commercial market









































































Partial TRIRIGA customer list



TRIRIGA Real Estate improves lease cash flow and reduces occupancy costs

TRIRIGA Real Estate - Business Value


Operational Performance





- Improve RE transaction cycle time
- Streamline lease accounting and FAS 13 compliance
- Reduce vacancy rates

Financial Performance





- Generate higher returns from real estate transactions
- Reduce real estate occupancy costs
- Increase revenue





- Select sustainable sites
- Eliminate inefficient high cost buildings
- Achieve LEED



How TRIRIGA delivers business value in real estate







Portfolio Managers

- Manage Real Estate
 Transactions
- Execute Real Estate Strategies



Customer

Generates Space Requests



Lease Abstractors

- Create Lease Abstracts
- Track Lease Documents



Lease Administration

- Monitor Critical Dates
- Track CPI Adjustments
- Track Third Party/Sublease Contracts
- Manage Co-Tenancy
 Clauses
- Manage Sales Reporting requirements

Lease Accounting

- Process Real Estate Payments
- Perform OPEX/CAM Audits
- Comply with FASB Rules
- Integrate to GSA Rent Bills



TRIRIGA Operations automates your service delivery and maximizes your asset investments

TRIRIGA Operations - Business Value


Operational Performance





- Improve response time
- Reduce facility down-time
- Improve facility condition index

Financial Performance





- Reduce cost of operations
- Reduce service costs
- Reduce maintenance costs





- Reduce energy costs of facility operations
- Reduce emissions of facility operations
- Achieve LEED and Energy Star ratings



How TRIRIGA delivers business value in operations





Customer

Generates Request



Corporate Security

Manage Security
Access



Service Team

- Allocates Work to Resources
- Tracks Vendor Contracts
- Estimates Work
- Tracking Technician Work
- Mobilize Workforce

Building Operations

- Track Assets
- Manages Preventive Maintenance
- Performs Facility
 Assessments
- Performs Capital Planning

Procurement/Inventory

- Manage Inventory
- Manage Procurement



TRIRIGA Facilities improves space planning and increases facility utilization

TRIRIGA Facilities - Business Value


Operational Performance





- Identify under-utilized facilities
- Reduce churn rate
- Streamline move planning and execution

Financial Performance





- Reduce occupancy costs
- Increase utilization rate
- Reduce move costs





- Reduce vacant space
- Streamline strategic space planning analysis
- Achieve LEED Rating



How TRIRIGA delivers business value in facilities







Customer

- **Space/Move Requests**
- Personnel On/Off **Boarding**



Space Management

- **Manage Space Utilization**
- **Track Department Allocations**
- **Track Personnel Occupancy**
- Manage CAD/BIM Floor **Plans**
- **Manage Moves**
- **Track Assets**
- Report Execute Order 13327



Portfolio Planning

- **Align Business Demand (forecasting)**
- **Execute Portfolio** Strategies (planning)

Conference Services









TRIRIGA TREES reduces energy costs and helps you achieve carbon reduction goals

TRIRIGA TREES - Business Value


Operational Performance





- Measure energy consumption
- Certify facilities for sustainability
- Improve green condition index

Financial Performance





- Reduce energy costs of facility operations
- Optimize capital spending
- Sell carbon credits





- Reduce emissions of facility operations
- Compare facilities to EPA's Portfolio Manager
- Achieve LEED, Energy Star Ratings



How TRIRIGA delivers business value in Environmental Sustainability



Measure Track Utilities & Services Report Carbon Footprint Manage LEED Projects Benchmark Energy Star



Manage & Reduce	
0	Manage Programs and Funds
0	Track Environmental Projects
0	Job Estimating
0	Perform Capital Planning



Customer Generates Requests & Surveys



TRIRIGA Projects generates higher returns from your capital programs and projects

TRIRIGA Projects - Business Value


Operational Performance





- Improve project cycle time
- Eliminate budget over-runs
- Remove resource bottlenecks
- Analyze project risks to improve planning decisions

Financial Performance





- Reduce project costs
- Accelerate store delivery
- Eliminate costly change orders





- Identify funding priorities
- Implement sustainable building design and construction
- Achieve LEED-Rating



How TRIRIGA delivers business value in projects







Customer

Generate Project Requests



Vendor Sourcing

- Process RFP & Bids
- Track Vendor
 Contracts/Invoices
- Manage Procurement



Program/Project Finances

- Track Programs and Funds
- Management Project Budgets
- Monitor Project Cash Flow
- Performs Facility
 Assessments
- Performs Capital Planning



Project Management

- Track Project Schedules
- Manage Project Resources
- Report Job Site Incidents
- Track Project Documents



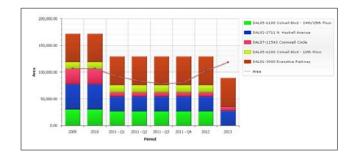
Analytics & Reports



TRIRIGA Reports

- Pie, Bar Charts, Lists
- Simple, easy to create
- My Favorite Reports





TRIRIGA Ad Hoc Queries

- Pie, Bar Charts, Lists
- Simple, easy to create
- My Favorite Reports

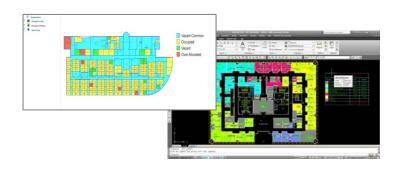





TRIRIGA Graphical Reports

- CAD based AutoCAD/ MicroStation
- Web based SVG / DWF
- User defined queries











Trademarks and disclaimers

© Copyright IBM Australia Limited 2011 ABN 79 000 024 733 © Copyright IBM Corporation 2011 All Rights Reserved. TRADEMARKS: IBM, the IBM logos, ibm.com, Smarter Planet and the planet icon are trademarks of IBM Corp registered in many jurisdictions worldwide. Other company, product and services marks may be trademarks or services marks of others. A current list of IBM trademarks is available on the Web at "Copyright and trademark information" at www.ibm.com/legal/copytrade.shtml

The customer examples described are presented as illustrations of how those customers have used IBM products and the results they may have achieved. Actual environmental costs and performance characteristics may vary by customer.

Information concerning non-IBM products was obtained from a supplier of these products, published announcement material, or other publicly available sources and does not constitute an endorsement of such products by IBM. Sources for non-IBM list pricesand performance numbers are taken from publicly available information, including vendor announcements and vendor worldwide homepages. IBM has not tested these products and cannot confirm the accuracy of performance, capability, or any other claims related to non-IBM products. Questions on the capability of non-IBM products should be addressed to the supplier of those products.

All statements regarding IBM future direction and intent are subject to change or withdrawal without notice, and represent goals and objectives only.

Some information addresses anticipated future capabilities. Such information is not intended as a definitive statement of a commitment to specific levels of performance, function or delivery schedules with respect to any future products. Such commitments are only made in IBM product announcements. The information is presented here to communicate IBM's current investment and development activities as a good faith effort to help with our customers' future planning.

Performance is based on measurements and projections using standard IBM benchmarks in a controlled environment. The actual throughput or performance that any user will experience will vary depending upon considerations such as the amount of multiprogramming in the user's job stream, the I/O configuration, the storage configuration, and the workload processed. Therefore, no assurance can be given that an individual user will achieve throughput or performance improvements equivalent to the ratios stated here.

Prices are suggested U.S. list prices and are subject to change without notice. Starting price may not include a hard drive, operating system or other features. Contact your IBM representative or Business Partner for the most current pricing in your geography.

Photographs shown may be engineering prototypes. Changes may be incorporated in production models.