



Business Process Modeling Notation 2.0 and Tools Interoperability

James Knowles

WW Leader EA CoP, Rational jamie.knowles@uk.ibm.com

Rational. software

EAM15



Agenda

- BPMN 2.0 Review
- Enterprise Architecture and Business Process Management
- Tools Interoperability
- Governance
- Model Management
- Evolving and Exchanging Models
- Summary
- Conclusion
- Q&A















Objectives

Appreciate

- ▶ What BPMN2.0 has to offer in respect of model interchange
- The business concepts not handled by BPMN 2.0
- ▶ Enterprise Architecture, BPM, and Tools Interoperability considerations
- ▶ That tools interoperability is about more that just a technical integration

Note

- Current thinking within Rational, may not be universally accepted
- Not a promise of integrations
- Not necessarily a roadmap







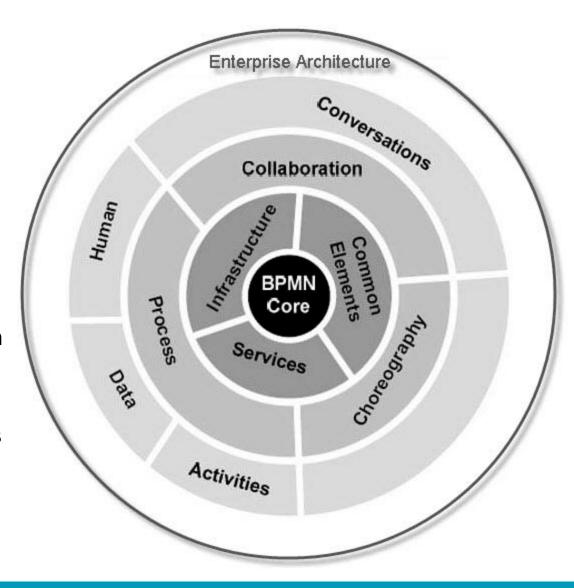






BPMN2.0

- Primary goal of BPMN is to provide a notation that is readily understandable by
 - Business users
 - Technical developers
 - Process monitors and managers
- Visual representation of business processes and execution processes
- Provide an interchange format between different tools.
- BPMN2.0 defines the semantics and notation for the following diagram types
 - Process
 - Collaboration
 - Choreography













The BPMN 2.0 specification extends the scope and capabilities of the BPMN 1.1 in several areas:

- Formalizes the execution semantics for all BPMN elements
- Defines an extensibility mechanism for both process model extensions and graphical extensions
- Refines event composition and correlation
- Extends the definition of human interactions
- Defines a choreography model





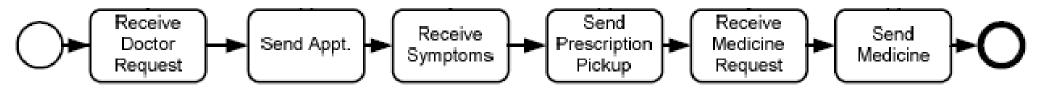






Visual Notation - Process Orchestration

Show a thread of activities







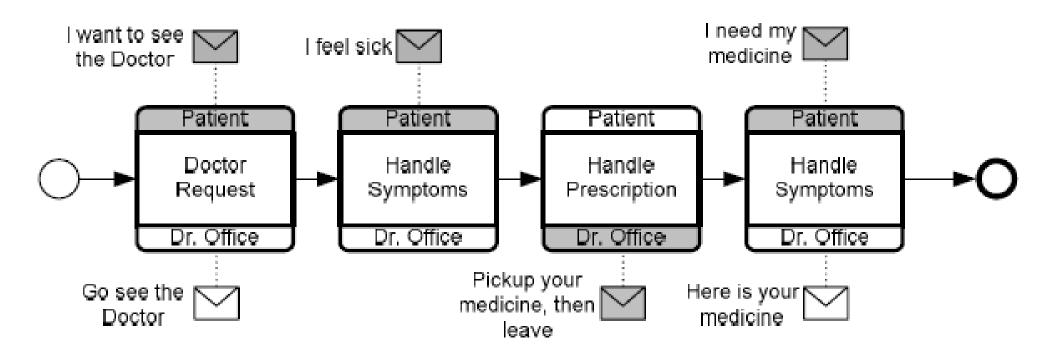






Visual Notation - Choreography

Show the sequence of interactions between participants







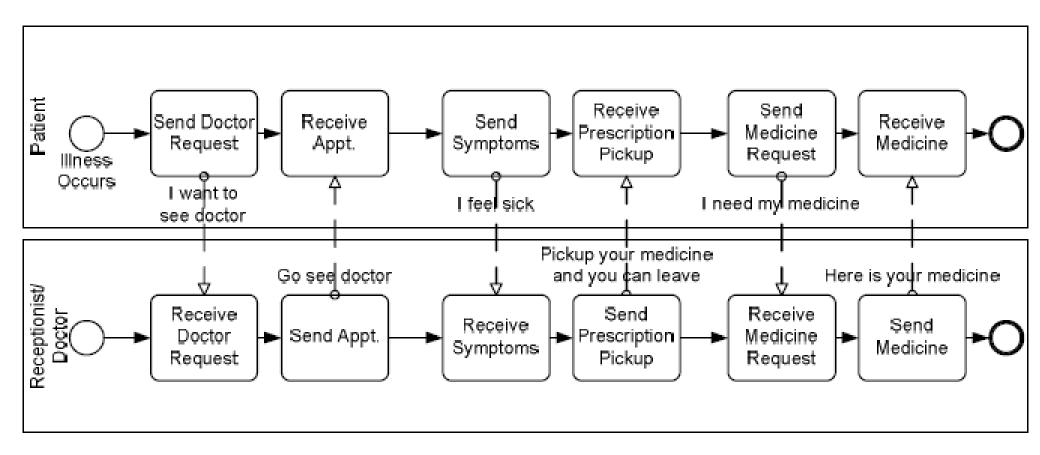






Visual Notation - Collaboration

Conversations shown as a combined view of Process Orchestration and Choreography.







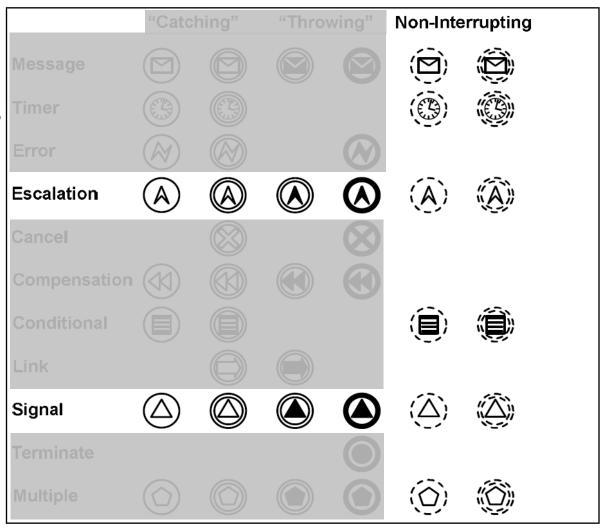






Event composition and correlation

- New Event types
- New Event functions

















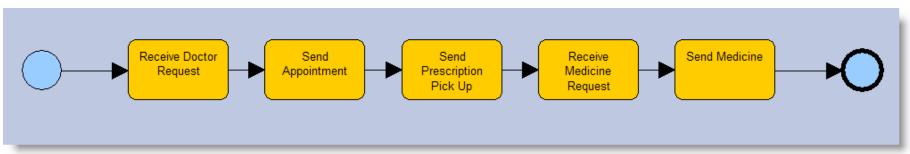
BPMN Interchange

 Provide an interchange format between different tools that supports exchange of BPMN models and diagram layout between different tools.

WebSphere Business Modeler



System Architect













BPMN execution

- Use BPMN XML schema to map to WS-BPEL with extensions as necessary
- Use other XML schema to import, e.g. System
 Architect to WebSphere Business Modeler using
 plugins; see IBM alphaWorks
 http://www.alphaworks.ibm.com/tech/sabp4wbm for
 more information.













BPMN Scope - reminder

- Visual notation and model for business processes
- Interchange format to exchange BPMN definitions and models
- Process Execution















Unhandled Business Concepts

- Constraints and guides
 - Organizational models and resources
 - Functional description and breakdowns
 - Data and information models
 - Business Motivation
 - Strategy
 - Goals and Objectives
 - Performance Indicators/Measurements
 - Business rules models
- Operational simulation
- Monitoring and deployment of business processes
- Deployment on non web service-based XML execution languages.













Handling Unhandled Business Concepts

- Use extensions and link them into elements from the set of core BPMN elements
 - Organizational models and resources
 - Business rules models
 - Data and information models
 - Performance Indicators/Measurements















Handling Unhandled Business Concepts

- Constraints and guides incompatible with set of core BPMN Elements
 - Requirements
 - Operational
 - Performance
 - Functional description and breakdowns
 - Business Motivation
 - Strategy
 - Goals and Objectives...

Conclusion

- Need more than just process models for development and implementation of business systems
- Enterprise Architecture
- Tools Interoperability and Governance









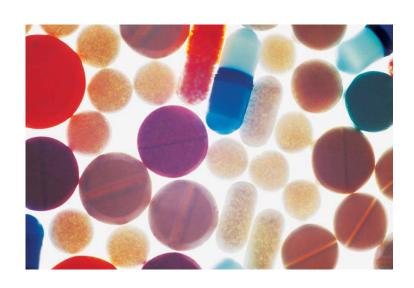






Enterprise Architecture and Business Process Management

- Business Process Modeling is a subset of Business Process Management (BPM)
- Enterprise Architecture (EA) and BPM are synergistic techniques used to drive improvement
 - ▶ EA primary focus on enterprise planning aspects of potential improvements
 - BPM primary focusing on solution delivery of operational improvement
 - ▶ EA and BPM together drive improvement in an integrated fashion across the planning and delivery cycles.
 - Enterprise Architecture = continuous planning of improvement
 - Business Process Management = continuous execution of improvement across business, IT and technology)

















Enterprise Architecture, BPM, and Tools Interoperability

- Must support two styles of Architect behaviour
 - Architects Those who take a holistic, system wide approach, wanting to define, explore, adjust and analyse "the system" from all points of view
 - "I need something of everything"
 - Designers focus specialised architecture skills on a specific aspect or part
 - "I need everything of something"
 - Have a detailed, specialised focus on some aspect of the system,
 - requirements,
 - functional structure,
 - operational deployment etc.
- Must <u>support two sorts of content</u>, for BOTH styles of behaviour
 - Patterns, principles and building blocks that guide/constrain models
 - Models, describing the requirements on, and design of a target system





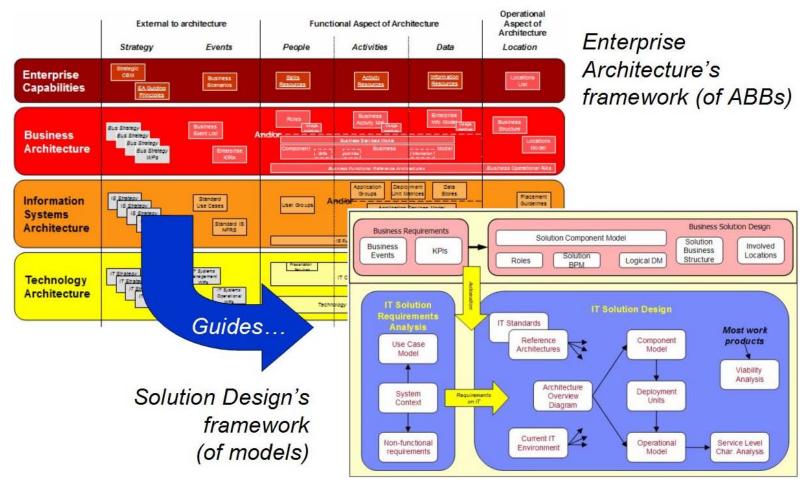








In other words, there is one set of Architecture Work Products (aka views of a system from various viewpoints)...

















One set of Architecture Work Products used in a variety of ways and with differing foci across the Architect community

	System Models	Architectural Patterns	Sets of ABBs (aka ABB Catalogues)	Principles & Guidelines, Estimating data Usage metrics
Holistic Architectural Thinking ("something of everything")	To produce the control of the contro		Street to criticion Finance Confidence Finan	And there is the short for Transper Talkened A statement of the Transper The statement of the Transper The statement of the Transper The statement of the Transper A statement of the Transper The statement of th
Specialised Architectural Thinking ("everything of something")	Address of word should with the should be shou		Tenner to criticion Find part of the criticion Find part	Material Autorities of the Stronger Speciment of the Principle Speciment of the Principle Speciment of the Principle Autorities of the Principle Speciment of the Principle Speciment Spec
Design, Construction & Configuration, Test, Deployment, etc	Views and viewpoints associated with detailing architecture BBs and their construction/configuration etc Eg: Compenent – methods and attributes Node – disk layouts, IP addresses Location – furniture arrangements	Detailed patterns	Permitted Package customisations h/w configurations	















We can describe these in different ways, depending on what things are...

	System System Models	Models Architectural Patterns	Guidance on Building Sets of ABBs (aka ABB Catalogues)	Blocks & their usage Principles & Guidelines, Estimating data Usage metrics
Holistic Architectural Thinking ("something of everything")Architects	Search Made Deep Control (1997)		Execute a minimum Facility Report of an interior Annual of Annual	Merce A contrained of the Shrington Districted A supposed of the Shrington The district The district The district A districted of the Shrington A districted of the Shrington Merchanton The district A districted of the Shrington A districted of the Shrington The district The district The district A districted of the Shrington The district The dis
Specialised Architectural Thinking ("everything of something")	Address of the second s		Tenner to continues Free board against of to continue Against of the	And the second of the Principle Spinner A distinct of the Principle Spinner A distinct of the Principle Spinner Spinner Spinner And the second of the Principle Spinner And the second of the Principle Spinner Spinner Spinner And the second of the Principle Spinner Sp
Specialists Design, Construction & Configuration, Test, Deployment, etc	Views and viewpoints associated with detailing architecture BBs and their construction/configuration etc Eg: Compenent – methods and attributes Node – disk layouts, IP addresses Location – furniture arrangements	Detailed patterns	Permitted Package customisations h/w configurations	









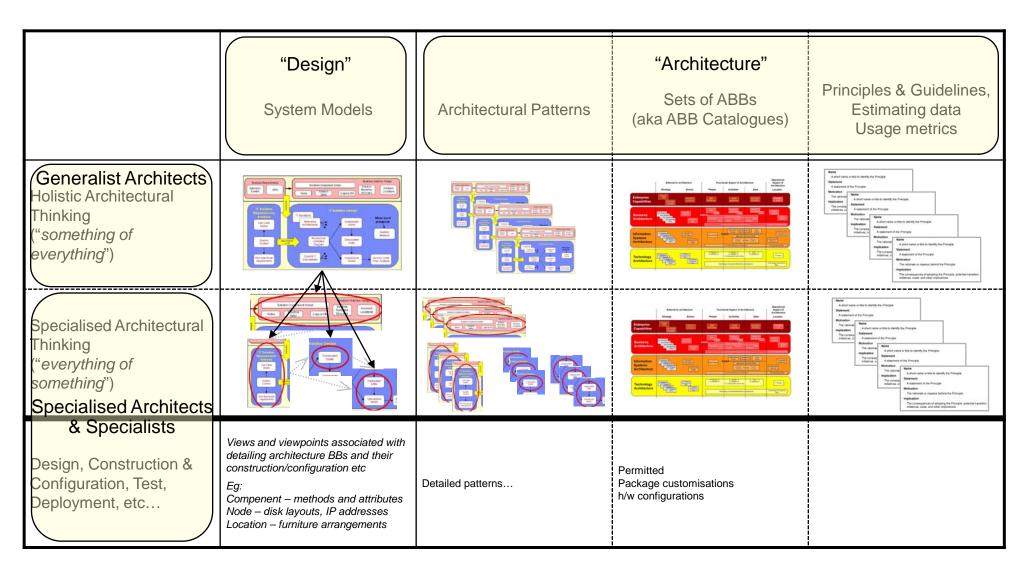








... and the way in which they are used (or work)









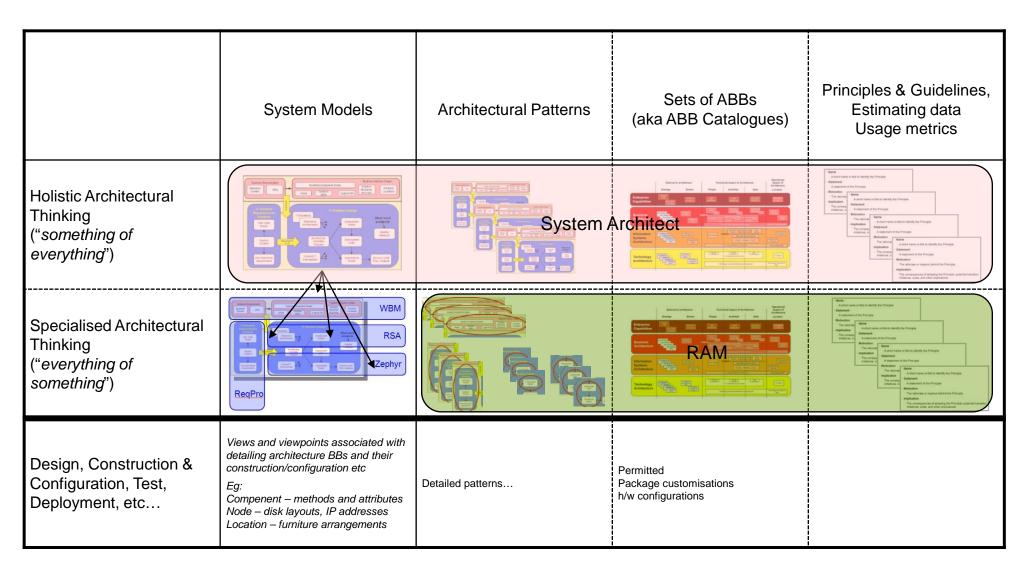








Map our tools to this landscape in a way which reflects the working style of Architects











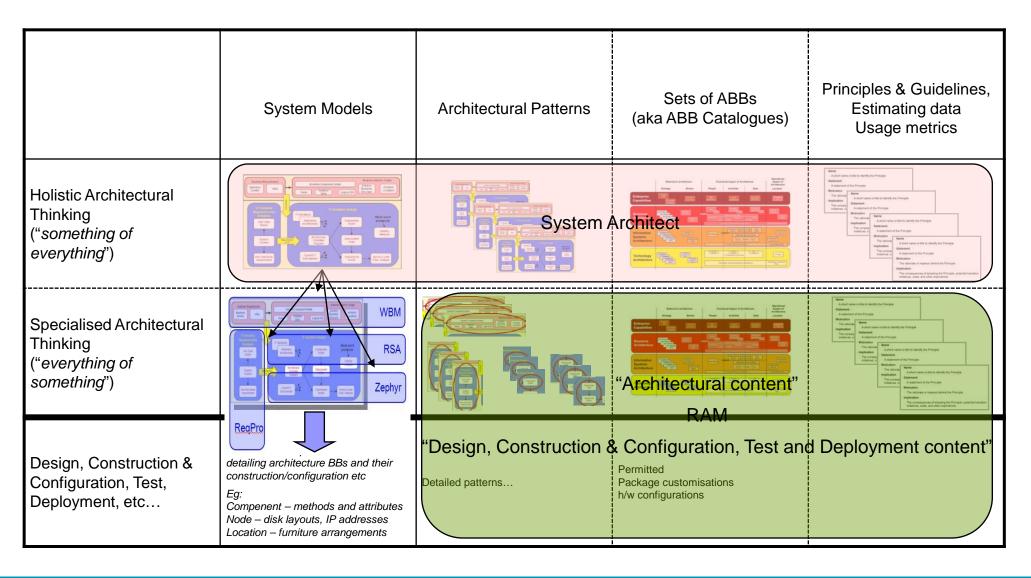








..., well as recognising the need to connect "downstream"













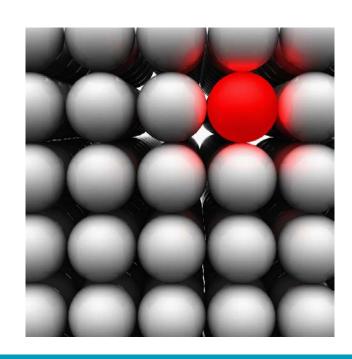






Tools Interoperability

- Tool interoperability NOT necessarily a sharing of artifacts for the purpose of asset reusability
- Need not involve a technical integration
 - Definitions as text
 - IBM Rational Asset Manager
 - Spreadsheets for cross reference
 - URLs
- Technical integration helps
 - Scalable
 - Manages complexity
 - Automation reduces administration burden
 - Reduces opportunities for introduction of errors
 - Separates lines of interest
 - I want to publish
 - I want to see where assets are being used















Tools Interoperability

- Is more than just a technical integration
 - Governance that sets out what are the patterns of collaboration for evolving and exchanging models; who has ownership, who uses what, why, and when.
 - Requires Model and Asset management; where and how to store models













Tools Interoperability Characteristics

- Define business constraints
 - Maybe process orientated or non process orientated
- Model Exchange
 - Bidirectional Collaboration/communication relationships
 - Publish
 - Seeding
 - Feedback
 - Harvesting
 - Change of ownership an asset is owned by one and only one of the tools at a time
- Visibility and tracing
 - > ability to make uni/bi directional reference to content across tools
 - ability to see content across tools
 - Search across integration
- Model and Asset Storage













Model Management

- Model use
 - ▶ Define what model, for which audience, and reasons why
 - Frameworks for use with dimensions that organize and categorize models
- Model sharing and collaboration
 - Collaboration styles
 - Exchange Patterns
 - Model consistency management across abstraction levels and domains
- Asset Management
 - Sharing and managing of models as assets













Model Management

- A successful model management solution requires:
 - Consistency in how the various tools support the various model artifacts
 - Use of standards, e.g. BPMN2.0
 - Use of frameworks
 - Consistency in how those tools support team modeling, asset management and model consistency management
 - Well-documented best practices
 - Consistent lifecycles across domains and levels













Patterns for Evolving and Exchanging Models

- There are 3 basic patterns for evolving and exchanging models
 - Synchronous Sharing
 - Used for direct collaboration
 - Constraint & Feedback
 - Used for the "touch points" between essentially different but correlated sets of models Seed, Harvest, Propagate
 - Used for controlled branching of changes on one set of models
- Governance and change management
 - Governing use of and changes to models
 - Handling of model change request lifecycles (including the constraint & feedback cycle)













Governance and Change Management

Command and Control

"Do what I say, and I will ensure that you do"

Guide and Govern

"Use the architecture, and we'll discuss those areas where it does not make sense"

Publish and Trust

"I know you will do your best - go do it"

Unstructured

Free-for-all Unrepeatable process No metrics No documentation Relies on 'heroes'

Striking the Right Balance

Optimal Target based on Requirements



Governance

- Balanced
- Repeatable process
- Measurable
- Documented and used Continuously improved

Too Structured

No room for creativity
Bureaucratic and slow
Too many metrics
Policy & procedure excess
Often ignored / undermined





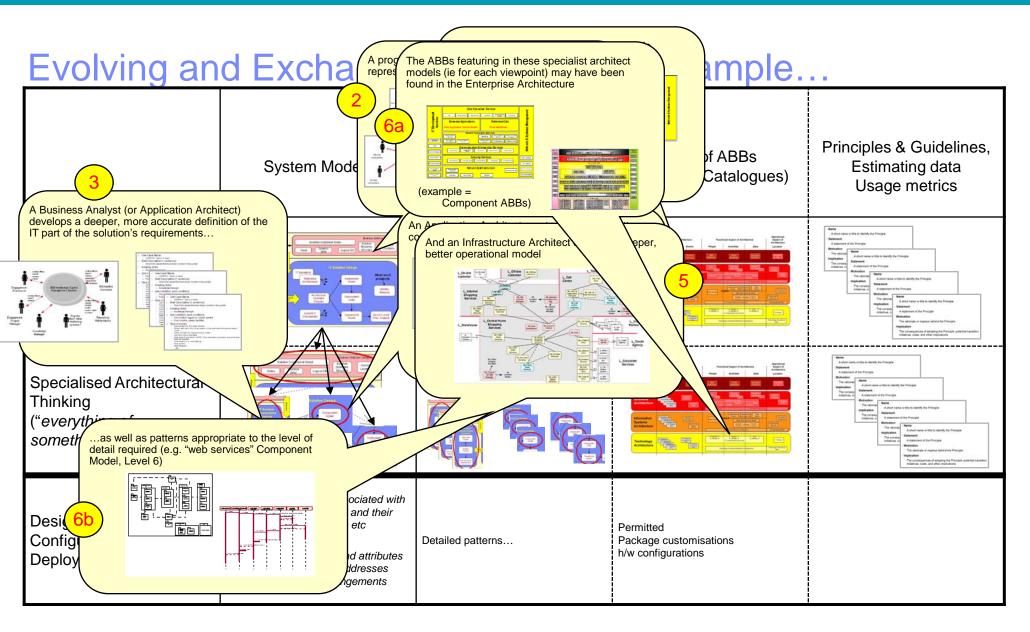
















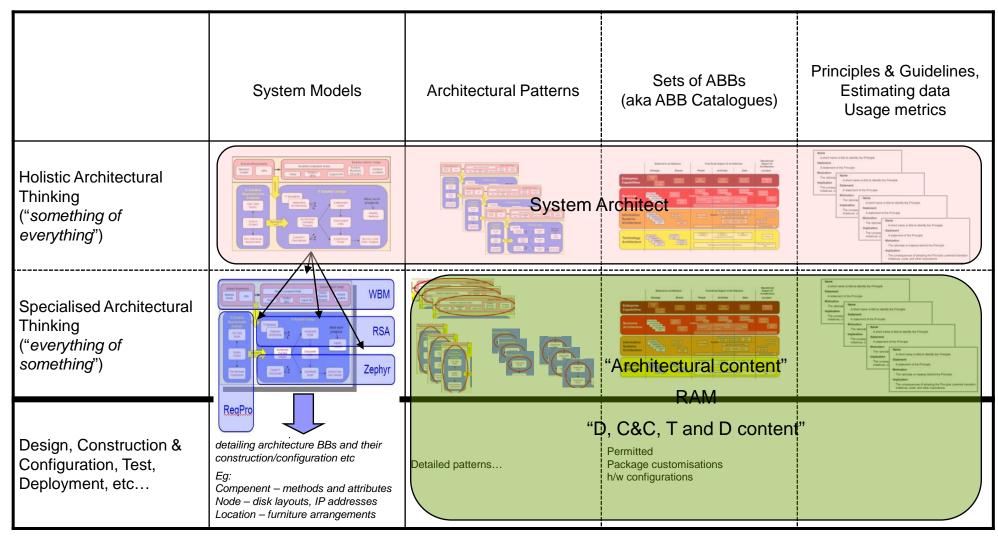








To do this, our tools have to...









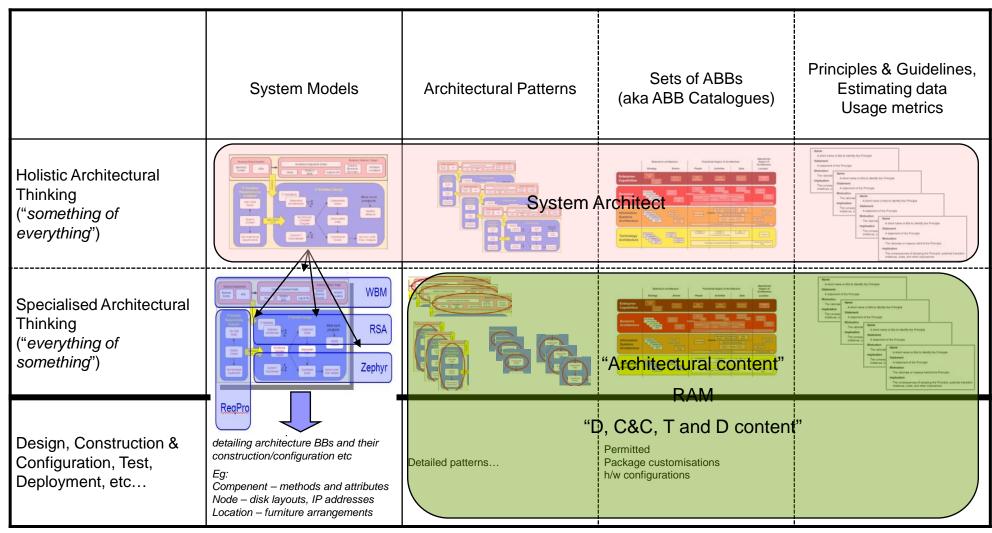








Work together but integration is not mandatory







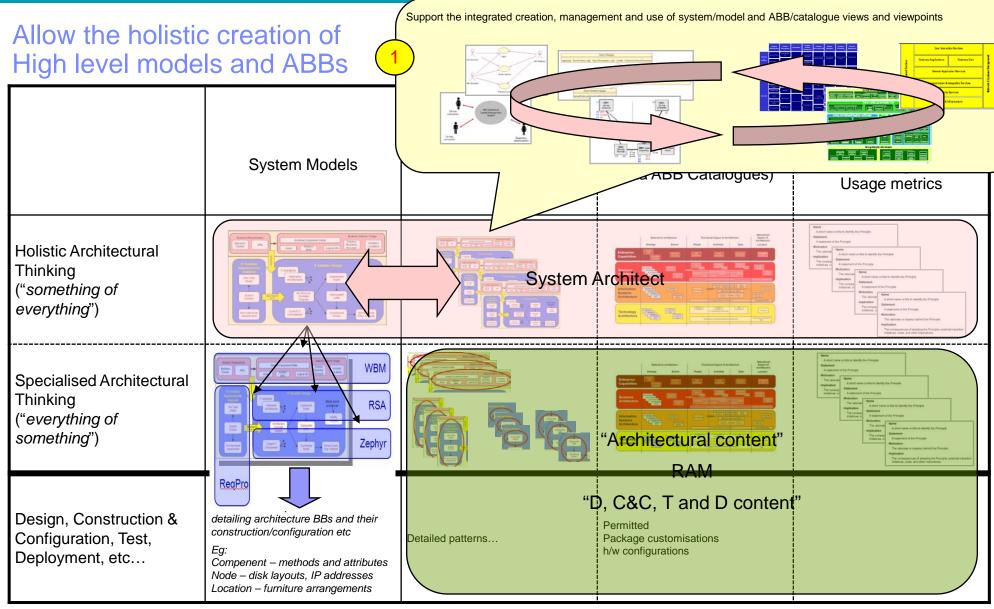
















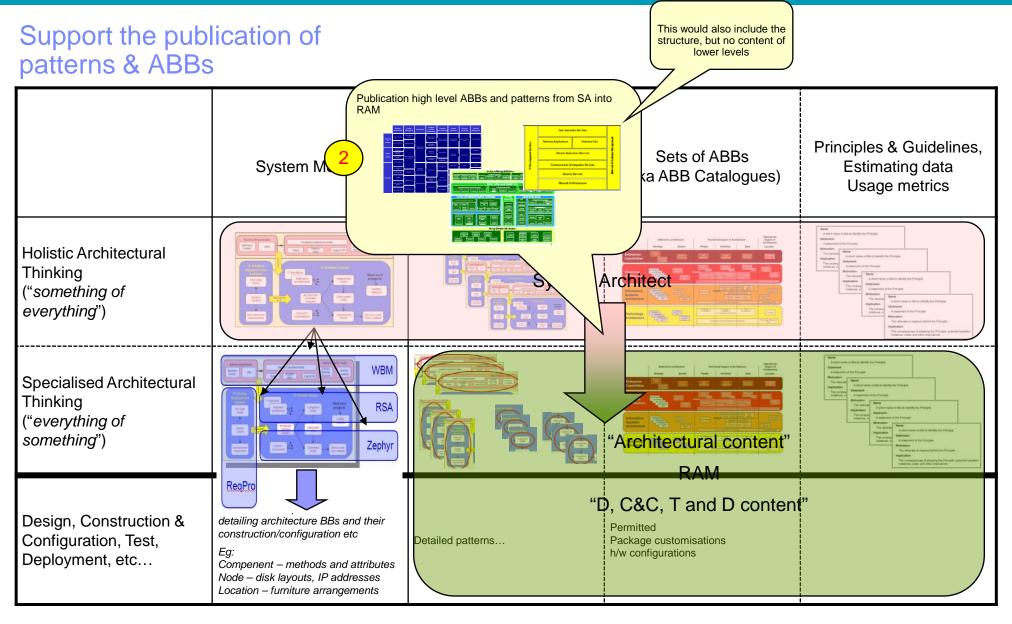
















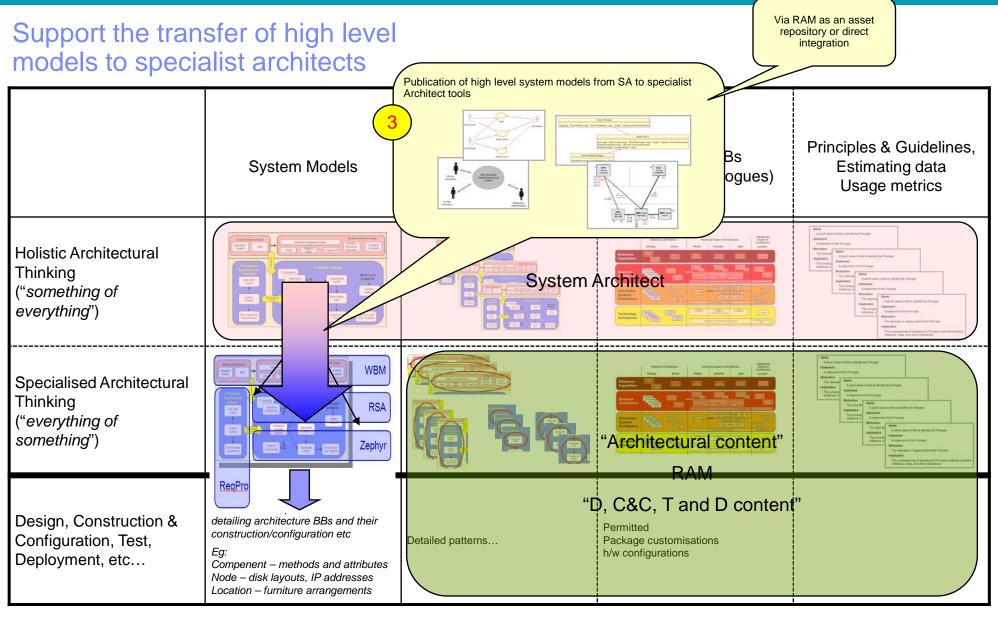
















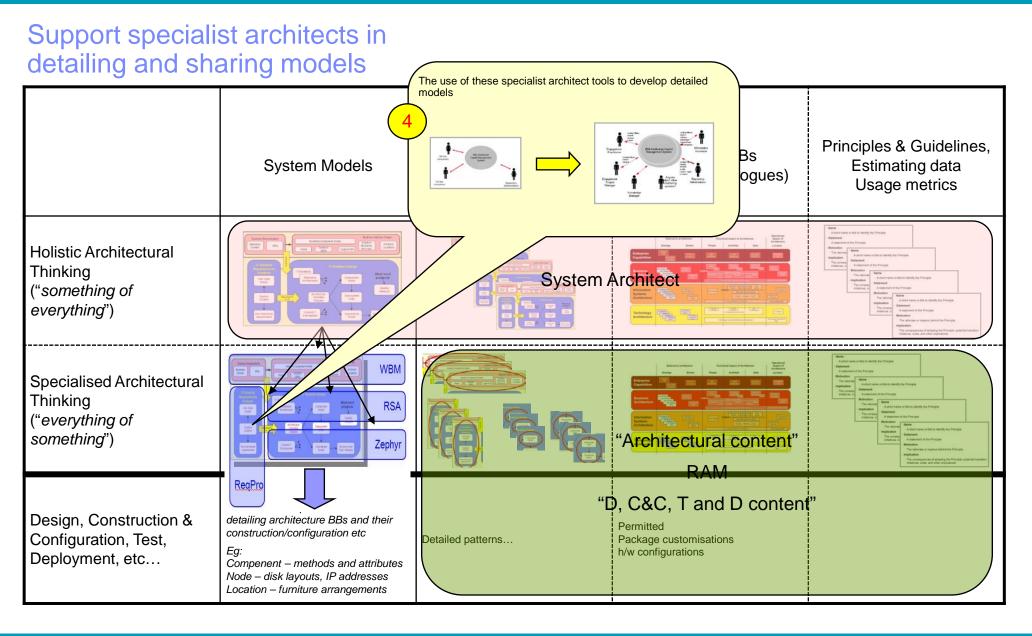
















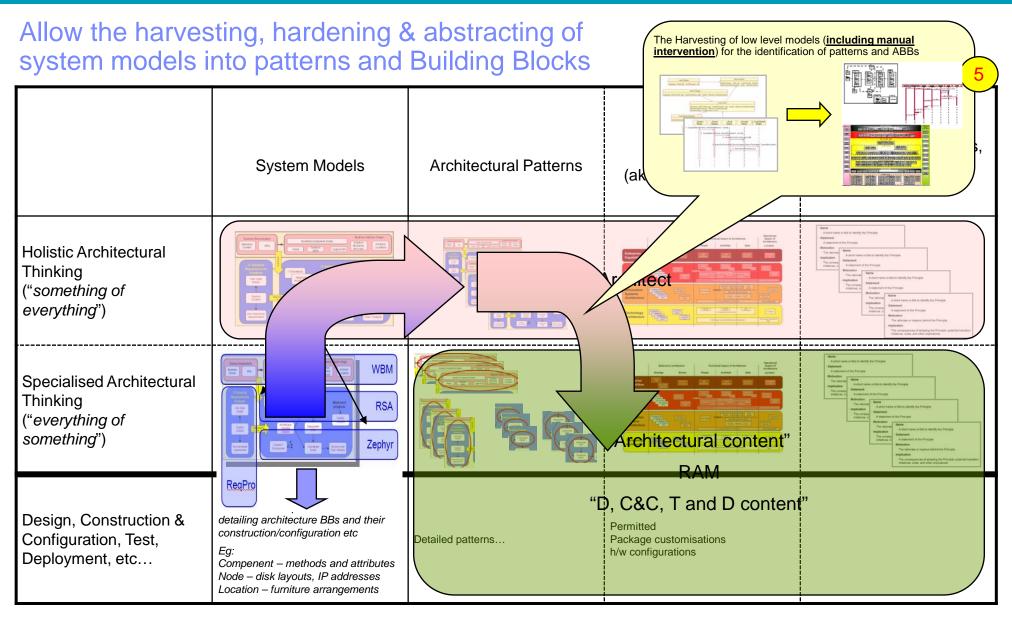
















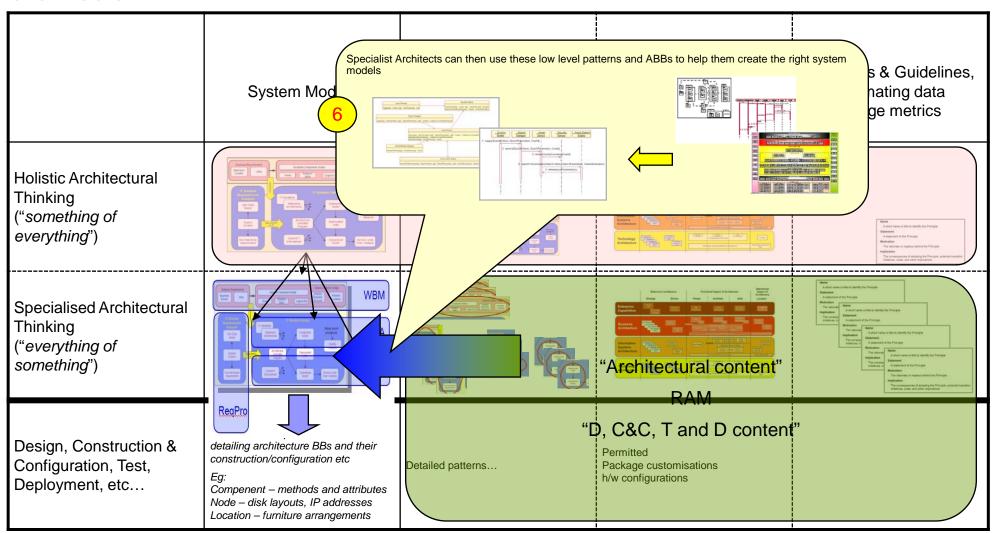








Allow the interrogation, and direct exploitation of low level assets by specialist architects







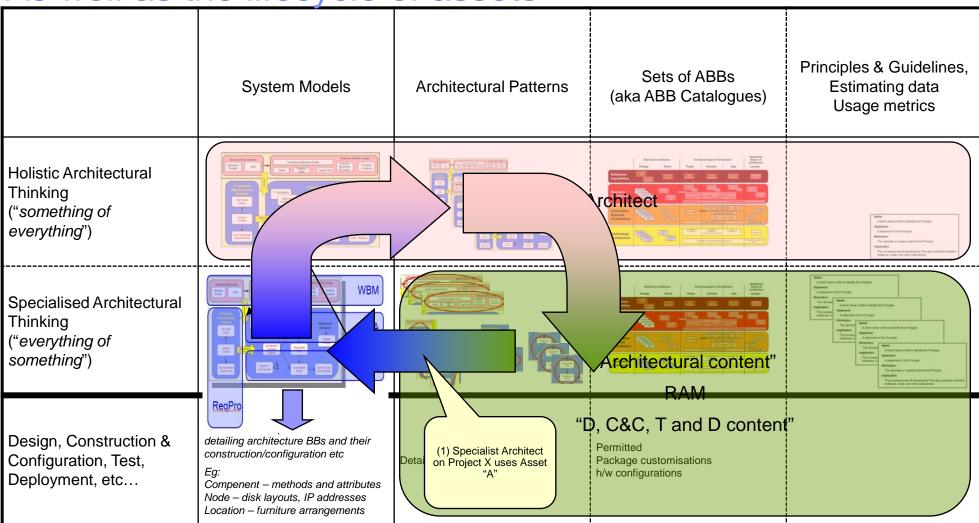
















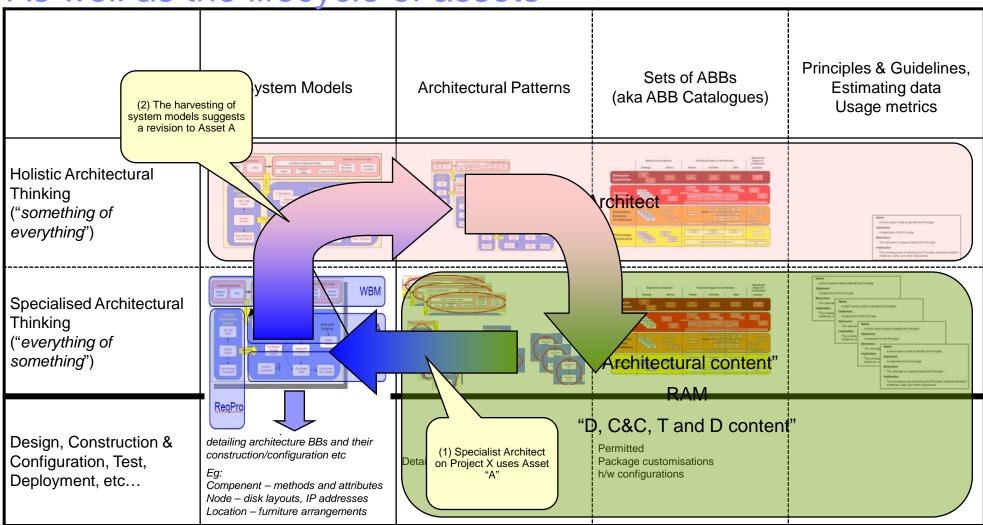
















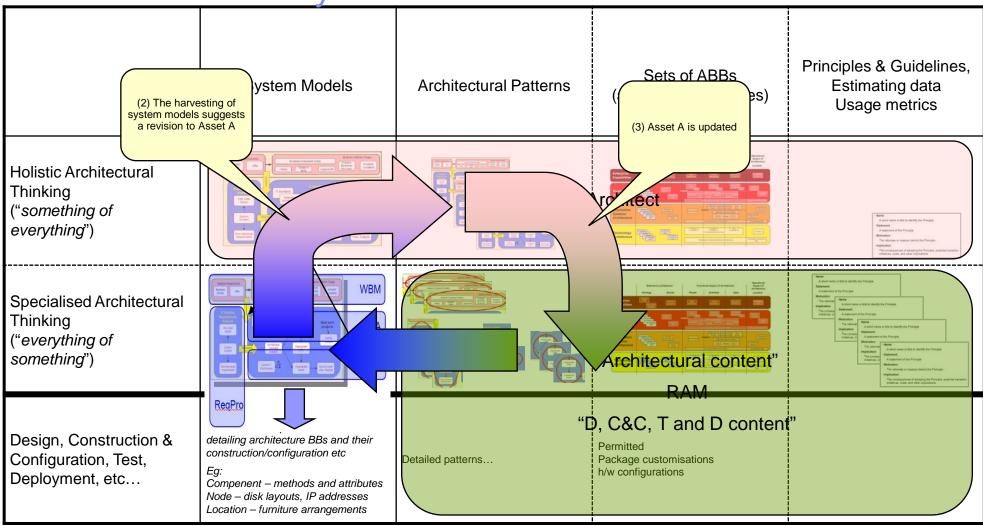
















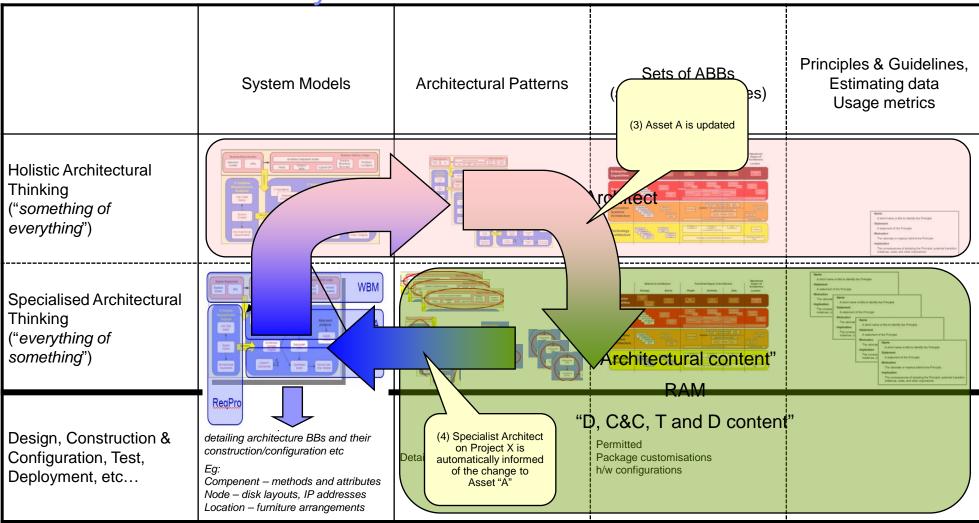
















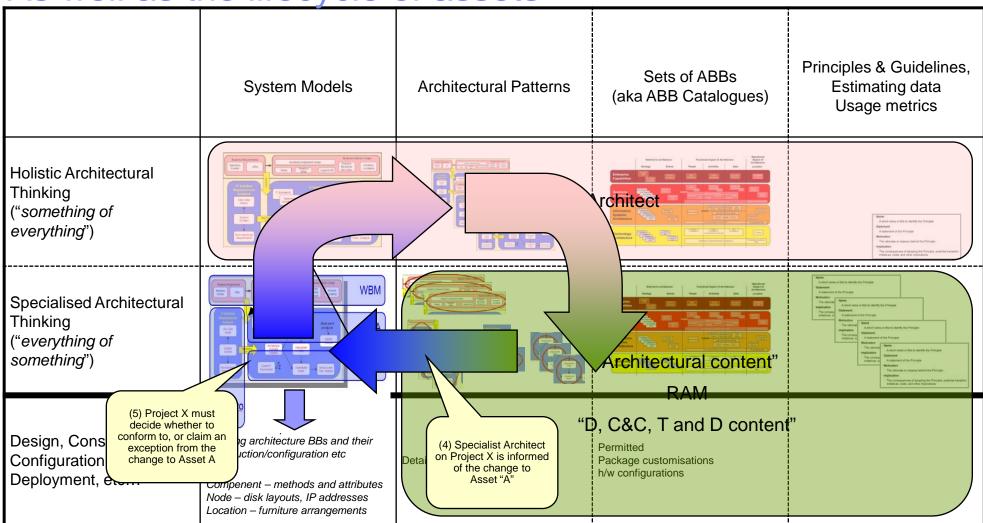


















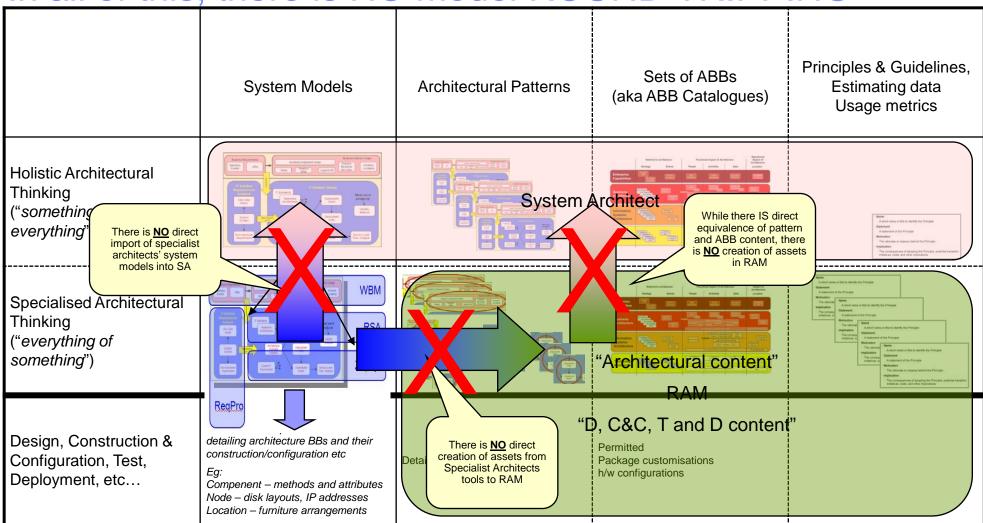








In all of this, there is NO model ROUND TRIPPING















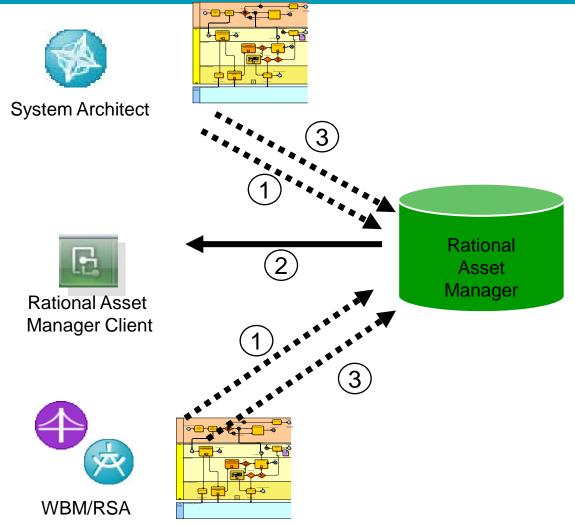


Exemplar

1. Asset changes in RAM (From SD or EA)

2. Subscribed users are informed of asset update

3. Solution Delivery projects must either conform to or raise an exception to the asset modification



Synchronous Sharing **Example scenario for** Enterprise

Architecture Asset Collaboration









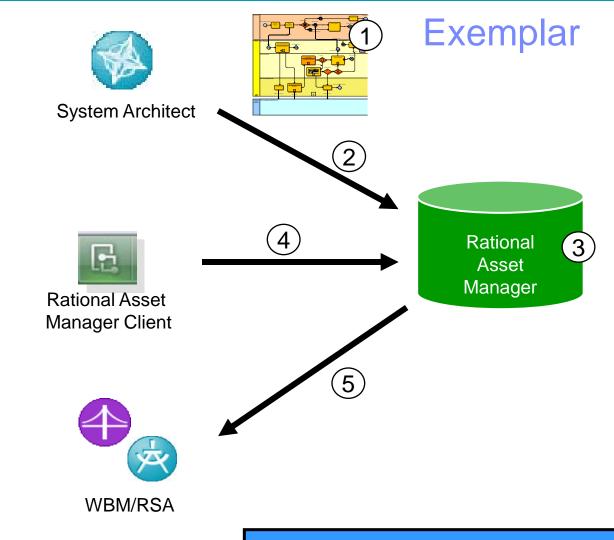




- 1. Enterprise Architect creates models and definitions in System Architect or SA XT or SA Process Integrator
- 2. Architect decides to publish content as a EA Re-usable asset

3. SA XML, HTML Model and Tagged description of model is stored in RAM

- 4. Software Architect searches RAM for Re-usable EA asset (or is informed if subscribed to asset)
- 5. Software Architect may see the model (in HTML) and asset is transformed by Solution Delivery Tool



Example scenario for Enterprise Architecture Model Re-use









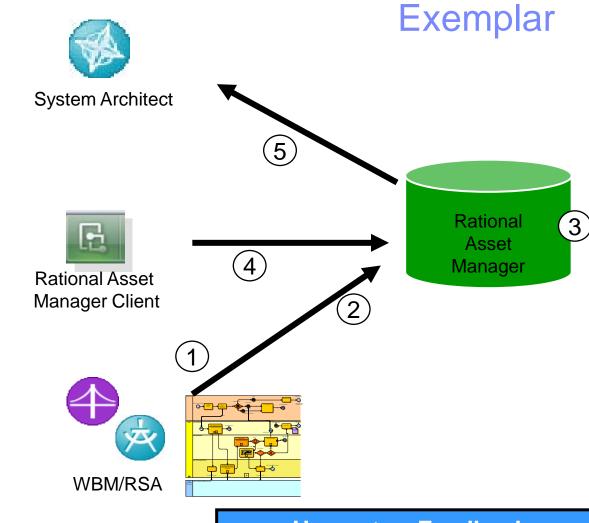








- 1. Software Architect creates models and definitions in RSA, WBM or other SD tool
- 2. Architect decides to publish content as a EA Re-usable asset
- 3. SD Tool XML, HTML Model and Tagged description of model is exported to RAM
- 4. Enterprise Architect searches RAM for Re-usable EA asset (or is informed if subscribed to asset)
- 5. Enterprise Architect may see the pattern (in HTML), reference it via URI and/or transform it



Harvest or Feedback **Example scenario for Enterprise Architecture Pattern Governance**











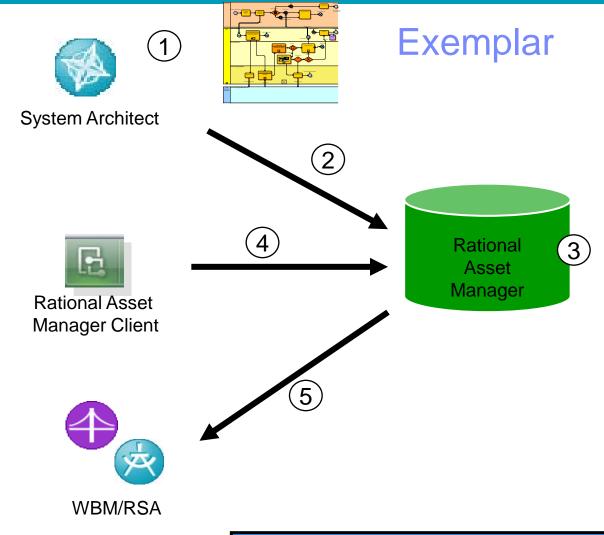




- 1. Enterprise Architect creates models and definitions as patterns in System Architect or SA XT
- 2. Architect decides to publish content as a **EA Pattern to RAM**

- 3. SA XML, HTML Model and Tagged description of model is exported to RAM (with identifier as Pattern)
- 4. Software Architect searches RAM for EA Pattern (or is informed if subscribed to pattern)

5. Software Architect may see the pattern (in HTML) and may reference it via URI in Solution Delivery tool



Seed or Constraint Example scenario for Enterprise Architecture Pattern Governance

















Example for Model Evolution and Exchange Patterns using WBM

Synchronous Sharing



- Process Analysts working on the TO-BE process portfolio in WBM
- Seed & Harvest



- ▶ Establishing a project that works on service models in an RSA branch
- Seeding RSA with a WBM model whose IT support needs to be realized
- Constraint & Feedback



- SA establishing a standard role/activity building block, setting a constraint on the process portfolio and getting feedback on which processes can and will be adapted
- SA establishing a standard process pattern, setting a constraint on the process portfolio and getting feedback on what is though to be a more optimal pattern for part of the process flow based on experience with modeling the operational processes
- SA getting feedback from WBM on process models added to the portfolio (no initial constraint action)













Summary

"I need something of everything" so that I can "do the right things"



Enterprise Architect / Business Architect



Provide information on the basis of "the need to know" to those that are aware of

"to know the need"

"I need everything of something" so that I can "do the things right"



IT Executive, **IT Manager**















Conclusion



We need to stage continuous improvement on a solid integrated framework, based on good models, understanding of model use, and model management across the different lifecycles and users involved













Acknowledgments

- Martin Owen Martin Owen/UK/IBM@IBMGB
- Ian Charters Ian Charters/UK/IBM@IBMGB
- Claus T Jensen Claus T Jensen/Somers/IBM@IBMUS































© Copyright IBM Corporation 2009. All rights reserved. The information contained in these materials is provided for informational purposes only, and is provided AS IS without warranty of any kind, express or implied. IBM shall not be responsible for any damages arising out of the use of, or otherwise related to, these materials. Nothing contained in these materials is intended to, nor shall have the effect of, creating any warranties or representations from IBM or its suppliers or licensors, or altering the terms and conditions of the applicable license agreement governing the use of IBM software. References in these materials to IBM products, programs, or services do not imply that they will be available in all countries in which IBM operates. Product release dates and/or capabilities referenced in these materials may change at any time at IBM's sole discretion based on market opportunities or other factors, and are not intended to be a commitment to future product or feature availability in any way. IBM, the IBM logo, Rational, the Rational logo, Telelogic, the Telelogic logo, and other IBM products and services are trademarks of the International Business Machines Corporation, in the United States, other countries or both. Other company, product, or service names may be trademarks or service marks of others.











