

Top Search Trends

Heather Dougherty Research Director, Hitwise March 19, 2008





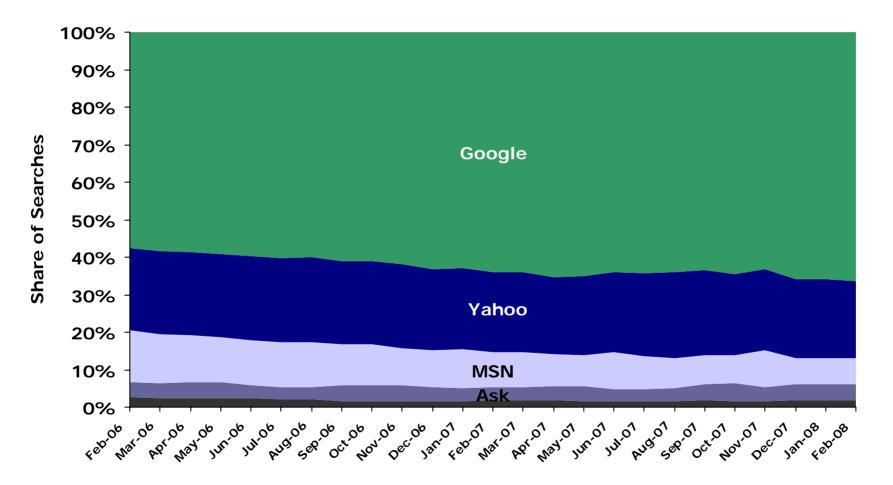
Today's Discussion

- Trends in the Search Landscape
- Identifying Opportunities Through Segmentation





Google & Yahoo continue to capture the majority of the share of searches





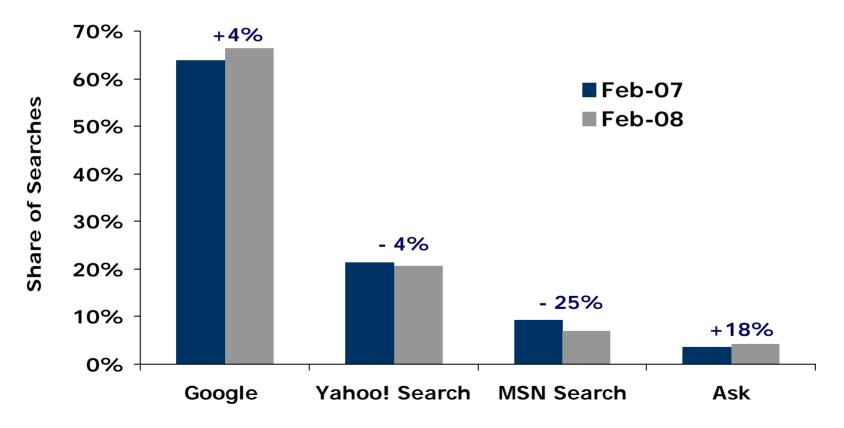
3

* MSN Search & Windows Live Search are aggregated



Minor shifts among the major players when compared to last year



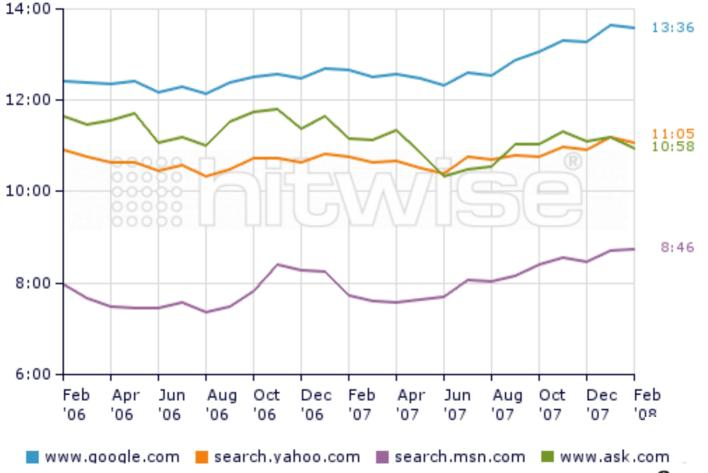


Search Engine



Time spent on Google has also increased

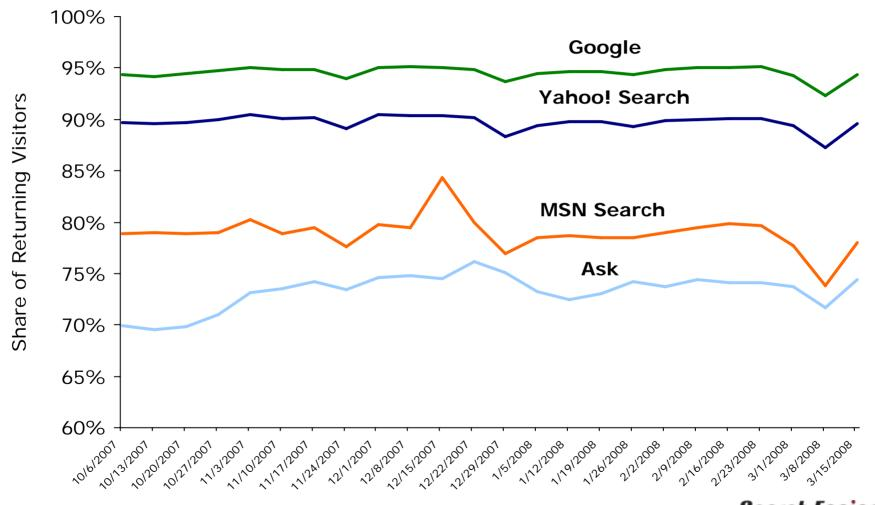
Avg Visit Time



Scarch Engine



Users of search are creatures of habit, driving high retention rates

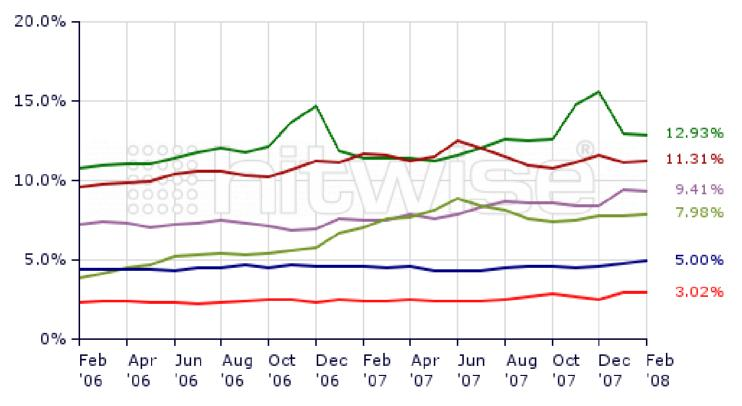


GOIGN ENGING



Shopping & Entertainment categories benefit most from traffic referred from search engines

Monthly Downstream Traffic from Search Engines



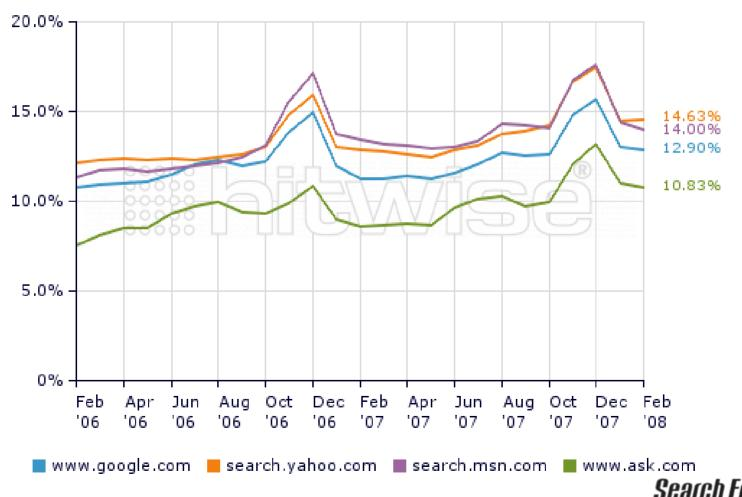
Shopping and Classifieds
Entertainment
Business and Finance
Computers and Internet - Social Networking and Forums
News and Media
Health and Medical

Search Engine



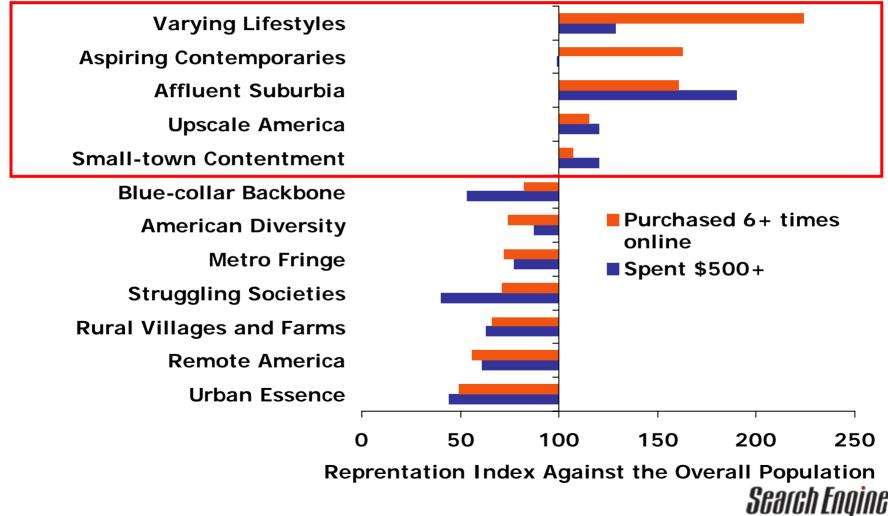
Shopping category continues to be important for each of the search players

Monthly Downstream to Shopping & Classifieds Category





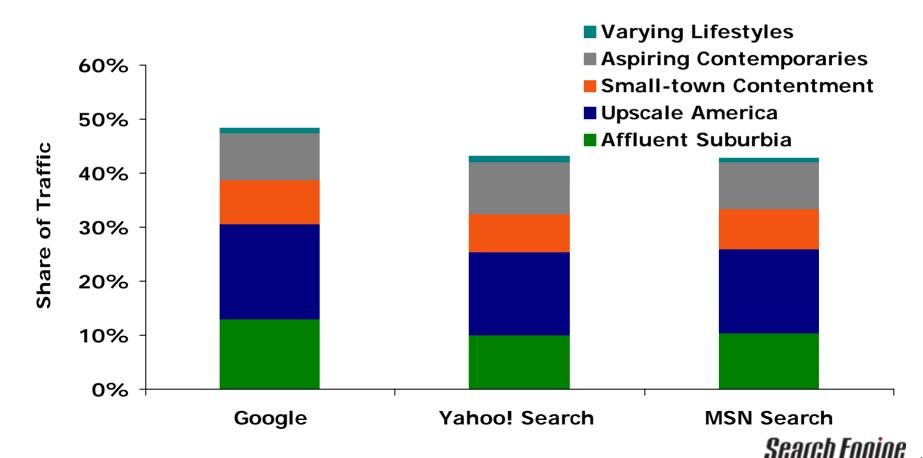
Besides reach, differentiate the search engines by specific objectives





Compare how the segments translates into the audience of the search engine

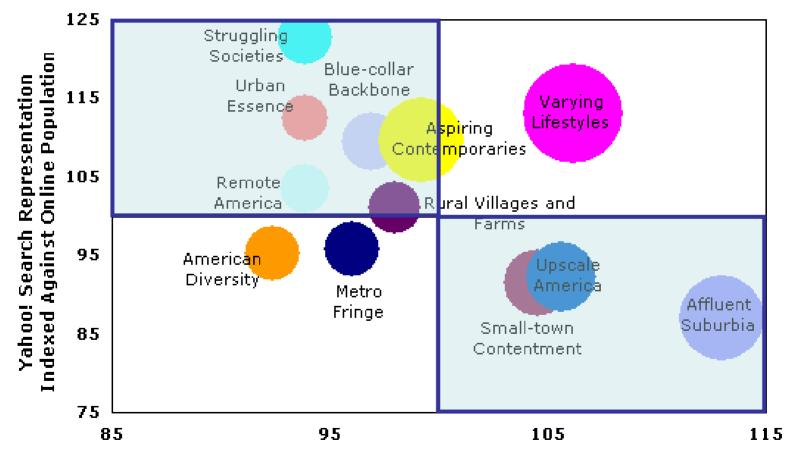
Share of Traffic by MOSAIC Lifestyle Segments, 4 Weeks Ending 03/08/08



Based upon MOSAIC USA segmentation



Hitwise US: Google & Yahoo Search Online Representative Index, Propensity to Make 6 or More Purchases Online, 4 Weeks Ending 03/08/2008



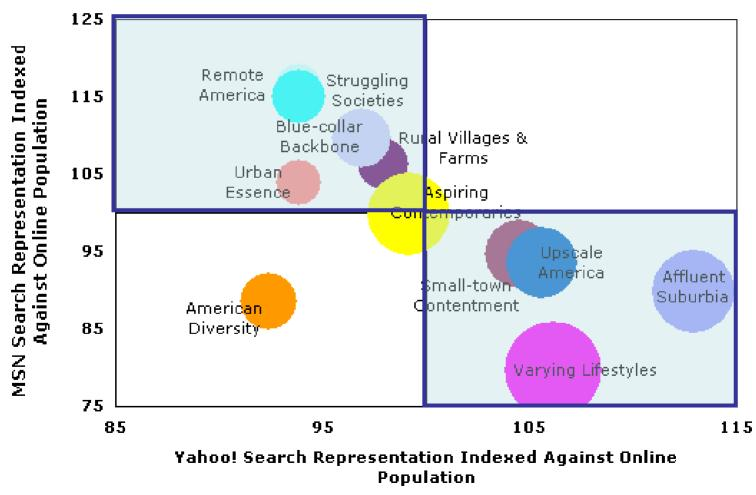
Google Representation Indexed Against Online Population



Bubble size = Propensity to Make 6 or More Online Purchases



Hitwise US: Yahoo Search & MSN Search Online Representative Index, Propensity to Make 6 or More Purchases Online, 4 Weeks Ending 03/08/2008

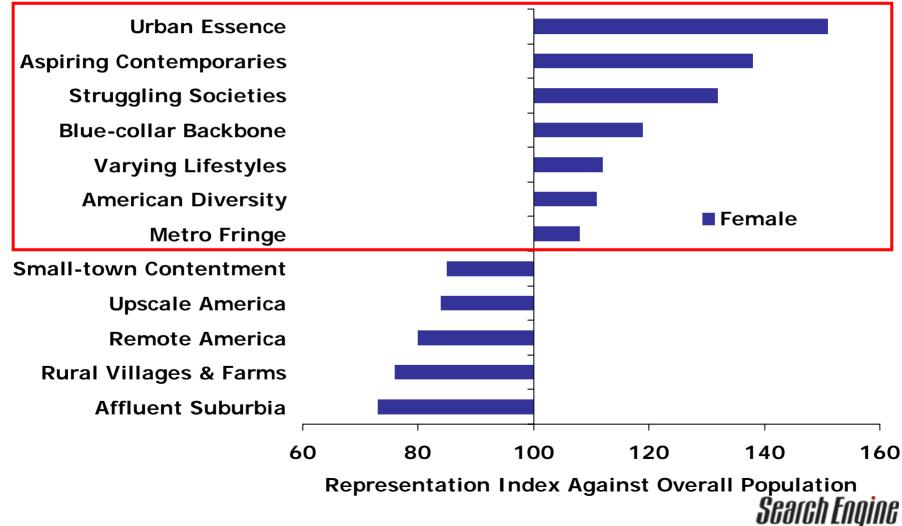




Bubble size = Propensity to Make 6 or More Online Purchases



Segmentation can help break down a very broad audience

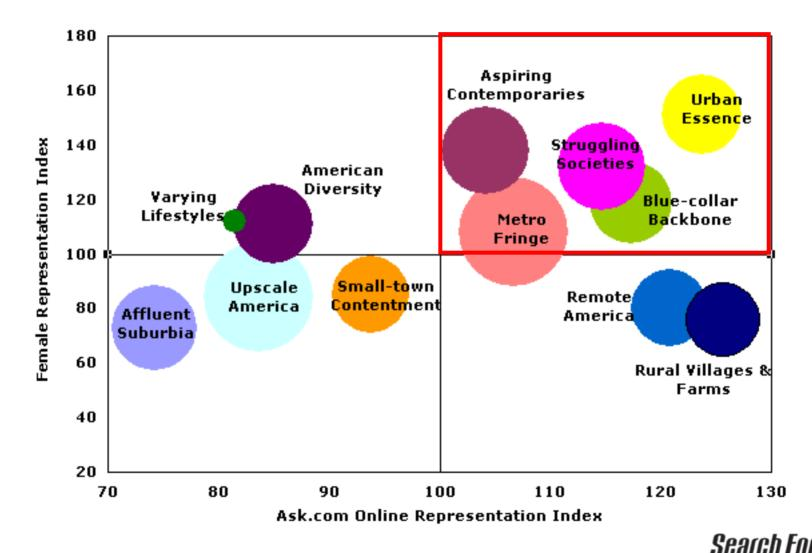


13

Based upon MOSAIC USA segmentation



Ask.com Online Representation of Mosaic Segments vs. Female Representation within Mosaic Segments





Summary

• The majority of the mainstream search landscape continues to be concentrated around Google & Yahoo which captures 88% of the share of total searches

 Ubiquity of search behavior drives frequent return visits, creating creatures of habit

• Shopping & Entertainment categories currently benefit most from search traffic, but there is little reliance on specific categories to drive referrals

 Using segmentations based upon behavior can help differentiate between the search engines beyond reach





Now you know.

Heather Dougherty Director of Research ilovedata.com <u>heather.dougherty@hitwise.com</u> 212-380-2933





Appendix

Mosaic Segments

•The Mosaic Groups are created by Experian (which acquired Hitwise last year) to describe American consumers. It is a household-based segmentation system that classifies all U.S. households and neighborhoods into 60 unique Mosaic types and 12 groupings that share similar demographic and socioeconomic characteristics.

•The result is a classification that paints a rich picture of U.S. consumers in terms of their sociodemographics, lifestyles, behaviors and culture to provide you with the most accurate and comprehensive view of your customers, prospects and markets.

•We apply the data based on the zip code of the ISP account owner. The data is aggregated and anonymized to offer a lifestyle profile for a website. Marketers use the information to tailor advertising campaigns, website content, offers and find affiliate partners by analyzing the offline behaviors and characteristics of their website visitors. For example, a credit card company might find that their website attracts visits from consumers who partake in bird watching and who read airline in-flight magazines.

•There are more than 300 variables to highlight a difference between the visitor profile for websites and categories. Hitwise clients have access to all of the variables and profiles not only of their own website visitors but of competitors.





Appendix – Segment Descriptions

• Affluent Suburbia: The wealthiest households in the U.S. living in exclusive suburban neighborhoods enjoying the best of everything that life has to offer.

• **Upscale America:** College-educated couples and families living in the metropolitan sprawl earning upscale incomes providing them with large homes and very comfortable and active lifestyles.

• **Small-town Contentment:** Middle-aged, upper-middle-class families living in small towns and satellite cities with moderate educations employed in white-collar, blue-collar and service professions.

• **Blue-collar Backbone** Budget-conscious, young and old blue-collar households living in older towns working in manufacturing, construction and retail trades.

• American Diversity: A diverse group of ethnically mixed singles and couples, middle-aged and retired with middleclass incomes from blue-collar and service industry jobs.

• Metro Fringe Racially mixed, lower-middle-class clusters in older single-family homes, semi-detached houses and low-rise apartments in satellite cities.

• **Remote America:** A mix of farming and small industrial rural communities with outdoor oriented lifestyles living primarily in America's heartland.

• Aspiring Contemporaries: Young, mostly single, ethnically diverse, online active households living in new homes or apartments with discretionary income to spend on themselves.

• Rural Villages and Farms Rural, middle-class married families and couples of varied ages, living and working in agricultural and mining communities.

• **Struggling Societies:** Young minorities, students and single parents trying to raise families on low-level jobs in manufacturing, health care and food services.

• **Urban Essence:** Young, single and single-parent minorities living in older apartments working at entry-level jobs in service industries.

• Varying Lifestyles: Residents who primarily live in group quarters including students, military personnel and institution populations.

