

Digital Experience Security Overview & Hardening

Thomas Hurek, Digital Experience Lab Services, IBM USA





Agenda

- SSO
 - FrontSide
 - Transient users
 - VP scoping
 - BackEnd
 - HTTPOutbound
 - Seemless integrate Cloud data

- Portal features
 - StepUp / Preview / Impersonation
 - VMM and adapters
 - Portal Access Control

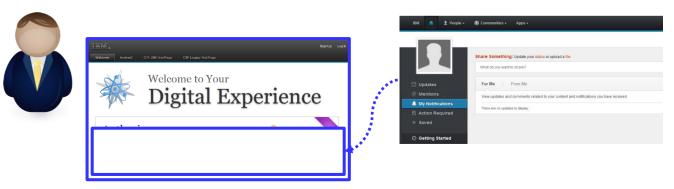
- Portal Hardening
 - Secure portal
 - Secure communication
 - Custom Code

SSO





Seemless integrate Cloud data



Integrate data seamless into the portal.

New questions appear...


How to login?

Is information user-scoped?

How to consume?

Who owns the backend system?

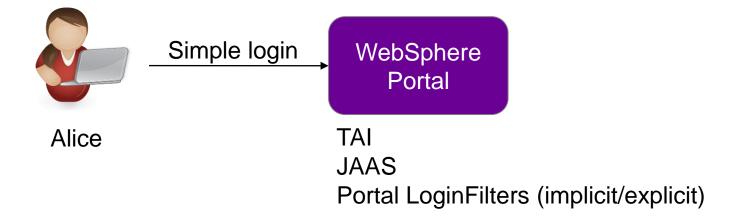
Overview





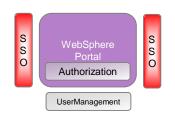
Single Sign-On - simple

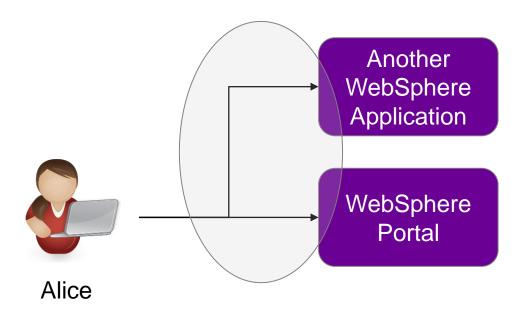




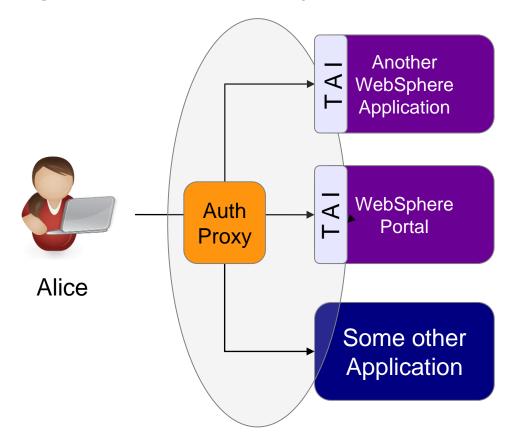


Single Sign-On - LTPA





Single Sign-On – Auth Proxy

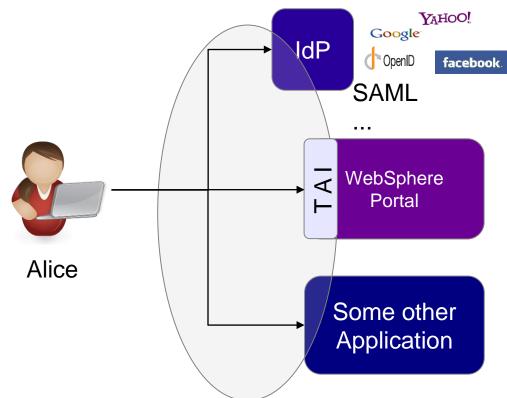






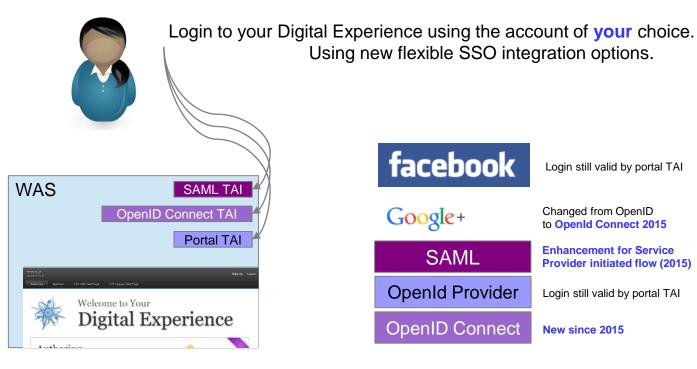
Single Sign-On – Identity Provider








Front Side SSO details





Using new flexible SSO integration options.

Protocol Overview – just as reference

OpenId

http://en.wikipedia.org/wiki/OpenID

Oauth

http://en.wikipedia.org/wiki/OAuth

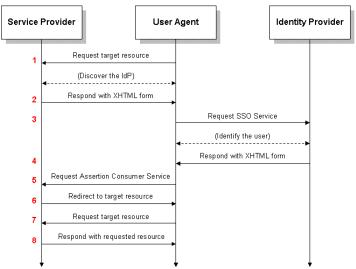
OpenId connect

http://en.wikipedia.org/wiki/OpenID Connect

SAML

http://en.wikipedia.org/wiki/SAML_2.0

SP POST Request; IdP POST Response



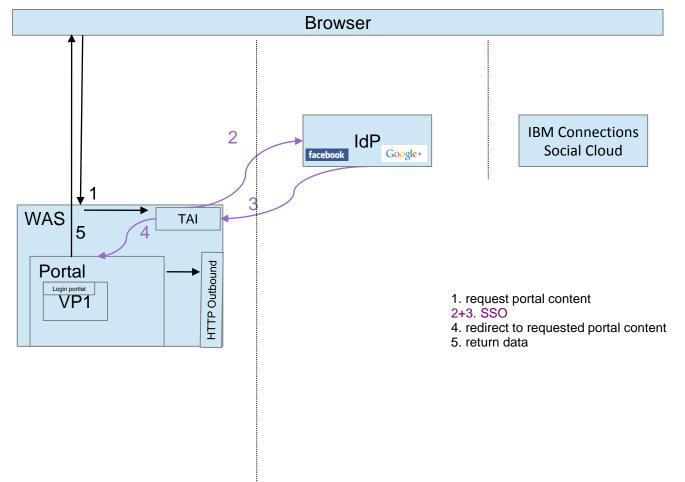
SP initiated vs. IdP initiated

- HTTPOutbound works with IdP initated flows.
- The technical flow may not be recognized by a user even the technical footprint differs.
- In example the WAS SAML TAI can get configured to work with IdP initiated flows. In case the authorization is not available a error page is displayed which is in fact the IdP login page.
- Given that a User recognize it as SP initated flow but it is a IdP started flow.

 Since 2015 the WAS SAML TAI can also get configured to support a real SP initated flow, here some custom code need to create the SP scoped details (AuthnRequest, RelayState,..) and the login procedure works as defined in the spec.

IBM **Digital Experience**





Transient users

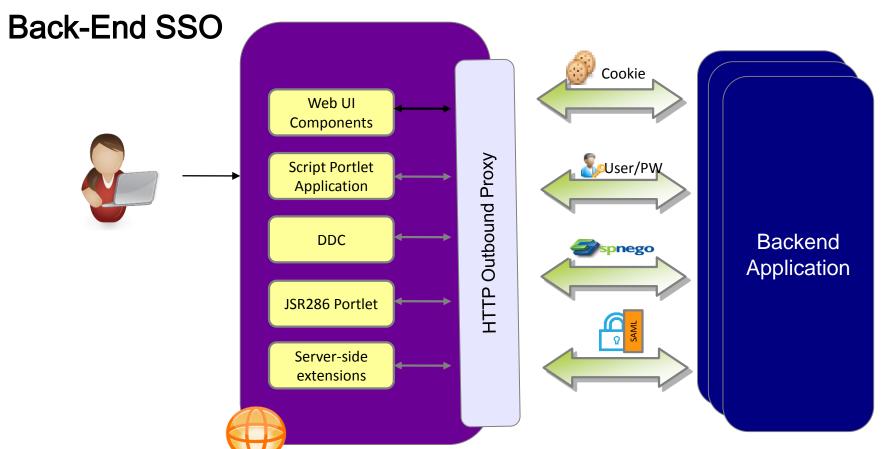
With this option you, can provide a personalized view to unregistered users while still providing benefits to fully registered users.

Portal config documented in KC

TAI config is on WAS level

Example code provided in developerWorks

https://www.ibm.com/developerworks/community/blogs/8f2bc166-3bdc-4a9d-bad4-3620dbb3e46c/entry/portal_transient_user_support_with_was_saml_tai_business_case_clarification?lang=enhttp://www-01.ibm.com/support/knowledgecenter/SSHRKX_8.5.0/mp/security/openid_trans_users.dita?lang=en



WebSphere Portal

S S O WebSphere Portal Authorization S S O UserManagement

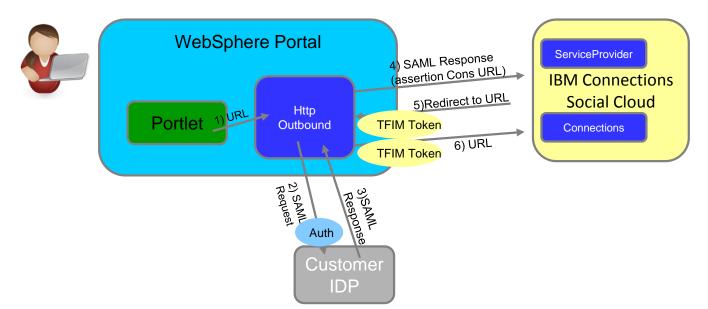
Outbound HTTP Connections

- Central control for outbound HTTP connections
- Functions for authentication and cookie handling
- Administration via model APIs or configuration tasks
- Custom outbound service filter possible
 http://www-01.ibm.com/support/knowledgecenter/SSHRKX_8.5.0/mp/dev-portlet/outbhttp_cust_srvc_filtrs.dita
- Since 8.5 streamlined
- Use one code base for all flows
- Use one configuration for all flows



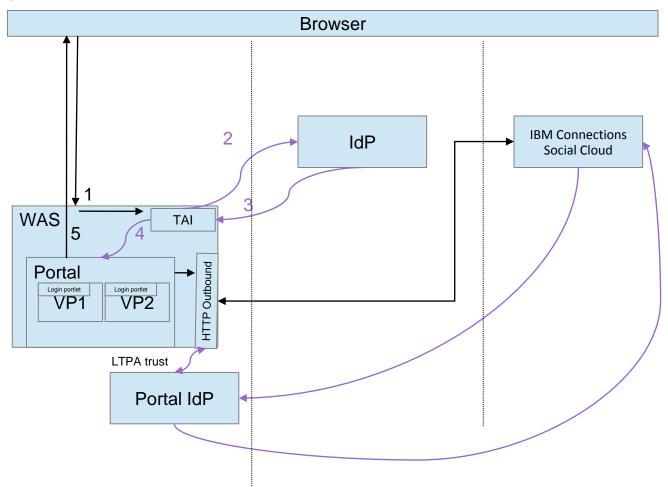
Back-End SSO

- 1) Portal calls a myproxy configured endpoint
- (LTPA is already available in the security context of the caller)
- 2) SSO1 (LTPA, Form, BasicAuth, SPNEGO) from portal to IdP to get SAML assertion
- 3) redirect including SAML assertion to SP
- 4) SSO2 (SAML) to get security token for Cloud
- 5) redirect including security token (LTPA') to data-provider
- 6) SSO3 (LTPA') to get required data



IBM **Digital Experience**





Setup SAML Outbound best practice

- There are different layers involved, so several areas to check for missconfigurations.
 - Test IdP flow directly in Browser (also check for cookies)
 - Login to ADFS and check cookie + scoping (if ADFS environment)
 - Use form to start IdP initated login flow
 - Only if this works browser based it may work via HTTPOutbound
 - SAMLResponse format, user lookup, certificates (SSL, signer)
 - Test for connectivity from portal server to involved servers
 - Check flow with tracing

Seemless integrate Cloud data - solved



User based SSO from portal to BackEnd to integrate data seamless into the **data model** (e.g. DDC).

Now you are able to work with e.g. the IBM Connections Social Cloudoffering in the same manner as a local Connections Server can get aggregated into your WebSphere Portal

Authorization requires SSO context

In case of SSO it needs to be **sure** that a user in portal (that benefits from SSO) is in the connected system the **same** user.

Often eMail is used as identifier – then make sure **eMail attribute** is not allowed to get changed by the user itself without **validation**.

Reuse IdP information

Profile information

It is possible to get profile information from the IdP or ID-provider.
 Those needs to get mapped to portal attributes.

Groups

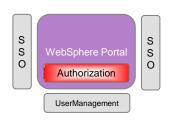
- Groups may be handy for AC settings.
- Portal can get configured to reuse the WSSubject groups

http://www-01.ibm.com/support/knowledgecenter/SSHRKX_8.5.0/mp/ad min-system/reuse group info.dita?lang=en

Portal Features

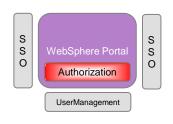


StepUp



- Predefined authentication levels: identified, authenticated, standard
- Allows to plug custom code for enforcing custom levels
 - e.g. enforce SSL or client-side certificate
- Authentication levels can be set for portlets and pages

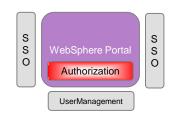
RememberMe



- Persistent cookie to recognize user without manual login (DN used)
- After logout, a user is treated as "identified"
- Portlets can show personalized content
- For accessing protected resources, user has to authenticate
- Administration of authentication levels
 - Via UI (Portal Administration >...> Resource Permissions)
 - Via XML Access

Preview

- See the content like another user
 - Portal changes the puma response to the user
 - Other systems will only recognize "real" user (e.g. WebSphere via LTPA)
- Protected by Access Control
 - Control who can start preview for whom



S

0

WebSphere Portal

Authorization

UserManagement

Impersonation

- Acting as a different user
 - Portal tracks information about original user
 - Other systems will only recognize impersonated user (e.g. WebSphere via LTPA)
- Protected by Access Control
 - Control who can be impersonated by whom
- Public APIs to identify Impersonator

S

S S

0

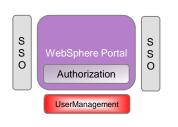
Authorization

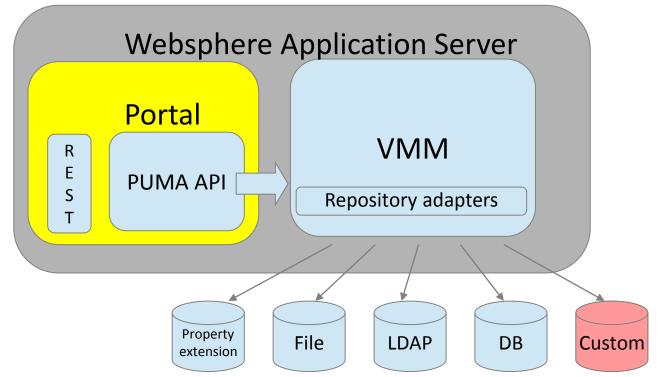
UserManagement

User Management

- Accessing different user repositories (VMM)
 - LDAP
 - DB
 - RACF
 - Custom
- Provide ability to manipulate Registry data for Application purpose
- Separate Users for Multiple VP's
- Helping you to cleanup if you move your environment

Virtual Member Manager

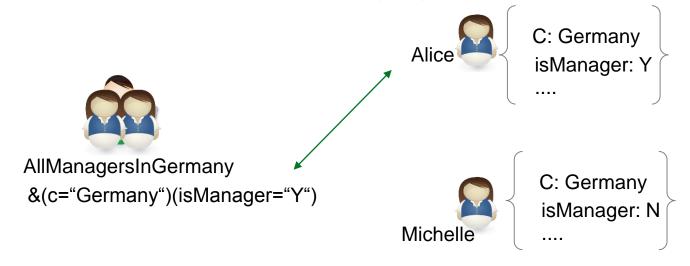






Dynamic Groups

- Rule-based usergroups
- Not managed by standard user repository
- Available since 8.0 or via Solution Catalog (7.0)



S S

0

WebSphere Portal

Authorization

UserManagement

S



S

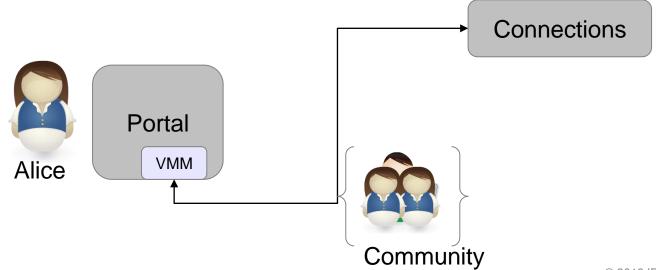
0

Authorization

UserManagement

Community Integration

- Communities are available at Portal
 - For AC groups
 - Via Puma
 - Via VMM



S S

S

O

Authorization

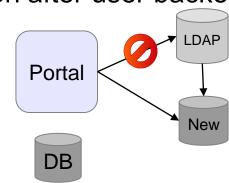
UserManagement

Cleanup End User Artifacts

- Two tools to use
 - UserCleanup via XMLAccess
 - Memberfixer for WCM content

 Helping you to keep end user customization after user backend changes

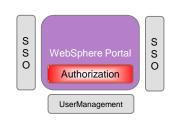
- DN changes
- UniqueID changes
- Cleanup or Data migration



S S



What is Portal Access Control



Authentication → Get Unique User ID

Who

Authorization → Use Unique User ID

is allowed to perform

which action

Examples: view, edit, delete

on which **resource**?

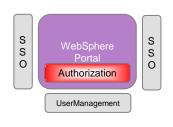
Portal Resources

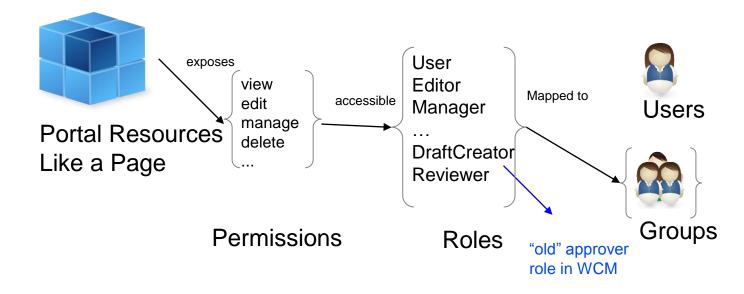
Examples: page, portlet

Access Control in Portal is **role based** e.g. Alice is Editor@PageA and User@PortletB



Access Control Model





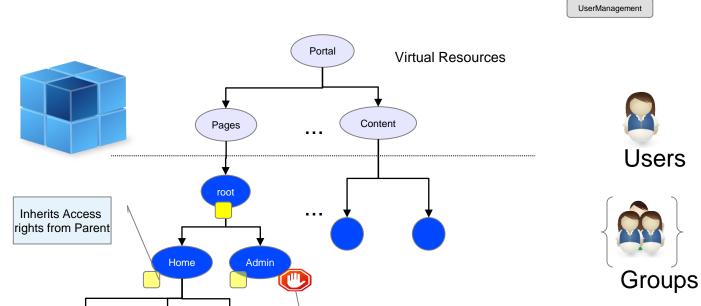


S S O

Authorization

S S O

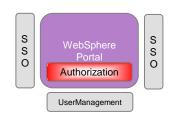
Access Control Model



36 © 2016 IBM

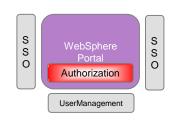
Control inheritance via Propagation and Inheritance Role Blocks

Delegated Administration



- Your Company has multiple facilities
- Each of them should be able to maintain separate content at a globally defined spot
- The content will be managed and controlled by people inside of the facility
- These user may or may not also control who can see the content within their facility

Attribute Based Security



- For WCM content
- Permission can be granted in addition to user/group based rights
- Public API plug point for custom code in Core Access Control Layer
- Custom code can decide based on attributes controlled by business users
- Since 8.5

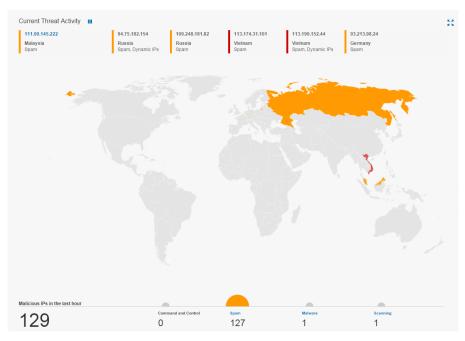
https://www.ibm.com/developerworks/community/groups/service/html/communityview?communityUuid=8f2bc166-3bdc-4a9d-bad4-

3620dbb3e46c#fullpageWidgetId=Wc5d73787a343_444e_a578_049379d72276&file=d898a782-82e5-43a1-86f1-4d983b342256

Portal Hardening



Security in focus



http://xforce.ibmcloud.com

Secure portal

- Every IBM WebSphere Portal installation is unique
- Security needs differ, e.g.
 - Intranet/Internet
 - Content
 - User population
 - Related Systems

More details in the Security Hardening Guide

```
http://www-
10.lotus.com/ldd/portalwiki.nsf/dx/Security_Hardening_Guide
for IBM WebSphere Portal
```

Session Security Integration

- New Default "enable" since v85
 - Prevents that a user can access the WAS session of another user on WAS
- UnauthorizedSessionRequestException
 - session.security.use.errorcode (WP ConfigService)
 - session.security.redirecturl (WP ConfigService)
- Session Management > Custom Properties
 - InvalidateOnUnauthorizedSessionRequestException
 - Possible to activate since v8.0.0.1

LoginURL

 Not a new thing, but well known (every user can find it on google)

http://wpsbvt.boeblingen.de.ibm.com:10039/wps/portal/cxml/04_SD9ePMtCP1I800I_KydQvyHFUBADPmuQy?userid=wpsadmin&password=wpsadmin

- Handy but not really secure if users leverage it via HTTP
 - PI13472 introduced the option to disable it (8001 CF 12 + 85)
 - AuthenticationService.properties
 - authentication.isLoginUrlActive = true (/ false)



Security Fixes

- Install security fixes
 - Identify security fixes
 - Overview of installed software
 - Channels to use (IBM: E.g. PSIRT Blog/My Notifications)
 - Define processes to install security fixes
 - Responsibilities
 - Time frame
- Proactive: Use current maintenance levels

FileUpload contained in IBM WebSphere Portal (CVE-2014-0050)

Security Bulletin

Summary

Fixes available for a denial of service vulnerability in the open source library Apache Commons FileUpload which affects IBM WebSphere Portal.

Vulnerability Details

CVEID: CVE-2014-0050

Security Bulletin: Fixes available for vulnerability in Apache Commons

CVSS:

CVSS Base Score: 5.0

CVSS Temporal Score: See http://kdorce.iss.net/xdorce/xddb/90987 for the current score CVSS Environmental Score*. Undefined CVSS Vector. (AVI NAC LIAL IN ICA IN IN IA P)

Denial of service vulnerablity in Apache Commons FileUpload

Affected Products and Versions

WebSphere Portal 8 WebSphere Portal 7 WebSphere Portal 6.1.x

Remediation/Fixes

Secure Communication

- Usage of TLS/HTTPS
- Some scenarios:
 - Never (probably not the best idea)
 - For passwords
 - Logged In
 - Always



Custom Code

- Raise development's awareness
 - Training
 - Documentation
 - Reviews
- Prevent introduction of potential vulnerabilities
 - Coding guidelines
 - Frameworks/APIs
 - Automated test tooling (AppScan)

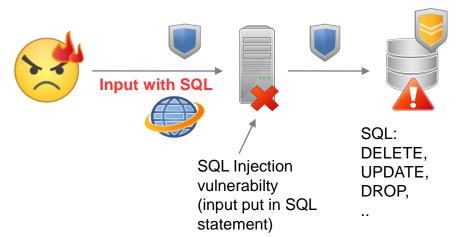
Custom Code

- Security Vulnerabilities in Web Applications
 - Cross Site Scripting
 - Unvalidated Redirects/Forwards
 - SQL Injection

- ..

Open Web Application Security Project

OWASP Top 10





DeveloperWorks Community of Portal Security Team

https://www.ibm.com/developerworks/community/groups/community/PortalSecurityTeam

Vielen Dank



Thomas Hurek, Digital Experience Lab Services, IBM USA



Join the conversation

Blog, YouTube,
Twitter and Facebook

IBM Commerce

