

Meeting the Business Analytics & Data Warehousing Needs of Your Users

IBM Business Analytics & Data Warehousing on System z

March 2011

Dylan Murphy
System z InfoSphere and Data Warehousing
dsmurphy@us.ibm.com

1 (914) 766-7248



Market Dynamics are Shifting

- As Data Professionals you know that ...
 - Data Warehousing and Business Analytics is now more strategic/mission critical
 - Need to support broader more intense users
 - Users require increased access to more data
 - Greater demand for high scalability, availability & performance
 - Business & IT being asked to do more with less
 - Need economies of scale / consolidation
 - Stronger focus on corporate regulatory compliance
 - Driving intense scrutiny of data security policies
 - Environmental concerns continue to be top of mind



IBM: 2009 CIO survey results

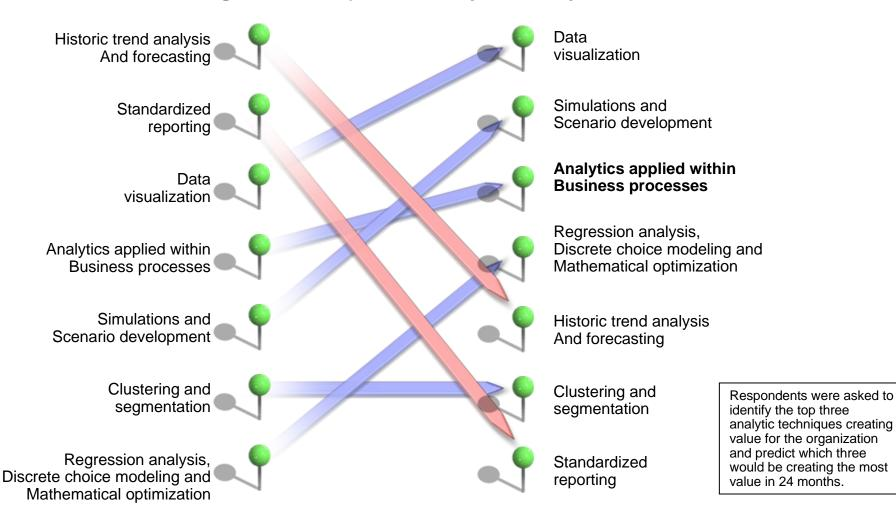
CIOs select their ten most important visionary plan elements

- 3/4 of CIOs anticipate moving to a strongly centralized, shared infrastructure to improve economies of scale
- 83% say Business Intelligence & Analytics is their top focus area



What matters is changing

Results of New Intelligence Enterprise Survey of nearly 3,000 executives



Source: MIT Sloan Management Review,10 Data Points: Information and Analytics at Work, N Kruschwitz and R Shockley, Fall 2010



All departments and users across the organization need access to business insights













How are we doing?



Why?



What should we do next?



Real-time or historical; operational or strategic

Guided or self-service access and exploration...

Foresight using Statistical, and Predictive Analytics...

Common Business Model









OLAP Sources



Modern and Legacy Sources



Today, many business users are not getting to the information they need when they need it



60%+ of CEOs need to do a better job capturing and understanding information rapidly in order to make swift business decisions

47% of users don't have confidence in their information

59% of users say that they miss information that might be of value to their jobs because they can not find it

27% of managers time is spend searching for information

50% of the information they obtain has no value to them

Sources: IBM & Industry Studies, Customer Interviews IBM CIO Survey, June 19, 2007 Accenture survey, January 04, 2007



Few are satisfied...









Real-time Monitoring

The Voice of the Business "Need to ensure smart business decisions"



Business User

Data Center

"Need to simplify the delivery, access & management of our expanding data infrastructure"

The Voice of the



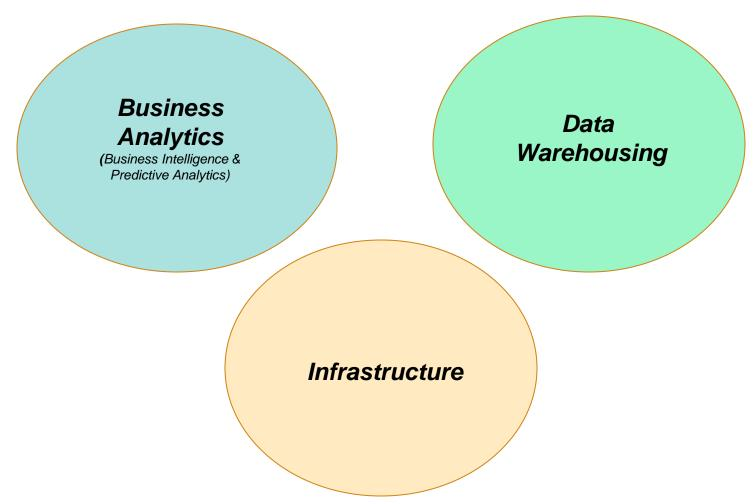


Platforms & Databases

Administrator

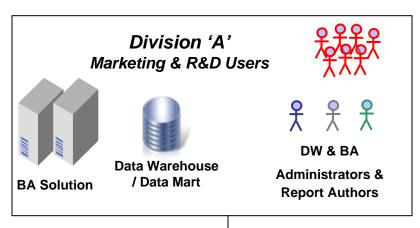


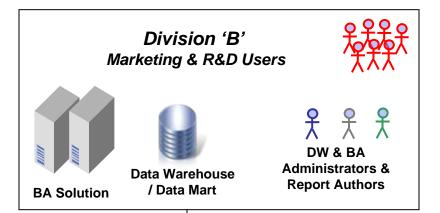
Key components for Business Analytics success are being implemented & managed in isolation





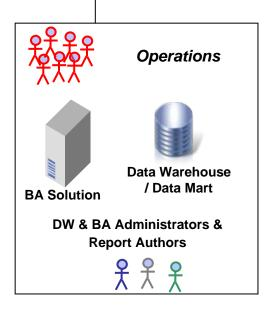
Today's Traditional Infrastructure — a siloed approach

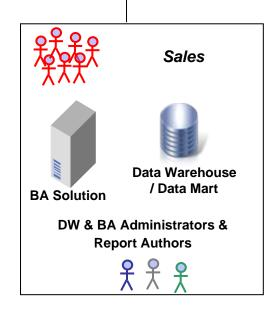






Executive Management









Business Analytics are not keeping pace with changing business requirements

- Supporting multiple BA tools
- Disparate tools lack functionality and users need access to more data
- Users need access to diverse types of data (transactional & historical)
- Infrastructure costs are a barrier to entry
- BA taking too long to deploy, access, and grow
- Information quality/security is in question

Only 8.2% of the employees of a typical organization regularly use BI applications





Data Warehouses have become isolated

- Information to drive the business is known but not available to the decision makers
- Information in the DW is limited to a small number of people in the organization
- Little to no interactivity with other systems
- Not built with the same criteria as the operational systems
- Difficult to manage and maintain multiple servers and copies of the data
- Minimal control over who is accessing the data

"Nearly 70% of data warehouses experience performance-constrained issues of various types."






Infrastructure complexity and cost on the rise

- Growing physical servers and network gear
- Excessive energy usage and heating problems
- Inadequate power and cooling infrastructure

Data Silos and Data Synchronization

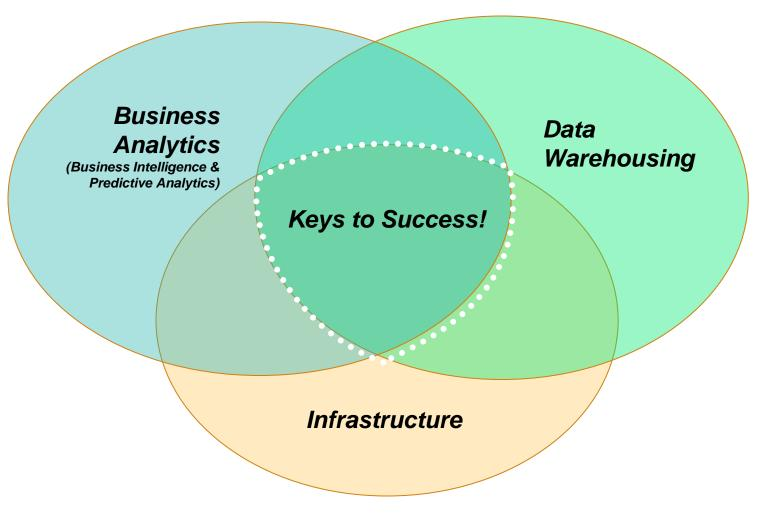
Linear per processor software costs

- Linear Staffing Costs
- Frequent outages





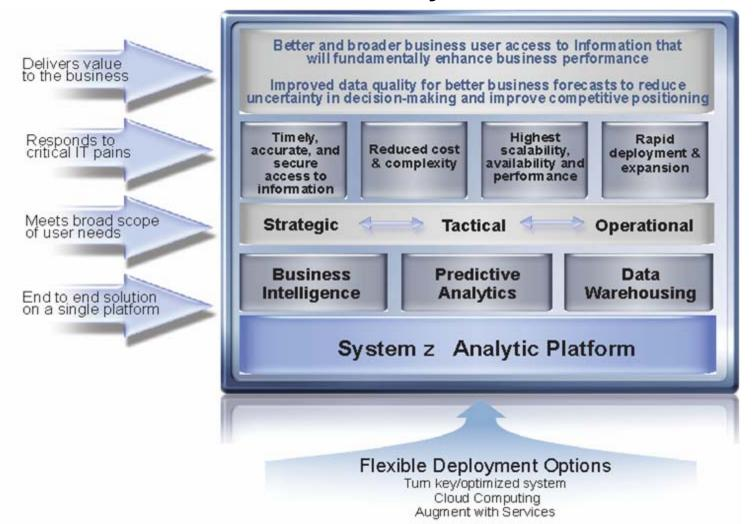
A successful strategy requires the integration of all key components





A new option ...

IBM Business Analytics and Data Warehousing on System z





Customers Select System z to Meet Critical Business Needs















Companies are recognizing mainframe cost savings

Based on an analysis of actual IT spend and business performance, comparing companies with greater than average mainframe mix vs. less than average mainframe mix...*



44%

lower IT cost per credit card transaction



31%

lower IT cost per consumer loan



25%

lower IT cost per mega watt hour produced



24%

lower IT cost per hospital bed



20%

lower IT cost per airline passenger



26%

lower IT cost per new vehicle



25%

lower IT cost per retail store



23%

lower IT cost per barrel of oil

"...in the long run the marketplace rewards those that make the optimum use of the right computing resources in the right way as evidenced by business performance"

Dr. Howard Rubin, CEO and Founder, Rubin Worldwide



The value of System z to an Enterprise BA & DW Initiative

Timely, Accurate & Secure Access to Information

- Provides faster access to transactional data on System z through co-location
- ✓ Speeds up business decisions / faster access to broader, more detailed data
- ✓ Protects against unauthorized access to data
- ✓ Minimizes data duplication to increase user confidence in the data

Reduced Cost & Complexity

- ✓ Reduces total cost of computing through consolidation/standardization
- ✓ Reduces complexity through a simple, flexible architecture
- ✓ Reduces administration cost up to 50%

Highest Scalability, Availability & Performance

- ✓ Applies the industry's highest availability to mission critical business information
- ✓ Quickly implements cost effective disaster recovery
- ✓ Scales up to more users, out to more functionality and data
- ✓ Drastically improves query response times up to 1000X

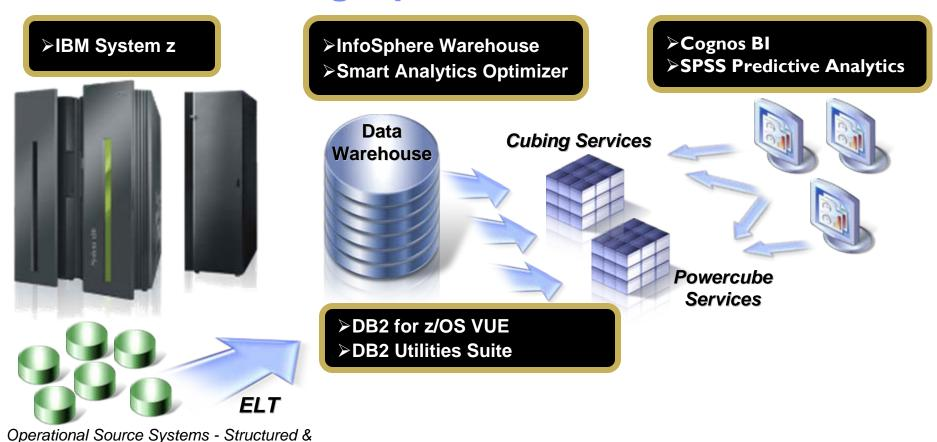
Rapid Deployment & Expansion

- ✓ Provides agility to align strategy with minimal expense and disruption to the business
- Offers a cost effective enterprise solution that can grow incrementally with growing business requirements
- ✓ Flexible deployment options to accommodate unique business needs

© 2011 IDIVI Outporation



End to end Business Analytics & Data Warehousing Solution on a single platform



Flexible deployment options
Smart Analytics System 9600, Cloud Computing, IBM Services

Unstructured Data



IBM Cognos Business Intelligence for Linux on System z

Business Analytics



- Full range of BI capabilities
 - Query, reporting, analysis, dashboarding, realtime monitoring
 - Delivers information where, when and how it is needed
 - Self-service reporting and analysis
 - Automated delivery of information in context
 - Author once, consume anywhere
 - Purpose-built SOA platform that fits client environments and scales easily



IBM SPSS

- Full breadth of predictive analytics
 - Data collection, statistics, data mining, predictive modeling, deployment services...
- Putting prediction in hands of the business
 - Decision Management
- Driving better business outcomes
 - Attract and retain more profitable customers
 - Detect and prevent fraud
 - Improve resource allocation







Other

MS Excel

IBM InfoSphere Warehouse

- Adds core DW and analytics capability to DB2 for z/OS
- Advanced physical database modeling and design
- In-database data movement and manipulation capabilities
- Multidimensional reporting and analysis of data with Cubing Services

Data Warehousing

IBM DB2 Value Unit Edition

Offers the same robust DB2 for z/OS data server at a one-time charge price

Available for eligible net new applications workloads System z

IBM InfoSphere Information Server Profiles, cleanses and integrates information from heterogeneous sources to drive greater business insight faster, at lower cost

Operational Source Systems

IW Design Studio

IBM Smart Analytics Optimizer

Capitalizing on the best of relational and columnar databases

Data Warehousing

What is it?

The IBM Smart Analytics Optimizer is a workload optimized, appliance-like add-on that enables the integration of business insights into operational processes to drive winning strategies. It accelerates select queries, with unprecedented response times.



How is it different

- Performance: Unprecedented response times to enable 'train of thought' analyses frequently blocked by poor query performance.
- Integration: Connects to DB2 through deep integration, providing transparency to all applications.
- Self-managed workloads: queries are executed in the most efficient way
- Transparency: applications connected to DB2 are entirely unaware of the accelerator
- Simplified administration: appliancelike hands-free operations, eliminating many database tuning tasks

Breakthrough Technology Enabling New Opportunities



IBM zEnterprise System

A New Dimension in Computing



Unified management for a smarter system: zEnterprise Unified Resource Manager

Scale out to a trillion instructions per second:
IBM zEnterprise
BladeCenter® Extension
(zBX)

Infrastructure

- The world's fastest and most scalable system:
 IBM zEnterprise™ 196
 (z196)
- Ideal for large scale data and transaction serving and mission critical applications
- Most efficient platform for Large-scale Linux[®] consolidation
- Leveraging a large portfolio of z/OS[®] and Linux on System z applications
- Capable of massive scale up, over 50 Billion Instructions per Second (BIPS)

- Unifies management of resources, extending IBM System z[®] qualities of service end-to-end across workloads
- Provides platform, hardware and workload management
- Z/VSE Z/TPF
- Selected IBM POWER7[®]
 blades and IBM System x[®]
 Blades¹ for tens of
 thousands of AIX[®] and
 Linux applications
- High performance optimizers and appliances to accelerate time to insight and reduce cost
- Dedicated high performance private network

IBM zEnterprise 196: The heart of the new machine The industry's fastest and most scalable enterprise system

Infrastructure

IBM

5.2 GHz superscalar processor

Up to 96 Cores, 1 to 80 configurable for client use

Up to 3 TB RAIM memory

Over 100 new instructions

1.5MB L2 Cache per core, 24MB L3 Cache per processor chip

Cryptographic enhancements

Optional water cooling

Dramatic improvement over IBM System z10™:

For Linux

Up to **60%**

Improvement in performance

for 35%

Less cost

For z/OS

Up to **40%**

Improvement in performance

wit

60%

More capacity

- With no increase in energy consumption
- And even better performance with new software

IBM Smart Analytics System 9600

Unprecedented Value in Deploying New Business Analytics

Flexible Deployment Options

An integrated solution of hardware, software and services that enables customers to rapidly deploy cost effective game changing analytics across their business.

- √Broad Analytic capabilities
- ✓ Powerful Warehouse capabilities
- √Scalable & fully-integrated IBM hardware
- ✓ Set-up services & single point of premium support

What it delivers

- Pre-integrated end to end solution on a single platform
 - Reporting, Analysis, Dashboarding & Data Warehousing
- Reduced total cost of acquisition
 - Competitively priced solution
- Faster time to value
 - Delivered fully integrated/ready to go
- Improved performance
 - Pre-tested and optimized





IBM Smart Analytics Cloud

Flexible Deployment Options

Creates ...

That delivers ...

Smart Analytics Cloud

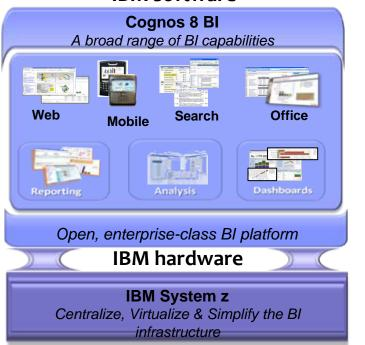
25

A private cloud within the enterprise

A solution for delivering business intelligence to the entire organization

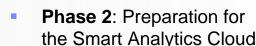
The solution components ...

IBM software



IBM Services

Phase 1: Create
 awareness of, a strategy
 for and a governance
 foundation for BI across
 the organization



- Phase 3: Install the base cloud, integrate into the corporate enterprise and test the cloud use cases
- Phase 4: Educate the enterprise for on-going success with the Smart Analytics Cloud





IBM Professional Services Accelerated Success

- New "how-to" books deliver expertise
 - BI Strategy Book
 - BI on Cloud
 - Bl Redbook
- Workshops to help shape strategy
 - Champion workshops
 - Business Analytics experience
- Services & Training
 - Proven practice workshops, learning assessment and user adoption services
 - Broader portfolio of self-paced training options
- Growth in communities
 - Innovation Center
 - DeveloperWorks, C^3 Blog
 - Twitter, facebook and linked-in



Learn, share and network! Create a profile to grow your

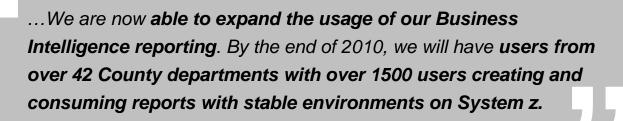
technical skills and connections





Miami-Dade County

Selects IBM System z platform to expand their IBM Cognos 8 BI enterprise infrastructure



—Jaci Newmark, Project Lead, Enterprise Business Intelligence Architecture,
Miami-Dade County

- √11 days to go from distributed to System z deployment model
- ✓ Consolidated multiple BI deployments onto a single platform
- ✓ Consolidate multiple, disparate data sources onto a single platform
- ✓ Ensured 99.999% availability & complete disaster recovery plan

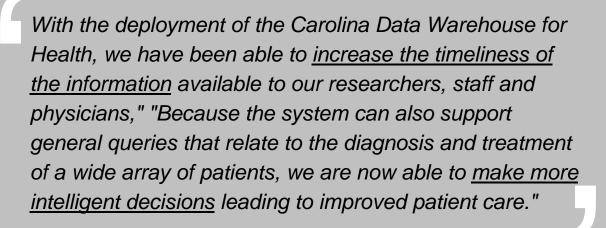






University of North Carolina Health Care

Deploys a hybrid data warehouse solution combining the strengths of InfoSphere and DB2 software on System z and System p platforms



Donald Spencer, MD, MBA, Associate Director of Medical Informatics, UNC Health Care

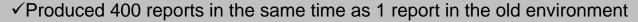








Uses DB2 for z/OS and Cognos 8 BI for Linux on System z



- √ 400 reports ran in 45 minutes as opposed to 1 report in 46 minutes
- ✓ Easily supported 130 concurrent users, as opposed to 8 on the source environment
- ✓ No reports timed out, not one user was rejected. Even when the system slowed down, it remained stable
- √The client would not need to redesign his application to achieve his
 objective of reaching out to a large community
- √This solution helps improve waste control in Belgium by informing producers, consumers and authorities faster and more thoroughly

Jo Coutuer, Senior Business Intelligence Architect, Numius







IBM Cognos BI Total Cost of Ownership Study

Explores the TCO of choosing an x86 based infrastructure vs. System z for a Cognos 8 BI deployment using proven IBM TCO measurement methodology



- ✓ Average savings over 5 years of with a System z deployment: 36%
- ✓ Reduction in high availability costs with System z: 50%
- ✓ System administration savings alone pay for System z investment.







IBM

Blue Insight, The IBM internal Private Analytics Cloud

Our commitment to informed decision making led us to consider private cloud delivery of Cognos via System z, which is the enabling foundation that makes possible +\$25M savings over 5 years.

-IBM CIO Office

- ✓ Consolidated 115 multi-product, departmental BI deployments to 1 Cognos 8 BI on System z
- ✓ Support for our global workforce (2009: 72K, 2010: 130K, 2011: 200K)
- ✓ Realizing value from +60 data sources across IBM
- ✓ Projected \$25M in savings (60% Consolidation, 35% Standardization, 5% Automation



Industry Analysts Agree



"In short, I believe that mainframes are the most modern platforms available in the commercial marketplace today."

Source: Clabby Analytics, Migrate From Mainframe? To What?, Joe Clabby, June 24, 2010

Companies that buy into outdated hype about its complexity fail to realize the potential performance gains associated with mainframe use."

Source: Aberdeen Group, The Fable of Mainframe Complexity, Max Gladstone, May 5, 2010

"Clients wishing to evolve their legacy application portfolios into more-modern technologies and architectures can do so on the IBM mainframe."

Source: Gartner, Mainframe Modernization: When the Platform Is the Solution,
Dale Vecchio, 8 January 2010

The mainframe has long been recognized as a platform with an enviable reputation for reliability, security, and efficiency, Ovum considers that IBM by exploiting these characteristics has produced the next generation of data centre and cloud centre management platforms."

Source: Roy Illsley, Principal Analyst, Ovum





Typical Utilization for Servers

Windows: 5-10% Unix: 10-20% System z: 85-100%

System z can help **reduce** your floor space up to **75%-85%** in the data center





For additional information please visit www.ibm.com/software/data/businessintelligence/systemz/



System z can lower your total cost of ownership, requiring as little as 30% of the power of a distributed server farm running equivalent workloads

The cost of storage is typically three times more in distributed environments





IBM Product Portfolio Business Analytics and Data Warehousing on System z

Business Intelligence

Cognos 10 Business Intelligence

Predictive Analytics

- SPSS Statistics 19
- SPSS Modeler
- SPSS Collaboration and Deployment Services

Data Warehousing

- DB2 for z/OS VUE (Value Unit Edition)
- InfoSphere Warehouse
- Smart Analytics Optimizer

*Solution Edition for Data Warehousing (pricing option)

Data Integration and Movement

- InfoSphere Information Server
- InfoSphere Change Data Capture
- InfoSphere Replication
- InfoSphere Federation
- Global Name Recognition

Master Data Management

InfoSphere Master Data Management Server

InfoSphere Industry Models

 Banking, Insurance, Retail. Telco, Heath Payor, Heath Provider, Financial Markets

Flexible Deployment Options

- IBM Smart Analytics System 9600
- IBM Smart Analytics Cloud
- IBM Services