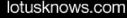
Lotus knows.

Smarter software for a Smarter Planet.

Smarter Collaboration for Strategic Impact Optimising Collaboration Cost Structures

Michael Garbett | Sales Director, Lotus Collaboration, IBM Software Group Worldwide









Optimize Cost Structures:

Lower Total Cost of Ownership (TCO) by 50% by lowering software license,

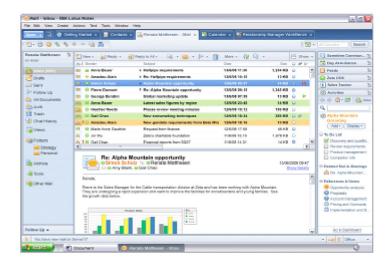
hardware, and operational costs

- Today's customer must reduce TCO by optimizing ALL operating costs and increasing capability
- Customers can achieve these goals with a combination of on-premise, appliance and cloud solutions
- Businesses need open standards that gives them flexibility and choice





🕼 Computer 🔐 🛛 📝 Loton. . 🔠 Indo-- 🖉 (Dynk-- 🥥 (2006-- 🔅 (Indo-- 🔅 (Indo-- 🌸 (Find-- 👘 📢 🖓 Ton Jap 20, Indd (Phi

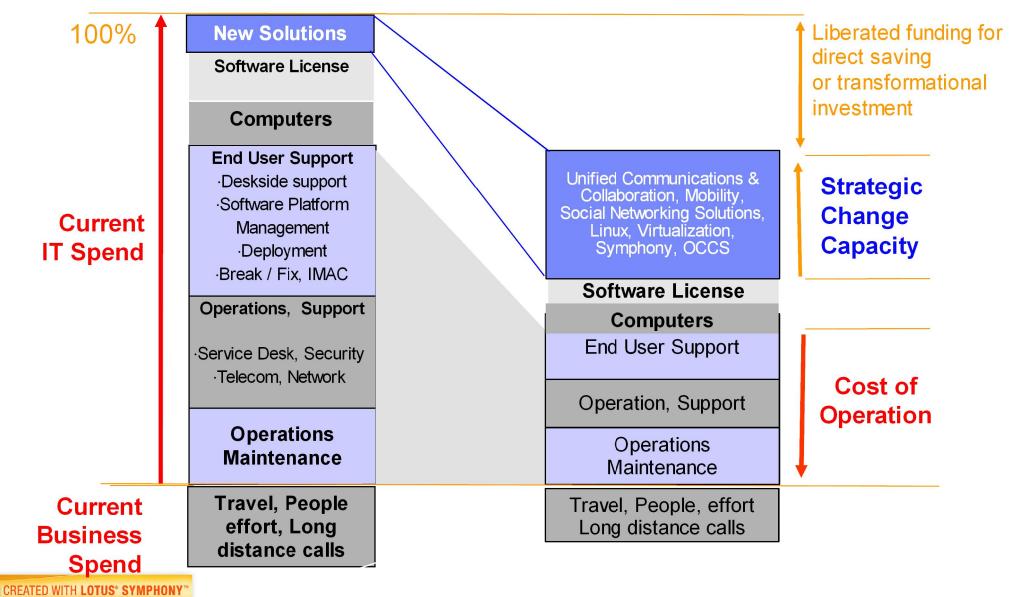


Can your business reduce costs yet optimize the way people work?

CREATED WITH LOTUS® SYMPHONY



Our approach is to reduce costs to put clients on a strategic path to growth Save on Software License, Operational, Infrastructure costs



lotusknows.com

iem 😽

IBM Project Liberate

We have helped more than 600 customers free up around \$3.5B in their IT budget over the last 3 years worldwide by advising them how to buy differently from Microsoft

Customers with Microsoft Enterprise Agreements might be able to save up to **40% or more** on the cost of their renewal through this "no-charge" evaluation of their current Enterprise Agreement. <u>File Edit View D</u>ocument <u>T</u>ools <u>W</u>indow <u>H</u>elp

Project Liberate: An IBM complimentary Consulting Engagement to help customers understand alternatives when negotiating a Microsoft Enterprise Agreement

ALC: NOT TO MAKE AN A COMPANY

Reduce software license expenses

Case studies from Project Liberate engagements show ways to reduce Microsoft software licensing costs without changing the Microsoft products you use today (<u>www.ibm.com/software/info/liberate</u>)

contact ID: liberate@us.ibm.com



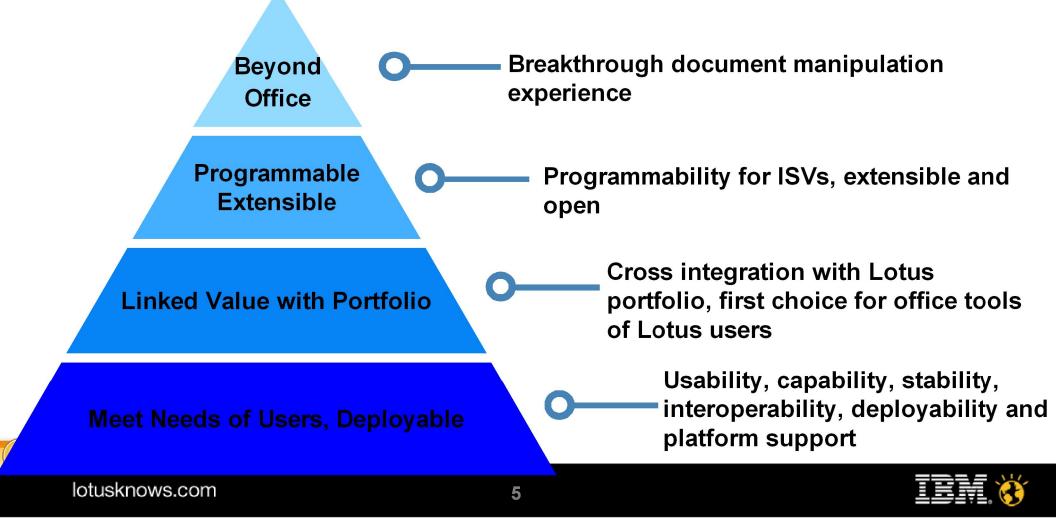




Lotus Symphony: more than just free

Lotus Symphony is part of a long-term, key investment strategy by IBM

- · Promote use of ODF to help facilitate innovation in market
- Long term: Advance IBM's position as market leader in new, dynamic models for document creation and manipulation



Reduce Your Costs with Lotus Symphony

FREE Lotus Symphony® office productivity suite

Over 12 million seats in the market



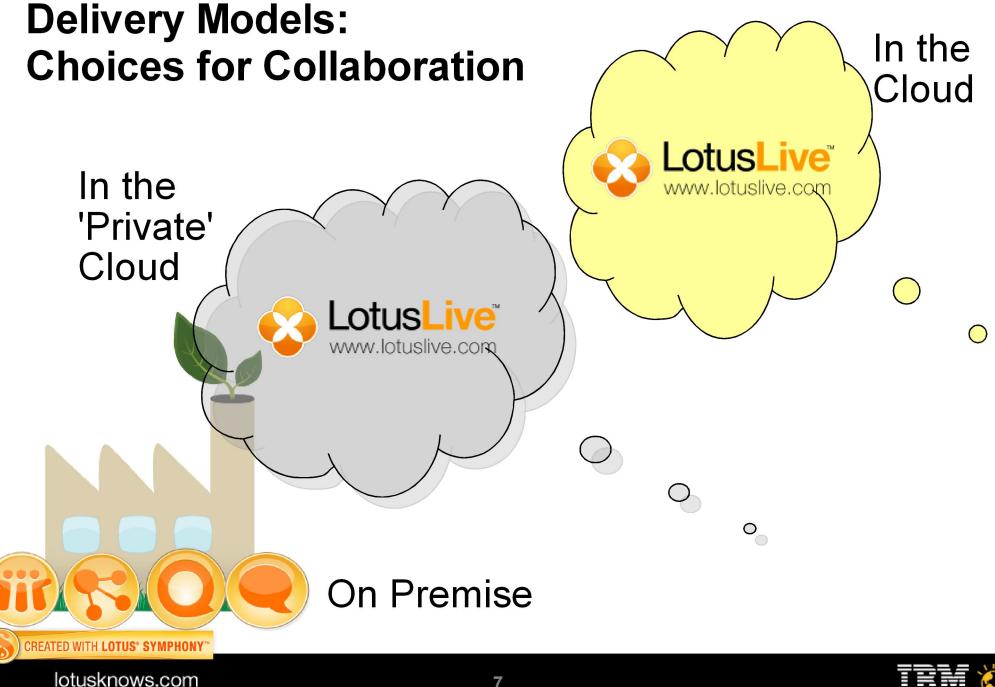
Why pay for commoditized software when you don't have to?

Would you like to better use your IT Budget to drive innovation?

End-Users	Lotus Symphony	Microsoft Office
100	\$0	\$36,900
500	\$0	\$184,500
1000	\$0	\$369,000
5000	\$0	\$1,845,000
25000	\$0	\$9,225,000
50000	\$0	\$18,450,000







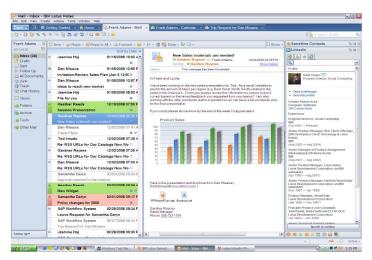




Strong focus on TCO

Lotus. Notes. 8.5

Improvement in CPU Efficiency



lotusknows.com



Bandwidth

Fewer Servers

to Manage

Disk Savings



Domino 8.5 projected upgrade savings for one customer

\$1.4m in annual TCO savings (a 23% reduction) through centralization, server reduction and modernization of Lotus Notes and Domino Software. 70,000 user installation.

Reduced System Management "FTE" Costs Annual TCO Savings \$1,100,000 Reduced Hardware "Servers" and Data Storage Costs Annual TCO Savings \$213,986

> Reduced Data Center Operation Costs Annual TCO Savings \$116,220

> Reduced Collaboration Software Costs Annual TCO Savings \$??

Reduced "Office" Software Costs through Lotus Symphony TCO Savings \$21,000,000

CREATED WITH LOTUS® SYMPHONY

lotusknows.com







Lotus Notes & Domino Hardware Savings

- Lotus Domino 8.5.x provides efficient use of resources, and greater scalability and consolidation capabilities
 - Storage, CPU, I/O

Customer study findings

- Organizations noted that a key driver was to control storage related costs
 - 60% reduction of storage assets
 - 30% reduction of growth of storage assets
 - 20 40% reduction of storage administration costs
- Organizations saw the upgrade as an opportunity to better manage & consolidate environments
 - 25% capital cost savings
 - 23% capacity freed through consolidation
- IBM saved \$2 million in 2008 for storage acquisition costs alone
 - Only with compression enabled (DAOS was not enabled at that point)









Lotus Notes & Domino Hardware Savings Example

- In this conservative case, a 10,000 employee organization can save:
 - 2 servers and 1.8 Terabytes of disk space

	Mail users per CPU	Number of servers	Server savings	Mail quota	Equivalent disk space used (Gb)	Disk space savings
Domino 6.5	900	6	N/A	500	4547	0
Domino 8.5	1300	4	2	500	2728.2	1818.8

- Further savings are recognized via:
 - Less data to backup and store
 - Less network traffic
 - Less administration required





Lotus Notes & Domino Administration Savings

- Reduce administration costs (labor intensive) through:
 - Server consolidation
 - Reduced storage tasks
 - Automated administrative tasks
 - Pro-active configuration analysis
 - Improved client

Real-world savings:

A customer that was spending 2 ¹/₂ hours per day recovering passwords now spends a total of 10 minutes on the same tasks!

Customer study findings:

- Organizations were able to achieve savings in a number of areas
 - 20% operational cost savings for problem resolution
 - 30% reduction of IT time spent on messaging problem resolution
 - 10% operational cost savings for end user security
 - 25% reduction of IT time spent on end user messaging security
 - 20 40% reduction of time spent on storage administration





Lotus Notes & Domino Compatibility & Open Standards



- Maintaining compatibility with applications and infrastructure protects customer investments, and avoids additional cost
- Lotus Notes & Domino leverages existing hardware in many cases
 - Avoids 'rip & replace' unlike Microsoft Exchange 2007
- Lotus Notes & Domino applications built years ago continue to run
 - Build once, significant ROI!

Customer study findings:

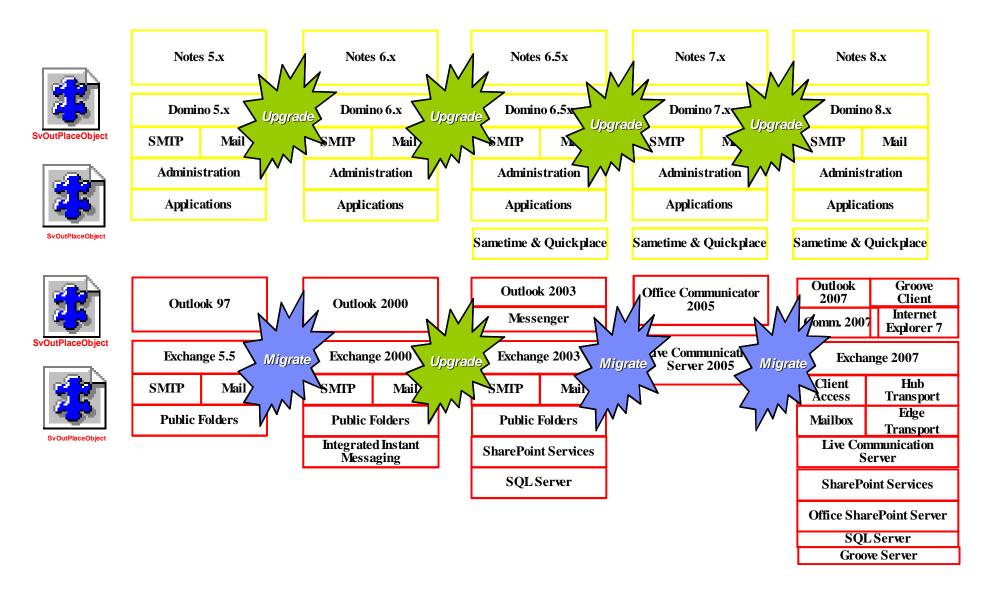
- The new XPages capability allows flexibility in design AND deployment, saving development time
- 15% reduction in costs related to messaging application development "...the commitment Lotus puts into backwards compatibility is a huge cost savings - we haven't had to rewrite anything. We have applications I wrote ten years ago that we still use today."
 Troy Fulkerson, Director of Information Technology, Kentucky Baptist Convention

Lotusphere 2010 13






Versus the competition's history of rip & replace....



Lotusphere 2010 14





Upgrading (Migrating!) Exchange from version to version is expensive...

Osterman Research says "Exchange 2007 is a big jump" *

"The cost is non-trivial. The analyst firm has built a cost model that demonstrates the cost of migrating to Exchange 2007 for a 5,000-seat organization can be as high as **\$244 per user**. Even when amortized over a three-year period, the average cost of an Exchange 2007 migration can be \$6.79 per seat per month for a 5,000-seat organization. This is a high-cost departure from how most open source companies charge, which is a subscription that entitles users to upgrade for free."

....and also very time consuming!!

"At TechEd 2009, keynote presenter **Bill Veghte**, senior vice president for the Windows business, said companies testing Vista should stop and move to testing Windows 7. The same advice was repeated for users who have not yet moved to Exchange 2007; they were told to skip it and wait for 2010." **

* Source: InfoWorld interview with Michael Osterman, June 2007

* Source: Network World, May 14, 2009







"\$244 per user to upgrade my email system?!"

Consider this:

Analysts have stated that the typical cost to migrate to a <u>completely different</u> email system is \$282 per user. *

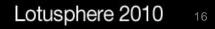
Bottom line - Every Exchange "upgrade" costs as much as a migration!

VS. low cost, low-stress Notes upgrades...

The typical upgrade cost that Forrester Research provided as a baseline value in the new Notes 8.5 Total Economic Impact Calculator (more in a moment...) is just **\$50** per user. **



* Source: Ferris Research Report #400 Email Migration Costs, December 2003 ** Source: Forrester Research TEI of ND 8.5 November 2009





Forrester: Knowing your costs is the first step to cost reduction

JUNE 21, 2009

Calculating The Fully Loaded Costs Of Corporate Email: It's Bigger Than You Think



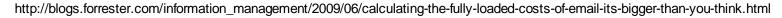
by Ted Schadler

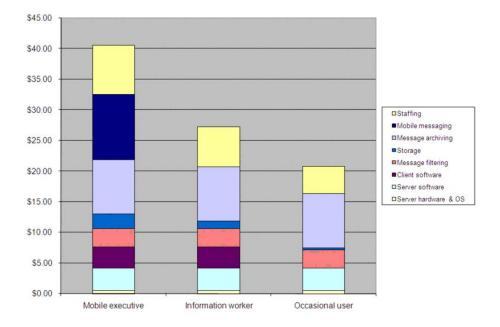
Since colleague <u>Chris Voce</u> and I published a pair of reports on corporate email in the cloud (one on the <u>infrastructure and operations</u> and one on the <u>cost of running email on-premises or in the cloud</u>), we have had dozens of discussions with our clients accompanied by detailed cost analyses of the true cost of running email on-premises versus running it in the cloud.

While the cloud-based cost of email is pretty transparent (many providers, including Microsoft and Google, publish their per-user per-month costs), the cost of running email on-premises is often a big mystery to everyone, including most CIOs. The big challenge is that the costs are spread throughout the budget: some in the hardware budget, some in the software budget, some in the storage budget, some in the cost of capital budget, some in the staffing budgets, and so on.

After dozens of these discussions and after a survey of 53 information & knowledge management professionals to ask about the cost of email, it is abundantly clear that few firms know their true cost of running email on-premises. And this matters if you're considering a move to cloud-based email.

But it an accurate calculation of on-premises email also matters if you are contemplating upgrading your email to a more current version that might support cheaper storage, higher automation, or reduced email database size due to eliminating redundant copies of attachments. You can compare your current costs against the fully loaded costs of the new system with its higher efficiencies.









Cost Categorization

This is Forrester's estimate of the cost per user, per month for a typical enterprise to provide on-premise messaging to 15,000 users. It is not vendor specific - it could be Notes/Domino, it could be Exchange/Outlook.

Note that the model assumes *user segmentation* – one size does not fit all in most organizations...

			V		
		Mobile Executives	Information Workers	Occasional Users	
	Server hardware & OS	\$0.52	\$0.52	\$0.52	
In this context, "archiving" is	Server software	\$3.61	\$3.61	\$3.61	
compliance or	Client software	\$3.49	\$3.49	\$0.00	
journaling, not storage mgmt.	Storage	\$2.40	\$1.23	\$0.34	
		evices can ficantly \$2.99	\$2.99	\$2.99	
	Message archiving increase	se costs \$8.89	\$8.89	\$8.89	
	Mobile messaging	\$10.68	\$0.00	\$0.00	
	Staffing	\$7.99	\$6.53	\$4.47	
	Total	\$40.57	\$27.26	\$20.83	

Setting aside mobile (all users don't need it...) and archiving (many customers don't do it...), staffing is generally the largest cost of operating messaging infrastructure



Forrester Calculator: Determine TCO Reduction resulting from upgrade to Notes Domino 8.5

C D E F	G H I	J K	L M	N	O P	B C D	E	F	G	Н	I	J	К	L M	
		- 2				INPUTS - ORGANIZATI	ON DESCRIPTION						O Re	turn To Top	
									•						
						Industry									
		FO	DRRESTER		IBM.	Current Notes/Dor	nino Platform		<u> </u>						
						Server		1	🚽 Inpι	nt 🖾			6.	5	
					-	Client							6.	5	
						Total number of cl	t migrated to 8.5		basel	ine	/		10,000	v	
			Interactive I	Model of T	The Total				cos	S			1007		
			Economic I			Number of servers			000				1008	6	
			Notes/Dom			Percent or serve	ers migrated to 8.5						1005	*	
									~						
						INPUTS - BASELINE EI	NVIRONMENT						O Re	turn To Top	
	1111.10					Cost 1: Existing mo	nthly cost per client							-	
				-		The current monthly of	cost includes the cost to	support and run your e	existing collaboration en	rironment				-	
				START		Current per user n	nonthly cost - baseline e	environment					2	0	
	ALL DE LE DE			onart		Do you currently arch	ive?						No		
	the have-						f cost - baseline environ	ment							
					Notes/Domino Migration									2	
			Learn	more about r	votes/Domino wigration		e and OS (includes cost (includes cost of annu			tor suppling 9	5)		3%	/o /	5% 21%
and a second sec							(includes the cost of annu				.5)		16%		21%
	and a second						hardware and software						79	6	10%
						Filtering (cost of	f 3rd party software for f	iltering spam or junk er	nail)				79	6	10%
							stration and operation c						27%	<mark>6</mark>	34%
B C D FINANCIAL SUMMARY	E F	G H	4 I		J K Return To Top				s Domino Environment	H	I	j Ris	K K Sk-Adjusted	L	
FINANCIAL SUMMARY	E F	GH	1 I	s <u>Ris</u>		Staffing (admini		ost of running the Note	s Domino Environment	H	I	j Ris		6 L \$503,250	34%
FINANCIAL SUMMARY Learn about risk adjustments Based on interviews with 7 existing customers which had r	E F migrated all or pa	GH	nancial result	s Ris	Return To Top sk-adjusted Calculation 165%	B C		ost of running the Note	s Domino Environment	H 00	I	J Ri:			34% M
FINANCIAL SUMMARY Learn about risk adjustments	E F migrated all or pate organization, a	G H	ROI period (months)	s Ris	Return To Top sk-adjusted Calculation 165% 14.0	B C Total initial costs Year 1 Total Costs		ost of running the Note	s Domino Environment	H) Ria			34% M Monthly \$
FINANCIAL SUMMARY Learn about risk adjustments Based on interviews with 7 existing customers which had i 8.5, Forrester constructed a TEI framework for a composit	te organization, a		ROI period (months) costs (PV)	s Ris	• Return To Top • Return To Top • 165% • 14.0 • 457,500 • 1,210,799	B C Total initial costs Year 1 Total Costs Year 2 Total Costs		ost of running the Note	s Domino Environment	H 000 00 00 00 00 \$0 \$0 \$0 \$0		j Ri:		Annual \$0 \$0	34% M Monthly \$ \$
FINANCIAL SUMMARY Learn about risk adjustments Based on interviews with 7 existing customers which had i 8.5, Forrester constructed a TEI framework for a composit	te organization, a Calc		ROI costs (PV) enefits (PV) PV)	s Ris	Return To Top sk-adjusted Calculation 165% 14.0 457,500	B C Total initial costs Year 1 Total Costs		ost of running the Note	s Domino Environment	H 00 Monthly 50 \$0		j Ris		Annual \$0	34% M Monthly \$ \$
FINANCIAL SUMMARY Learn about risk adjustments Based on interviews with 7 existing customers which had i 8.5, Forrester constructed a TEI framework for a composit	te organization, a Calc		ROI costs (PV) enefits (PV) PV)	s Ris	• Return To Top • Return To Top • 165% • 14.0 • 457,500 • 1,210,799	B C Total initial costs Year 1 Total Costs Year 2 Total Costs		ost of running the Note	s Domino Environment	H 000 00 00 00 00 \$0 \$0 \$0 \$0] Rit		Annual \$0 \$0 \$0	34% M Monthly \$ \$
FINANCIAL SUMMARY Learn about risk adjustments Based on interviews with 7 existing customers which had 8.5, Eorrester constructed a TEI framework for a composit (ROI) analysis illustrating the financial impact areas.	te organization, a Calc based	on optimize	ROI beriod (months) costs (PV) enefits (PV) PV)		• Return To Top • Return To Top • 165% • 14.0 • 457,500 • 1,210,799	B C Total initial costs Year 1 Total Costs Year 2 Total Costs Year 3 Total Costs Year 1 Total Benefits		ost of running the Note	s Domino Environment	H Monthly 00 \$0 50 \$0 50 \$0 40 \$40,320		J Rif		Annual \$0 \$0 \$0 Annual \$456,422	Monthly Monthly S S Monthly \$38,03
FINANCIAL SUMMARY Learn about risk adjustments Based on interviews with 7 existing customers which had 8.5, <u>Forrester</u> constructed a TEI framework for a composit (ROI) analysis illustrating the financial impact areas.	te organization, a Calc based	on optimize	ROI beriod (months) costs (PV) enefits (PV) PV)		• Return To Top • Return To Top • 165% • 14.0 • 457,500 • 1,210,799	B C Total initial costs Year 1 Total Costs Year 2 Total Costs Year 3 Total Costs Year 3 Total Costs Year 2 Total Benefits Year 2 Total Benefits		ost of running the Note	s Domino Environment	H Monthly 30 \$0 50 \$0 50 \$0 50 \$0 50 \$0 50 \$0 50 \$0 50 \$0 540,320 544,54				Annual \$0 \$0 \$0 Annual \$456,422 \$504,306	34% M Monthly \$ \$ \$ Monthly \$38,0; \$42,02
FINANCIAL SUMMARY Learn about risk adjustments Based on interviews with 7 existing customers which had to 8.5. Forrester constructed a TEI framework for a composite (ROI) analysis illustrating the financial impact areas. Discount rate used 1 Non-Risk Adjusted 1	te organization, a Calc based ^{10%} Notes/Domin	on optimize			O Return To Top sk-adjusted Calculation 165% 14.0 457,500 1,210,799 753,299	B C Total initial costs Year 1 Total Costs Year 2 Total Costs Year 3 Total Costs Year 1 Total Benefits		ost of running the Note	s Domino Environment	H Monthly 30 \$0 50 \$0 50 \$0 50 \$0 50 \$0 50 \$0 50 \$0 50 \$0 540,320 544,54				Annual \$0 \$0 \$0 Annual \$456,422	34% M Monthly \$ \$ \$ Monthly \$38,0; \$42,02
FINANCIAL SUMMARY Learn about risk adjustments Based on interviews with 7 existing customers which had to 8.5. Forester constructed a TEI framework for a composite (ROI) analysis illustrating the financial impact areas. Discount rate used 11 Non-Risk Adjusted Description Total costs	te organization, a Calc based	on optimize	ron costs (PV) costs (PV) ed conment	5,000	• Return To Top • Retu	B C Total initial costs Year 1 Total Costs Year 2 Total Costs Year 3 Total Costs Year 3 Total Costs Year 2 Total Benefits Year 2 Total Benefits		ost of running the Note	s Domino Environment	H Monthly 30 \$0 50 \$0 50 \$0 50 \$0 50 \$0 50 \$0 50 \$0 50 \$0 540,320 544,54	CF	0		Annual \$0 \$0 \$0 Annual \$456,422 \$504,306	34% M Monthly \$ \$ \$ Monthly \$38,03 \$42,02
FINANCIAL SUMMARY Learn about risk adjustments Based on interviews with 7 existing customers which had r 8.5, <u>Forrester</u> constructed a TEI framework for a composit (ROI) analysis illustrating the financial impact areas. Discount rate used 1 Non-Risk Adjusted Description	te organization, a Calc based Notes/Domin	on optimize	ed constraints costs (PV) onefits (PV) PV) ed conment	5,000 F	O Return To Top 165% 14.0 457,500 1,210,799 753,299 - 450,000 283,553 833,553 833,553	B C Total initial costs Year 1 Total Costs Year 2 Total Costs Year 3 Total Costs Year 3 Total Costs Year 2 Total Benefits Year 2 Total Benefits		ost of running the Note	s Domino Environment	H Monthly 50 \$0 50 \$0 50 \$0 50 Monthly 40 \$40,320 00 \$44,57 544,57	CF	O Idly:		Annual \$0 \$0 \$0 Annual \$456,422 \$504,306	34% M Monthly \$ \$ \$ Monthly \$38,03 \$42,02
FINANCIAL SUMMARY Learn about risk adjustments Based on interviews with 7 existing customers which had r 8.5, Forrester constructed a TEI framework for a composit (ROI) analysis illustrating the financial impact areas. Discount rate used 1 Non-Risk Adjusted Discount rate used 1 Non-Risk Adjusted Discount rate used 1 Total costs Total costs Total costs Total costs Total costs Total (non -Risk-adjusted) ROI	te organization, a Calc based Notes/Domin Initial 495,000	on optimize	ed constraints costs (PV) onefits (PV) PV) ed conment	5,000 F	O Return To Top sk-adjusted Calculation 165% 14.0 457,500 1,210,799 753,299 ev 450,000 283,533 833,533 185%	B C Total initial costs Year 1 Total Costs Year 2 Total Costs Year 3 Total Costs Year 2 Total Benefits Year 3 Total Benefits Year 3 Total Benefits		ost of running the Note	s Domino Environment	H Monthly 50 \$0 50 \$0 50 \$0 50 Monthly 40 \$40,320 00 \$44,57 544,57	CF	O Idly:	sk-Adjusted	Annual \$0 \$0 \$0 \$0 Annual \$456,422 \$504,306 \$504,566	34% M Monthly \$ \$ \$ \$ \$ \$ \$ \$ \$ \$ \$ \$ \$ \$ \$ \$ \$ \$ \$
FINANCIAL SUMMARY Learn about risk adjustments Based on interviews with 7 existing customers which had r 8.5, <u>Forrester</u> constructed a TEI framework for a composit (ROI) analysis illustrating the financial impact areas. Discount rate used 1 Non-Risk Adjusted Discount rate used 1 Non-Risk Adjusted Description Total costs Total benefits Total conts Total conts Total conts Total penefits Total (non -Risk-adjusted) ROI Payback period (months)	te organization, a Calc based Notes/Domin Initial 495,000	on optimize	ed constraints costs (PV) onefits (PV) PV) ed conment	5,000	O Return To Top 165% 14.0 457,500 1,210,799 753,299 - 450,000 283,553 833,553 833,553	B C Total initial costs Year 1 Total Costs Year 2 Total Costs Year 3 Total Costs Year 3 Total Costs Year 2 Total Benefits Year 2 Total Benefits		ost of running the Note	s Domino Environment	H Monthly 50 \$0 50 \$0 50 \$0 50 Monthly 40 \$40,320 00 \$44,57 544,57	CF Frier locume	O dly: nted &		Annual \$0 \$0 \$0 \$0 Annual \$456,422 \$504,306 \$504,566	34% M Monthly \$ \$ \$ \$ \$ \$ \$ \$ \$ \$ \$ \$ \$ \$ \$ \$ \$ \$ \$
FINANCIAL SUMMARY Learn about risk adjustments Based on interviews with 7 existing customers which had r 8.5, Forrester constructed a TEI framework for a composit (ROI) analysis illustrating the financial impact areas. Discount rate used 1 Non-Risk Adjusted Discount rate used 1 Non-Risk Adjusted Discount rate used 1 Total costs Total costs Total costs Total costs Total costs Total (non -Risk-adjusted) ROI	te organization, a Calc based Notes/Domin Initial 495,000	on optimize	ed constraints costs (PV) onefits (PV) PV) ed conment	5,000	O Return To Top sk-adjusted Calculation 165% 14.0 457,500 1,210,799 753,299 ev 450,000 283,533 833,533 185%	B C Total initial costs Year 1 Total Costs Year 2 Total Costs Year 3 Total Costs Year 2 Total Benefits Year 3 Total Benefits Year 3 Total Benefits		ost of running the Note	s Domino Environment	H Monthly 50 \$0 50 \$0 50 \$0 50 Monthly 40 \$40,320 00 \$44,57 544,57	CF	O dly: nted &	sk-Adjusted	Annual \$0 \$0 \$0 \$0 Annual \$456,422 \$504,306 \$504,566	34% M Monthly \$ \$ \$ \$ \$ \$ \$ \$ \$ \$ \$ \$ \$ \$ \$ \$ \$ \$ \$
FINANCIAL SUMMARY Learn about risk adjustments Based on interviews with 7 existing customers which had r 8.5, Forrester constructed a TEI framework for a composit (ROI) analysis illustrating the financial impact areas. Discount rate used 1 Non-Risk Adjusted Discount rate used 1 Non-Risk Adjusted Discount fate used 1 Non-Risk Adjusted Total costs Total costs Total costs Total costs Total costs Total condition ROI ROI Payback period (months)	te organization, a Calc based Notes/Domin Initial 495,000	on optimize	ed onnent onents (PV) onnent onnent	5,000 F 3,316 1, 214%	O Return To Top sk-adjusted Calculation 165% 14.0 457,500 1,210,799 753,299 ev 450,000 283,533 833,533 185%	B C Total initial costs Year 1 Total Costs Year 2 Total Costs Year 3 Total Costs Year 2 Total Benefits Year 3 Total Benefits Year 3 Total Benefits		ost of running the Note	s Domino Environment	H Monthly 50 \$0 50 \$0 50 \$0 50 Monthly 40 \$40,320 00 \$44,57 544,57	CF Frier locume	O dly: nted &	sk-Adjusted	Annual \$0 \$0 \$0 \$0 Annual \$456,422 \$504,306 \$504,566	34% M Monthly \$ \$ \$ \$ \$ \$ \$ \$ \$ \$ \$ \$ \$ \$ \$ \$ \$ \$ \$
Elearn about risk adjustments Learn about risk adjustments Based on interviews with 7 existing customers which had i 8.5, Eerrester constructed a TEI framework for a composit (ROI) analysis illustrating the financial impact areas. Discount rate used 1 Non-Risk Adjusted 1 Total costs	le organization, a Calc based 10 ⁷⁸ Notes/Domin Initial 495.000 -11,160	on optimize no 8.5 envir	r 3 Total	5,000	O Return To Top sk-adjusted Calculation 165% 14.0 457,500 1,210,799 753,299 282,533 833,533 185% 13.0	B C Total initial costs Year 1 Total Costs Year 2 Total Costs Year 3 Total Costs Year 3 Total Costs Year 3 Total Benefits Year 3 Total Benefits Year 3 Total Benefits Year 3 Total Benefits	b b b b b b b b b b b b b b b b b b b	E F Non-Risk Ac	s Domino Environment	H Monthly b0 \$00 00 \$00 00 \$00 40 \$40,320 40 \$44,57	CF Frier ocume "tunea	O odly: nted & able"	sk-Adjusted	Annual \$0 \$0 \$0 \$456,422 \$504,306 \$504,566	Monthlyy \$4202 \$42,04
FINANCIAL SUMMARY Learn about risk adjustments Based on interviews with 7 existing customers which had i 8.5, Eorrester constructed a TEI framework for a composit (ROI) analysis illustrating the financial impact areas. Discount rate used 1 Non-Risk Adjusted 1 Total costs Total benefits Total costs Total benefits Total costs Total benefits	le organization, a Calc based Notes/Domin 10% Notes/Domin 111161 1495,000 -111,160 Year 1 503,250 456,422	on optimize no 8.5 envir	r 3 Total 04,566 1,465	5,000 F 3,316 1, 3,316 1, 214% F 5,250 - , 2,285 1, 2,295 1,	O Return To Top sk-adjusted Calculation 165% 14.0 457,500 1210,799 753,299 PV 457,500 13.0	B C Total initial costs Year 1 Total Costs Year 2 Total Costs Year 3 Total Costs Year 2 Total Benefits Year 3 Total Benefits Year 3 Total Benefits	D Cost	E F Non-Risk Ac	s Domino Environment justed Annual Annual Annual Sta3,1 Sta3,4 Sta4,5 St	H Monthly 50 \$0 50 \$0 50 \$0 Monthly 40 \$40,320 00 \$44,57 544,57 10 \$44,57 10 \$45,57 10 \$45,57 10 \$45,57 10 \$44,57 10 \$45,57 10 \$	CF Frier locume "tunea	O dly: nted & able"	14 mo	Annual \$0 \$0 \$0 \$0 Annual \$456,422 \$504,306 \$504,566 \$504,566 annth(s)	Monthly % % % % % % % % % % % % %
FINANCIAL SUMMARY Learn about risk adjustments Based on interviews with 7 existing customers which had i 8.5, Eerregter constructed a TEI framework for a composit (ROI) analysis illustrating the financial impact areas. Discount rate used 1 Discount rate used 1 Non-Risk Adjusted Discription Total costs Total costs Total benefits Total costs Total costs Total benefits Total costs Total cost Total costs	te organization, a Calc based Notes/Domin 495,000 -11,182	on optimize no 8.5 envir	r 3 Total 04,566 1,465	5,000 F 3,316 1, 3,316 1, 214% F 5,250 - , 2,285 1, 2,295 1,	O Return To Top sk-adjusted Calculation 165% 14.0 457,500 1,210,799 753,299 PV 457,500 13.0 PV 457,500 13.0 PV 457,500 11,0 753,299	B C Total initial costs Year 1 Total Costs Year 2 Total Costs Year 3 Total Costs Year 3 Total Costs Year 3 Total Benefits Year 3 Total Benefits Year 3 Total Benefits Year 3 Total Benefits	D D Cost \$495,000	E F Non-Risk Ac Benefit Diff \$40,320 (\$4	s Domino Environment	H Monthly b0 \$00 00 \$00 00 \$00 40 \$40,320 40 \$44,57	CF Frier ocume "tunea s503.250	O ndly: nted & able" Benefit \$38,036 \$76,070.40	sk-Adjusted	Annual \$0 \$0 \$0 \$456,422 \$504,306 \$504,566	Monthlyy \$4202 \$42,04
FINANCIAL SUMMARY	le organization, a Calc based Notes/Domin 10% Notes/Domin 111161 1495,000 -111,160 Year 1 503,250 456,422	on optimize no 8.5 envir	r 3 Total 04,566 1,465	5,000 F 3,316 1,1,316 1,214 214% F 5,250 4 5,250 4 1,2245 1,2285	O Return To Top sk-adjusted Calculation 155% 14.0 457,500 1,210,799 753,299 753,299 - 450,000 283,653 833,653 185% 13.0 - 9V 457,500 210,799 753,299	B C Total initial costs Year 1 Total Costs Year 2 Total Costs Year 3 Total Costs Year 3 Total Costs Year 3 Total Benefits Year 3 Total Benefits Year 3 Total Benefits Year 3 Total Benefits	D Cost \$495,000	E F Non-Risk Ac	s Domino Environment	H 000 00 \$00 00 \$00 00 \$00 00 \$00 00 \$00 76 \$44,57 76 \$44,57	CF Frier locume "tunea \$503,250	O idly: nted & able" Benefit \$38,035	Difference F (\$465,215)	Annual \$0 \$0 \$0 \$0 Annual \$456,422 \$504,306 \$504,566 """""""""""""""""""""""""""""""""""	Monthly \$ \$ Monthly \$38.00 \$42.04

Lotusphere 2010 19

CREATED WITH LOTUS' SYMPHONY"





Forrester Research: 147% ROI for Upgrading to Notes and Domino 8.5

Webcast Replay and Forrester Case Study Report on Lotus Notes/Domino V8.5 Economic Benefits



- Payback period only 12 months!
- Get the webcast and white paper on ibm.com/lotus/notes





User segmentation – what is it and why?

• Simply, user segmentation is recognizing what each of us already knows when it comes to selecting tools: *Pick the right tool for the job.*





User Segment Definitions and Examples



Knowledge Worker

Individuals whose work effort is centered around creating, using, sharing and applying knowledge and information.

Sample Professions

Software Engineer Architect Electrical Engineer Biologist Lawyer Doctor Teacher

Actor Writer CEO HR Manager Property Manager

Task Worker

Individuals whose day to day efforts focus on completing repeatable specialized tasks.

Sample Professions

Clerks Secretaries Tellers Customer Service Reps Telemarketer Cashier Real Estate Agent Travel Agent

Nurse Police Fireman

repeata

Boundary Worker



Individuals who typically work in the field and interact directly with the public or employees of other companies – extending the physical "boundary" of their company walls. Tends to "work with hands" or in primary/secondary industry

Sample Professions

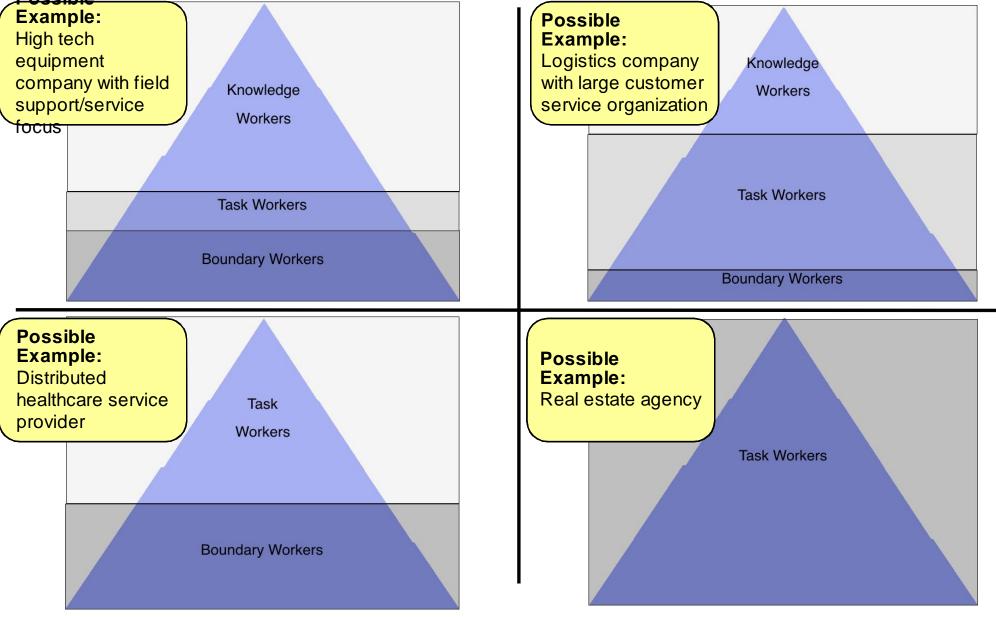
Construction Worker Electrician Steam fitter Pipe Fitter Mason <u>Plummer</u> HVAC Installer Mechanic Framer Assembly Line Worker Textile Cut & Sew







One distribution does not fit all!

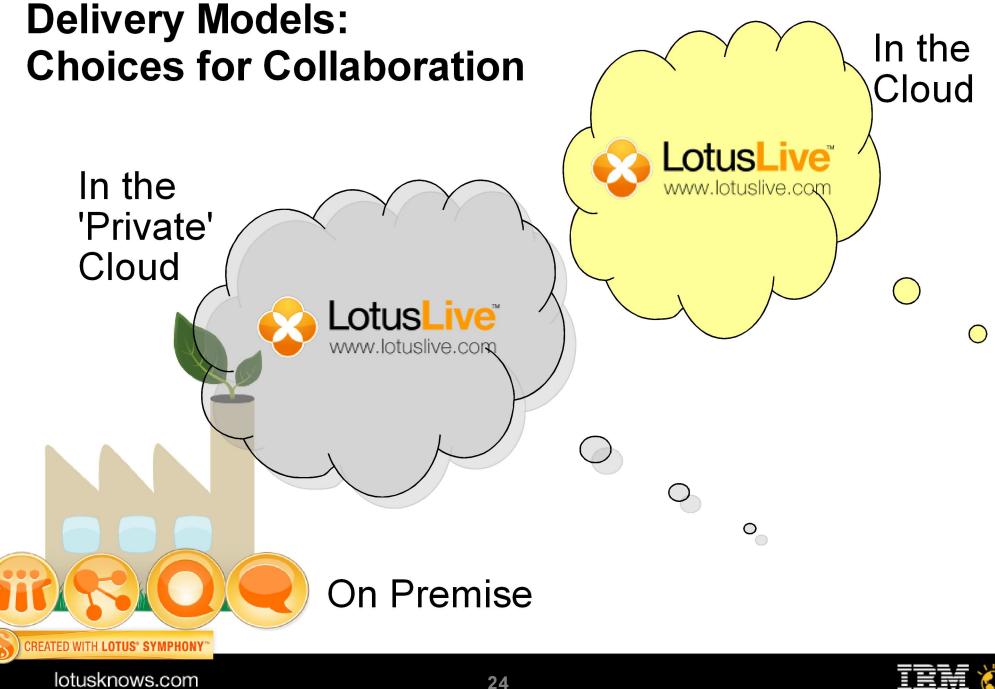


Lotusphere 2010 23

CREATED WITH LOTUS" SYMPHONY"









(

LotusLive Solutions: Cloud Based Collaboration

Web Conferencing

Collaboration

LotusLive Meetings

Full-featured Web conferencing service includes polling, hand raising, record & playback.

1 LotusLive Events

Internet-based event capabilities. Provides tools to create & manage webinars.

LotusLive Engage

An integrated suite of Web collaboration and business networking solutions including:

On line Meetings File sharing Instant Msg Activities

Survey Forms Charts Profiles and Contacts

LotusLive **Connections**

An integrated suite of Web collaboration and business networking solutions including: Profiles and Contacts Files Instant Messaging Activities



LotusLive Notes (Lotus Notes Hosted Messaging)



eMail

Full-featured. dedicated hosted Email service.

Additional Add-ons

LotusLive Mobile for Blackberry LotusLive Sametime IM

LotusLive iNotes (Multi Tenent)



Web-based Email service with group calendar & shared contacts.



lotusknows.com





Summary

- Cost Optimization needs to be driven through the utilization of several methods
- Project Liberate: Optimize your MS Licnesing cost through FREE IBM consulting service
- IBM Lotus Symphony: Open standards based alternative to MS Office
- Optimization of On Premise collaborative solutions: Migrate to ND 8.5!
- Through end user segmentation study, determine if LotusLive cloud based solutions may be the right delivery model for a subset of your end users
- Many customers end up a with a Hybrid of On Premise and Cloud
- IBM Lotus can help you with this cost reduction analysis.






Clients of the Future

- IBM Lotus is offering USB Mini Clients, Netbook Solutions, Open Customizable Clients, Virtual Clients & Mobile Clients
- Link to Software as a Service, Appliances, on-premise systems
- Alternative Client stacks with Linux and Mac

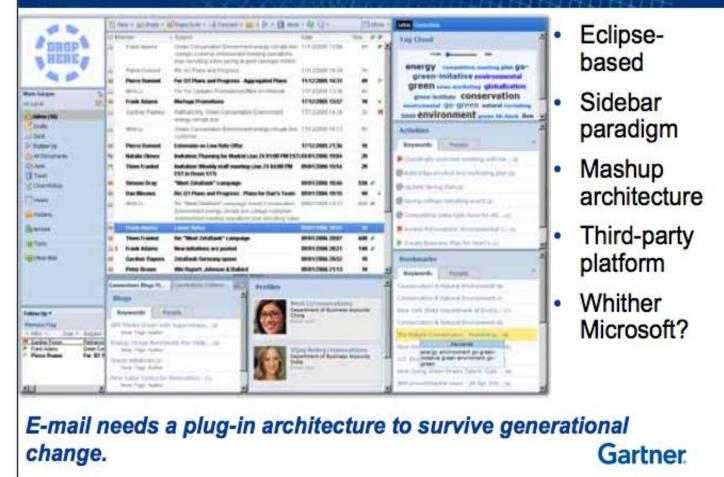




Analyst View: Gartner: Lotus Notes the future of Collaboration

"IBM has actually leapt to the head of the e-mail client pack by merging the traditional Notes client with Lotus Expeditor...examine the Lotus Notes 8.5 client to get a glimpse of the long term evolution of the e-mail client..."

E-Mail Becomes the Collaboration Console: The Future of E-Mail Is...Gasp...Lotus Notes?



Analyst Matt Cain's presentation on e-mail at Gartner's 2009 Portal and Collaboration conference

lotusknows.com







IBM CIO office's Open Client Strategy

Heterogenous Desktop Environment

- Client strategy is to provide IBM's workforce with the right client platform based on job role
 - Flexibility and choice of client platform and operating system
 - Reduced total cost of ownership, especially through server-managed clients
 - Cross-platform client application development through Lotus Expeditor Rich Client Platform
 - Leverage web browser for business applications
 - Linux plays a key role in the wider IBM Client strategy
 - Document Interchange via ODF







Lotus knows. Smarter software for a Smarter Planet. IBM's Own Success S	Productivity Suite – Beyond Office				
Realtime Collaboration	,		idance for MS Enterprise License ployment goal 2009		
 6+ Million Chats per Cal Day 320k total & 220k concurrent Cost savings for Reduced Phone and E-mail usage Largest deployment in world 	E Meetings • 17 Mil savings in T& • Savings - &95 M sa		Social Software • Massive increase in adoption of Social Tools		
	Portal - User Expe	rience	 72% of IBMers leverage "Tagging" in search 		
Unified Communications	 One of our "Global" / 5.6 K Domain Name Portal 		"		
 Growth Markets, Small Offices Mobile Workers, Legacy Phones 7Mil if Conf Call users did a 30min call 		• Windows	g & Collaboration , Mac, Linux Jpgraded to 8.5 Back up		

