IBM

IBM Security 10G Network Active Bypass

10G Network Active Bypass overview



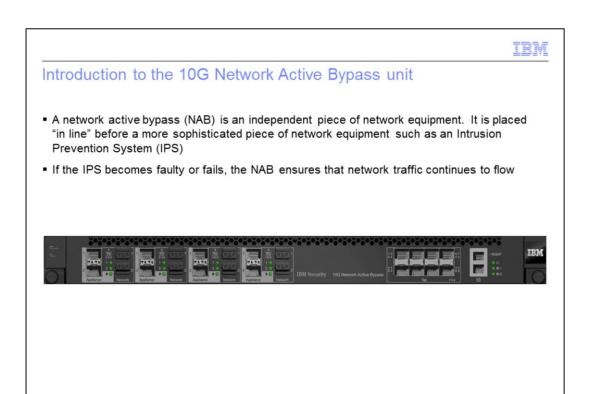
© 2011 IBM Corporation

IBM Security 10G Network Active Bypass, 10G Network Active Bypass overview

		IBM
Objectives		
When you complete this module, yo	ou will be able to:	
 Describe features of the 10G Netv 	work Active Bypass	
 Articulate how network traffic flows Bypass mode Inline mode 	s whether in:	
	10G Network Active Bypass Overview	© 2011 IBM Corporation

When you complete this module, you will be able to:

- Describe features of the 10G Network Active Bypass
- Articulate how network traffic flows, whether it is in bypass mode or inline mode



 A network active bypass or (NAB) is an independent piece of network equipment placed "in line" before a more sophisticated piece of network equipment such as an Intrusion Prevention System (IPS)

10G Network Active Bypass Overview

- The purpose of a NAB is to ensure that network traffic continues to flow unimpeded if the IPS experiences fault or failure

3

© 2011 IBM Corporation



Using the 10G Network Active Bypass unit

- Active bypass switching of network traffic during IPS failure or loss of power
 - Ensures network uptime
- Passive bypass switching of network traffic if NAB loses of power
 - Ensures network uptime
- Independent system
 - Does not rely on the IPS for instruction or heartbeat
- Remote notification capabilities
 - Automatically informs IT department of various network, system, and status changes through SNMP, email, and syslog
- TAP capability
 - Sends duplicate traffic to other monitoring\logging systems

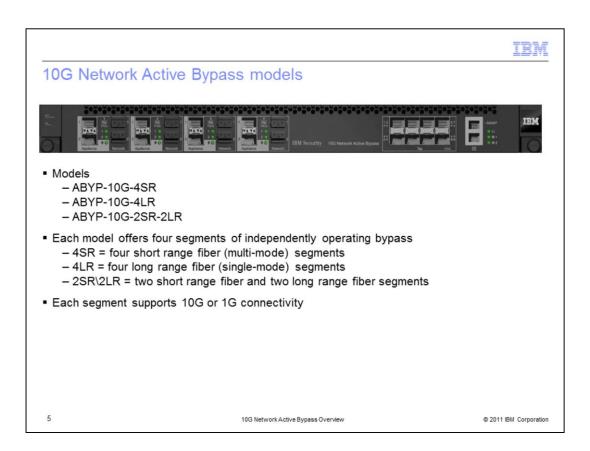
4

10G Network Active Bypass Overview

© 2011 IBM Corporation

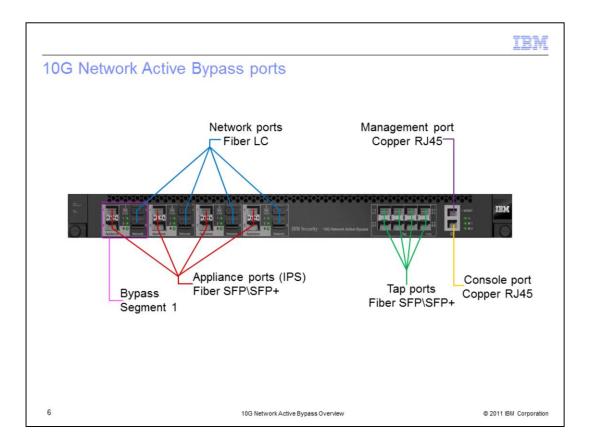
Some of the capabilities of a 10G NAB unit include that:

- It ensures network up time if the IPS fails or loses power.
- It also ensures network up time in the event that all equipments loses power. The 10G NAB is able to switch the internal relay on and allow traffic to flow through the unit without any power.
- It is an independent system and does not take instruction from the IPS.
- The NAB can inform the IT department of various network, system, and status changes.
- It can duplicate traffic and send it to another monitoring or logging system.



There are three models of the IBM Security 10G Network Active Bypass unit. Each model offers four segments that operate bypass independently.

- The ABYP-10G-4SR has four short range fiber segments that are indicated with beige network ports.
- The ABYP-10G-4LR has four long range fiber segments that are indicated with blue network ports.
- The ABYP-10G-2SR-2LR is the hybrid model. It includes two short range fiber and two long range fiber segments.

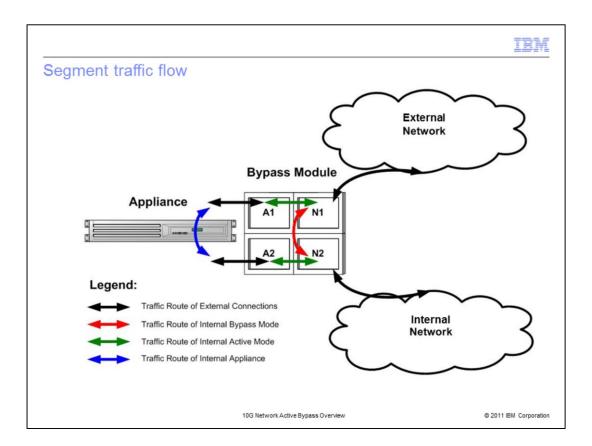


Take a few minutes to examine the ports on the 10G Network Active Bypass unit.

A few notes about the unit are as follows:

- The ports are arranged vertically, not horizontally. This is a change from previous models.
- The pink square on the graphic indicates a single segment. Within that segment, the appliance ports are on the left, and the network ports are on the right.
- Both the appliance and tap ports are transceiver-based.

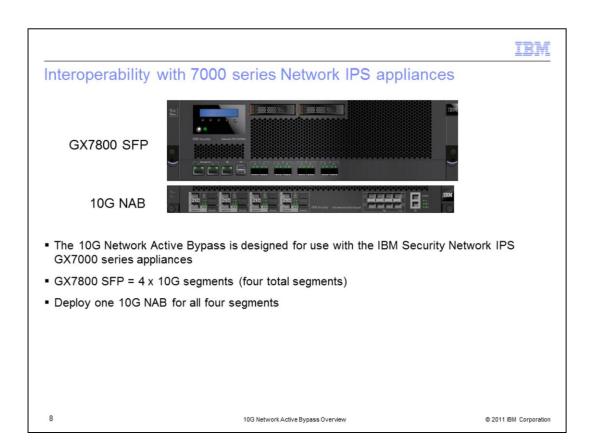
Note that tap number eight is not available for use.



This slide illustrates how traffic flows through the 10G Network Active Bypass unit and a Network IPS appliance.

- 1. Network traffic comes into the first network port, N1. When the network bypass is successfully transmitting, the traffic goes to the first appliance port, A1.
- 2. A1 sends the traffic to the Network IPS. As long as the IPS does not block that type of traffic, the IPS sends it to appliance port 2, A2.
- 3. A2 sends it to network port 2, N2, and then to the internal network.

The blue lines indicates how traffic flows when in inline mode. The red line indicates how traffic flows in bypass mode.



The 10G Network Active Bypass is designed for use with IBM Security Network IPS GX7000 series appliances. The GX7800 appliance has four 10 gigabit segments. You can deploy one 10G Network Active Bypass to cover all four segments.

IBM

New software features

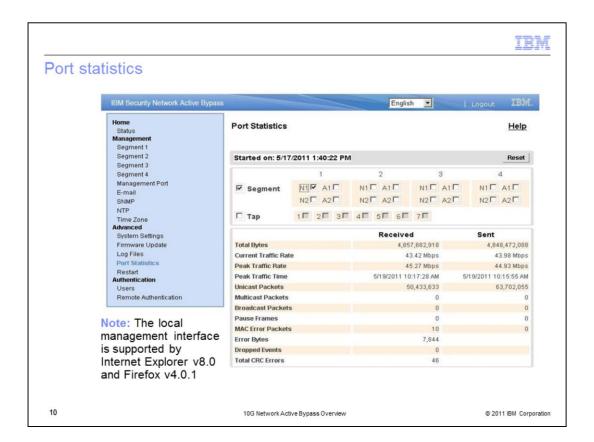
- Fail open or closed configuration
- Port statistics
- Link speed configuration for network ports
- Link speed listed for network, appliance and tap ports
- Seven functioning Tap ports (1-7)
 Tap port 8 is not available for use
- Local management interface and online help are available in the following languages:
 - English
 - French
 - German
 - Spanish
 - Brazilian Portuguese
 - Simplified Chinese, Traditional Chinese
 - Japanese
 - Korean

10G Network Active Bypass Overview

© 2011 IBM Corporation

The 10G Network Active Bypass includes new features. You can configure the bypass unit to fail open or fail closed. Port statistics are available in the local management interface (LMI). You can configure the link speed for the network ports and configure the link speed for network, appliance, and tap ports. There are seven functioning tap ports. However, you should be aware that tap port 8 is not available for use.

The local management interface and online help are available in the following languages: English, French, German, Spanish, Brazilian Portuguese, Simplified Chinese, Traditional Chinese, Japanese, and Korean.



This slide shows an example of the port statistics page in the local management interface (LMI). On this page you can select multiple segments and taps in order to view a snapshot of traffic activity. The information on this page updates every ten seconds.

Note that the local management interface is supported on Internet Explorer 8.0 and Mozilla Firefox 4.0.1.



The IBM Security 10G Network Active Bypass user guide is located on IBM's main documentation page. The link is listed in the first bullet on the slide. To navigate to the guide, expand the IBM Security Network Intrusion Prevention System node and then select Peripheral Products.

	IBM
Summary	
Now that you have completed this module, you should be able to:	
 Describe features of the 10G Network Active Bypass 	
 Articulate how network traffic flows whether in: Bypass mode Inline mode 	

Now that you have completed this module, you should be able to:

- Describe features of the 10G Network Active Bypass
- Articulate how network traffic flows, whether it is in bypass mode or inline mode

10G Network Active Bypass Overview

© 2011 IBM Corporation



Trademarks, disclaimer, and copyright information

IBM, the IBM logo, and ibm.com are trademarks or registered trademarks of International Business Machines Corp., registered in many jurisdictions worldwide. Other product and service names might be trademarks of IBM or other companies. A current list of other IBM trademarks is available on the web at "Copyright and trademark information" at http://www.ibm.com/legal/copytrade.shtml

Other company, product, or service names may be trademarks or service marks of others.

THE INFORMATION CONTAINED IN THIS PRESENTATION IS PROVIDED FOR INFORMATIONAL PURPOSES ONLY. WHILE EFFORTS WERE MADE TO VERIFY THE COMPLETENESS AND ACCURACY OF THE INFORMATION CONTAINED IN THIS PRESENTATION, IT IS PROVIDED "AS IS" WITHOUT WARRANTY OF ANY KIND, EXPRESS OR IMPLIED. IN ADDITION, THIS INFORMATION IS BASED ON IBM'S CURRENT PRODUCT PLANS AND STRATEGY, WHICH ARE SUBJECT TO CHANGE BY IBM WITHOUT NOTICE. IBM SHALL NOT BE RESPONSIBLE FOR ANY DAMAGES ARISING OUT OF THE USE OF, OR OTHERWISE RELATED TO, THIS PRESENTATION OR ANY OTHER DOCUMENTATION. NOTHING CONTAINED IN THIS PRESENTATION IS INTENDED TO, NOR SHALL HAVE THE EFFECT OF, CREATING ANY WARRANTIES OR REPRESENTATIONS FROM IBM (OR ITS SUPPLIERS OR LICENSORS), OR ALTERING THE TERMS AND CONDITIONS OF ANY AGREEMENT OR RICENSE GOVERNING THE USE OF IBM PRODUCTS OR SOFTWARE.

© Copyright International Business Machines Corporation 2011. All rights reserved.

10G Network Active Bypass Overview

© 2011 IBM Corporation