
IEM

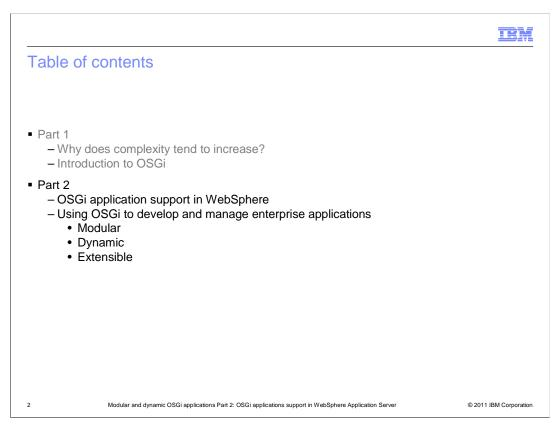
WebSphere Application Server V8

Modular and dynamic OSGi applications Part 2: OSGi applications support in WebSphere Application Server



© 2011 IBM Corporation

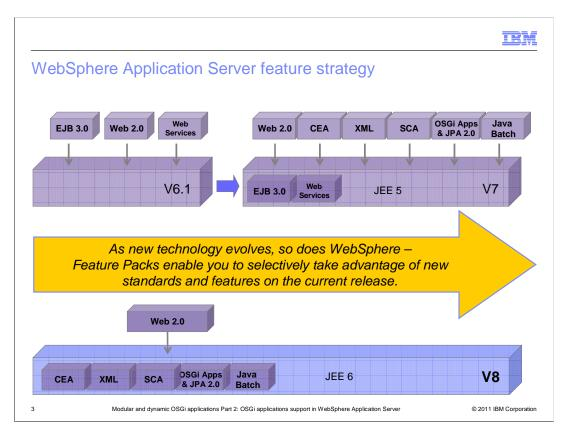
This presentation covers modular and dynamic OSGi applications in WebSphere® Application Server. This is Part 2 - OSGi applications support in WebSphere Application Server.



This is the second part of a two part session that looks at the WebSphere Application Server OSGi Applications feature, introduced in version 7 and extended in version 8.

Part 1 described some common problems experienced with application deployments using Java™ Enterprise Edition (or Java EE for short), and how OSGi and Java Enterprise Edition have come together over the last two years in standards and in open source.

This part looks at the concept of an OSGi application and how this is supported in WebSphere Application Server to produce modular, dynamic, and extensible applications based on OSGi and Java Enterprise Edition technology.



Since WebSphere Application Server V6.1, feature packs have enabled you to selectively take advantage of new standards and features on the current release. Those features have largely been included in the follow on release. The WebSphere Application Server V7 Feature Pack for OSGi Applications and Java Persistence API is one such feature pack, where the OSGi Applications capability has been included, updated, and enhanced in Version 8

OSGi Applications in WebSphere Applications Server

- OSGi has been used internally in WebSphere Application Server since V6.1 and in Eclipse since R3.
- Application-level exploitation is introduced in the WebSphere Application Server V7 Feature Pack for OSGi Applications and JPA 2.0

Focused on modular development, deployment and management

- Informed by experience gained in Apache Aries
 Introduced the Blueprint-standardization of Spring XML bean definition format
 Introduced web application bundles (Java EE 5 web technologies)
 Integration with SCA for heterogeneous assembly and remote services.

- Basic supports for application update and extension
- OSGi Application support enhanced in WebSphere Application Server V8
 - In-place application update and extension
 Post-deployment configuration

 - Performance metrics
 - Integrates with Java EE 6 web technologies
- Development tools support in Rational[®] Application Developer V8 for both WebSphere Application Server V7 and WebSphere Application Server V8: http://www.ibm.com/software/awdtools/developer/application/index.html

Modular and dynamic OSGi applications Part 2: OSGi applications support in WebSphere Application Server

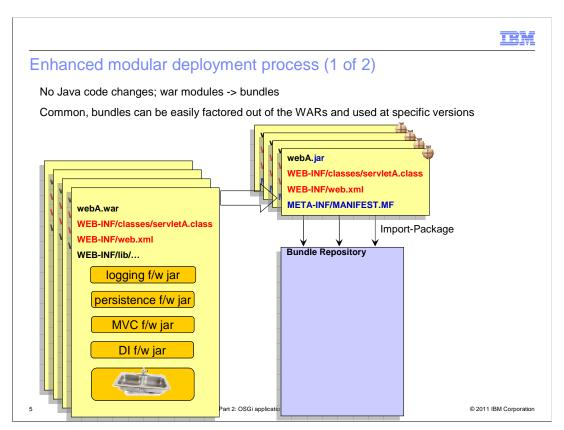
© 2011 IBM Corporation

The WebSphere Application Server first started using OSGi internally from the release of version 6.1 in May 2006.

The WebSphere V7 Feature Pack for OSGi Applications and JPA 2.0 integrated the Apache Aries and Apache OpenJPA projects with the WebSphere Application Server and provides support for OSGi based enterprise applications. It introduced the Blueprint standardization of the Spring XML bean definition format, the ability to form web applications from OSGi bundles, and the ability to integrate with the Service Component Architecture for assembling JEE applications and OSGi applications together, and enabling OSGi remote services. It also included basic support for application update and extension. The feature pack extends the Application Server to provide an end-to-end development, deployment, and administrative integration for OSGi Applications.

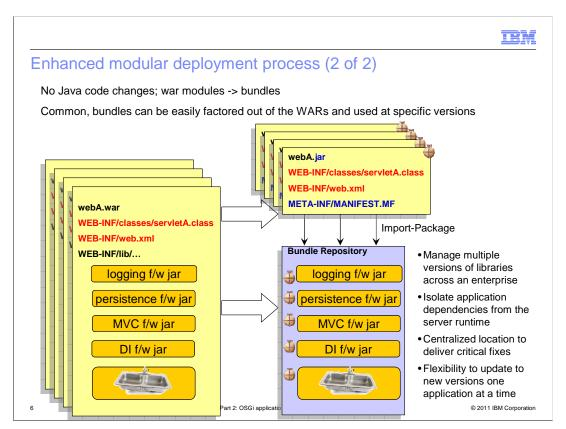
In WebSphere Application Server V8 the OSGi applications capability has been enhanced to provide support for updating and extending applications while they continue to run. Configuration can be changed after application deployment. Performance metrics have been added for OSGi applications, and there is now support for using JEE 6 web technologies within OSGi applications.

The OSGi Application feature includes the Blueprint component model for so-called 'Plain Old Java Object' (or POJO) component assembly and deployment of applications as OSGi bundles. When used together, these features provide a simplified POJO-based component model, high-performance persistence framework, and modular deployment system that simplifies the development and unit test of web applications. The OSGi application deployment model also greatly simplifies module reuse across applications.



Getting started with OSGi application support in WebSphere Application Server is made very simple with no need to make any changes to a web application implementation.

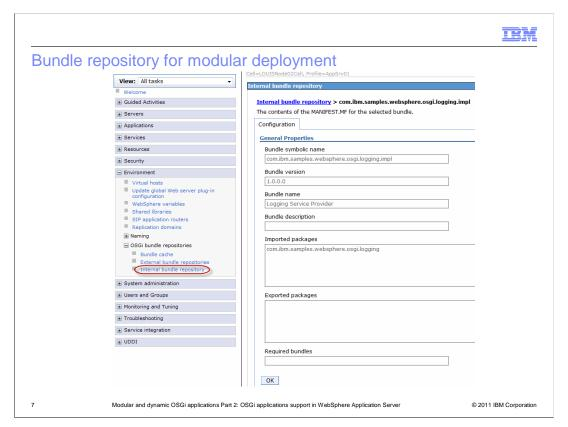
Web Application Archives, also known as W.A.R modules, can be deployed to WebSphere Application Server as web application bundles with no change to their runtime behavior. When you have multiple applications that use common libraries they are often placed within each WAR file that uses them. With a small amount of refactoring, you can place versioned, common libraries in an OSGi bundle repository so that each application using these libraries delivers only their unique modules and are wired to the common libraries at deployment time.



Remember- a bundle is just a jar with additional OSGi metadata and a class loader that respects that metadata. Throughout this presentation the bundle symbol is used to indicate a jar that is actually a bundle.

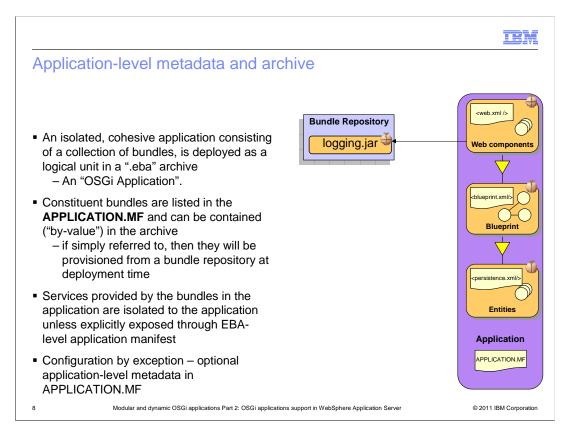
In this illustration four web application archives, which each include several common libraries, are refactored as four web application bundles containing only the unique content. The common libraries are installed once into an OSGi bundle repository.

The use of a bundle repository enables you to manage multiple versions of libraries across your enterprise, providing a central location to deliver critical fixes and the flexibility to update bundles used by the applications, one application at a time.



WebSphere Application Server provides administrative support for using OSGi bundle repositories to simplify the deployment of applications that use common libraries. WebSphere Application Server can be configured either with the locations of external bundle repositories or can use an internal bundle repository provided in the product. External bundle repositories provide their own tools for populating them and maintaining their content; the WebSphere Application Server internal OSGi bundle repository is managed through WebSphere administration with the administrative console or wsadmin scripting.

Common bundles can be installed once into the configured OSGi Bundle repository and used by many applications, reducing both disk usage and memory footprint.

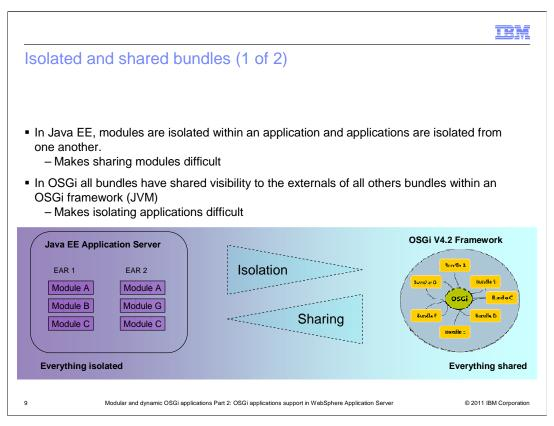


OSGi applications are deployed to WebSphere Application Server through wsadmin or with the administrative console just like any other application but are packaged in a new type of archive called an "enterprise bundle archive" or "EBA" archive. This is similar to a JEE Enterprise Application Archive (or 'EAR') except that its modules are deployed as bundles to the required target servers. An EBA archive represents a single isolated OSGi application consisting of one of more bundles and is the unit of deployment for an enterprise OSGi application. Like an EAR file, an EBA archive may contain all the constituent modules that make up the application but it may just contain the metadata required to locate those bundles from a configured bundle repository.

The metadata is in the form of an EBA-level "APPLICATION MANIFEST" file that describes the content of the application and whether the application exposes any external services and references. Just like a bundle manifest describes the modularity characteristics of a bundle, the application manifest describes the modularity characteristics of the application and the deployable content of the application.

The example here shows an OSGi Application consisting of a web application bundle (or WAB) providing the UI content, a blueprint bundle providing the business logic and a persistence bundle encapsulating entities that are persisted through the Java Persistence API to a relational database. The WAB depends on a common 'logging' library that is not packaged as part of the archive but provisioned from a common bundle repository.

Configuration is by exception – the absence of an APPLICATION MANIFEST indicates that all application content is contained within the archive and the application exposes no services or references externally.

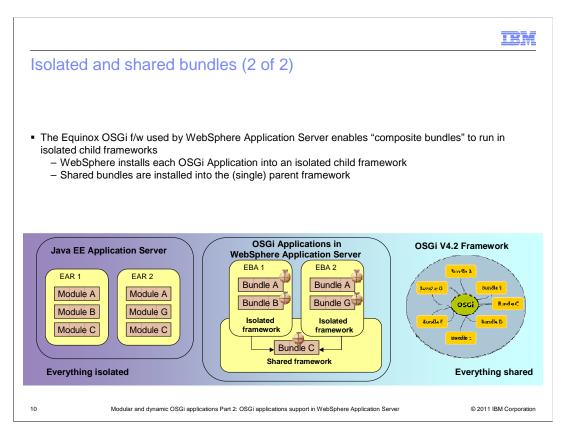


One last detail before looking at the sample application....

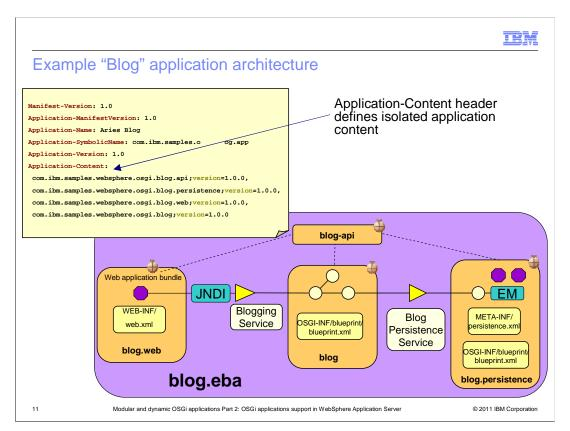
Application Isolation is an important consideration. At one extreme, Java EE provides no portable notion of module sharing between enterprise applications – everything is isolated and sharing libraries is difficult.

At the other extreme, OSGi bundles have shared visibility to the externals of all other bundles within an OSGi framework, which typically means within a JVM. This makes isolating applications difficult.

Something in between is needed.



WebSphere Application Server achieves a mixture of isolation and sharing within applications by effectively providing each OSGi application with its own OSGi framework. Bundles that are not to be shared across applications run in an application's 'isolated framework'. Bundles that are to be shared run in a single 'shared framework' whose contents are visible to all running applications.



The APPLICATION MANIFEST here shows how isolated content is defined by the Application-Content header.

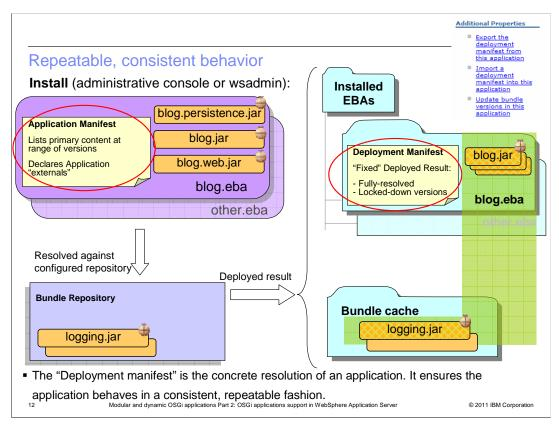
The figure describes one of the sample applications shipped with the OSGi Application feature pack. It is a web application that provides a Blog. It consists of:

A web bundle to provide the user interface through standard servlets and Dojo.

A blueprint bundle containing three beans that encapsulate the business logic. The entry point is a Blogging Service that is accessed through JNDI by the web application.

A persistence bundle containing a standard persistence.xml and entities representing the persistent data

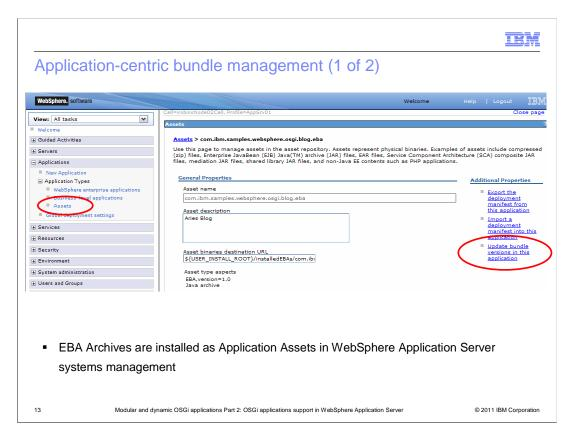
A database where blog entries and author information are read from and written to through JPA.



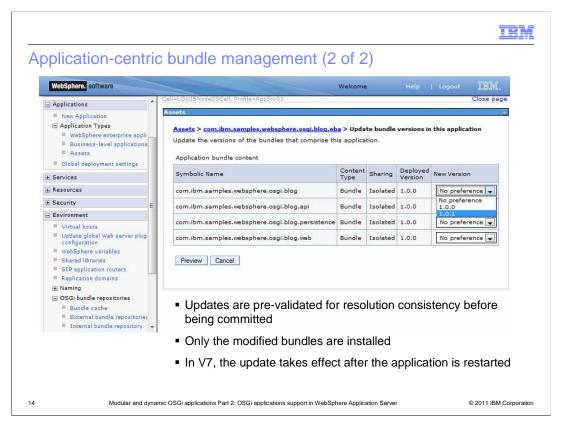
The optional application manifest is authored by the assembler (for example using Rational Application Developer). It must list the bundles required to be isolated at runtime in the Application-Content header. Each entry in the header includes a 'version range', which indicates which versions of the bundle are acceptable for use within the application. The dependencies, which will ultimately run in the Shared Framework, are calculated at deployment time using a process called 'resolution'. This calculation is made using the set of packages imported by the isolated bundles and the services required by Blueprint managed beans. Second order dependencies are also pulled in as are their dependencies and so on. Any missing package dependencies are reported as errors and are reported at deployment time, so if the application deploys successfully then its package dependencies will always be present at runtime.

The result of the resolution process is the full list of bundles, each at a specific version number, to be used by the deployed application. This is stored in the deployment manifest. Unlike the authored application manifest, the generated deployment manifest contains the transitively closed content – the result of the deploy-time resolution. The deployment manifest can be exported from one deployment and used in a subsequent deployment of the same application, to ensure the application is deployed in the same way. This is useful when moving an application from a Test to a Production system where you need to ensure the application deploys in the same way.

Once an OSGi application has been successfully deployed then all its constituent bundles are pushed out to the appropriate target servers and the application can be administratively started. Starting the application causes its constituent bundles to be started.



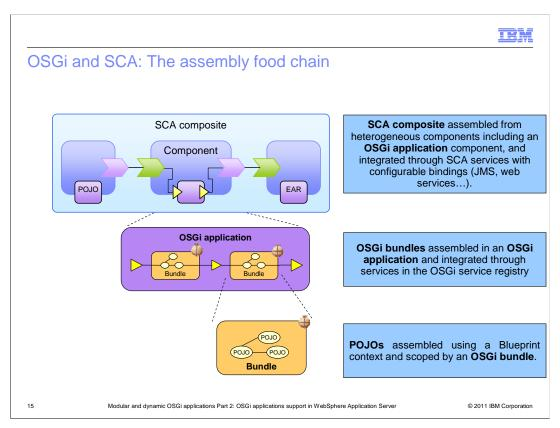
EBA Archives are installed as application assets in WebSphere Application Server systems management. Once installed, the application can be updated using the 'update bundle versions in the application' link.



After clicking on the 'update bundle versions in this application' link the application content bundles are listed. A drop-down list of new versions is available for each bundle. Initially there are no new versions.

In this example, all the bundles are deployed at version 1.0.0. The drop-down list indicates version 1.0.1 of the first bundle is available in a bundle repository. If the administrator looks at the available bundles now he sees the blog bundle available at versions 1.0.0 and 1.0.1. If the administrator wants to move to version 1.0.1, he can preview the changes to make sure the new version would still enable the application to be fully resolved, that is, there are no new dependencies that cannot be found. If successful, this procedure creates a new deployment manifest.

The administrator can then go ahead and commit the change. In V7 the update takes effect after the application is restarted. In V8 the change takes effect through an additional step described later.



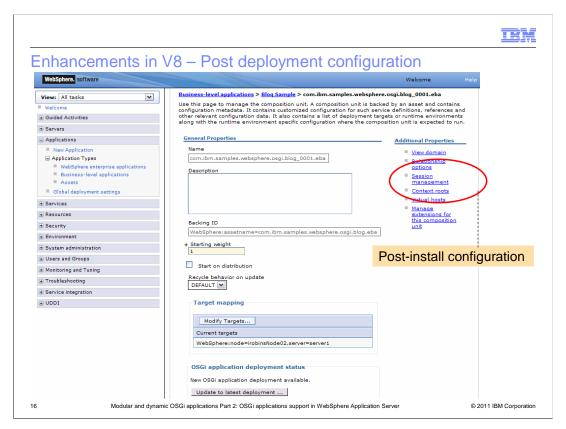
You have seen how Plain-Old-Java-Objects (or POJOs for short) can be assembled and configured in a Blueprint bundle and how multiple bundles including web and persistence bundles can be assembled into an isolated OSGi Application.

There is a further level of assembly available to OSGi applications into a Service Component Architecture composite to provide a Service Oriented Architecture abstraction. Within an SCA composite the OSGi Application is a component that can be wired to other components with different implementation types. For example, an SCA composite could contain an OSGi-application component, a JEE component containing Enterprise Java Beans and so on. Each component within an SCA composite declares abstract services and references to which concrete bindings can be applied and it is through these services and references that the components of an SCA composites are wired together. The OSGi Application architecture was designed with this form of assembly in mind so that the services and references declared in a Blueprint XML configuration can be exposed through the Application manifest to be visible outside the application. Such exposed services and references can then be mapped to SCA services and references with the full range of available SCA bindings applied to them.

This enables OSGi applications to participate in two new scenarios:

First, they can be assembled into heterogeneous composites of OSGi and non-OSGi components

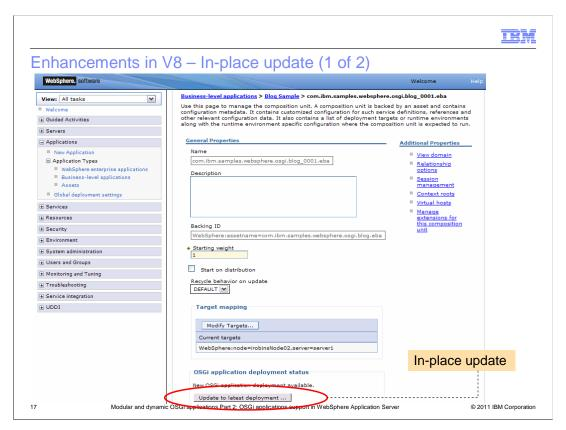
Second, OSGi services they provide can be provided remotely through SCA services with a variety of bindings including JMS, SOAP over HTTP, IIOP, and JSON-RPC.



When using the V7 feature pack, once an OSGi application has been installed as a compositional unit (which includes configuring the application), reconfiguring the application could only be done by removing and re-adding the composition unit.

In version 8 all options that can be configured during installation can also be changed without having to remove and re-add the composition unit. This is done from the composition unit detail panel. Note that post-configuration is also available for V7 feature pack nodes when administered by a V8 deployment manager.

In addition, session management and run-as role mappings for OSGi web bundles can be configured in the same place.



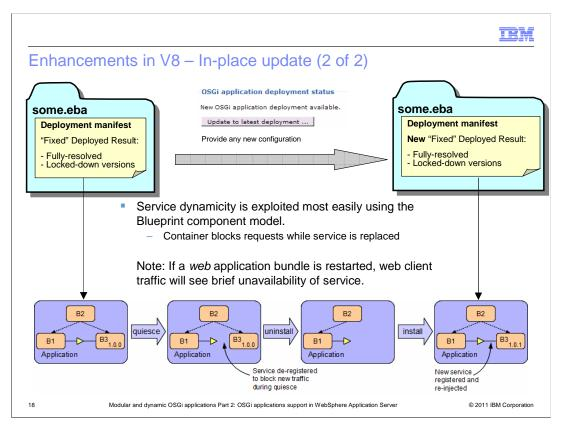
Although the V7 feature pack has the capability to upgrade individual bundles within an application, the capability has undergone a major overhaul to support both in-place update and updates that require new configuration. The additional button at the end of the composition unit detail panel is labeled "Update to latest deployment ..." and is enabled when a new deployment has been created, but not yet enabled. It is used to initiate an in-place update to an OSGi application - an update to a running application that replaces a subset of the running bundles within it.

Note however that major changes that include package and service imports and exports may well trigger an implicit restart of the entire application. Configuration wizards will be displayed at this point if the new replacement bundles require additional configuration information such as virtual hosts or security bindings.

Updating an OSGi application in V8 occurs using a two-step process:

First, change bundle versions at the asset level, exactly as previously described in the V7 feature pack. This creates a new deployment manifest.

Second, instead of restarting the application, the administrator updates the application to use the new deployment manifest by clicking the 'Update to latest deployment' button. At this stage a wizard will pop up to allow any new required configuration to be set before the update. Existing configuration will be migrated to the new bundle versions so only new configuration needs to be configured. After this step, saving the configuration changes will trigger the update. The bundles that need to be updated within the running application will be stopped and the new ones started in their place.



How does in-place update work in detail?

As an example, an OSGi application contains three bundles: B1 is a user of a service interface provided by bundle B2 and implemented by B3. The current deployment manifest for the application lists bundle B3 at version 1.0.0. Then a new deployment for the application is created that lists bundle B3 at version 1.0.1. After clicking "Update to latest deployment ...", reviewing the changes, and then clicking OK, the following four steps are taken to update the application.

In step 1, The existing B3 bundle is quiesced, meaning it receives no new traffic and is allowed to finish processing existing requests. This is done by de-registering its service from the service registry.

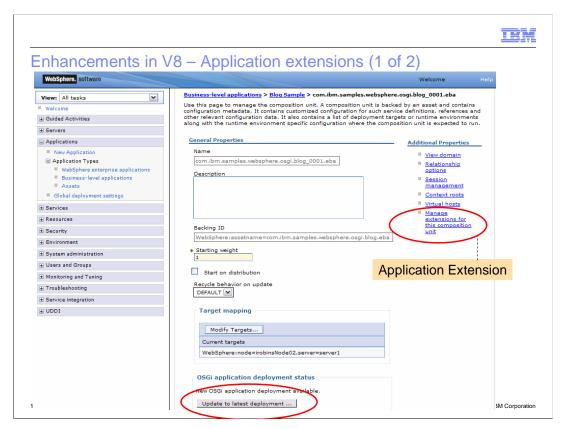
Step 2, the B3 bundle is stopped and uninstalled from the OSGi framework

In step 3, the new B3 bundle at version 1.0.1 is installed into the OSGi framework and started

And finally, its implementation of the service is then registered in the service registry.

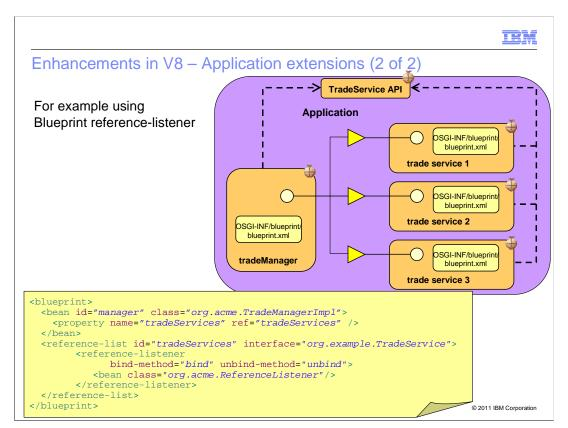
If at any of these steps an error occurs, the update will be rolled back if possible.

The best way to exploit in-place update is to use OSGi service dynamics such as in the depicted scenario. In the application, B3 supplies no packages to any other bundle - just a service implementation. Therefore updating B3 does not cause any other bundle of the application to be restarted. However, B1 needs to be written to cope with the short disappearance of the service that B3 provides. Using Blueprint in the implementation of bundle B1 will provide 'service damping', meaning when the new service is available, it will be injected into bean in bundle B1. That is, bundle B1 does not need to concern itself with the dynamic aspects.

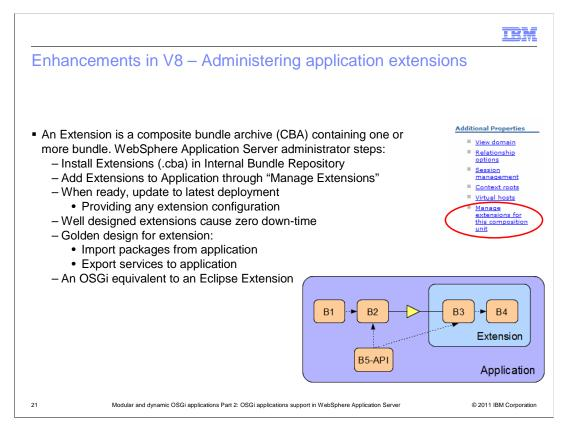


A completely new feature added in version 8 are application extensions. Application extensions allow the deployer to add and remove capabilities, in the form of composite bundles, dynamically while the application is running.

Any composite bundle available from an external bundle repository or the internal bundle repository can be installed as an extension. Installing or removing an extension creates a new deployment, in a similar way to creating a new deployment by updating bundles in an application. An application with a new deployment manifest containing an application extension can be applied to the running application in the same way as a new deployment manifest containing just updates: by using the "Update to latest deployment ..." button as shown.

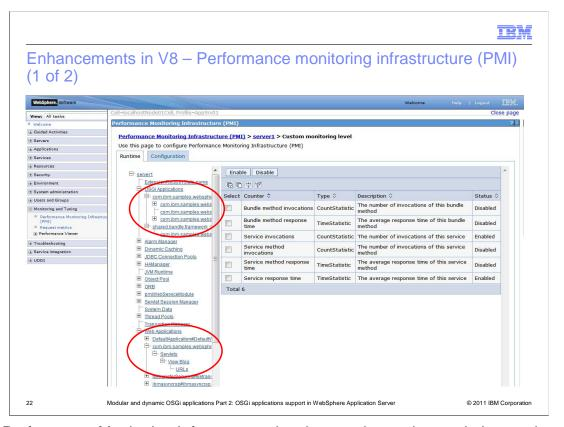


A convenient way to make use of application extensions is with Blueprint reference-listeners. In the depicted application the tradeManager bundle can interact with several different trade services. The trade services are located in composite bundles that are installed as extensions and are transparently made available in the list of trade services available to the tradeManager. In addition the ReferenceListener receives callbacks for new trade services or trade services going away.



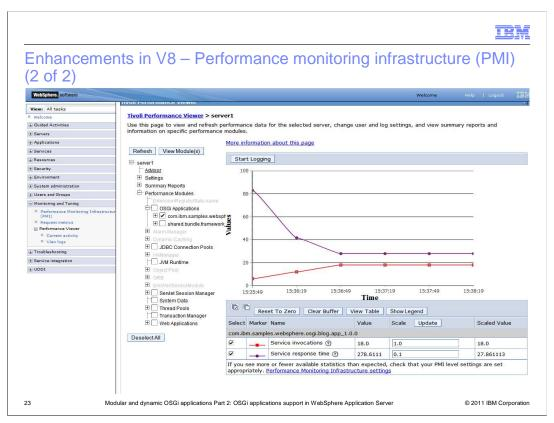
First the composite bundle containing the extension must be installed to either the internal bundle repository or made available in a configured external bundle repository. The next step is to navigate to the business level application in which the OSGi application is deployed and then the deployed asset for the OSGi application. The link named 'Manage extensions for this composition unit' will allow you to start the process for creating a deployment manifest. Then the 'Update to Latest Deployment ...' button will activate it.

With application extensions, OSGi applications can be extended with additional capability with zero down-time to the running application.



The Performance Monitoring Infrastructure has been enhanced to track the number of invocations and the response times of OSGi applications. There are three levels of granularity: basic, which monitors at the OSGi service level; extended, which monitors at the method level of OSGi services; and all, which monitors at the blueprint bean method level.

Web Application Bundles are monitored by the regular web container monitoring.



The performance viewer can be used to visualize the performance data for OSGi applications.

IBM

Other enhancements in V8

- Java EE 6 content in OSGi applications
 - For example, annotated servlet 3.0 components in web application bundles
- CBAs can be included as part of Application-Content
- CBAs can contain WABs
- Batch upload to Internal Bundle Repository
- Administrative Bundle Cache management
- Web component access to Blueprint components through JNDI or @Resource injection
 - Blueprint Service references insulate web components from OSGi dynamic service life cycle
 - OSGi services accessible through JNDI since V7

24

Modular and dynamic OSGi applications Part 2: OSGi applications support in WebSphere Application Server

© 2011 IBM Corporation

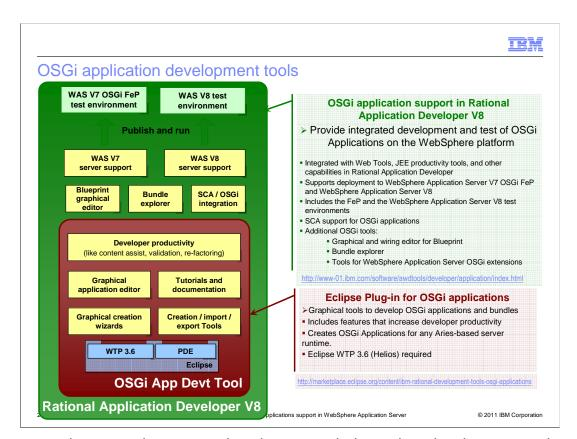
Other enhancements have been made in WebSphere Application Server V8 to the OSGi applications capability. Web Application bundles may now contain annotated servlet 3.0 components.

With V8, Composite Bundle Archives can be included as isolated content in an application. That is, they can be present in the Application-Content header of the application's application manifest file. Additionally these composite bundles can contain Web Application Bundles

Multiple bundles can be uploaded to the Internal Bundle Repository in one action by providing them in an archive file.

The Bundle Cache can now be managed administratively.

Web components may now access Blueprint components through JNDI or @Resource injection. In addition Blueprint Service references will insulate web components from the OSGi dynamic service life cycle.



The new tools support is structured so that server-independent development and assembly tools can be installed as a plug-in into any Eclipse Web Tools Platform (or WTP for short) version 3.6 environment. While this is pre-integrated in Rational Application Developer V8, the availability of the new tools in Eclipse WTP configurations other than Rational Application Developer better enables these common tools to be used to develop OSGi Applications for deployment to Geronimo and, in the future, application servers other than WebSphere that integrate the Apache Aries runtime components.

The common development tools include a new project type for OSGi Applications, the ability to import and export .eba archives, form-based editors for bundle manifests, application manifests and Blueprint configuration files, tutorials, and documentation.

Additionally integrated into Rational Application Developer V8 are WebSphere deployment tools, a WebSphere Application Server test environment, enhanced validation tools, and integration with Web and JEE productivity tools.

IBM

Summary

- OSGi is a mature modularity system for Java that has been used inside tools and runtime infrastructure for many years
- WebSphere Application Server OSGi Application support enables OSGi technology to be used by enterprise applications
- For Developers: new tools and techniques that enable and encourage development of modular applications
 - Explicit dependency management from development projects through to runtime bundles
 - Module relationships BY DESIGN rather than BY OPPORTUNITY
 - Simpler class path and visibility rules
 - POJO development and container-managed dynamic services through Blueprint DI
 - SCA Assembly into SOA components
- For Operations: enhanced modular deployment process, exploiting OSGi metadata
 - Integrated bundle repository to simplify deployment and management of common application infrastructure, simplifying module sharing and version handling
 - Mature, standard mechanism for managing multiple versions of jars (bundles) concurrently
 - In-place, dynamic application extension and update
 - Repeatable, consistent behavior that can progressed from QA to Production

26

Modular and dynamic OSGi applications Part 2: OSGi applications support in WebSphere Application Server

© 2011 IBM Corporation

OSGi is a mature modularity system for Java that has been used inside tools and runtime infrastructure for several years

WebSphere Application Server OSGi Application support enables OSGi technology to be used by enterprise applications

For Developers there are new tools and techniques that enable and encourage development of modular applications

There is explicit dependency management from development projects through to runtime bundles. The module relationships at runtime are BY DESIGN rather than BY OPPORTUNITY, which has the effect of providing simpler class path and class visibility rules.

The tools promote POJO development and container-managed dynamic services through standard Blueprint Dependency Injection

And OSGi applications can be assembled into heterogeneous applications using the Service Component Architecture.

For server operators there is an enhanced modular deployment process, exploiting OSGi metadata

The integrated bundle repository enables deployment and management of common application infrastructure, simplifying module sharing, and version handling

A mature, standard mechanism is provided for managing multiple versions of bundle jars concurrently.

The in-place update and dynamic application extension available in WebSphere Application Server V8 provides additional options for dynamic application management.

And the deployment mechanism provides a repeatable, consistent behavior that can progress from Quality Assurance to Production.

TEM

Additional references

- Intro paper on WebSphere OSGi application feature http://www.ibm.com/developerworks/websphere/techjournal/1007 robinson.html
- OSGi best practices http://www.ibm.com/developerworks/websphere/techjournal/1007_charters/1007_charters.html
- Enterprise OSGi YouTube Channel: http://www.youtube.com/user/EnterpriseOSGi
- Redbook: OSGi Applications and JPA 2.0: http://www.redbooks.ibm.com/redpieces/abstracts/sg247911.html?Open
- WebSphere Discussion forum for OSGi applications: http://www.ibm.com/developerworks/forums/forum.jspa?forumID=1928
- WebSphere Application Server V8 http://www.ibm.com/software/webservers/appserv/was/
- WebSphere Application Server V7 Feature Pack for OSGi Applications http://www.ibm.com/websphere/was/osgi
- Rational Application Developer V8.0 http://www.ibm.com/software/awdtools/developer/application/index.html

27 Modular and dynamic OSGi applications Part 2: OSGi applications support in WebSphere Application Server

© 2011 IBM Corporation

Here are several links where you can learn more about OSGi.

IEM

Feedback

Your feedback is valuable

You can help improve the quality of IBM Education Assistant content to better meet your needs by providing feedback.

- Did you find this module useful?
- Did it help you solve a problem or answer a question?
- Do you have suggestions for improvements?

Click to send email feedback:

mailto:iea@us.ibm.com?subject=Feedback_about_WASV8_OSGi_part2.ppt

This module is also available in PDF format at: .../WASV8_OSGi_part2.pdf

28

Modular and dynamic OSGi applications Part 2: OSGi applications support in WebSphere Application Server

© 2011 IBM Corporation

You can help improve the quality of IBM Education Assistant content by providing feedback.



Trademarks, disclaimer, and copyright information

IBM, the IBM logo, ibm.com, Rational, and WebSphere are trademarks or registered trademarks of International Business Machines Corp., registered in many jurisdictions worldwide. Other product and service names might be trademarks of IBM or other companies. A current list of other IBM trademarks is available on the web at "Copyright and trademark information" at http://www.ibm.com/legal/copytrade.shtml

Java, and all Java-based trademarks and logos are trademarks of Oracle and/or its affiliates.

Other company, product, or service names may be trademarks or service marks of others.

THE INFORMATION CONTAINED IN THIS PRESENTATION IS PROVIDED FOR INFORMATIONAL PURPOSES ONLY. WHILE EFFORTS WERE MADE TO VERIFY THE COMPLETENESS AND ACCURACY OF THE INFORMATION CONTAINED IN THIS PRESENTATION, IT IS PROVIDED "AS IS" WITHOUT WARRANTY OF ANY KIND, EXPRESS OR IMPLIED. IN ADDITION, THIS INFORMATION IS BASED ON IBM'S CURRENT PRODUCT PLANS AND STRATEGY, WHICH ARE SUBJECT TO CHANGE BY IBM WITHOUT NOTICE. IBM SHALL NOT BE RESPONSIBLE FOR ANY DAMAGES ARISING OUT OF THE USE OF, OR OTHERWISE RELATED TO, THIS PRESENTATION OR ANY OTHER DOCUMENTATION. NOTHING CONTAINED IN THIS PRESENTATION IS INTENDED TO, NOR SHALL HAVE THE EFFECT OF, CREATING ANY WARRANTIES OR REPRESENTATIONS FROM IBM (OR ITS SUPPLIERS OR LICENSORS), OR ALTERING THE TERMS AND CONDITIONS OF ANY AGREEMENT OR LICENSE GOVERNING THE USE OF IBM PRODUCTS OR SOFTWARE.

© Copyright International Business Machines Corporation 2011. All rights reserved.

29 © 2011 IBM Corporation