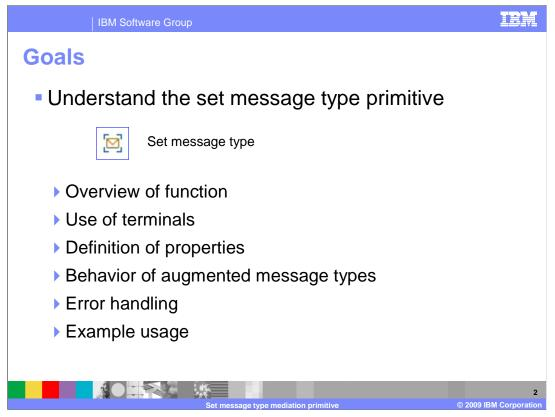


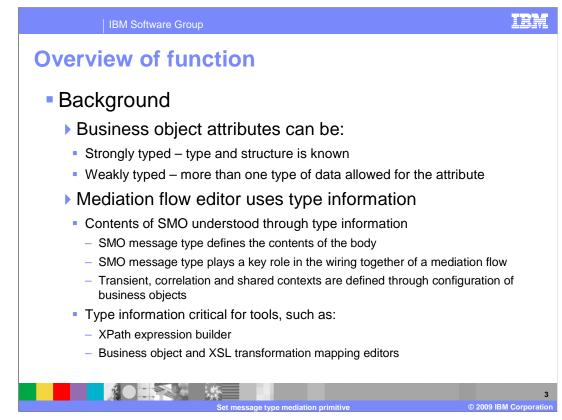
This presentation provides a detailed look at the set message type mediation primitive.



The goal of this presentation is to provide you with a full understanding of the set message type mediation primitive.

The presentation assumes that you are already familiar with the material presented in the presentations that cover common elements of all mediation primitives, such as properties, terminals, wiring and the use of promoted properties. The general knowledge of mediation primitives they provide is needed to understand the set message type primitive specific material in this presentation.

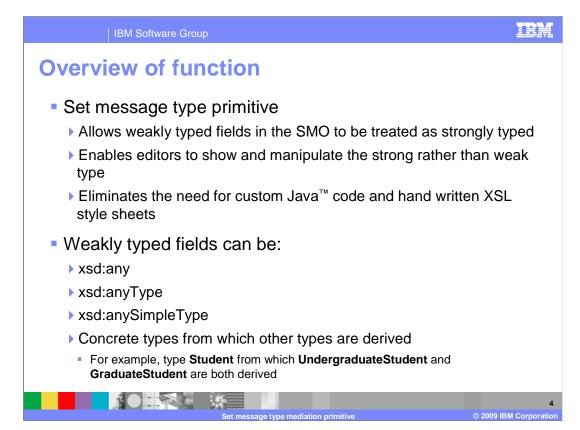
An overview of the set message type primitive is provided followed by a description of its terminals and properties. The set message type primitive augments a message type with additional type information. The resulting behavior of the augmented message type is slightly different from the general behavior attributed to message types, and these differences are explained. The presentation then provides some error handling information and concludes with an example, showing a possible use of this primitive.



Before explaining the function of the set message type primitive, it is useful to highlight some background information that provides a basis for understanding the function it provides.

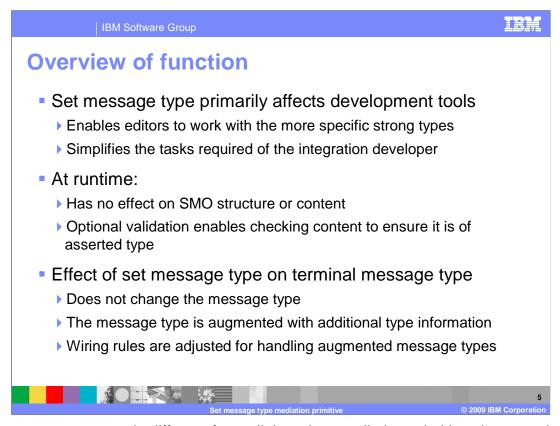
The first key point to understand relates to the definition of attributes in business objects. Some attributes are strongly typed, so that the exact type and structure of data contained in the attribute is well known. However, some attributes are weakly typed, allowing different types and structures of data to exist for that attribute.

The next major point is that the mediation flow editor makes extensive use of type information. At any point in a mediation flow, the service message object (SMO) has an explicit message type which defines the contents of the message body. This message type defines the operation the message represents, including its parameters, which can be simple types or complex types defined by business objects. Message types are critical in the role that they play when constructing a mediation, particularly when it comes to wiring together the primitives in the flow. Additionally, the transient, correlation and shared contexts are all defined by business objects. Therefore, the SMO body and contexts can potentially have elements that are defined by weakly typed business object map editor and the XSL transformation map editor, as they are highly dependent upon type information for the SMO context, headers and body.



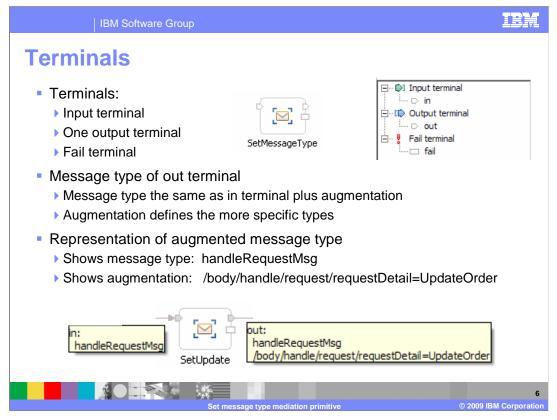
With the information provided on the previous slide as background, the purpose of the set message type primitive can now be described. The set message type primitive provides a mechanism that allows weakly typed fields in the SMO to be treated as if they were strongly typed. If you are familiar with programming languages such as Java or C++, the use of a cast operation in these languages is a good analogy for what this primitive provides within a mediation flow. It declares a weakly typed field to be of a stronger type, therefore enabling the editors and other tools to show and manipulate the strong rather than the weak type. If you wanted to map elements within a weak type, you need to write custom Java code for business object maps or hand written XSL style sheets for XSL transformations. By using the strong type instead, you can create the maps directly in the editor without custom coding.

Being more specific about what is meant by a weakly typed field, the types xsd:any, xsd:anyType and xsd:anySimpleType are all used to define weakly typed fields. However, concrete types can also be considered weakly typed if they are inherited by other types, referred to as derived types. As an example of this, suppose there is a business object Student containing fields common to all students. From this, two other business objects are derived, UndergraduateStudent and GraduateStudent, each containing the appropriate additional fields for that type of student. An operation that defined a parameter of Student results in a weakly typed field in the SMO body.



The set message type is different from all the other mediation primitives because it essentially provides only development time function. Use of this primitive enables editors to work with more specific types, thus making your tasks as an integration developer much easier. At runtime, this mediation primitive has no effect on the SMO in either structure or content. The only runtime functionality it provides is optional, allowing you to choose to have the set message type validate the SMO at runtime to ensure it contains the stronger type asserted by the primitive.

One last point about the function of this primitive is that it does not actually change the message type of the SMO that gets associated with a terminal. Rather, it augments the message type with additional type information. This results in some differences in the wiring rules for terminals and the affect that message type has on defining a flow. This is described in more detail later in the presentation.



The set message type primitive has an input terminal, one output terminal and a fail terminal. This can be seen at the top of the slide in the screen capture of a set message type primitive and the terminals panel from the properties view. The message type of the out terminal is the same as the message type of the in terminal, with additional type augmentation resulting from the declaration of the more specific types. At the bottom of the slide you can see a screen capture that shows a set message type of the out terminal. You can see that the message type, handleRequestMsg has not changed, but that the field at /body/handle/request/requestDetail has been declared to be of type UpdateOrder.

IBM Softwa	are Group			IBM	
	🗟 Build Activities 🔲 Prop	erties 🛛 🖹 Problems 🚺 Server Logs	해 Servers 📮 Console	~ - 8	
<b>Properties</b>	[쯔] Set Message Type : SetUpdate				
	Description Terminal Message field refinements:				
	Details	Weakly typed field	Actual field type	<u>A</u> dd	
	Promotable Properties	/body/handle/request/requestDetail	{http://SetMsgTypExample}UpdateOrder	Edit	
				Remove	
		Reset message type			
	Validate				
<ul> <li>Message field refinements         <ul> <li>Table used to provide more specific types to weakly typed fields</li> <li>Weakly typed field – XPath expression defining the field</li> <li>Actual field type – simple type or business object type to be used to augment the field</li> <li>Add and Edit display the Add/Edit Properties dialog</li> <li>Remove – deletes the selected row from the table</li> </ul> </li> </ul>					
<ul> <li>Reset message type</li> <li>All previous type augmentations still in effect are deleted</li> <li>Can be used along with setting new augmentations in message field refinements table</li> </ul>					
Validate					
Perform runtime validation to ensure actual SMO contains specified type					
				7	
	Se <u>t mes</u> s	age type mediation primitive	© 2009	IBM Corporation	

In the upper right corner of the slide is a screen capture showing the Details panel of the Properties view for a set message type primitive, showing the primitive's three properties.

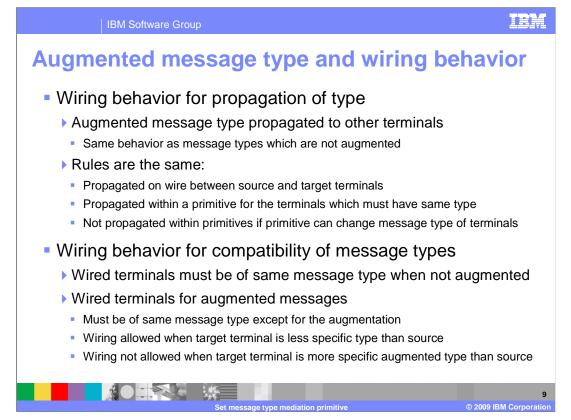
The Message field refinements property is a table allowing you to declare more specific types for weakly typed fields. Because it is a table, you are able to declare stronger types for multiple fields in the SMO. The table has two columns, the Weakly typed field column contains an XPath expression identifying the weakly typed field in the SMO. The Actual field type column is used to declare the more specific type to be associated with the field. It can be either a simple type or a complex type defined by a business object. The Add... and Edit... buttons are used to open the add and edit properties dialog. This dialog enables you to use the XPath expression builder to construct the XPath for the weakly typed field and the data type selection dialog for selecting the actual field type. The Remove button can be used to remove the selected row from the table.

The Reset message type property is used to remove all previous augmentations that are still in effect. When this is not checked, the resulting message type includes the existing augmentations plus the refinements added by this primitive. When this is checked, the resulting message type only includes the refinements you defined in this primitive.

Finally, the Validate property is used to request runtime validation. It is only when this property is selected that this primitive has any effect on the runtime behavior. It requests that the SMO be checked to ensure that the weakly typed field in the SMO does indeed contain the declared stronger type. If it does not, a MediationBusinessException occurs.

	IBM Software Group					IBM			
Pro	Promotable properties								
	Build Activities Proper	-		j Server Logs 해 Serv	vers 📮 Console			~ - 8	
	Description Terminal	Filter Property		e in the filter string>					
	Details Promotable Properties	Property Validate	Promoted	Group SetMsgTypExample	Alias SetUpdate.validateInput	Alias value false	Description	Edit	
-	<ul> <li>Promotable</li> <li>Not promotable</li> </ul>								
	<ul> <li>Validate*</li> </ul>				<ul> <li>Mess</li> </ul>			ineme	nts
<ul> <li>Reset message type</li> </ul>									
*Validate is the only property applicable to runtime									
			Set me	essage type media	tion primitive			© 2009 I <u>BM</u>	8 Corporation

This slide shows the Promotable Properties panel for the set message type primitive. Since the validate property is the only property that affects the runtime environment, it is the only property that is promotable. Therefore, the message field refinements table and reset message type properties are not promotable.



When considering the wiring of mediation primitives to construct a flow, there are two aspects that must be considered. This slide addresses these relative to the handling of augmented message types.

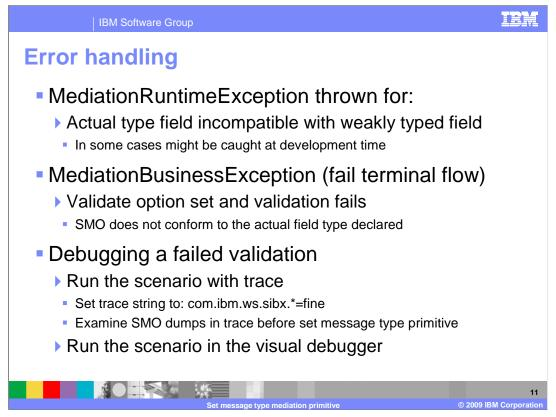
The first of these is the propagation of message type to other terminals as part of the wiring process. The propagation behavior associated with a type augmentation is the same as the behavior for the message type. Basically, the rules are that propagation occurs on a wire between source and target terminals, in either direction. Within a primitive, propagation occurs between terminals which must have the same message type. Finally, no propagation occurs within a primitive's terminals when they can have different message types.

The second aspect to consider is the rules for compatibility between message types of terminals that are wired together. For message types that are not augmented, they must always be of the same message type to be wired together. For augmented message types, there is a variation to how this works. Other than the augmentation, the message types of the two terminals must be the same. However, when there is an augmentation, if the augmentation is not the same, the wiring is still allowed if the target terminal of the wire is of a less specific type than the source.

IBM Soft	ware Group			IBM
Specificati	Message Selection  Filter by message (? = any cha  *	racter, * = any String):		
<ul> <li>Augmentation can only be specified when:</li> <li>Using set message type primitive</li> <li>Using fan out primitive configured for iteration (augmentation is implicit)</li> <li>Using type filter primitive (augmentation is implicit)</li> <li>Augmentation cannot be specified:</li> <li>Using the message selection dialog</li> <li>Augmentation is not shown:</li> </ul>			Message: process/sider RequestMsg process/sider RequestMsg Namespace: http://SetMsgTypExample/O	
In terminals p     Build Activities Properties				
Description Cerninal Details Promoted Properties	Set Message Type : SetUpdate  Input terminal  O in  Output terminal  Message type: {htt		st}handleRequestMsg Chang	
	Set message type me	diation primitive		10 © 2009 IBM Corporation

The augmentation of message types does not completely follow the model for message types and how they are specified. There are only two ways that an augmentation can be added to a message type. The first is the use of the set message type primitive which is discussed in this presentation. The second happens implicitly through use of other primitives that effectively downcast a weakly typed field. One case of this is when a fan out primitive is configured in iterate mode, the fan out context is augmented to the type of the array element being iterated. Another case of this occurs when using a type filter primitive. It does routing based on the actual type of a weakly typed field, and augments the associated out terminal with the more specific type.

Other mechanisms for setting and displaying message type do not include message type augmentation information. Specifically, the message selection dialog does not allow you to include message type augmentation when setting the message type. Also, the properties view for a primitive does not display the augmentation information for the terminal's message type in the terminals panel.



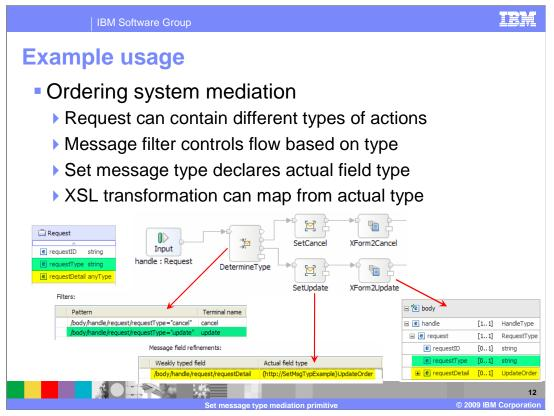
This slide addresses some of the error situations you might encounter.

The first of these is when you declare a type in a set message type primitive which is not compatible with the original weakly typed field, or possibly the original field isn't even a weak type. For example, suppose you use a set message type primitive to declare that a field in the SMO that is a string is actually an Order object. This results in the throwing of a MediationRuntimeException. This type of error, in some cases, might be flagged by the development tools as not being a valid refinement. Unfortunately, some of these cases are not caught until runtime.

The next error you might see is when you use the validate property and at runtime the SMO does not actually contain the declared type. This results in a MediationBusinessException. When you make use of the validate property, it is likely that you will also include a flow from the fail terminal of the set message type primitive to handle this condition.

When encountering a situation where the SMO does not contain the declared type, it might be useful to use trace to debug the problem. This can be done by setting the trace string to com.ibm.ws.sibx.\*=fine, then running the failing scenario and examining the trace file. There are dumps of the SMO before and after every primitive in the flow. These can help you to understand what type the SMO contains that is causing the validation to fail, and hopefully why the SMO contains the incorrect type.

Alternatively, you can run the scenario using the visual debugger and examine the contents of the SMO as it progresses through the flow.



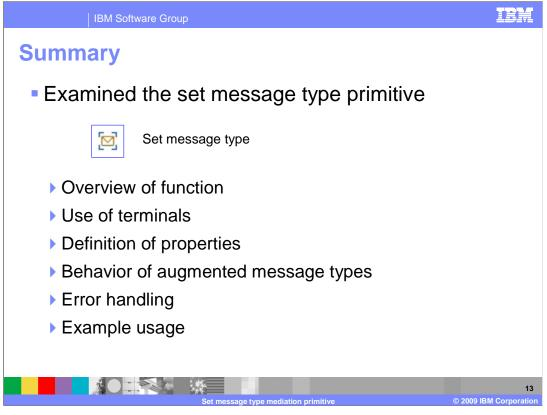
This slide illustrates a possible use of the set message type primitive using an ordering system mediation as an example. In this example, various types of requests can be sent to the ordering mediation, where each request type has unique detailed data. The mediation determines what type of request it is, transforms the request data, and passes it on to the appropriate back end system.

The requests come into the mediation as a Request business object which you see in the upper left of the screen captures. There is a requestType field that contains a string identifying what type of request it is. There is also a requestDetail field, defined as an xsd:anyType, which holds a business object of a type defined by the type field. For simplicity of the example, the flow only handles two types of requests, cancel and update.

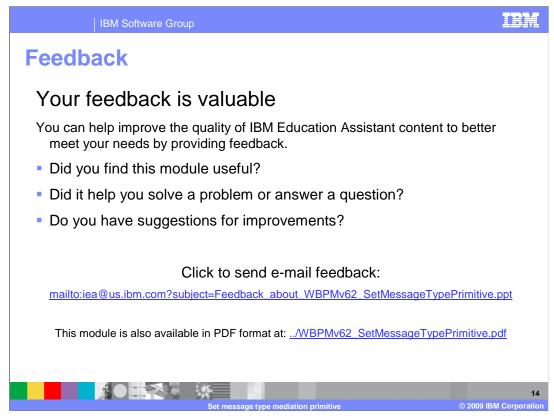
The first thing in the flow is a message filter primitive, labeled DetermineType, which propagates the message through an output terminal based on the value of the requestType field. The properties to do this are shown in the slide.

The next thing in the flow is two set message type primitives, one on each flow path. The path for update is illustrated, with the message field refinements property for the SetUpdate primitive showing. It takes the requestDetail field, and declares the actual field type to be of type UpdateOrder.

The next primitive on the flow path for update is an XSL transformation, labeled XForm2Update. The source SMO for this transformation is shown, and you can see that the requestDetail field is an UpdateOrder rather than an xsd:anyType. This allows the map to be created by expanding UpdateOrder and mapping from the fields it contains.



In summary, this presentation provided details regarding the set message type primitive, starting with an overview of the primitive followed by a description of its terminals and properties. The behavior associated with augmented message types was explained and contrasted with typical behavior associated with message types. The presentation also provided some error handling information and concluded with an example, showing a possible use of this primitive.



You can help improve the quality of IBM Education Assistant content by providing feedback.

## Trademarks, copyrights, and disclaimers

IBM, the IBM logo, ibm.com, and the following terms are trademarks or registered trademarks of International Business Machines Corporation in the United States, other countries, or both: WebSohere

WebSphere

If these and other IBM trademarked terms are marked on their first occurrence in this information with a trademark symbol (@ or T<sup>as</sup>), these symbols indicate U.S. registered or common law trademarks owned by IBM at the time this information was published. Such trademarks may also be registered or common law trademarks in other countries. A current list of other IBM trademarks variable on the Web at "Copyright and trademark information" at tht://www.iom.com/legal/copyright.as.html

Java, and all Java-based trademarks and logos are trademarks of Sun Microsystems, Inc. in the United States, other countries, or both.

Other company, product, or service names may be trademarks or service marks of others.

Product data has been reviewed for accuracy as of the date of initial publication. Product data is subject to change without notice. This document could include technical inaccuracies or typographical errors. IBM may make improvements or changes in the products or programs described herein at any time without notice. Any statements regarding IBM's future direction and intent are subject to change or withdrawal without notice, and represent goals and objectives only. References in this document to IBM products, programs or services available in all countries in which IBM operates or does business. Any reference to an IBM Program Product in this document is not intended to state or imply that only that program product may be used. Any functionally equivalent program, that does not infringe IBM's intellectual property rights, may be used instead.

THE INFORMATION PROVIDED IN THIS DOCUMENT IS DISTRIBUTED 'AS IS' WITHOUT ANY WARRANTY, EITHER EXPRESS OR IMPLIED. IBM EXPRESSLY DISCLAIMS ANY WARRANTIES OF MERCHANTABILITY, FITHESS FOR A PARTICULAR PURPOSE OR NONINFERINGEMENT. IBM shall have no responsibility to update this information. IBM products are warranted, if at all, according to the terms and conditions of the agreements for example, IBM Customer Agreement, Statement of Limited Warranty, International Program License Agreement, etc.) under which they are provided. Information concerning non-IBM products was obtained from the suppliers of those products, their published announcements or other publicly available sources. IBM has not tested those products in connection with this publication and cannot confirm the accuracy of performance, compatibility or any other claims related to non-IBM products.

IBM makes no representations or warranties, express or implied, regarding non-IBM products and services.

The provision of the information contained herein is not intended to, and does not, grant any right or license under any IBM patents or copyrights. Inquiries regarding patent or copyright licenses should be made, in writing, to:

IBM Director of Licensing IBM Corporation North Castle Drive Armonk, NY 10504-1785 U.S.A.

Performance is based on measurements and projections using standard IBM benchmarks in a controlled environment. All customer examples described are presented as illustrations of how those customers have used IBM products and the results they may have achieved. The actual throughput or performance that any user will experience will vary depending upon considerations such as the amount of multiprogramming in the user's job stream, the I/C configuration, the storage configuration, and the workload processed. Therefore, no assurance can be given that an individual user will achieve throughput or performance students there.

© Copyright International Business Machines Corporation 2009. All rights reserved.

Note to U.S. Government Users - Documentation related to restricted rights-Use, duplication or disclosure is subject to restrictions set forth in GSA ADP Schedule Contract and IBM Corp.

	15
Set message type mediation primitive	© 2009 IBM Corporation