

IBM Business Analytics

Smarter Decisions. Better Results.

Rajesh Shewani Technical Sales Leader – India/SA IBM Business Analytics rshewani@in.ibm.com

1









... to help build a Smarter Planet



Data Explosion In A Smarter World!

Volume of Digital Data

- 57% CAGR for enterprise data through 2010
- Machine generated data : Sensors, RFID, GPS..

Variety of Information

- 80% of new data growth is unstructured content
- Emails, images, audio, video..

Velocity of Decision Making

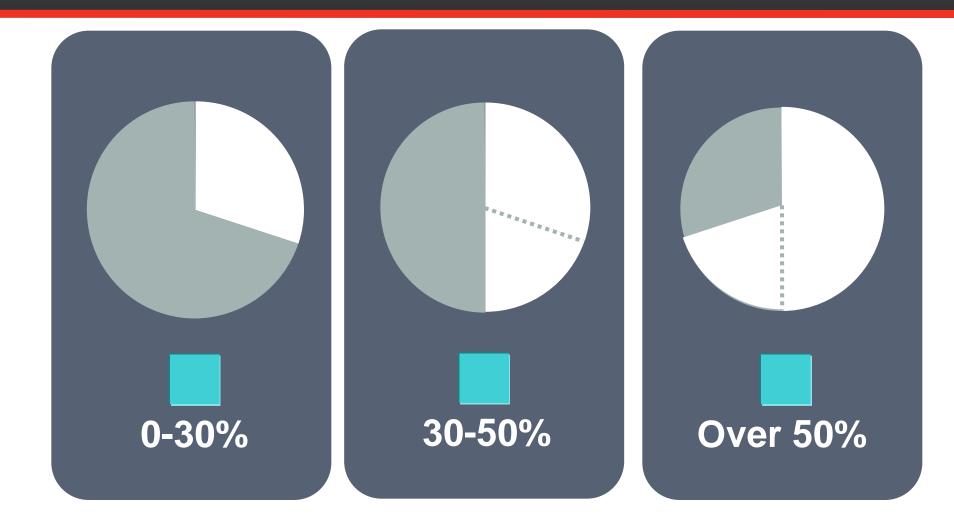
- Rapidly changing business climate
- Need to get ahead of the curve : predict issues and fix them



New Data \implies New Information \implies New Decisions

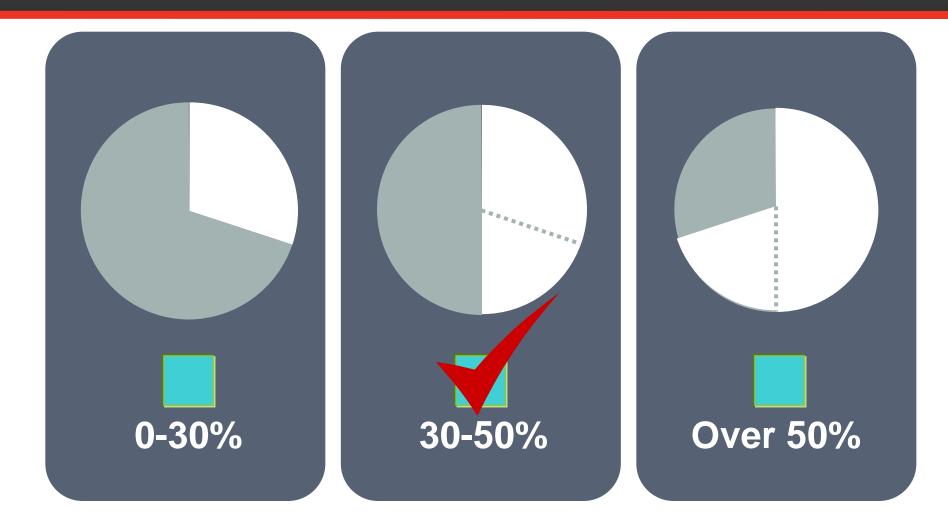


Percentage of users that don't have confidence in their information



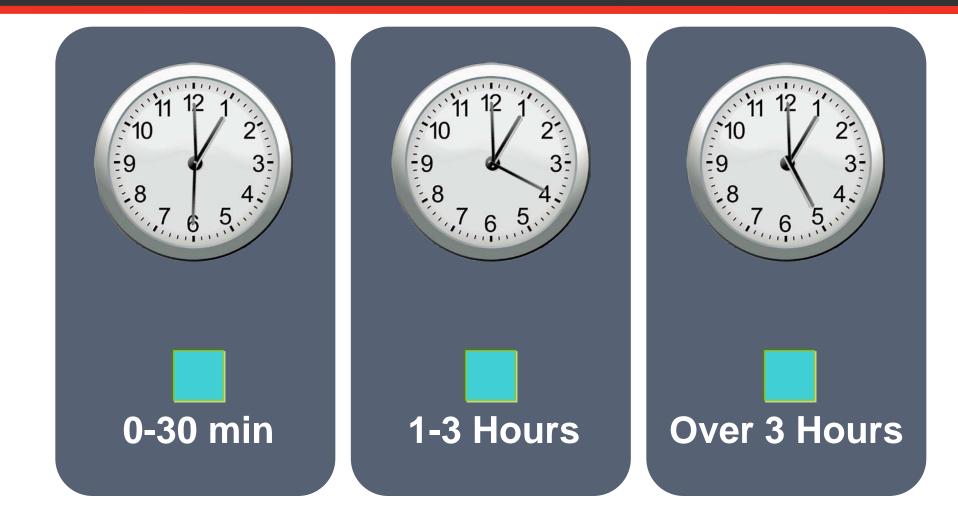


Percentage of users that don't have confidence in their information



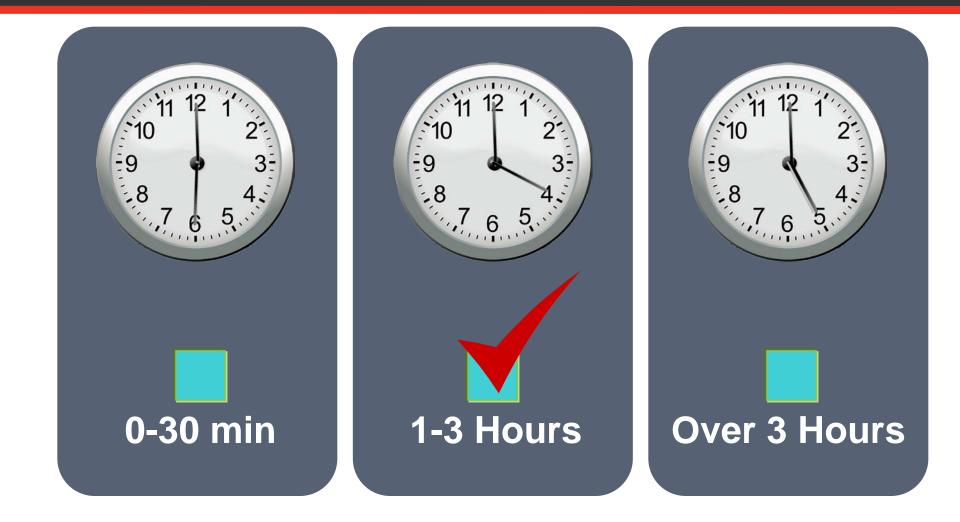
5

How much time do managers waste each day, searching for information?



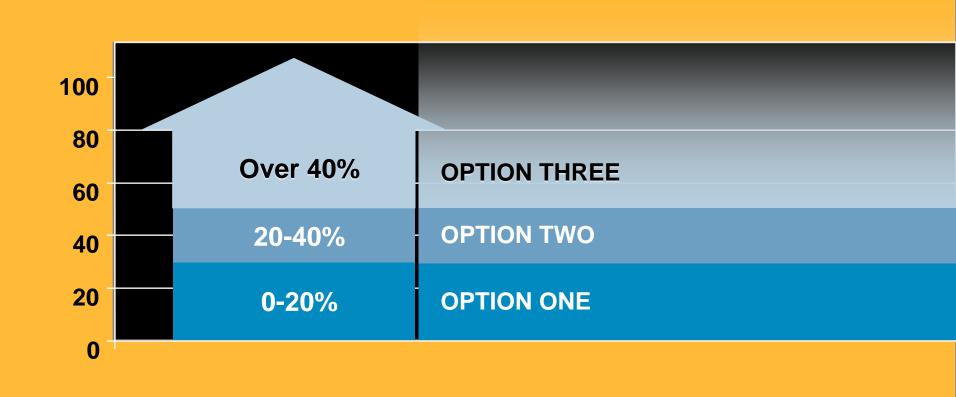


Time managers waste each day searching for information



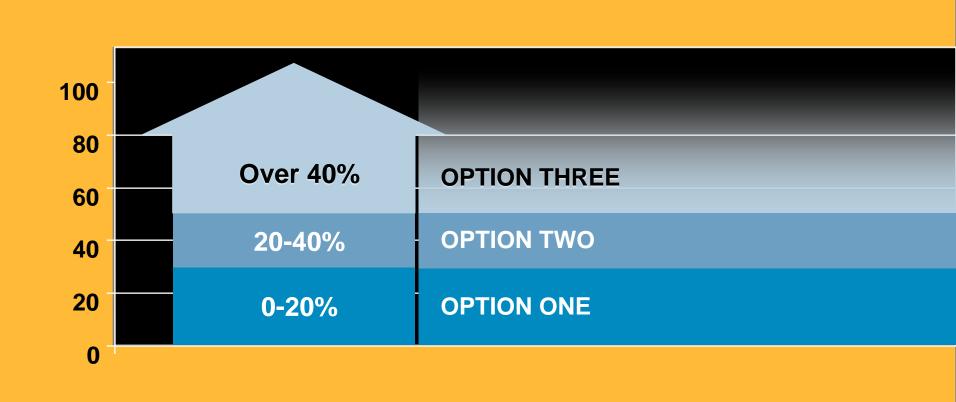


What percentage of managers accidentally use the wrong information at least once a week?



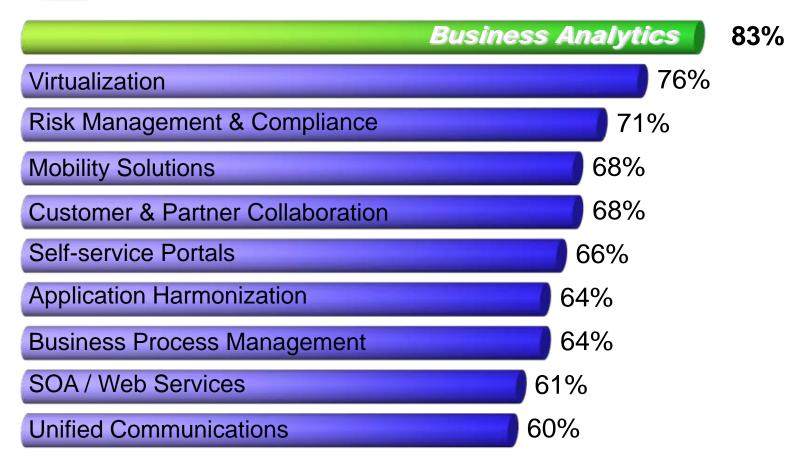


Percentage of managers accidentally use the wrong information at least once a week









Source: IBM Global CIO Study 2009, n = 2345,



New Investments Increasingly Focus on Optimization Organizations Striving for Competitive Advantage

Business Optimization Growth is 2 Times Faster than Business Automation

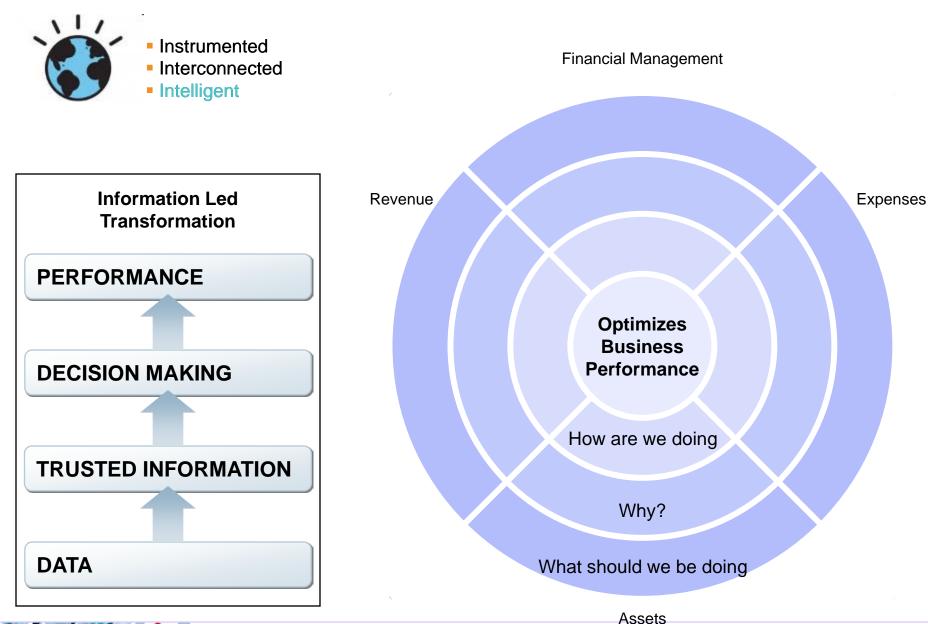
Competitive Advantage





Business Analytics







IBM is Aligning Behind Four Key Initiatives

"Our resources are limited" I need efficiency





"My infrastructure is inflexible and costly" I need to respond quickly

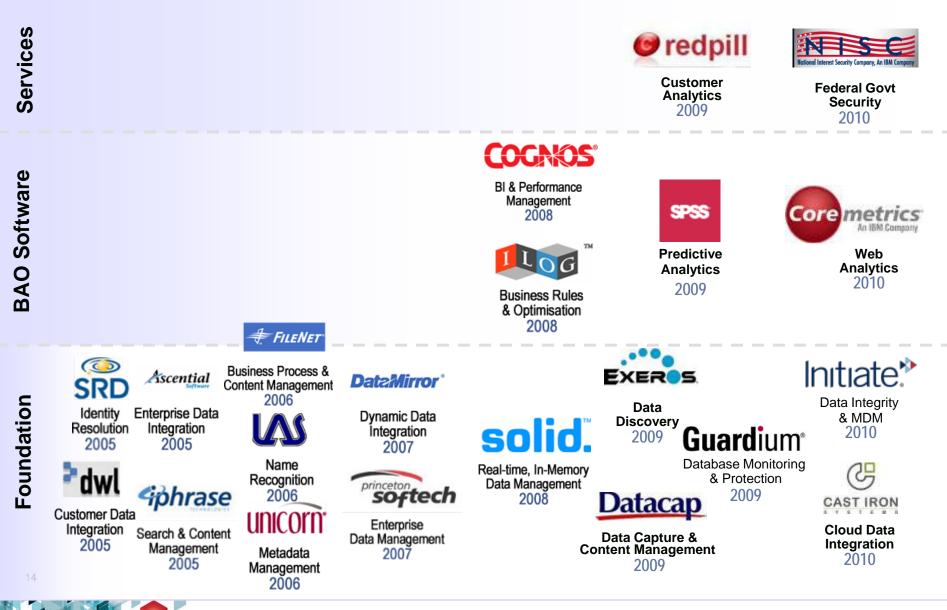


"New business & process demands" I need to work smart





IBM Investing in Core Business Analytics & Optimization Capabilities



Continued Expansion of These Core Capabilities

OpenPages

• Proven GRC solutions leadership; ~ 200 customers across all sectors

• Addresses a growing market opportunity

- Expands applications to Enterprise-Wide Risk Management
- Supports "Office of Finance" with Compliance and Risk Management
- Deepens existing industry solutions for Integrated Risk Management
- Arms BAO Services practice with world-class enabling technology platform
- Synergy with Information and IT Governance, Risk Management, and Security
- As partner, already embeds IBM Cognos BI and offers IBM Hosting

N NETEZZA

- Leading provider of data warehouse appliances with over 350 clients with blue chip reference accounts in all major industries
- Extends market opportunity
 - Complements workload optimized systems, and Cognos, SPSS, InfoSphere software
 - Speed and simplicity of deployment accelerates solutions in high-growth markets and among small and mid-size clients
- **Complementary expertise;** Netezza technology and expertise in focused appliances will extend innovation leadership in information appliances

The acquisition is subject to applicable regulatory clearances and other customary closing conditions.

15

Custo

IBM COGNOS 10: INTELLIGENCE UNLEASHED

Foundation

Services

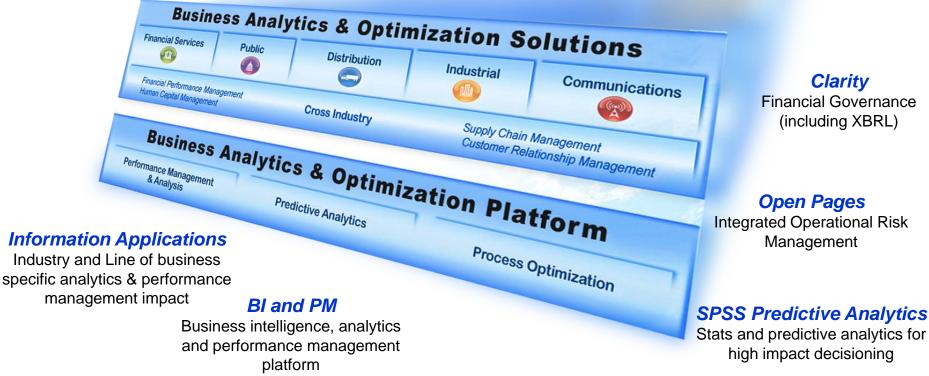
IBM Business Analytics



Cognos. software

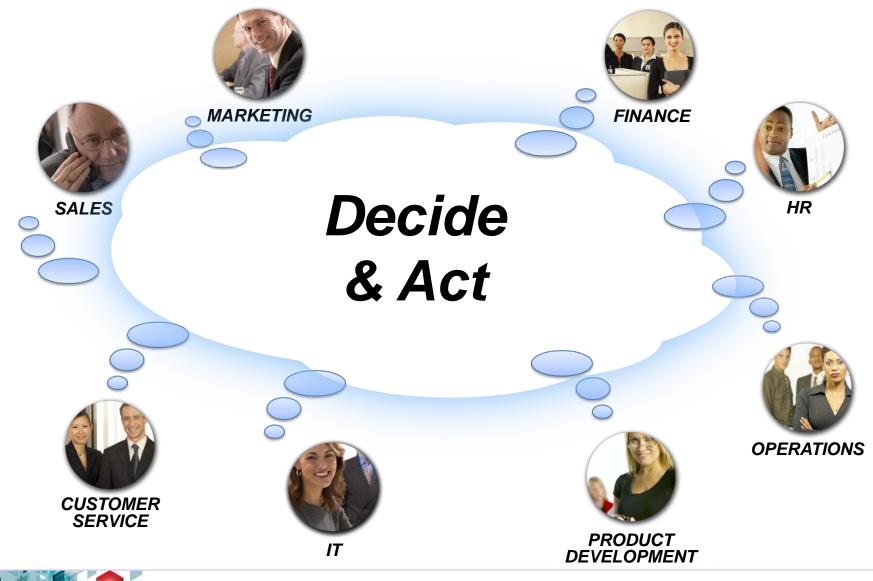




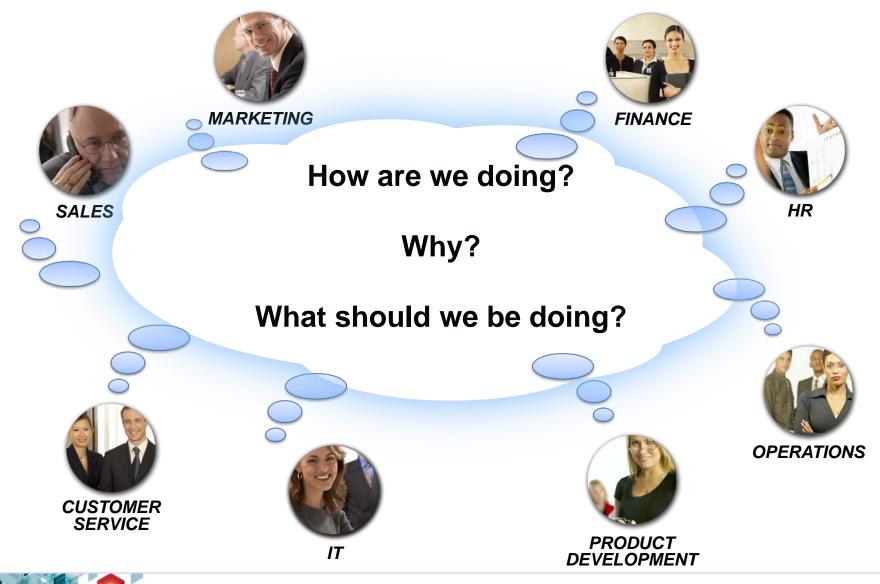


16

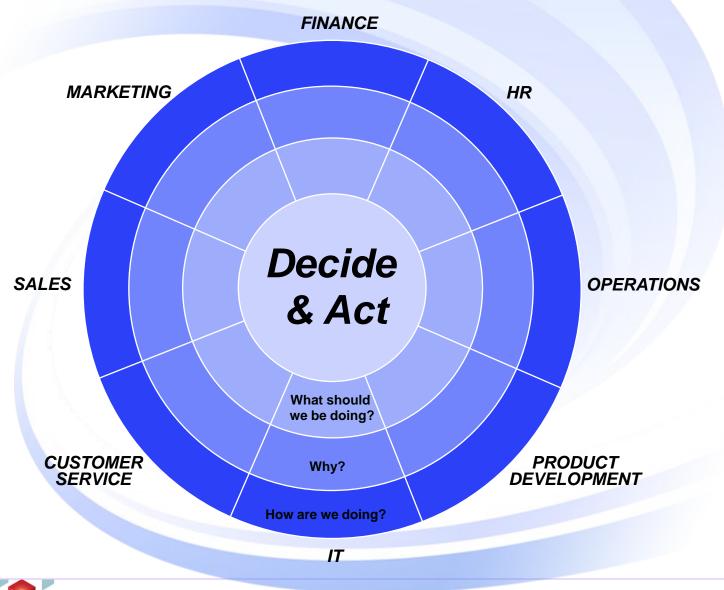
Optimizing Business Performance



Optimizing Business Performance

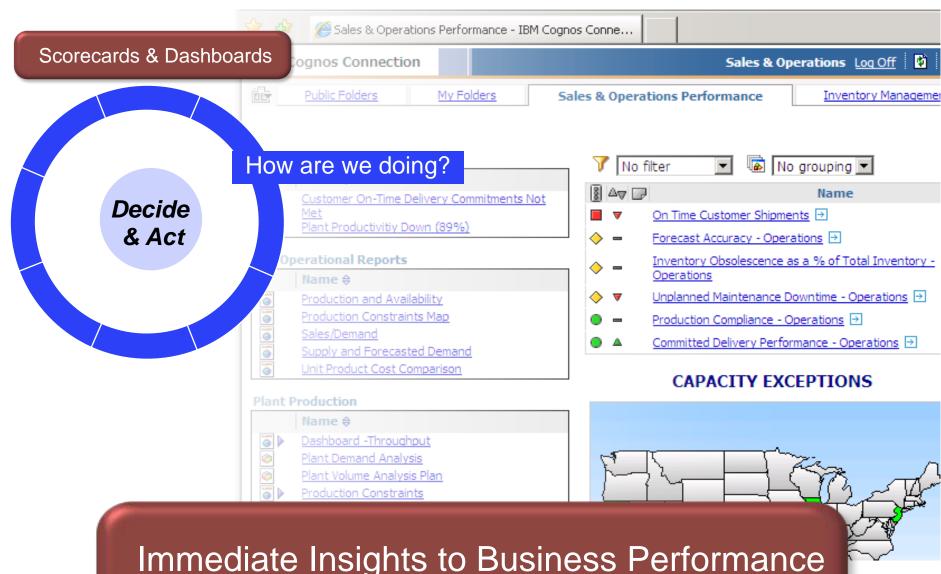


Informed, Aligned Decisions and Actions



19

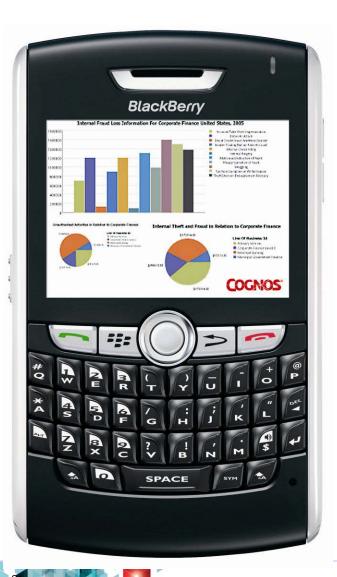
For Example.....



IBM COGNOS 10: INTELLIGENCE UNLEASHED

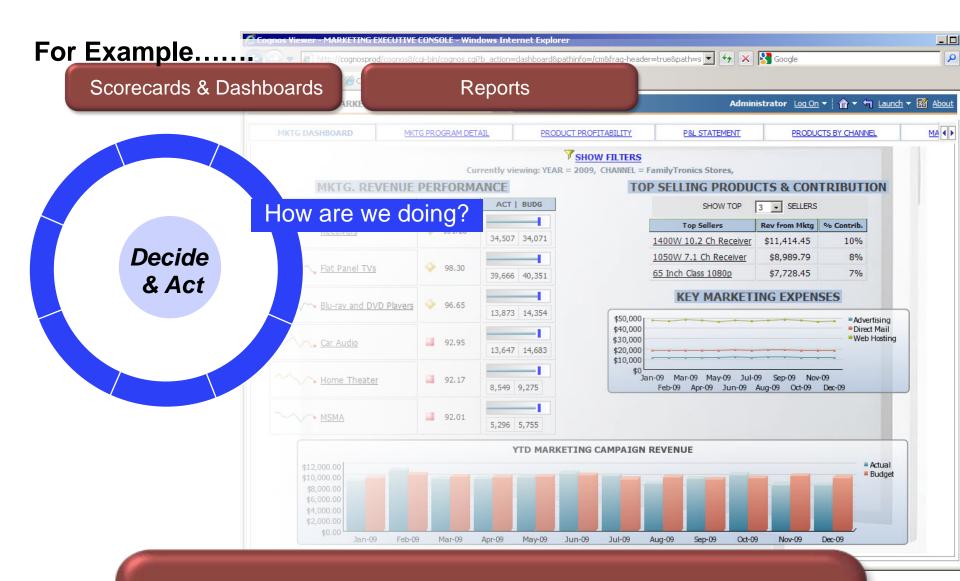
20

Example: Cognos Mobile



Delivers Cognos 8 BI content to mobile users

- Can view and interact with the exact same reports that have been authored for the Web, PDF...
- Leverages the Cognos 8 platform, including security
- Rich native client purpose-built for BlackBerry, Windows Mobile, Symbian

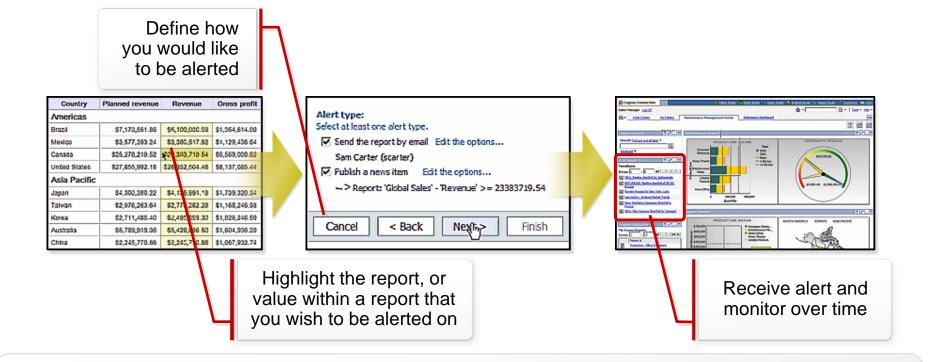


Immediate Insights to Business Performance



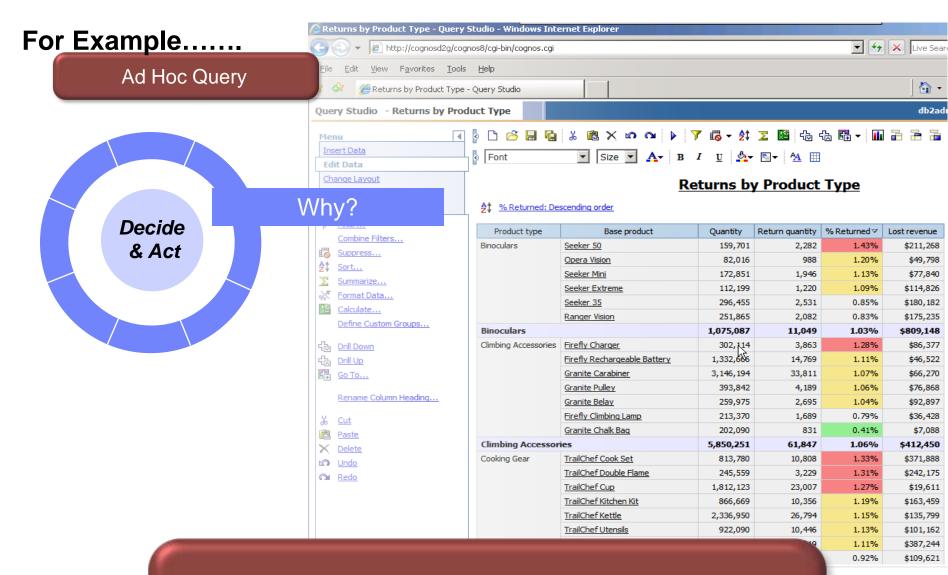
Immediate Insights to Business Performance

Example: Self-Service Personal Alerts

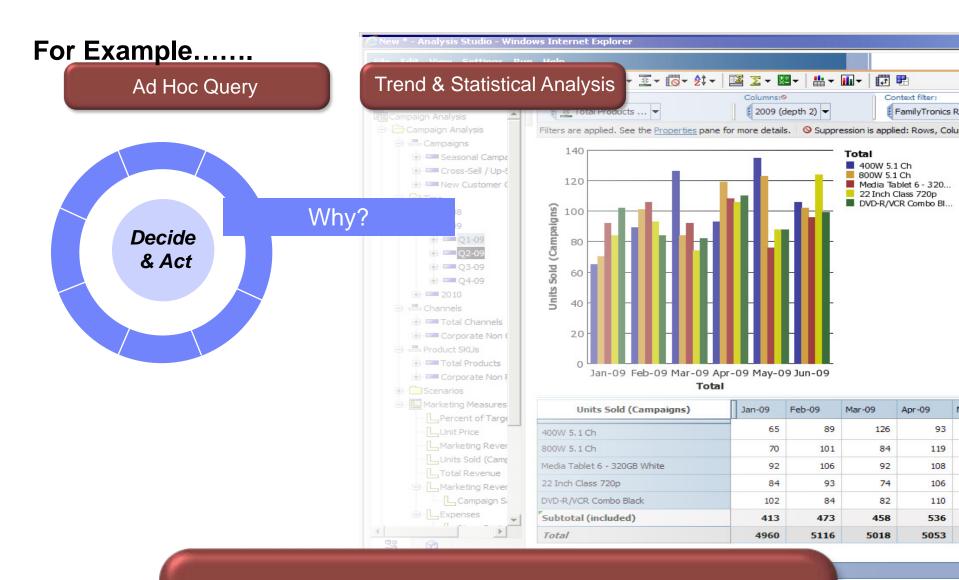


- Users can easily create their own alerts for scheduled reports
- Users can control when and how they receive critical information without IT intervention

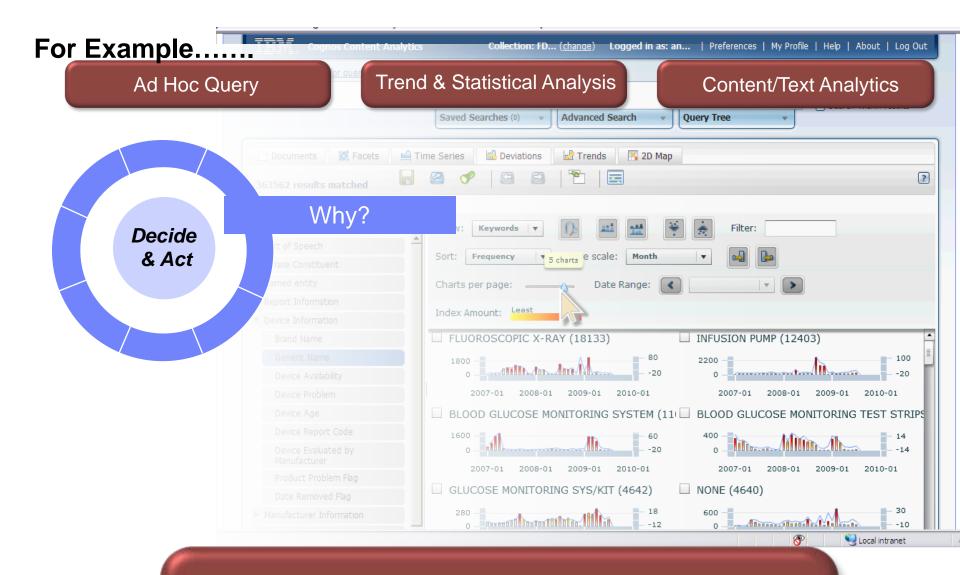




Deeper Analysis of Trends & Patterns

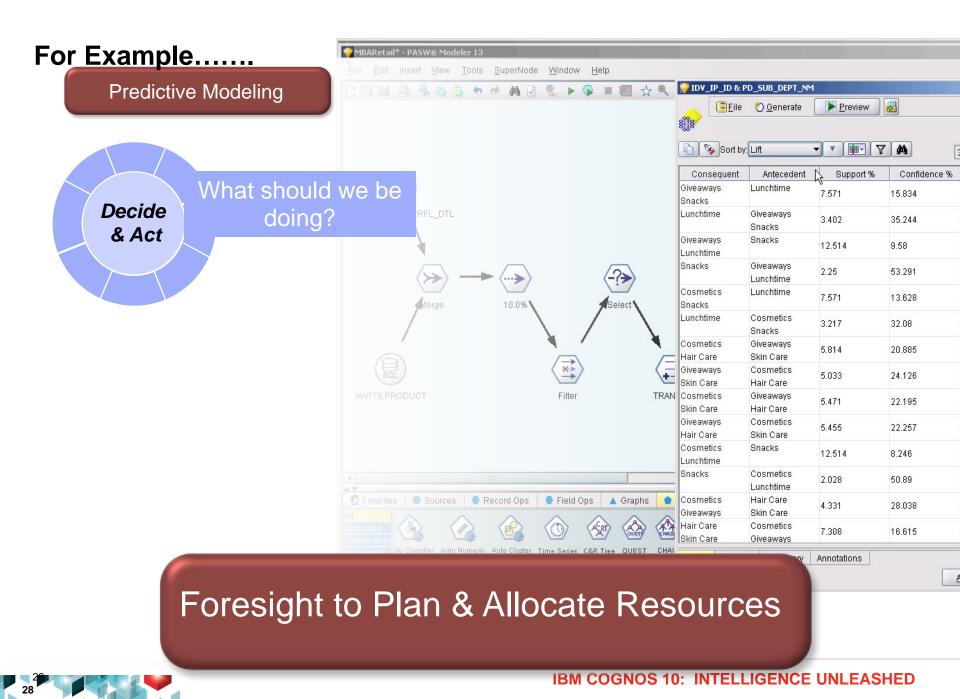


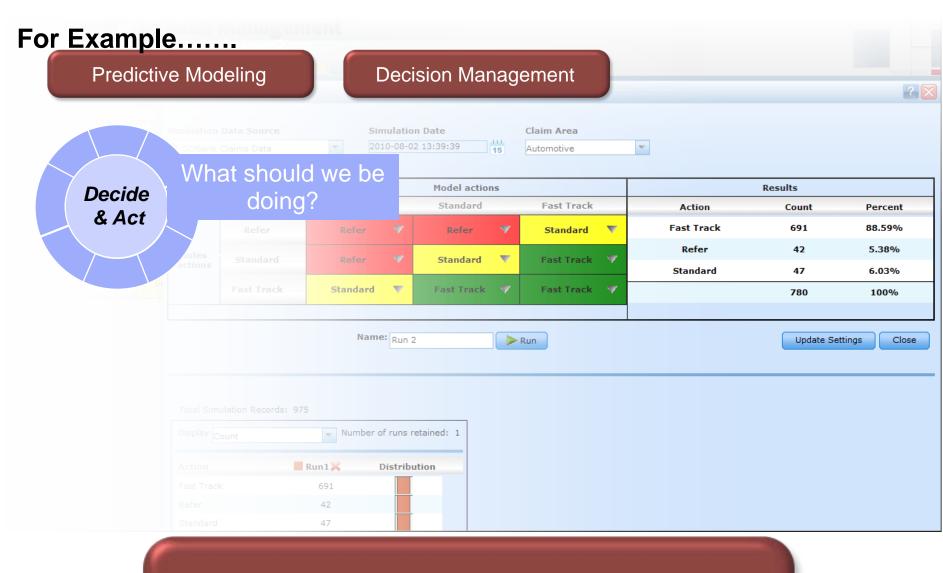
Deeper Analysis of Trends & Patterns



Deeper Analysis of Trends & Patterns

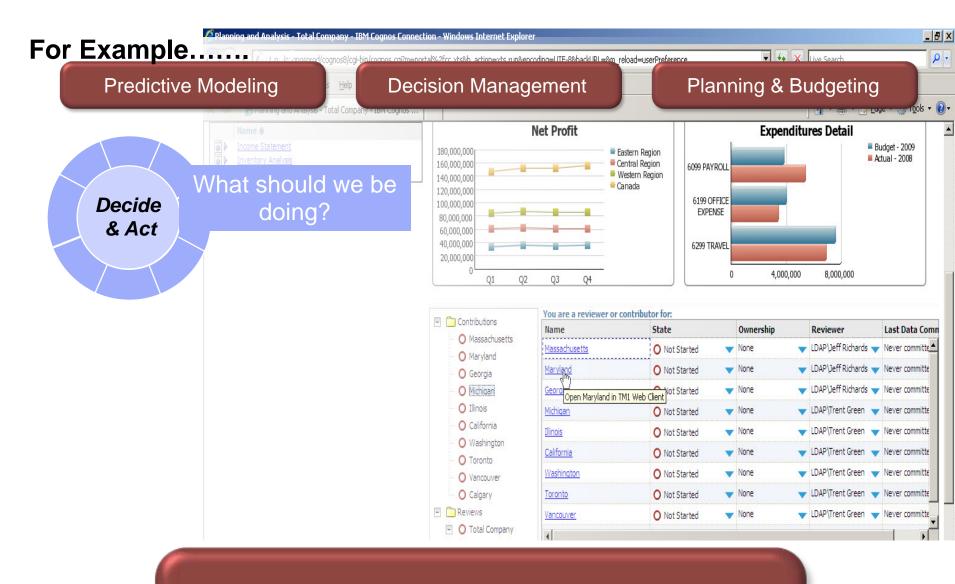






Foresight to Plan & Allocate Resources

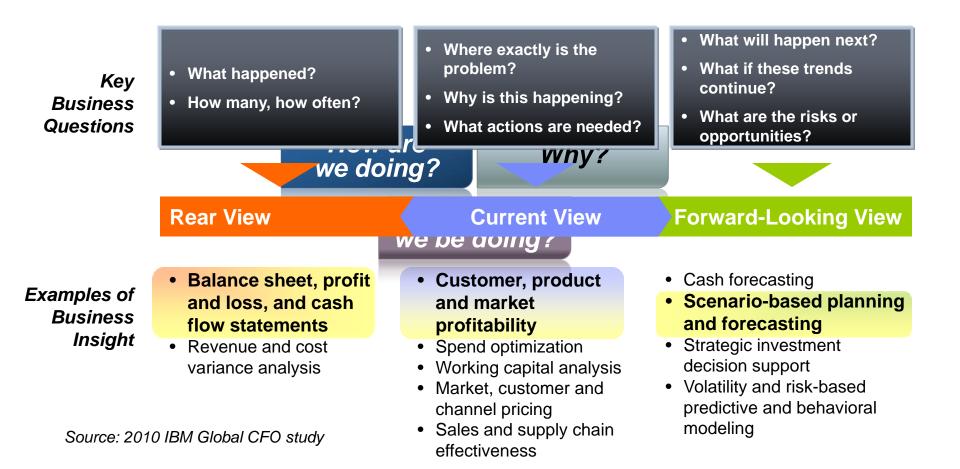




Foresight to Plan & Allocate Resources



Three Questions for Business Insight



All BI Capabilities in One Solution

Full range of capabilities needed to improve decision-making and manage performance




Eliminates need for multiple tools, lowering costs and easing standardization









Cognos 10: Intelligence Unleashed

Smarter Decisions. Better Results.

Freedom to **Think**

- Unified workspace
- All time horizons
- Progressive interaction

Connect with Others

- Decision networks
- Business context
- Accountability

and Simply Do

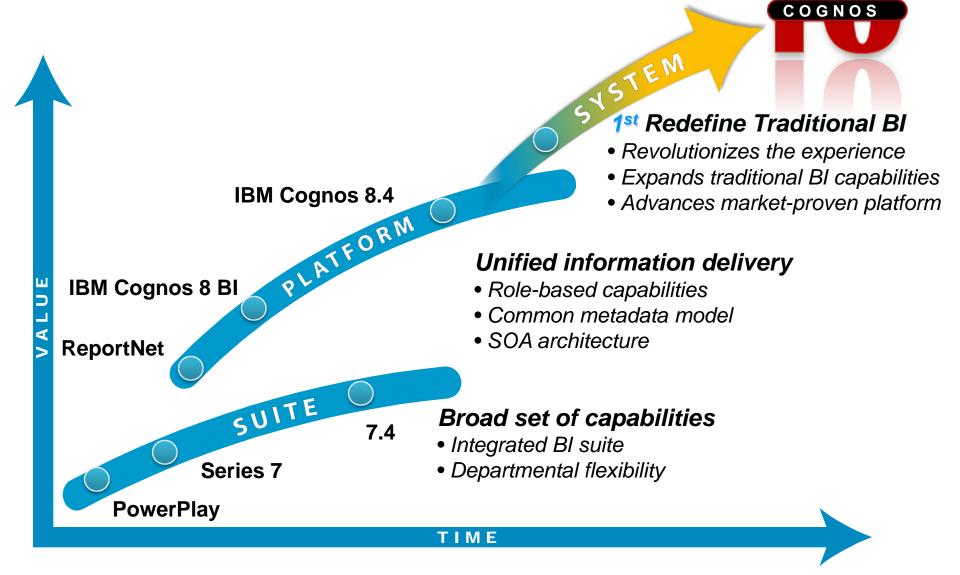
- Mobile and Disconnected
- Integrated
- Real-time



A revolutionary BI workspace delivered on a proven platform with seamless upgrade



Cognos 10 begins a new series of innovations for Business Analytics





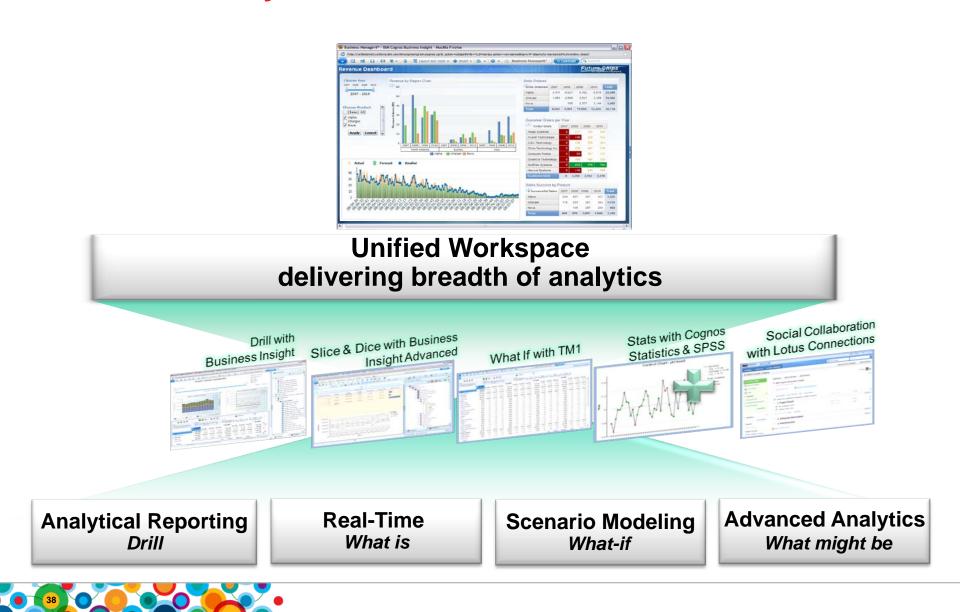
The Top 10 of Cognos 10

- 1. Unified workspace with greater power, intuitive navigation and cleaner look
- 2. Breadth of analytics across historical, real-time and predictive information
- **3.** Collaborative BI through built-in collaboration and social networking
- 4. Easy data inclusion by the business from one value, to entire data sets and external files
- 5. Analytics on the go for more devices and disconnected interaction
- 6. Faster performance with in-memory processing
- 7. Seamless upgrade and ease of ongoing management
- 8. Trusted expertise with built-in training videos, 'how-to' books and user communities
- 9. Expanded deployment options include Cloud, System z, and Power
- **10. Cognos 10 Ready added value** of TM1, Planning, Analytic Applications and SPSS Modeler





Unified workspace with greater power, intuitive navigation and cleaner look Breadth of analytics across historical, real-time and predictive information Ö



🕙 Business Manager6* - IBM Cognos Business Insight - Mozilla Firefox

📶 http://vottbidemo01.ottawa.ibm.com/ibmcognos/cgi-bin/cognos.cgi?b_action=icd&pathinfo=%2Fmain&ui.action=view&encoding=UTF-8&errURL=javascript%3Awindow.close()

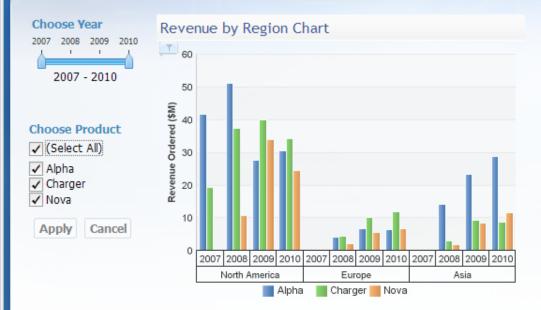
📸 🔚 🔤 🗳 🎏 Layout and Style 🗸 🍁 Insert 🗸 🏠 👻 🕜 👻 🏠 Business Manager6*

« Content Q Search

Future-Chips

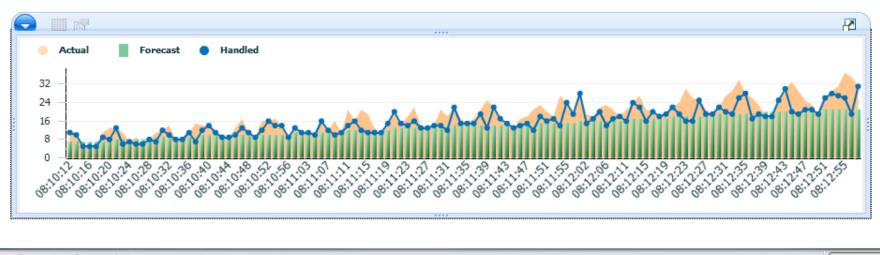
☆

Revenue Dashboard

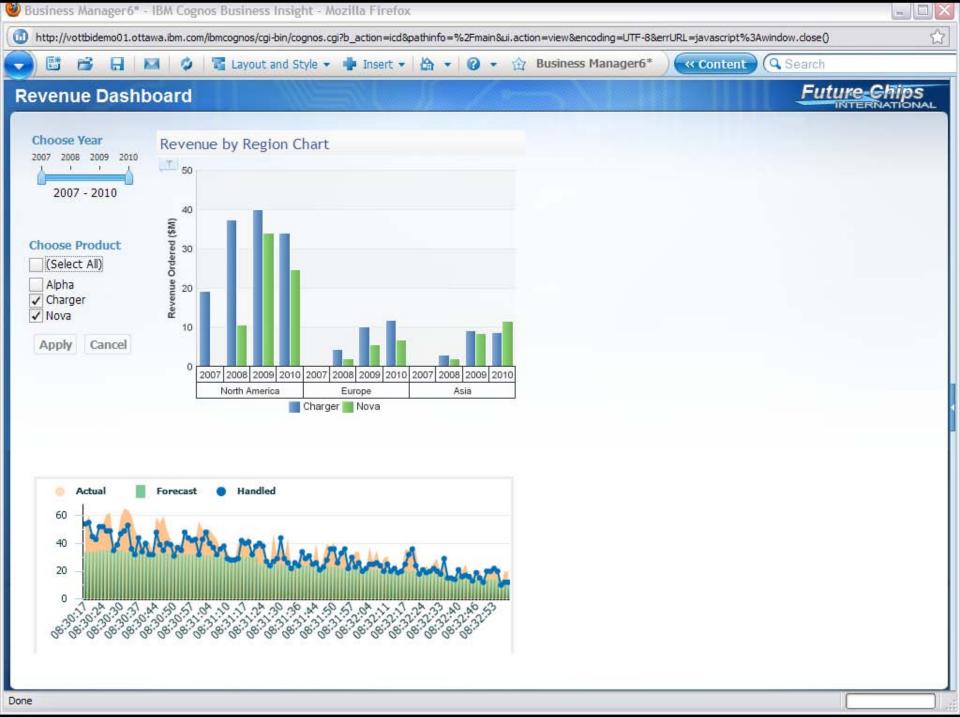


Units Ordered

Units Ordered	2007	2008	2009	2010	Total
Alpha	3,475	6,527	5,762	6,916	22,680
Charger	1,068	2,588	3,547	3,359	10,562
Nova		786	2,557	2,149	5,492
Total	4,543	9,901	11,866	12,424	38,734



Transferring data from vottbidemo01.ottawa.ibm.com...



What-if analysis and local scenarios



"How much do we need to increase pipeline or conversion rates to impact sales for poorly performing segments by \$X"? – Sales Manager

"If we reduced materials and inventory holding costs by 5%, how much would this reduce our total inventory costs"? - Operations Manager

"If we decreased campaign and promotional spending by x%, how much would this impact our lead generation numbers"? - Marketing Manager

"How would a 10% reduction in our sales workforce potentially impact sales performance"? - HR Manager



- Everyone needs greater understanding to drive better decisions in the organization
 - All decision makers need insight beyond dashboards and managed reports
 - Analysts need to inform the organization with insight beyond reporting numbers
 - Advanced Analysts want to uncover patterns and relationships beyond information manipulation
- Organizations need to expand the information set they consider for analysis
 - Analyzing all available information to drive informed decisions
- Organizations must infuse analysis throughout decision-making to sustain competitiveness
 - Ability for all users to analyze information to drive better business decisions
 - Business users want to self-discover, manipulate information, model data to create scenarios



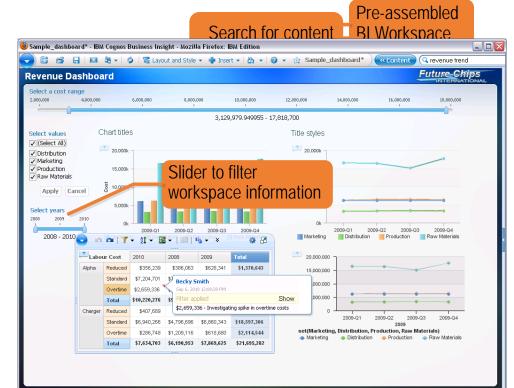
A BI workspace that is the start of your day

Intuitive and easy to use it is the single place that you go to find and do your work.

IBM Cognos Business Insight

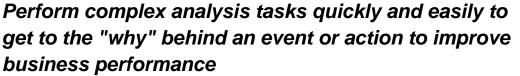
Solution Highlights

- Pre-assembled workspace content
- Search assisted authoring
- Drag and drop assembly
- Dynamically filter
- Quicker and deeper insight in to data
- Seamless graduated experience





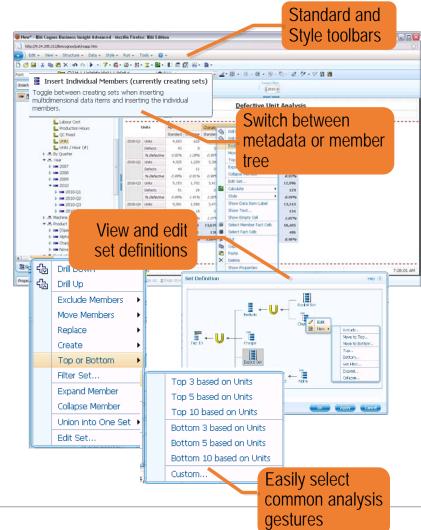
Seamlessly shift to more advanced analysis



IBM Cognos Business Insight Advanced

Solution Highlights

- Intuitive drag-and-drop interface
- Integrated data exploration and analysis
- Calculations, drill, filter, pivot, top/bottom count
- Manage set definitions
- Flexible format, layout and distribution
- Multiple queries, formatting and charting



Business Analyst



Collaboration is Everywhere



Ś



The Chasm

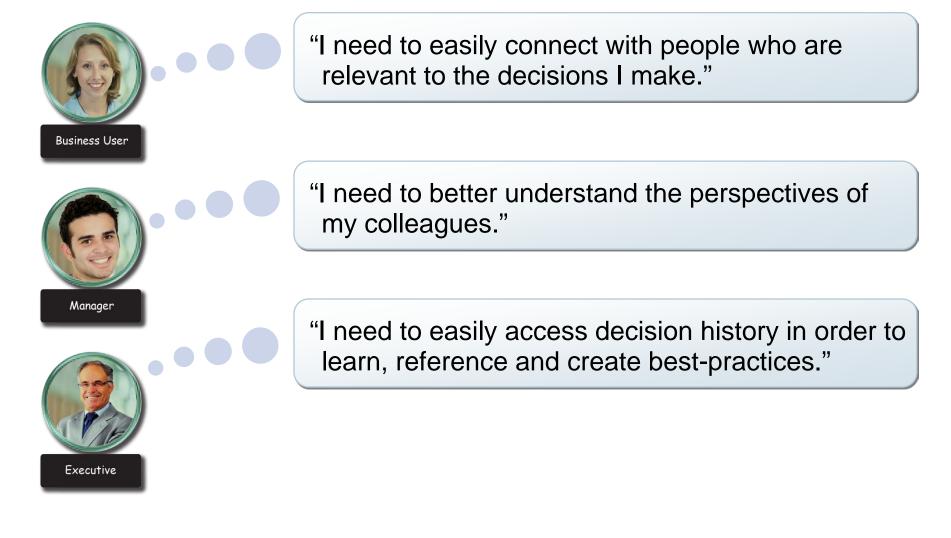







Expectations in a business context







How you collaborate with BI today




Ö



How you collaborate with BI today

Did you include all the right people?


6)



Did you have all the information to make the right decision?



How you collaborate with IBM Cognos Collaboration

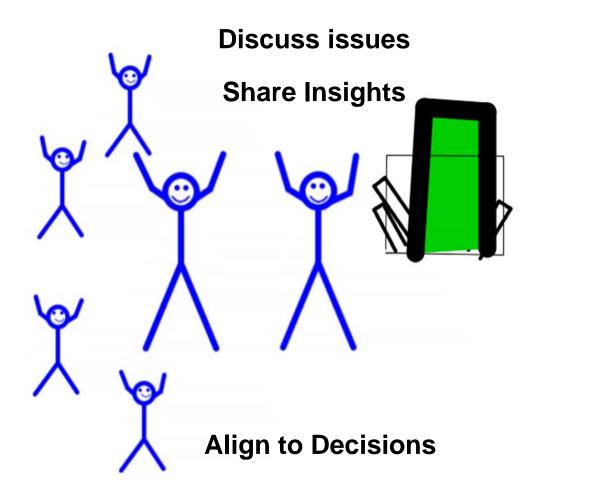


Ö



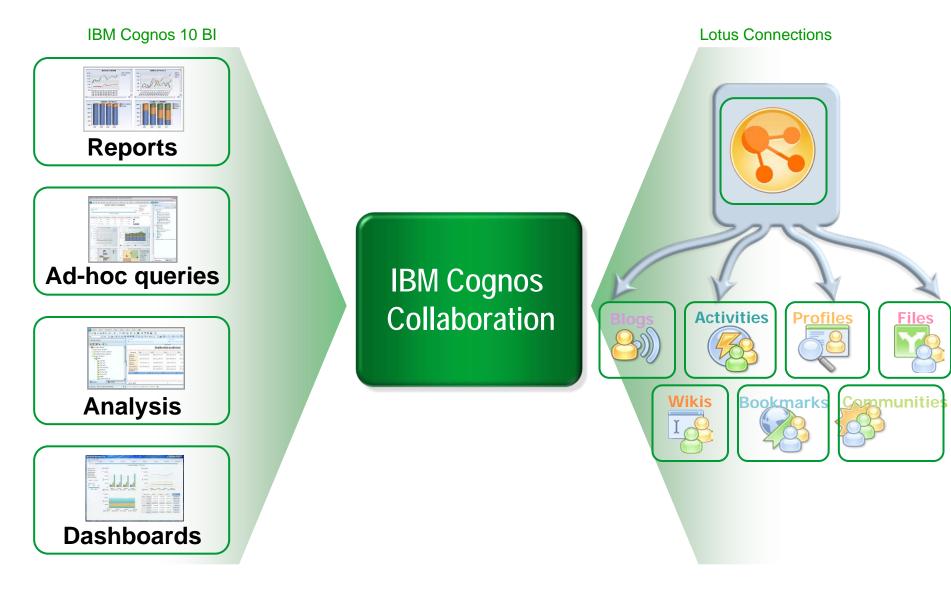
How you collaborate with IBM Cognos Collaboration

Ö



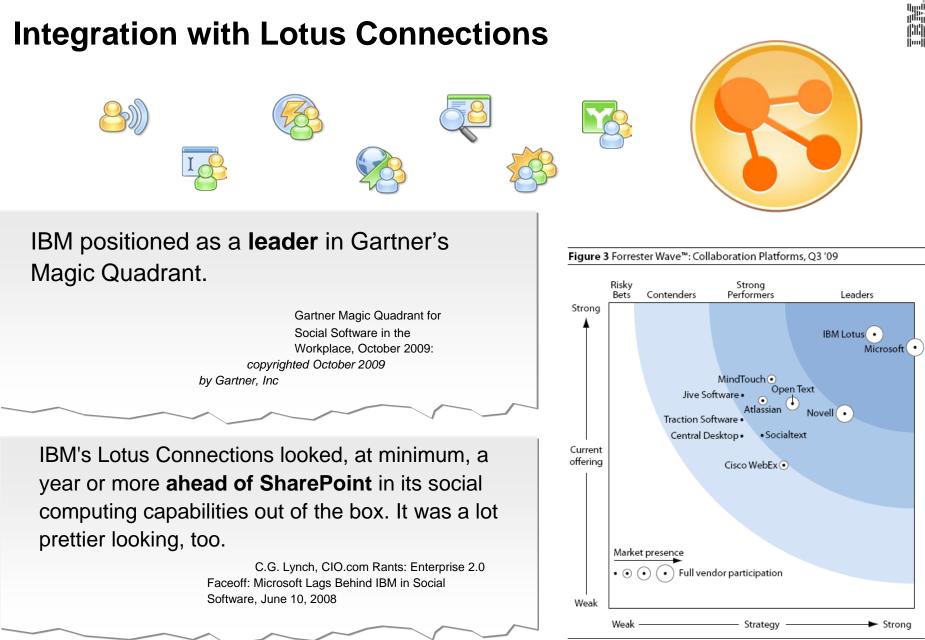


IBM Cognos Collaboration

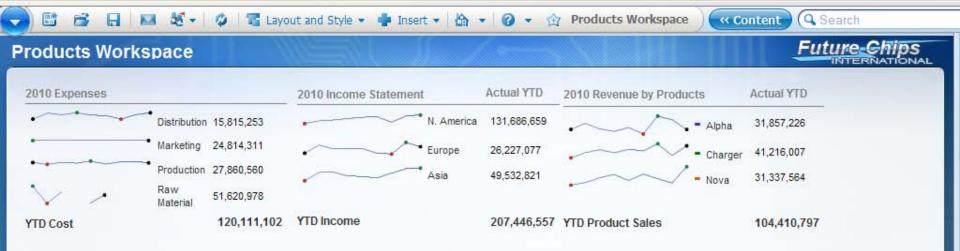


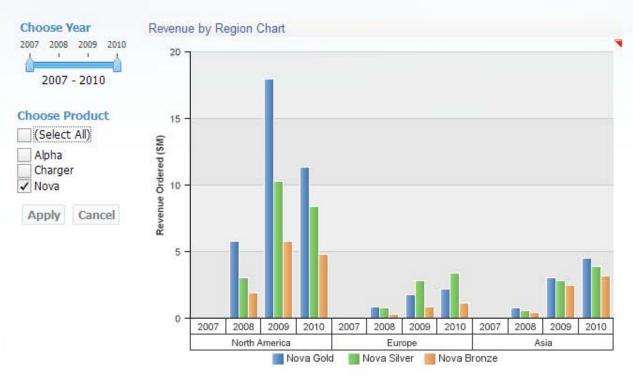
Ö





Source: Forrester Research, Inc





			~	1.4			
	nit	0	() r	n.	or	0	ct.
0	1111	э.		u	CI.	0	u

Units Ordered	2007	2008	2009	2010	Total
Nova Gold		402	1,208	899	2,509
Nova Silver		239	855	787	1,881
Nova Bronze		145	494	463	1,102
Nova		786	2,557	2,149	5,492

Sales Success by Product

# Successful Sales	2007	2008	2009	2010	Total
Nova Gold		89	194	170	453
Nova Silver		63	130	154	347
Nova Bronze		55	99	111	265
Nova		105	257	240	602

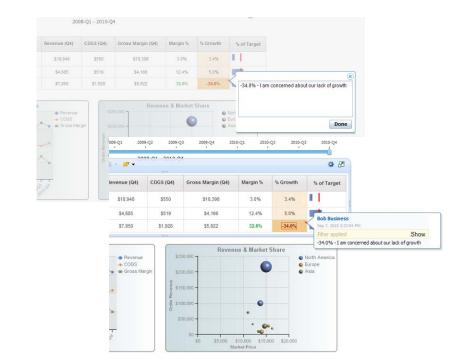
Ensure greater context for decisions

Add another dimension to the information

Annotations

Solution Highlights:

- Add, view and edit comments on reports, report parts, individual cells or data points in reports and report parts
- Comments are indicated by colored flags
- All annotations are included as endnotes when exporting



Ö



Build a reliable corporate memory

Easily reference past decisions

Integrated Search

Solution Highlights:

- Search for the following directly from Business Insight:
 - Lotus Connections Activities history
 - Annotations
 - Current Lotus Connections Activities
 - Any related items in Lotus Connections



6)



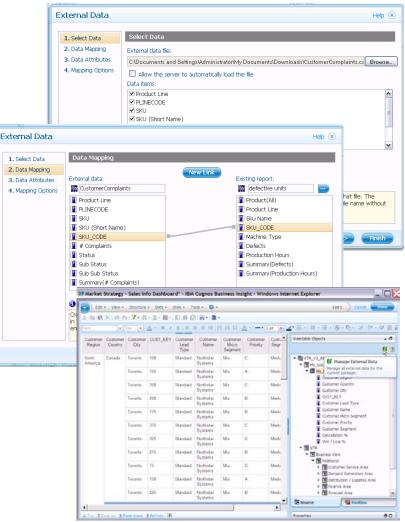
Easy data inclusion by the business from one value, to entire data sets and external files

Combine external, departmental, and your own data to corporate information resulting in broader perspectives

External Data

Solution Highlights

- Import external data sources into reports or query subjects
- Leverage external data as report filters
- Publish for reuse and update
- Provide IT governance



¢ M

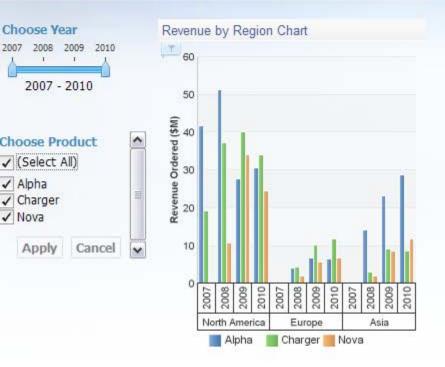
(DC))

İmi





evenue Dashboard



Units Ordered

Units Ordered	2007	2008	2009	2010	Total
Alpha	3,475	6,527	5,762	6,916	22,680
Charger	1,068	2,588	3,547	3,359	10,562
Nova		786	2,557	2,149	5,492
Total	4,543	9,901	11,866	12,424	38,734

Sales Success by Product

Successful Sales	2007	2008	2009	2010	Total
Alpha	294	487	407	437	1,625
Charger	115	284	361	363	1,123
Nova		105	257	240	602
Total	409	876	1,025	1,040	3,350

Future-Chips

Business drivers for disconnected BI consumers *(Executives/front-line workers) are looking to...*

Interact with a rich user interface, and easily filter data in dashboards with prompts	Interactivity
Access and work with information without wait times	Performance
Access and interact with dashboard content while disconnected from the network	Disconnected
Access dashboards as attachments in email rather than through a website	Distribution

K

11.



Offline interactive Dashboard and analysis, delivering very fast, self contained BI to reach more users

Extend the reach of BI and analytics to a broad audience of consumers so they can use interactive reports to uncover new insights and opportunities.

IBM Cognos Active Report

Solution Highlights

- Disconnected reporting application
- Self-contained, interactive content
- Easy to consume
- Mass deployment, Easy consumption
- Performance



6)



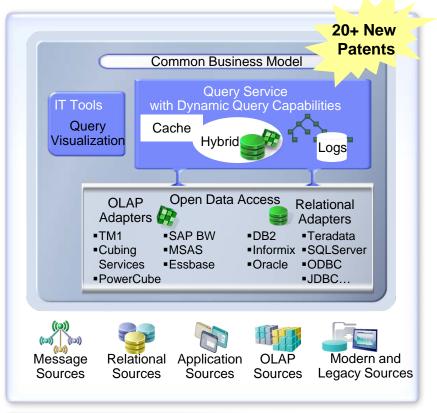
Faster performance with in-memory processing

Deliver optimized access to all data regardless of where it resides

IBM Cognos Platform

Solution Highlights

- Enhanced Query Service with Dynamic Query:
 - 64-bit in-memory optimized query generation with pattern intelligence to improve performance against complex heterogeneous data
 - In-memory calculations and aggregate operations for faster compute time
 - New optimized caching for hierarchies, members, facts, calculations and prompts for improved report performance
 - Initial conformance is for OLAP sources: SAP BW, TM1 and Essbase.



3x faster query

* When compared against IBM Cognos 8 BI software. Based on selective results from tests conducted in the IBM Performance and Scalability Labs on pre-release Cognos 10 software

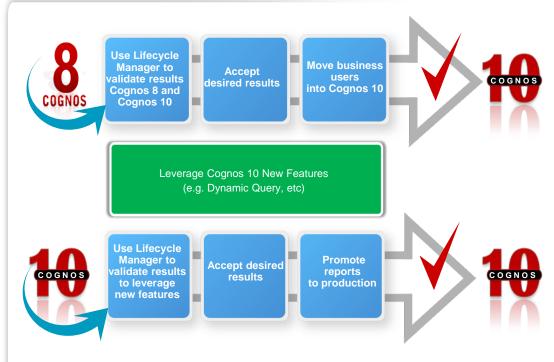


Seamless upgrade and ease of ongoing management

Reduce system management effort and speed time to deploy new functionality to the business community

IBM Cognos Lifecycle Manager

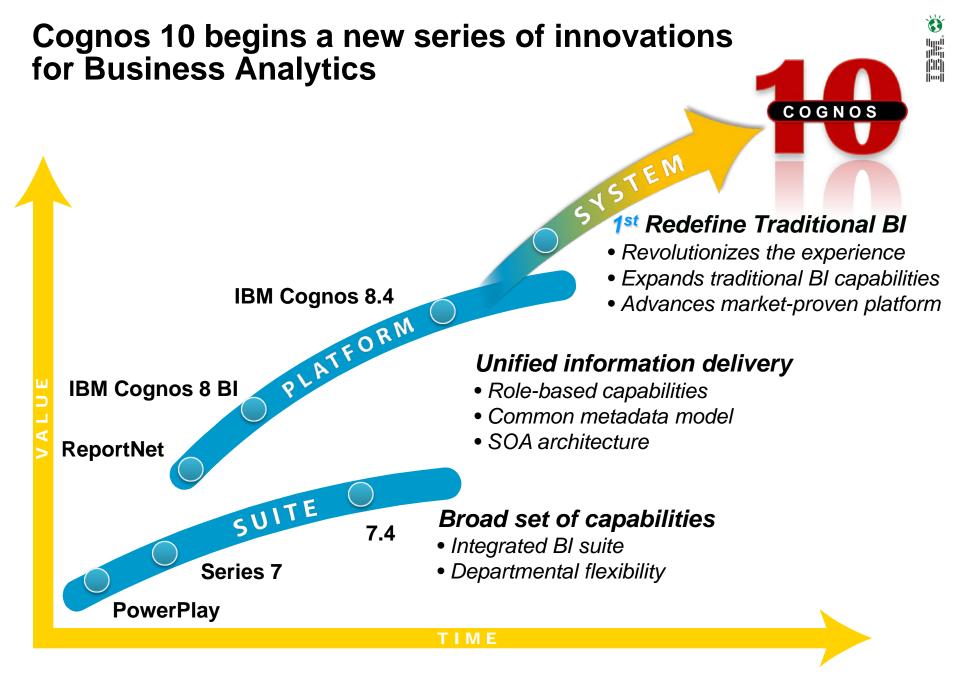
- Solution Highlights
- Validate single environment
 - Assess impact of change in operating environment, (e.g. refresh pack, data source changes)
- Compare multiple environments
 - Streamline upgrade process and increase IT efficiency
- Use beyond upgrade to quickly assess impact of any change that could effect BI content



Ö

Upgrade first, then leverage new features







Cognos 10: Intelligence Unleashed Smarter Decisions. Better Results.



Meet the needs of an evolving workforce

Step up team decision making

Accelerate business impact



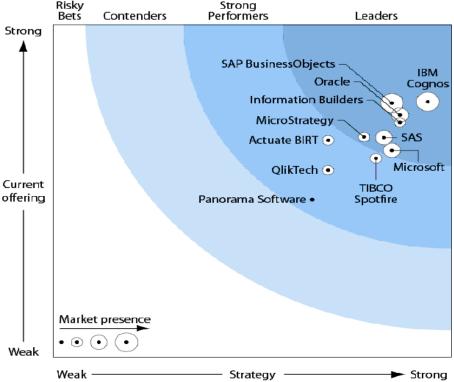
Forrester Wave Q4 2010 Chart for BI Offerings

Highlights

IBM is now the clear market leader in Current Offering and Strategy, having jumped ahead of SAP Business Objects.

IBM is now only vendor to be recognized as the leader in Strategy/Vision in both the ForresterWave for Enterprise BI and the Gartner Magic Quadrant for BI Platforms.

IBM leads the scoring in Current Offering, Architecture, Strategy, Product Direction (only vendor to receive a 5.00), Global Presence, Partner Ecosystem, and Functional Applications.



ð M



Gartner – For Predictive Analytics







Performance Management Platform of Choice



Insurance

- 9 of the world's top 10 Insurance companies
- 9 of the world's top 10 Property & Casualty companies
- 8 of the world's top 10 Life & Annuities companies
- 6 of the world's top 10 Reinsurers
- 7 of the world's top 10 Insurance brokers

Banking

- 10 of the top 10 US Banks
- 9 of the top 10 European Banks
- 6 of the top 10 Asian banks
- All top 10 Investment Banks





Manufacturing

- 9 of the top 10 High Tech companies
- 19 of the top 20 Consumer Goods companies
- Implemented by the Top 10 Automakers
- 5 of the top 7 global Oil & Gas companies



Performance Management Platform of Choice



Telecom

• 4 of the world's 5 largest Telecommunications companies

Life Sciences

- 25 of the top 30 Pharmaceutical Companies use Cognos BI
- 17 of the To 25 Pharmaceutical Companies use Cognos Enterprise Planning





Retail

- 25% of Top 250 Global Chains
- 36% of Top 100 Retailers
- 16% of Top 75 Food & Drug
- 17% of Top 100 Restaurants



Strong Customer Base in India: a sampling



