FORRESTER® CHALLENGE THINKING. LEAD CHANGE.

FORRESTER[®]

ECM and Shared Services Considerations

Cheryl McKinnon, Principal Analyst

October 2015

Agenda

- > The business technology agenda reshapes cost and deployment models
- > ECM and shared services
- > Q&A

Agenda

- > The business technology agenda reshapes cost and deployment models
- > ECM and shared services

> Q&A

Business priorities shift in response in response to the age of the customer

Which of the following initiatives are likely to b your organization's top business priorities over the next 12 months? (high or critical priority)



Source: Forrester's Business Technographics Global Priorities And Journey Online Survey, 2015

The Age Of The Customer Shifts The Focus To Business Technology

The CIO Mandate: Engaging Customers With Business Technology

		IT	ВТ
Who	i l	Employees Policy coerces practice.	Customers Value entices engagement.
What	110100110100110 110101100011010 0110(001)011010 1110(001)01101001 111010111000110	Business processes Defined by legal conventions	Customer patterns Shaped by customer data
Where		End-to-end control <i>On-premises simplifies securing.</i>	Integrating zones of authority <i>Cloud simplifies sharing.</i>
How		Risk reduction Waterfall methods limit exposure.	Value generation Agile methods co-create options.
When		Asset-based business model <i>Governance by fiat</i>	Services-oriented business model <i>Governance by contracting</i>

Source: Forrester Research, Inc. Unauthorized reproduction or distribution prohibited.

IT And Business Technology Agendas Differ Greatly

Embark On Your Road Map To BT Leadership

	IT agenda	BT agenda		
Management and governance				
Planning cycles	Typically annual	Synchronized with customer cycles		
Project focus	On time, on budget	Outcome delivered		
Innovation	Episodic	Continuous through dedicated resources		
Sourcing	Focused on costs	Focused on strategic issues		
Finance				
Business case development	Costs and benefits (ROI) emphasized	Flexibility and market risk emphasized		
Financial decision-making	Based on net present value (NPV)	Scalable, and tailored to specific case		
Purchasing and pricing	Fixed	Consumption-based		
Metrics and culture				
Performance assessment	Based on business operations	Based on business outcomes		
Employee engagement	Focused on internal operations	Focused on customers		

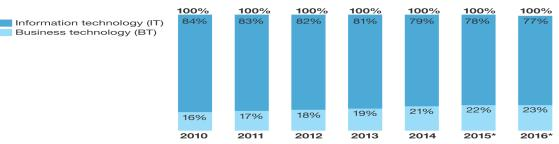
Anticipate shift from IT to BT spend

MOOSE = "the costs to **maintain** and **operate** the tech **organization**, **systems**, and **equipment**"

FORRESTER RESEARCH | CIOS

BT's Share Of Tech MOOSE Will Rise To 23% By 2016

Tame Your Tech MOOSE Before The BT Agenda Makes It Bigger



Total US business and government MOOSE spending on tech goods, services, and staff (Percent of total)

Note: Data excludes communications equipment used by telecommunications carriers in their core business operations.

*Forrester forecast

115762

Source: Forrester Research, Inc. Unauthorized reproduction or distribution prohibited.

Source: Tame Your Tech MOOSE Before The BT Agenda Makes It Bigger. May 2015

Agenda

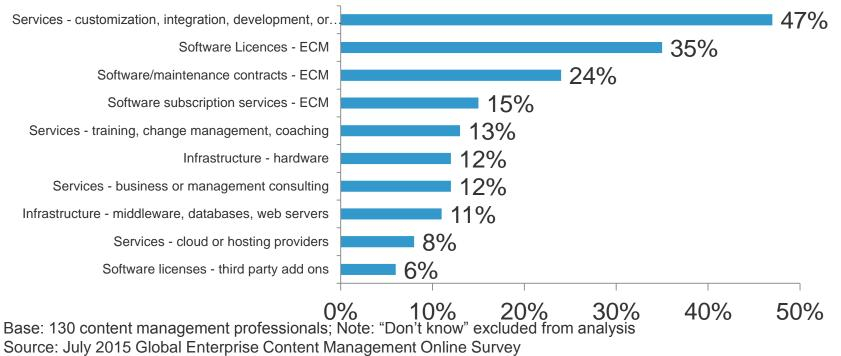
> The business technology agenda reshapes cost and deployment models

> ECM and shared services

> Q&A

Services are largest portion of ECM budgets

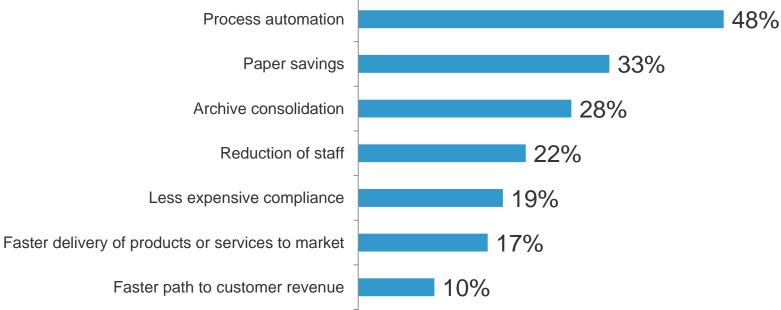
Where do you expect to spend the most of your ECM budget in the next 12 months? (Please select three choices)



Process automation tops ECM ROI

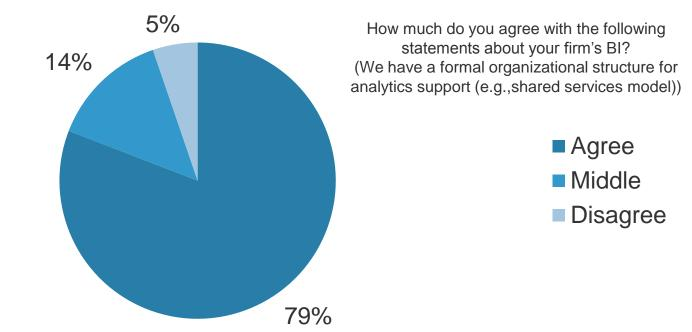
Where have you recognized return on investment (ROI) in ECM?

(select all that apply)



Base: 130 content management professionals; Note: "Don't know" and "Other" excluded from analysis Source: July 2015 Global Enterprise Content Management Online Survey

Data teams see value in a shared services model



Base: 331 Indian data and analytics decision-makers; Source: Forrester's Global Business Technographics Data And Analytics Survey, 2015

Centralization of capture is a top priority

Over the next 12 months, please rate the importance of the following capture initiatives – Responses "Important"

Centralize capture to support multiple lines of business

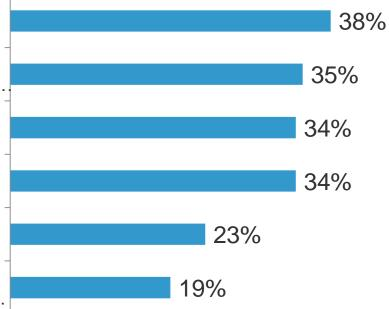
Extract more meaning out of captured documents to support up stream business..

Extend capture to mobile devices, such as tablets or phones

Extend capture to email, including attachments

Replace our older on-premises capture solution with another on-premises product

Replace our older on-premises capture solution with a software-as-a-service (SaaS) or hosted... Base: 121 content management professionals Source: July 2015 Global Enterprise Content Management Online Survey



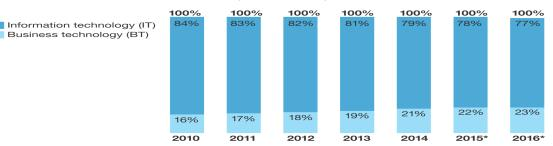
Anticipate shift from IT to BT spend

MOOSE = "the costs to **maintain** and **operate** the tech **organization**, **systems**, and **equipment**"

FORRESTER RESEARCH | CIOS

BT's Share Of Tech MOOSE Will Rise To 23% By 2016

Tame Your Tech MOOSE Before The BT Agenda Makes It Bigger



Total US business and government MOOSE spending on tech goods, services, and staff (Percent of total)

Note: Data excludes communications equipment used by telecommunications carriers in their core business operations.

*Forrester forecast

115762

Source: Forrester Research, Inc. Unauthorized reproduction or distribution prohibited.

Source: Tame Your Tech MOOSE Before The BT Agenda Makes It Bigger. May 2015

Thank you



Cheryl McKinnon +1 617.613.8806 cmckinnon@forrester.com

FORRESTER[®]

