


Joao Perez

Vice President-Worldwide Sales, Tivoli Software



The Premier Service Management Event

The change gap ...

1100 CEOs surveyed across all industries










It's time to start thinking differently about infrastructure.







Pulse





- Standardized processes across 200 units
- Single consolidated business platform
- Project savings of US\$75M a year
- Enterprisewide access to inventory





- Cut capital & operating expenses by \$30M
- 150% increase in processing capacity
- 40% reduction in IT floor space

■ 67% reduction in servers







In this smarter world, we need our infrastructure to propel us forward, not hold us back.

Infrastructure that is instrumented, interconnected and intelligent.

Infrastructure that brings together business and IT to create new possibilities.



We need a dynamic infrastructure.



Dynamic Infrastructure

Managing an Intelligent Connection of Operational and IT Assets

















IBM Tivoli is the Market Leader

Gartner Marketshare:

#1 WW IT Operations Mgmt (7th consecutive year)

#1 Event, Fault, and Log Management

#1 Network Management

Gartner Magic Quadrant Leadership

EAM for Power Generation - Leader

EAM for Energy Distribution Utility - Leader

EAM for Manufacturing - Leader

User Provisioning – Leader

Web Access Management - Leader

SOA Governance - Leader

Forrester Waves

Data Center Automation - Leader

Client Management Suites - Strong Performer

Service Desk - Leader

Standalone SOA Web Services Management – Strong Performer

Identity Management Suites - Strong Performer

IDC Marketshare:

#1 Performance & Availability

#1 Performance Management

#1 Event Automation

#1 Systems Management

#1 WW Network Availability

#1 WW Telecom Assurance

#1 Archive & Heirarchical Storage Management

#1 Identity & Access Mgmt (2nd Yr)

#1 Security & Vulnerability Management

#2 Operating Systems and Subsystems

#2 Distributed Performance & Availability Mgmt

OSS Observer

#1 Service Assurance


#1 Event Management

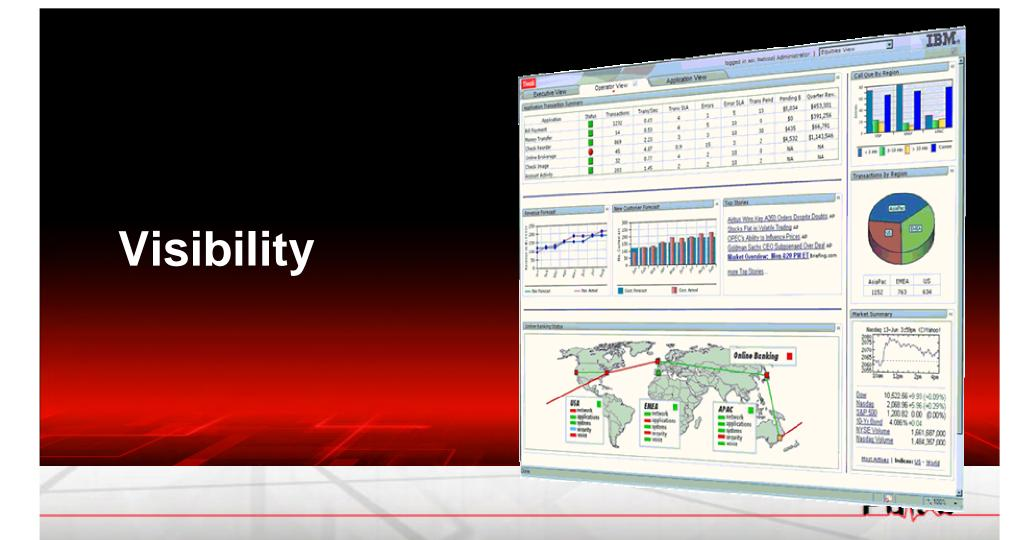
#1 Performance Management



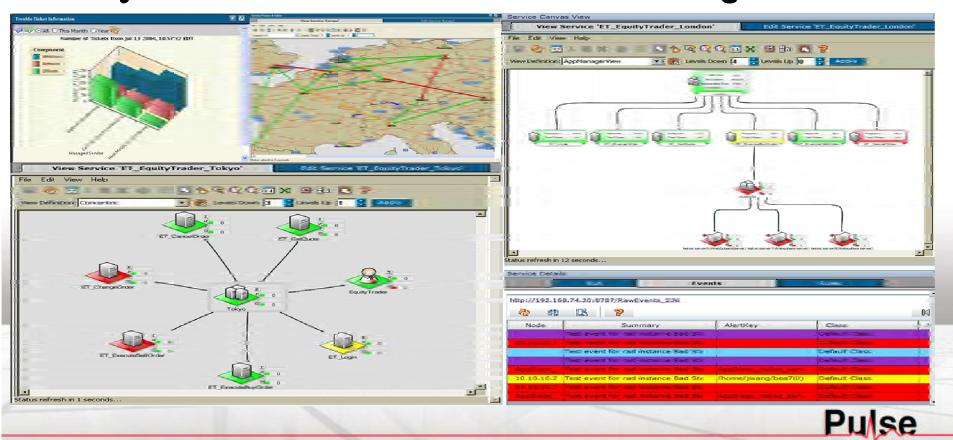
Dynamic Infrastructure

Managing an Intelligent Connection of Operational and IT Assets

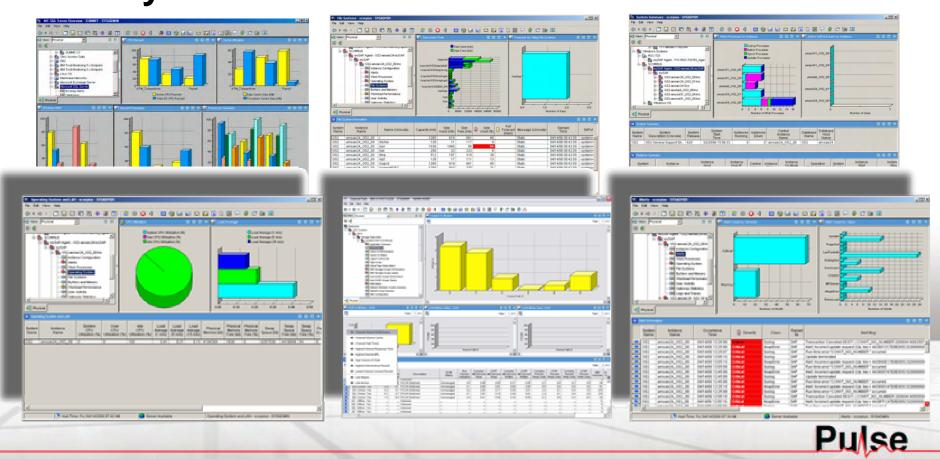




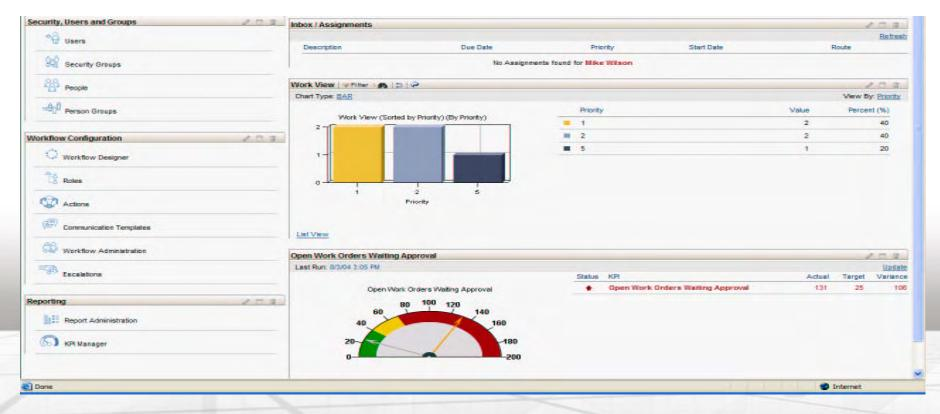
Visibility to Your Business and Service Level Agreements



Visibility to Details



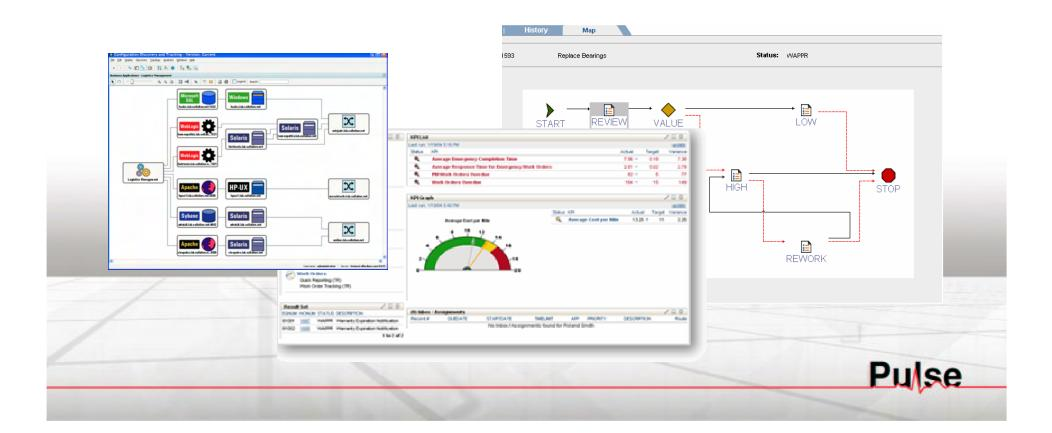
Visibility to Your Processes



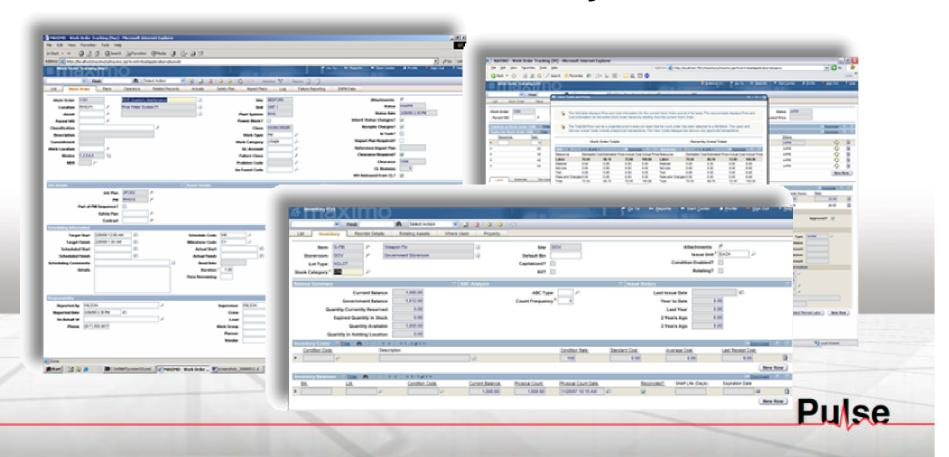




Control over Change Management



Control over Your Assets Life Cycle



Control over Compliance Process

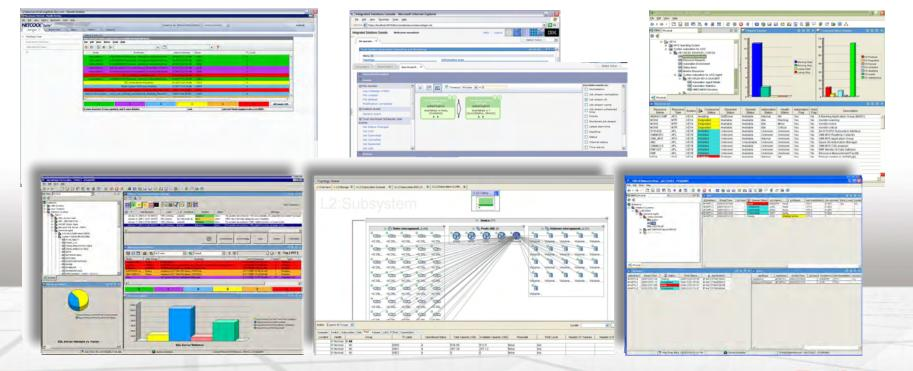


Automation



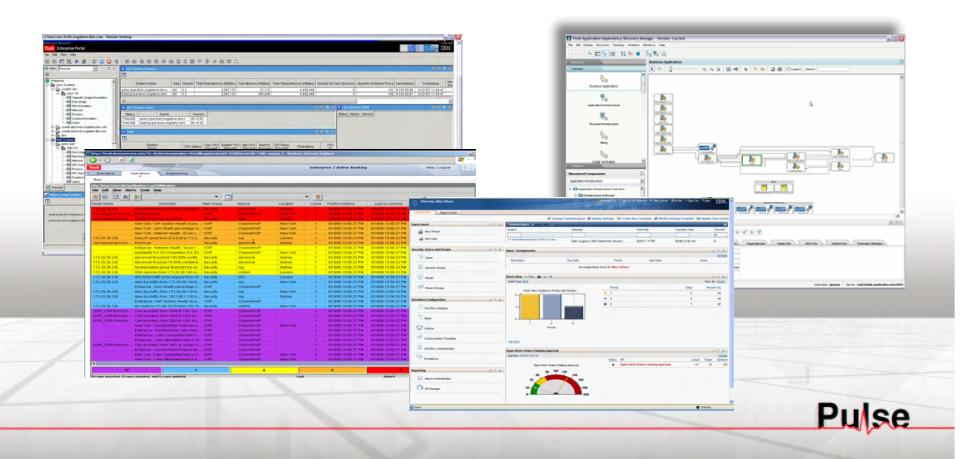


Automate What You Want, When You Want





Automate Your Processes





IBM Service Management Industry Solutions

- Utilities
- Chemicals & Petroleum
- Telecommunications
- Retail

- Banking
- Electronics
- Manufacturing



Dynamic Infrastructure

Managing an Intelligent Connection of Operational and IT Assets



a smarter planet

Instrumented

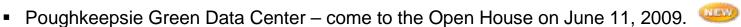
Interconnected

Intelligent

IBM's own transformation – visit one of our Green Data Center Showcases today.

- IBM's own transformation produces measurable energy efficiency results.
- Full client immersion:

Take a walk on an internal IBM production data center raised floor.





- Raleigh, NC: Green Solutions Center providing hands-on Executive Briefing Center tour.
- Southbury, CT: An operational data center showcasing IBM's Green technologies.
- Austin, TX: DEMOCentral's Green Data center which provides 3,000 demos each day.
- Montpellier, FR: Showcasing IBM's Green Data center best practices for European clients.
- IBM Green Data Centers:

Learn how we design and operate green data center for our clients.

- Boulder, CO: Schedule a visit and briefing at North America's largest green data.
- Raleigh, NC: December 2009 target to open a green and cloud computing data center for eligible.



Dynamic Infrastructure @ IBM India Software Lab (ISL)

- ISL, Pune
 - -One of the largest product development centers for IBM supporting multiple brands
 - -Complex heterogeneous production IT environment that is evolving with the everincreasing needs of thousands of developers & testers

Before

- Increasing capital costs & lab proliferation
- High energy consumption
- Lack of consistent asset usage tracking
- Silos of automation with inconsistent reporting

After... and the journey continues

- Visibility into assets & relationships using discovery
- Smaller lab footprint with virtualization
- Energy monitoring for policies to minimize usage
- Automated monitoring & provisioning
- Data protection and recovery services







Save the Date!


Pulse 2010

http://www.ibm.com/software/tivoli/pulse/

February 21-24, 2010 - MGM Grand Hotel, Las Vegas, NV

- More than 200 clients will present first-hand expenence to provide invaluable knowledge to all affendees
- IBM Executives and industry Leaders share how IBM Service Management can deliver smarter service on any scale
- . IBM booth showcasing more than 100 real-world solutions.
- More than 100 <u>Business Partner</u> Exhibits in our enhanced solution expo
- * Pre- and Post-conference education:
- Join our sconsors and showcase your solutions at the premier service management event.
- Self-paced, technical, <u>hands-on labs</u> and product certification
- iBM Service Management Healthchecks to diagnose your betwice management environment





Let's build a smarter planet.

ervice Management

The fun way to learn about Service Management and ITIL



- Fulse Blog

- Al Portunda/Vencasts
- Podcasti Materna Discusses Business
 Partners at Pulse (MPS) 9 5MB, 00:40 25)
- Podcast Not Topics for Business Leaders (NF3, 7.3MB, 00.07.67)
- Pulse on Facebook
- Pulse on Twitter





Pulse News Network
Pulse News talks to Al Zollar





Connect with Pulse
Make the most out of Pulse by



The Premier Service Management Event