IBM Cognos Performance Better Intelligence. Better Business.

New Intelligence for Smarter Business



© 2009 IBM Corporation

Smarter Business

- Faster, better outcomes and results
- Today's focus
 - -Optimize
 - -Innovate

 Make your business smarter, more efficient, more effective





Source: Nucleus Research 2008, 2009



Transform Your Organization with Information

AO billion annually INTERCO \$360 billion



Transform Your Organization with Information





Variety of Information



Velocity of Decision Making

Lack of Insight

1 in 3 managers frequently make critical decisions without the information they need

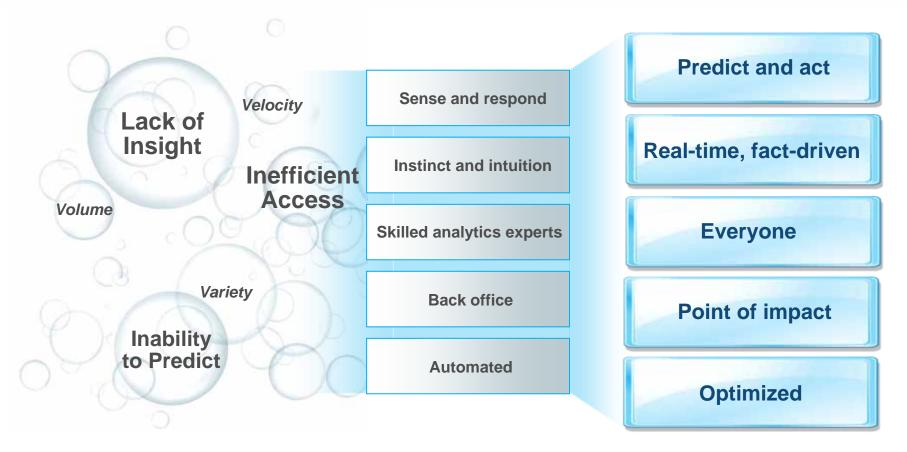
Inefficient Access

1 in 2 don't have access to the information across their organization needed to do their jobs

Inability to Predict

3 in 4 business leaders say more predictive information would drive better decisions











SPSS: A Leader in Predictive Analytics

- Unique data collection
- Text and data mining
- Advanced statistics
- Predictive solutions
- Rich expertise



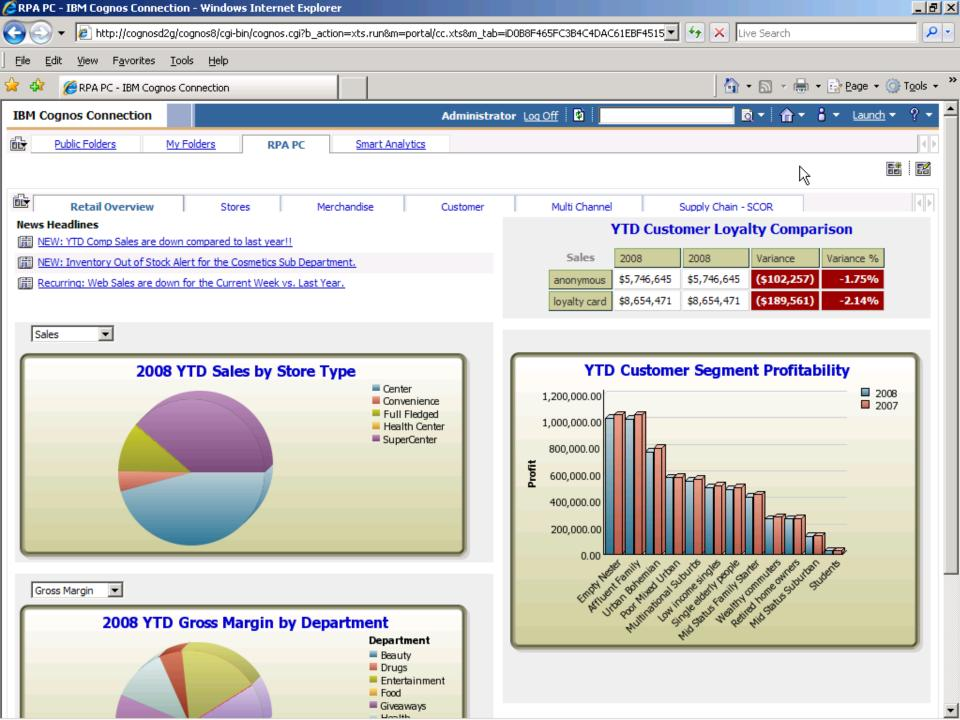
Moves beyond Sense & Respond to Predict & Act... At the time and point of impact!

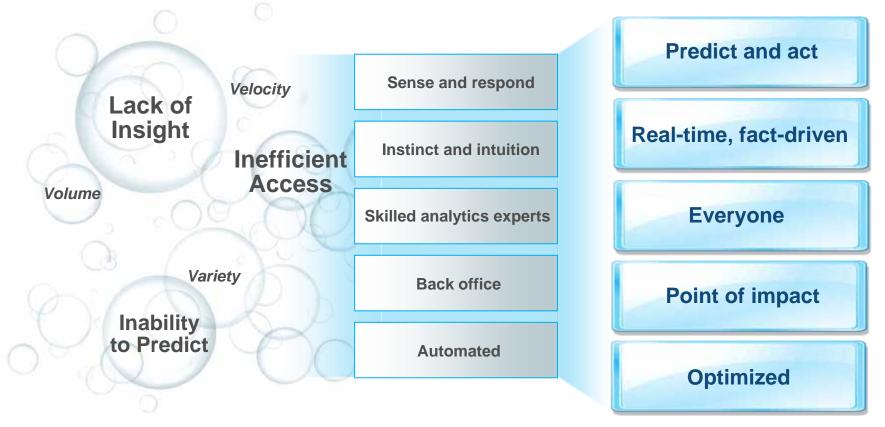


DEMO

SPSS Demo













IBM Cognos Content Analytics

- New insights from the content and context of unstructured information
 - Automated discovery
 - Continuous refinement to provide context
 - Delivery to users, applications or processes



Enables market insight, customer intelligence, early warning of fraud and more




DEMO

Content Analytics



Help for guery syntax	_	
**		Search Clear ? Search within results
	Saved Searches (0) Advanced Search Query Tree	
🕒 Documents 🛛 💥 Facets 🛛 🛁 T	ime Series 🔀 Deviations 🛃 Trends 📑 2D Map	
Results 1-10 of 3000 (363562 results matched)	View by file Results per 123	<u>45678910</u> • • ?
You searched for "*:*"		
Facet Navigation	Relevance Date Title	Source
	100.00% 8/20/09 <u>MAUDE-967394.xml</u>	🚽 Windows file syster 📥
Part of Speech	967394 4258738 D PATIENT INITIATED TO TREATMENT IMMEDIATELY BECAME DIZZY AND THEN	UNRESPONSIVE, B/P AT
Phrase Constituent	127-60. REUSED BACK, OXYGEN O2 AT 44MM. PATIENT RESPONSIVE AND B/P 130/64. TREATMENT INCIDENT, Abnormal	
Named entity		
 Report Information 		
Device Information	100.00% 8/20/09 <u>MAUDE-967397.xml</u>	Windows file syster
Manufacturer Information	967397 4272299 D A 10 MINUTES POST INITIATION, PATIENT'S EYES ROLLED UP B/P DROPPED TO	
 Patient Information 	ADDITIONAL NS 300CC GIVEN. IMMEDIATELY POST RB BECAME ALERT AND VERBALLY RESPONSIVE	E WITHOUT RECOLLECTI
Hazzards	IMPROVED TO 144/62. PRE TX B/P-113/61, PC 66 RG. O2 GIVEN AT 34 MIN VIA NASAL CANNULA. I CONTINUED USING THE SAME DIALYZER WITHOUT ANY FURTHER INCIDENCE. SEE SCANNED PAGE	
	100.00% 8/20/09 <u>MAUDE-928647.xml</u>)Windows file syster
	928647 4025930 N PHYSIO-CONTROL, INC. EVALUATED THE DEVICE. THE ROOT CAUSE COULD NO INVESTIGATE THE COMPLAINT. IT WAS REPORTED THAT THE DEVICE WAS USED TO ATTEMPT TO DNR AVAILABLE. THE LP 5000 GAVE A CONNECT ELECTRODES ALARM WHEN USED WITH TWO DIF NOT AVAILABLE FOR USE. THE PATIENT EXPIRED. ACCORDING TO THE VOLUNTEER FIRE DEPT, TH TO ATTEMPTS TO RESUSCITATE. EKG/ECG analysis, failure to perform	O RESUSCITATE A FEMA FERENT SETS OF ELECT
	100.00% 8/20/09 <u>MAUDE-928661.xml</u>)Windows file syster
	928661 4045089 D THE MFR REP REPORTED, PRIOR TO SURGERY, THE PT WAS NOT ABLE TO SPE AND THE PT HAD A HISTORY OF FALLING IN HOME THREE TIMES PER DAY. THE REP CONSULTED V CONDITION; THE HCP DECIDED TO PROCEED WITH THE TRIAL. THE PT WAS INFORMED THAT THE	VITH THE HCP PRIOR TO









Driving Smarter Decisions through the Office of Finance





Advancing TM1 Capabilities and Solutions IBM Cognos TM1 9.5



- Personal Scenarios
- Contribution and Workflow
- Easier, Quicker
 Solution Deployment

Unmatched blend of high contribution planning and forecasting, scenario analytics and flexibility



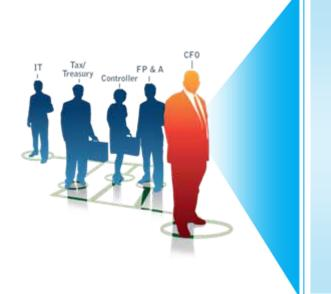
DEMO

Scenario Analytics with IBM Cognos TM1



http://tp-leear.ent.ad.cogno	s.com/ - Forec	ast Work In	Progress	Massa	chusetts - 1	Windows Ir	iternet Explore	r				
i 👌 🕥 🖸 i 🎽 🔍 🔻 i	Pa 🖻 🗄 🖸		۵ 🔁	- 💷 🖁	i 🔟 🕼 -	- 1 💒 - 1	🚈 🕶 🕴 🕐) 🛨				
Income Statement	nue Reve	enue V2 vs V1	Emplo	yee Plan	Phas	ed Costs	Capital Input	Line It	tem Detail	Expenses Chart		
Rows: C	Columns: DemoVersion [Version]	s 🔻		Context: Course	ncy Calc]	Year [Month]	Massachusett [Organization]	s 🚽 2009 [Year]	•			
	Version 2	Version 1	<u>Variance</u>	Var %	Explanation							
4999 Gross Revenue	106,057,623	106,057,623	0	÷.								
5999 Cost of Sales	69,179,177	69,179,177	0	.0%								
🗉 Gross Margin	36,878,446	36,878,446	0	.0%								
6099 PAYROLL	514,258	514,258	0	.0%								
6199 OFFICE EXPENSE	251,700	251,700	0	.0%								
3 6299 TRAVEL	536,298	536,298	0	.0%								
6399 OCCUPANCY	420,000	420,000	0	.0%								
6499 MARKETING	9,750	9,750	0	.0%								
6599 DEPRECIATION	136,429	136,429	0	.0%								
Total Operating Expense	1,868,435	1,868,435	0	.0%								
🗉 Net Profit	35,010,011	35,010,011	0	.0%								
Headcount	6	6	0	.0%								
							<u>★ Тор</u>	2 Page up	₹ <u>Page down</u>		Page 1	of 1 🕞
<u></u>											Current Owner:	Joe Perry
Done										Trusted sites	🔍 10	0% - //

Advancing Controller Capabilities IBM Cognos 8 Controller 8.5



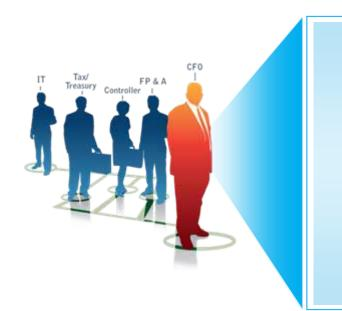
 Enhanced Global Consolidation Capabilities

- Enhanced User Experience
- Extended Financial Analytics

Best-in-class, built-for-purpose engine; unmatched financial analytics powered by TM1




Advancing Dimension Management Capabilities IBM Cognos 8 Business Viewpoint 8.4



- Enhanced business driven user interface & collaboration
- Relational, MDM Adapters

Unrivaled blend of high collaboration and control over dimensions defined, governed, and shared across performance management environment












Complete Analytic Application Coverage Solutions for Smarter Decisions from Line of Business



- Faster insight drives faster time-to- value and action
- Consistent measurement of business strategy
- More effective management of risks and controls
- Anticipate and explore new opportunities



New Analytic Applications




DEMO

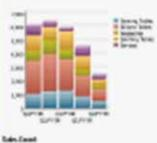
Sales Analytics

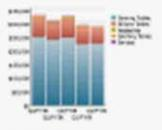


BlackBerry

Selection/Driftenie








Set-land





Lds. Lood

Regists Annual









San James Centerer Awkors





Register Annual







Allocations Planning Capital Project Planning Discretionary Capital Expenditure Plann >Expense Planning & Control

IBM Cognos Innovation Center

for Performance Management

- Critical performance management processes
- Operational and financial planning and analytics

Horizontal and industry

domains

IBM Cognos Performance

Industry and Functional Domain **Accelerators** FUNCTIONAL

IBM Cognos Performance



EDUCATION

DISTRIBUTION



GOVERNMENT



COMMUNICATIONS





HEALTHCARE



BANKING








INDUSTRIAL

LIFE SCIENCES

INSURANCE



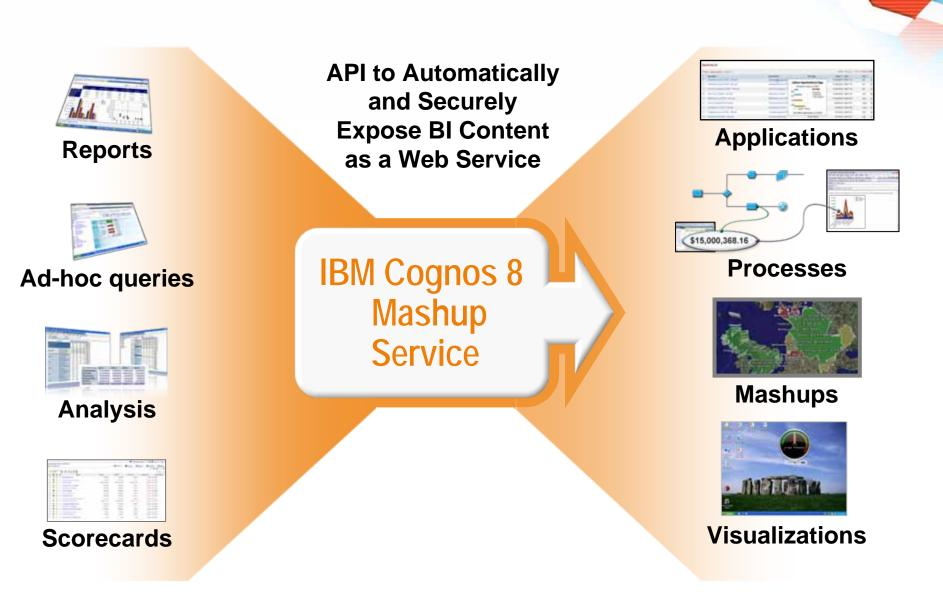








IBM Cognos Performance

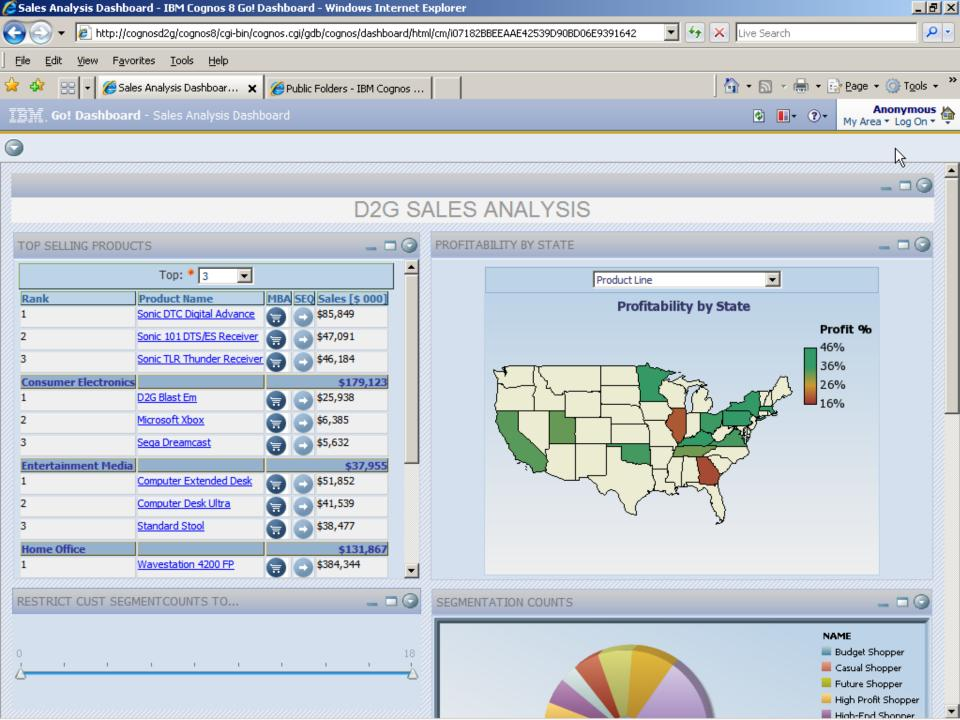




DEMO

Go! Dashboard With Market Basket Analysis





IBM Cognos 8 Platform and Capabilities:

Embrace, enhance & extend your investments in SAP® technology & applications

- SAP NetWeaver[®] Portal
- SAP[®] Web Application Server



Plus support for:

- SAP NetWeaver Namespace
- Business Warehouse Accelerator



- SAP NetWeaver[®] Business Warehouse
- SAP[®] Business Suite
- SAP[®] R/3[®]

SAP[®] Certified Integration with SAP NetWeaver[®]

SAP[®] Certified

Powered by SAP NetWeaver



DEMO

SAP



🖆 Start of My Day - SAP NetWeaver Portal - Microsoft Internet Explorer	
File Edit View Favorites Tools Help	
Address Address http://sapdemo.ottawa.ibm.com:50000/irj/portal	💌 🄁 Go
Welcome TRAINM.	
Search Advanced Search	
	nos 8 for SAP - POK
Start of My Day Interactive Reporting Guest Spend Dashboard Go Das	shboard SAP and Non-SAP Data Operational Reporting Financial Reporting Ad-Hoc Reporting
Start of My Day	History, Back Forward
Cognos Navigator	
Von High Discounting	No grouping [Metrics: 1-3]
I Review Process for New York - Late	Name Actual Target Variance Variance % Time Period
Employee Employee	expense → US\$4,136,363.72 US\$4,204,900.00 -US\$68,536.28 1.63% Dec 2006
■ Pipeline shortfall of 50.92: Europe	turnover ratio → 5.74 6.60 -0.86 13.03% Dec 2006
Gross prof Actual Revenue for USA is	fit margin % → 44.16% 42.50% 1.66% 3.91%Dec 2006
\$52,519,145.90 Today Cognos Viewer	
Cognos Navigator 🗐 🦳 Keep this vers	sion 🔻 🕨 🐁 🚓 🖬 👻 💽 👻 📑 Add this report 👻 🔀 Watch new versions 👻 🕞 Add comments 💌
Cognos > Public Folders > SAP Demo	Sales Activity Dashboard
Entries: 1 - 10	Suics Activity Businbourd
Name 🗢 Quantit	ty by Region and Quarter Quantity by Top 5 Products and Quarter
Go D Interactive Dash	
Newsltems	Region 112,898 100% Product - Japan 80% Outlot Ob Outlot Ob
Portal Tabs 56%	
Sales	5% - Germany 40,000 - 40%
	2% 8% Netherlands
Cognos Cockpit (WAD)	
Google Report Ord	ter Qiy
Cognos Search	antity by Tap 5 Products and
Search: Full text and all fields	antity by Top 5 Products and Quarter Revenue by Quarter and Top 5 Products
e) Done	The second secon

SAP and Non-SAP Data - SAP NetWeaver Portal - Microsoft Internet Explorer	_ _ _ ×
File Edit View Favorites Tools Help	
Address 🖉 http://sapdemo.ottawa.ibm.com:50000/irj/portal	💌 ラ Go
Welcome TRAINM,	
Search Advanced Search	
Content Administration User Administration System Administration Cognos 8 for SAP - POK	
Start of My Day Interactive Reporting Guest Spend Dashboard Go Dashboard SAP and Non-SAP Data Operational Reporting Financial Reporting	Ad-Hoc Reporting
SAP and Non-SAP Data	History, Back Forward 🗐
Cognos Viewer	

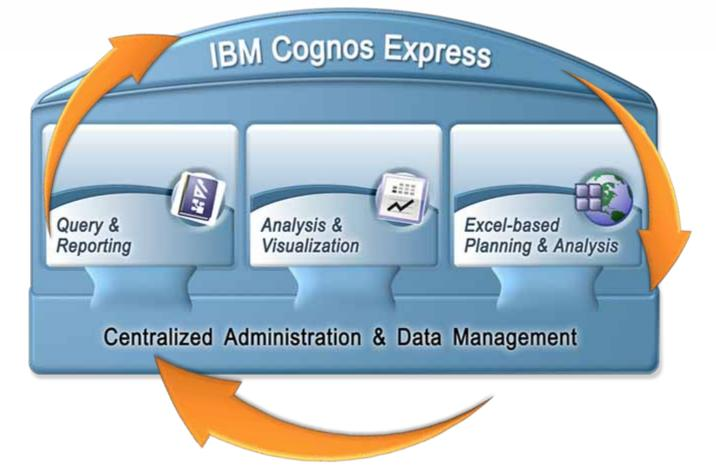
SAP BW and Relational Database Integration

Relational Database Query						
Product Line	Product Type	Planned Revenue				
Consumer Electronics	Computer Accessories	\$269,628				
	Computers	\$874,976				
	MP3	\$749,716				
	PDA	\$860,605				
Summary		\$2,754,926				

SAP BW Query								
Product line	Product type	Actual Revenue (USD)	Order Qty	Gross Profit (USD)				
Consumer Electronics	Computer Accessories	\$301,130	7,650EA	\$64,297				
	Computers	\$219 <u>,</u> 674	3,370EA	\$77,368				
	MP3	\$497,407	8,716EA	\$58,761				
	PDA	\$1,063,994	4,102EA	\$321,128				
Summary		\$2,082,205	23,838EA	\$521,553				

Merged Query								
Product line	Product type	Planned Revenue	Revenue	Order Qty	Gross Profit	Variance	% of Plan	
Consumer Electronics	Computer Accessories	\$269,628	\$301,130	7,650EA	\$64,297	\$31,502	112%	
	Computers	\$874,976	\$219,674	3,370EA	\$77,368	(\$655,303)	25%	
	MP3	\$749,716	\$497,407	8,716EA	\$58,761	(\$252,309)	66%	
	PDA	\$860,605	\$1,063,994	4,102EA	\$321,128	\$203,388	124%	
Summary		\$2,754,926	\$2,082,205	23,838EA	\$521,553	(\$672,721)	76%	

Introducing IBM Cognos Express



The only integrated Reporting, Analysis and Planning solution purpose built for midsize companies ___



Removing the Barriers

Easy to Install

Centralized Administration & Data Management **Pre-configured solution includes everything** required for simple deployment and management

Easy to Use

Self-service access empowers business users and removes the burden from IT

Query &

Reporting

Easy to Buy

Packaged and priced right... Start small, start anywhere, deliver immediate value, and grow

IBM Cognos Express

Excel-based

Planning & Analysis

Analysis &

Visualization



Continued Investment in Innovation

- User Experience
- Cloud
- Advanced Analytics
- Business/ IT Partnership
- Collaboration
 & Visualization



1,663

1,846

1,935

2,126

2,158

DEMO

Sneak Peak

iPhone Support

iPod 🙃

9:42 PM





Safari









Maps













Notes





Tunes

9

٠

Seudregon







Evernote



Cognos



Stocks







Weather

Clock

Calculator



Smarter Business

- Faster, better outcomes and results
- Capabilities, platform and know-how to make you successful
- Continued innovation to drive your success

