#### Smart Work for a Smarter Planet:

#### Business Aligned IT Discovery Series 2009.

Get Instrumented, Intelligent, and Interconnected.

And Ready for a Smarter Planet.



#### Deploying a Dynamic Infrastructure

Service Management – A Program for Success



## In our businesses today there are over \$170 Trillion worth of assets in use







\$5.8 Trillion in the utilities industry alone



**Facilities** 

\$162 Trillion



Transportation Assets

Over \$4 Trillion



Linear Assets

Over \$10 Trillion



Communication Infrastructure

Over \$250 Billion in Top 15 Telco's alone



IT Hardware and Software

\$52 Billion in the Fortune 500 alone, HW only

# Today's smart assets are enabling new levels of service innovation, differentiation and a new economy ...



In-flight Broadband



Just in time Production



Cost-efficient Power



Anytime Assistance



**Quality Health Care** 



Real-time information



Access On-demand



**User-initiated Cloud Services** 



...where everything is a service.

#### As products and services become smarter, so must our approach to creating and managing them...



Aligning Assets and Tools with Standard **Processes** 



business



Operations





To Deliver High-Organizational Quality, Differentiated Services & Products







**Partners** 



Relations



Production



Operations



Operations



Research & Development



...to ensure maximum value to the business and our customers.

# Best practices in Service Management today focus on the things that matter most to the business...





See Your Business Services and Processes
 Establish a clear, aligned and differentiated service strategy, and gain the real-time intelligence needed to measure and improve delivery against business and IT objectives.





Manage and Secure Your Investments
 Ensure effective governance of assets, information, processes and services through enhanced change and security controls, and compliance reporting.

Automation



Build Agility into Your Operations
 Improve integration and automation of workflow across operational silos, tools, and processes for reduced cost and improved time to market.

# Implementing an integrated service delivery platform provides the visibility, control & automation needed to achieve a dynamic infrastructure...



#### **SMARTER SERVICES & PRODUCTS**

In-flight Broadband



Just in time Production



Cost-efficient Power



Quality Health Care



Real-time information



Access On-demand



#### **VISIBILITY**

#### **CONTROL**

#### **AUTOMATION**

Mobility Infrastructure



+

Facilities Infrastructure



+

Production Infrastructure



Technology Infrastructure



Communications Infrastructure



#### **DYNAMIC INFRASTRUCTURE**

...enabling new efficiencies and opportunities for competitive differentiation.

#### Service Management and Virtualization

Virtualization adoption can take many forms from physical consolidation to abstraction and pooling to cloud computing – all of which must be monitored, provisioned, controlled and updated.





- Monitor health and performance with visibility to capacity trends and available resource pools
- Achieve dynamic discovery, change management and provisioning for just-in-time capacity allocation
- Manage and align virtual systems and storage resources with business objectives
- Automate workloads and system functions to optimize and balance across virtual systems
- Accurately assess usage in virtualized environments to better determine IT resource and expense justification

and expense justification Reduce costs, improve service quality and achieve a higher degree of automation across your organization

#### Service Management and Energy Efficiency



||1111||

Data Center energy use has doubled in the last 5 years and now accounts for 1.5% of all energy used in the U.S. If this trend continues, the IT industry could have a larger carbon footprint than the aviation industry.



Single solution across IT and facilities:

- Monitoring for energy management
- Energy usage tracking, cost accounting & chargeback
- Asset & facilities management
- Energy aware provisioning
- Optimize energy costs and deliver new services with existing footprint
- Gain intelligent *realtime* and *predictive* energy management decisions
- React quickly to energy spikes and take

automated actions based on service levels Reduce costs, optimize power consumption and better manage system and facilities power usage.

## Service Management and Asset Management

ibr 🏈

Proliferation of smart assets and on-board IT has increased asset sophistication and is driving the convergence of the digital and physical worlds.



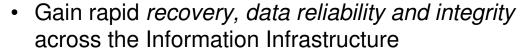
- Manage all critical assets throughout their life, extend their life and maximize their value to the enterprise
- Mitigate license, regulatory, environmental and safety compliance risk while reducing associated cost
- Improve *total cost of ownership* by continuously reducing asset costs throughout their lifecycle
- Gain a single solution to manage all types of assets: Production, Delivery, Transportation, Facilities, Infrastructure and IT

Manage the IT and non-IT assets across their entire lifecycle to lower cost, mitigate risk, and better align assets with business goals.

## Service Management and Information Infrastructure

Dynamic Infrastructure drives staggering volumes of information. 4 Exabytes in 2008. 200 Million MySpace Users. 31 Billion Searches per month.





- Data protection
- Data replication
- Storage resource mgmt
- Storage infrastructure mgmt
- Achieve policy-based management of information access, retention, and disposal of data aligned to business controls.
- Create complete transparency across the information lifecycle for all business data and records.
- Effectively prevent disruptions due to data loss

Cost effectively manage, backup, store and protect massive volumes of data. Tap information for competitive advantage.



## Service Management and Business Resiliency



Information growth continues unabated making it more critical than ever to ensure a secure, resilient infrastructure.



Unlock the business value of information with a resilient infrastructure for securely storing information and mitigating business risks

- Lay a foundation for system recovery and continuous service availability in the event of a disaster
- Comply with regulatory standards by demonstrating ability to recover from system interruptions
- Service management for business resiliency provides:
  - Continuous availability of data and services

- Reduced backup times

Cost-effectively support regulatory measures. Ensure service

availability and facilitate better planning.

Security and hardware availability

#### Service Management and Security

Not all risks are created equal and organizations must secure the enterprise against a barrage of new and evolving sophisticated threats - which can be data, business or event driven.





- Strategically manage risk end-to-end across all security domains. IBM's framework-based security offerings provide the solutions and expertise you need to:
  - Enable business change through a foundation of flexible security control
  - Reduce the complexity of security controls
  - Ensure secure service delivery
  - Protect against internal and external threats
  - Meet operational requirements to address compliance measures

Deliver improved agility and cost-effective control over your risk posture and incident response.

Deploying a dynamic infrastructure.... requires a programmatic approach and consolidation solutions that



Virtualization and consolidation solutions that reduce cost, improve asset utilization, and speed provisioning of new services.



Energy

Efficiency

Asset Management Address energy, environment, and sustainability challenges and opportunities across your business and IT infrastructure.

Asset Management

Maximizing the value of critical business and IT assets over their lifecycle with industry tailored asset management solutions.

Information Infrastructure

Helping businesses achieve information compliance, availability, retention, and security objectives.

**Business Resiliency** 

Maintaining continuous business and IT operations while rapidly adapting and responding to risks and opportunities.

Security

Security

Business

Service Mana gement

Information

nfras tructure

End to end industry customized governance, risk management and compliance solutions.

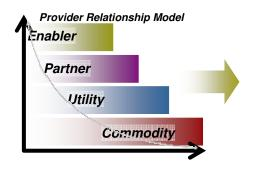
#### IBM uses a collaborative approach is used to better understand objectives, define an architecture, roadmaps and program plan for deploying a Dynamic Infrastructure



1. Understand Strategy and Plans







**Understand IT and Business Objectives** 



**Evaluate Current State to Identify** Capability Gaps and Improvements



**Define Service Management Capabilities** required to have achieve objectives

4. Identify Solution Architecture





6. Develop Business Case



Establish the conceptual architectural framework



Prioritize and Sequence Design and Implementation Initiatives

Justify Initiatives and Develop **Business Case** 



## Client Case Study

## Deploying a Dynamic Infrastructure

Service Management – A Program for Success

#### Gient Services – Enterprise View



# 

#### Data Center Services + DR

- Data Center Ops
- OS and Tech Sup
- Database Admin
- Media Mgmt
- User admin
- Backup and Recovery
- Output Mgmt
- Capacity Mgmt
- Performance Mgmt
- Configuration Mgmt

#### Helpdesk Services

- Help Desk
- Centralisation and Integration
- Help Desk tools

### Networking Services

- Fault Mgmt
- Problem Mamt
- Change Mgmt
- Capacity Mgmt
- Performance Mgmt
- WAN Mgmt

#### **End User Services**

- Desk Side support
- Asset Mgmt
- IMAC Services
- LAN Server Admin
- Software
   Distribution
- Premise Network
   Device Mgmt
- E-mail admin & mgmt

## Technical Services

SAP BasisSupport

**IT Strategy Planning** 

Governance

#### **Gient – Infrastructure View**

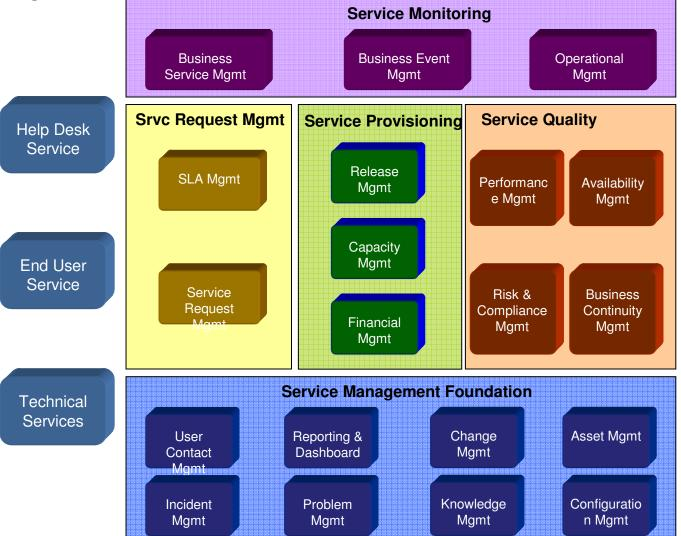


- Data center services
  - 250+ AIX/ Wintel servers across 5 locations
  - 60 Service mgmt personnel
  - ⊞P, Mail, customer applications
- End-user services
  - 10000 POs and laptops, 2000 printers
  - Call-center 24 agents
  - Desk-side 65 engineers
  - Remote management 12 engineers

- Network management services
  - Device heterogeneity
    - Pouters, L2/L3 Switches, Firewalls, Concentrators, SSL VPN Devices, Load balancers, Wan Accelerators, Wireless Access Point
    - From Osco, Juniper, 3COM, Allied
  - Network heterogeneity
    - IBM Intranet, Client Intranet, VSNL, Internet
  - Service mgmt personnel 11

## Client Architecture – IT Capability

View







Data Center Service

Networking Service

#### Requirements summary





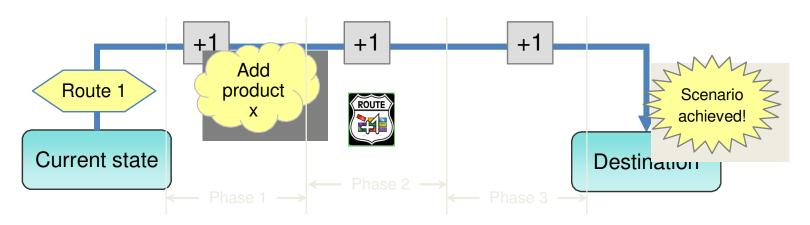
- End-user services\* \*
  - Regular back-up of end-user (VIP users) data from desktop / laptop in a secure manner
  - Generate Incident Report in a scheduled manner
  - Support self-help for end-users to perform repetitive tasks such as 'reset password'.
  - Analyze & report the incident per configuration-item
  - Analyze the trends in end-user incidents by category, by severity, by Age...
  - Remotely monitor and perform preventive maintenance of the network printers
- Data-center services\* \*
  - Fine-tune the threshold and other reactive alert configuration settings in the existing monitoring tools
  - Monitor SAP backups and reduce the backup window increasing availability of SAP application
  - Peal-time dashboard for performance & availability events/ metrics (originating from systems, & applications)
  - Increase the coverage for performance and availability metrics / alerts to SAP
  - Proactive alerting (trending & predictive analysis)
  - SLA monitoring
  - Capacity planning using the information from SRM reports
- Data-center services Storage\*\*
  - Monitor and alert for storage system's usage
  - Manage / administer the storage systems such as creating volumes, dynamically allocating to systems, etc..)
  - Generate report on the usage trend of the storage systemz

### Solution Design – Guiding principles...





- Use the plusOne to deliver client value "one product" at a time.
- plusOne Adoption route: Best practices & proven approaches for deploying Tivoli software to support the business scenarios.
- plusOne Approach Client will realize business-value incrementally
  - Start a scenario with the description of the Client's business destination, and the technology for achieving it.
  - An adoption routes will guide Client to the end state.
  - In each phase (in the adoption route) a new product ("+1") is added.
  - Proceed on the route until the destination ("scenario") is reached.



## Data-center storage services

J
0
HHiill
all p-
llmull
ՈՒՐՈ
-
1111

Before Transformation	After Transformation
14-15 hrs to backup 8TB of filesystems/ databases. Off-line backups for 24 hrs, once a month.	Peduce the time-taken to take offline backup Increase SAP system availability (50-60% reduction in backup window for SAP & filesystem)
50% of false calls Less no. of events are captured	Increase in the number of systems & business processes monitored  (All the valid alerts)  (Increase the no. of events monitored)
30% effort to generate weekly storage report per application usage,	Management & day-to-day administer the Storage systems.  Monitoring Storage usage & avert major incidents  (reduce from 30% to 10% effort)

## Data-center storage services



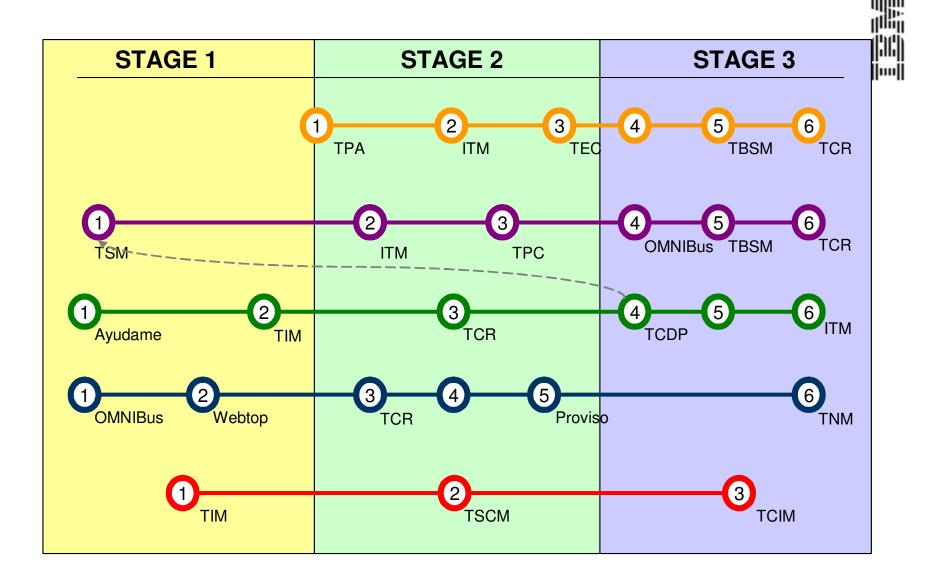
#### Adoption Poute

- Start Improve the throughput of the backup operation for SAP; Provide availability monitoring of SAP applications & business processes
- Proceed Support availability & performance monitoring of storage systems; Automatically raise incidents based on events from SAP or storage system;
- Conclude Support for SLA monitoring, & predictive capacity planning for storage system

	Phase Name	Software added this phase	Route accumulation	Current baseline	Resulting business value
1	Improve the throughput of SAP backup operations	тэм	тэм	14-15 hrs to backup 8TB of filesystems/ databases. Off-line backups for 24 hrs, once a month.	Peduce the time-taken to take offline backup Increase SAP system availability (50-60% reduction in backup window for SAP & filesystem)
2	Monitor SAP for availability metrics	IBM Tivoli Monitoring (ITM) with Tivoli data-Warehouse (TDW)	TSM + ITM	50% of false calls Less no. of events are captured	Increase in the number of systems & business processes monitored (All the valid alerts) (Increase the no. of events monitored)
3	Monitor & managing the Storage systems	TotalSorage Productivity Center (TPC)	TSM + ITM + TPC	30% effort to generate weekly storage report per application usage,	Management & day-to-day administer the Sorage systems. Monitoring Sorage usage & avert major incidents (reduce from 30% to 10% effort)
4	Automatically raise incidents for alerts from SAP & Storage systems	Netcool/OMNIBus	T9M + ITM + TPC+ OMNIBus		Improve problem resolution cycle time
5	SLA Monitoring	Tivoli Business Service Manager (TBSM)	T9M + ITM + TPC+ OMNIBus + TB9M		Dynamically optimize the 'SLA impact' to 'Operational cost' ratio Reduce in the number of escalations
6	Capacity Planning	Tivoli Common Reporting (TCR)	TSM + ITM + TPC+ OMNIBus + TB9M + TOR		Peduce staff time spent in costing activities Peduce dependencies on people instinct

## Composite Approach





## Solution Design Scope





