



Business-critical insight for proven competitive advantage

Gary Crupi, IBM Distinguished Engineer, Big Data & Analytics

September 2014



Goals for Today

Understand...

- Business Critical Analytics
- The role System z and the DB2 Analytics Accelerator play in delivering business outcomes
- Customer Stories

Act...

- Deepen your knowledge of the DB2 Analytics Accelerator
- Socialize the value of the Accelerator to address business / application requirements
- Engage with IBM to determine the best path for adopting the technology

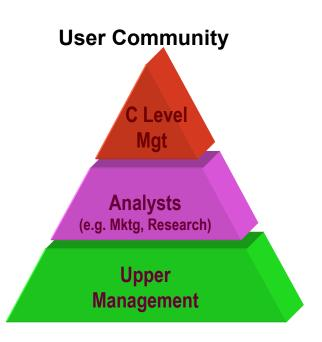


IBM

Business Critical Analytics



"Traditional" Business Analytics



Goals:

- Increase Revenue
- Reduce Costs
- Reduce Risk
- Track Trends

Workload Characteristics

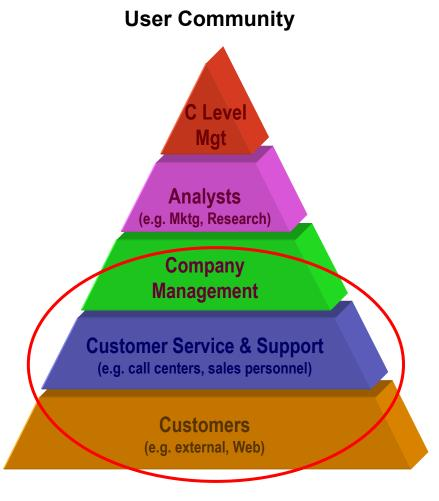
Number	Transaction	Transaction	Availability	Transaction
of Users	Volume	Latency		Type
Few	Small	Less Important	Less Important	Complex

Business Benefits

Objective	Activity
React to Changes	Track Market & Consumer Trends
Cost Management	Supply Chain Reporting
Consumer Protection	Post Transaction Fraud Detection
Financial Management	End of Period Reporting
Business Management	Batch Summary & Detail Reports © 2014 IBM Corporation



"Today's" Business Analytics Requirements - "Business Critical Analytics" Workload Characteristics



Number of Users	Transaction Volume	Transaction Latency	Availability	Transaction Type		
Few	Small	Less Important	Less Important	Complex		
Advent of Operational & Business Critical Analytics						
Many	Very Large	Critical	Critical	Simple to Complex		
	Highest Qualities of Service Required					

5 © 2014 IBM Corporation



What is Business Critical Analytics?

- Any analytic application critical to optimally running a business
- If this application fails for any length of time you can lose business
- Infrastructure Matters
 - When "good enough" is not enough
 - When "mainframe like" is just not a mainframe



Cross-selling, upselling customers

6 © 2014 IBM Corporation



Traditional Approach to Preparational Approach to Preparational Approach to Preparational Approach to Preparation and Preparat

Delivering business critical analytics






The Analyst Community Has Taken Notice!



- "By eliminating analytic latency and data synchronization issues, hybrid transaction/analytical processing will enable IT leaders to simplify their information management infrastructure"
- "This architecture will drive the most innovation in real-time analytics over the next 10 years via greater situation awareness and improved business agility"





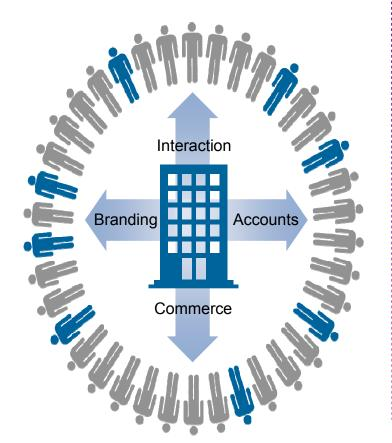
Hybrid Transaction and Analytics Processing (HTAP) Gartner Research Note, 28 January 2014

Real Time Analytics that minimizes or eliminates analytics latency or synchronization issues by eliminating the divide between operational and analytical systems.



The business relationship has changed forever

Then: "I have an offer – let me find a customer I can sell to"



Now: "I have a customer – what do they need most?"



Customer experience is the competitive advantage for top-line growth



Leaders must leverage data to outperform

Drive top-line growth via

transformational new services



of marketers send same content to all subscribers



of businesses "extremely satisfied" with ability to use customer data for decisions



annual increase in customer lifetime value for firms that use engagement analytics

Dramatically "maximize yield" on investments in standard electronic business practices



estimated fraud loss to healthcare



government tax revenues lost to non-compliance




typical banking regulation noncompliance fine

IT must be exploited as a business strategy



Challenges with traditional analytics processing



Significant complexity

Data is move from operational databases to separated data warehouses/data marts to support analytics

Analytics latency

Transactional data is not readily or easily available for analytics when created

Lack of synchronization

Data is not easily aggregated and users are not assured they have access to "fresh" data

Data duplication

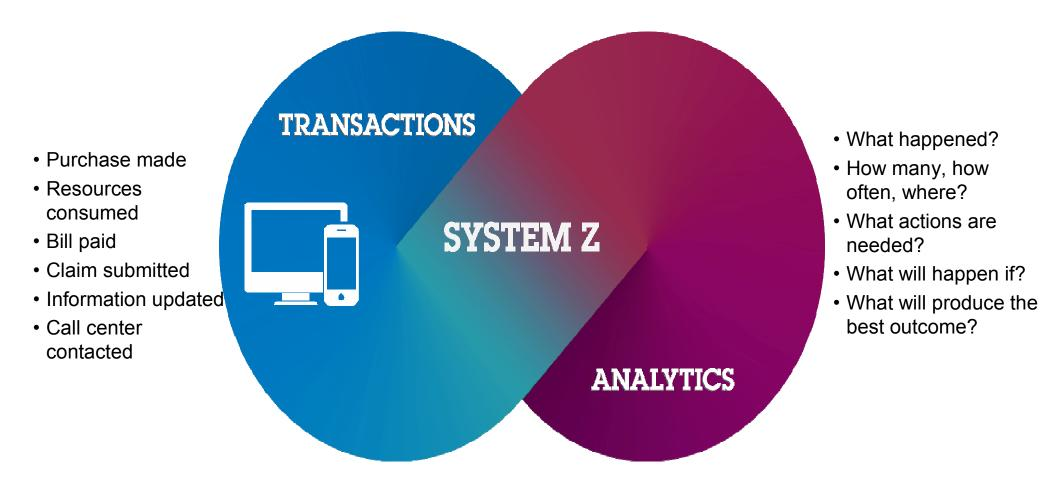
Multiple copies of the same data is proliferated throughout the organization

Excessive costs

An IT infrastructure that was not designed nor can support real-time analytics




Transactions & analytics processed together

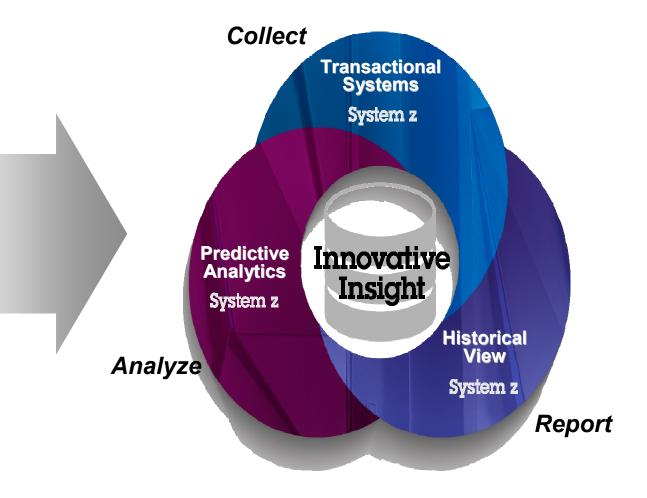


Analytics as part of the flow of business; insights on every transaction



Enabling innovative insight



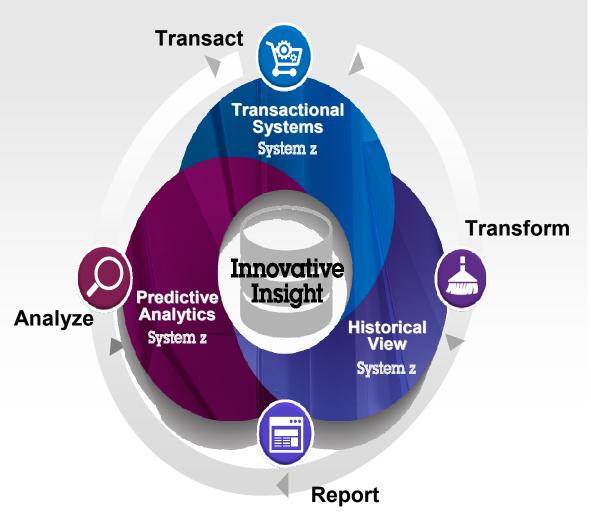




The System z strategy

Integrating operations & analytics in one streamlined, end-to-end data lifecycle

- Better business response
- Reduced data movement, reduced complexity, reduced configuration resources
- More accurate, more secure, more available





5 key takeaways

- Many organizations are trying to deliver instantaneous, on-demand customer service with IT systems designed to provide after-the-fact intelligence
- Achieving insight with every transaction demands a holistic implementation of an integrated data lifecycle with business-critical systems
- System z has the vision, strategy and technology to fuse transactions and analytics by eliminating the latency and complexity pitfalls that develop with a distributed approach
- System z "operational analytics" builds advanced decision management support on this integrated data platform injecting intelligence into operations without sacrificing performance
- Truly transformational business opportunities require truly transformational infrastructure - and that infrastructure is System z





The Critical Innovation: DB2 Analytics Accelerator



IBM DB2 Analytics Accelerator

Do things you could never do before!

What is it?

The IBM DB2 Analytics Accelerator is a workload optimized, appliance add-on to DB2 for z/OS, that enables the integration of analytic insights into operational processes to drive business critical analytics and exceptional business value

What does it do?

- Accelerates complex queries, up to 2000x faster
- Lowers the cost of storing, managing and processing historical data
- Minimizes latency
- Reduces zEnterprise capacity requirements
- Improves security and governance
- Reduces operational costs and risk
- Complements existing investments





DB2 Analytics Accelerator - not "just an appliance"

An extension of the DB2 for z/OS system

Analytic applications connect to DB2 server as always – no change

DBAs interact with DB2 Analytics Accelerator via Data Studio, stored procedures – <u>only</u> access to Accelerator is via DB2

Deep integration with DB2 for z/OS:

- Automatic query routing
- EXPLAIN output
- Messaging
- Monitoring

DB2 for z/OS



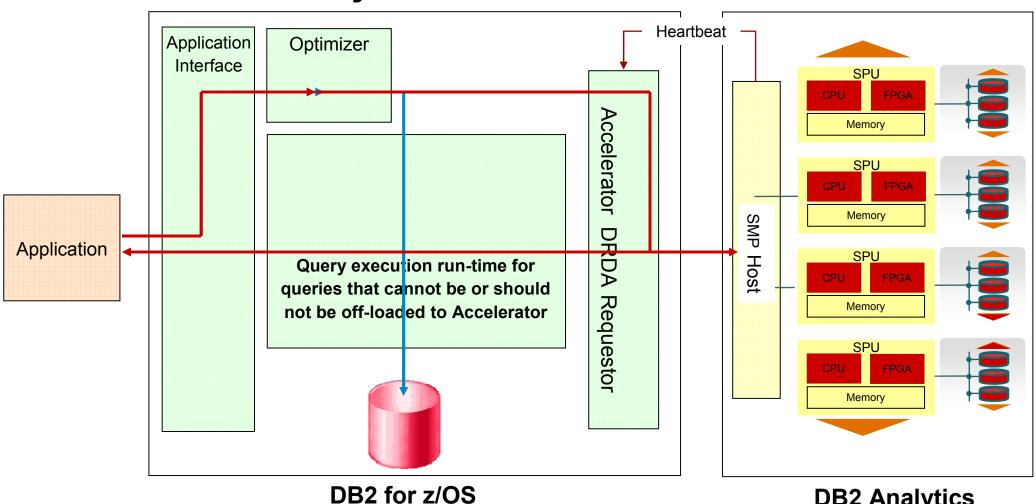
IBM
DB2
Analytics
Accelerator



Superior performance for complex, data-intensive queries



Query Execution Process Flow

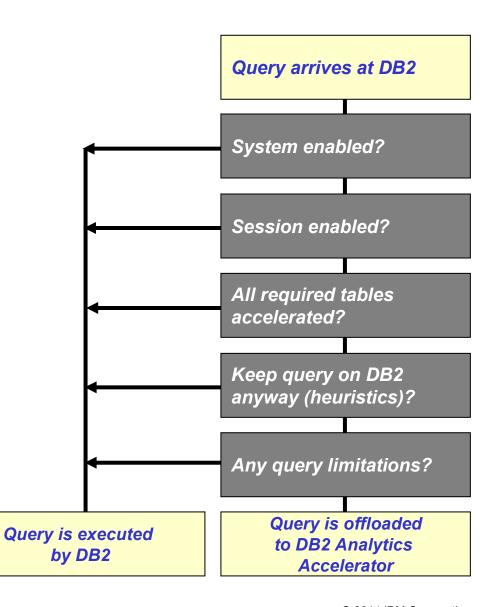


Queries executed without Accelerator Queries executed with Accelerator Heartbeat (availability and performance indicators) **DB2 Analytics Accelerator**



Automatic Routing Criteria

- DB2 Optimizer decides if query should be sent to accelerator
 - Special Register
 - QUERY ACCELERATION
 - NONE
 - ENABLE
 - ENABLE WITH FAILBACK
 - ELIGIBLE
 - ALL
 - Set via zPARM, Set Statement, Connection Properties / Driver, SQL Pre-Pend, DB2 PROFILEs, BIND Option
- Whole query, <u>not</u> parts of query are accelerated
- Only read queries are considered for acceleration
- Both static and dynamic queries can be accelerated*





Customer "A" Example:



270 of the Mixed Workload Queries



Executes in DB2 returning results in seconds or subseconds

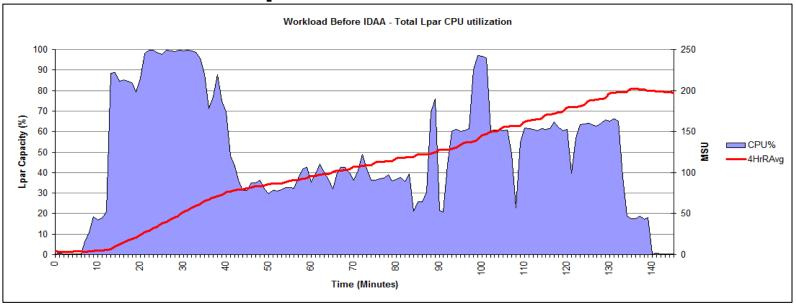
30 of the Mixed Workload Queries took minutes to hours

			DB2	Only			with AA	Tim es Faster
0	Total Rows	Total Rows	II a uma	0 (-)		II a suma	9 (-)	
Query Query 1	Reviewed 2,813,571		 Hours	9,540	r	0.0	Sec(s)	 1,908
Query 2			 	8,220		0.0		 1,644
Query 3			 	4,560		0.0		 760
Query 4	2,813,571	601,197	 1:08	4,080		0.0	5	 816
Query 5	3,422,765	508	0:57	4,080		0.0	70	58
Query 6	4,290,648	165	0:53	3,180		0.0	6	530
Query 7	361,521	58,236	0:51	3,120		0.0	4	 780
Query 8	3,425.29	724	0:44	2,640	I	0.0	2	1,320
Query 9	4,130,107	137	0:42	2,520		0.1	193	13

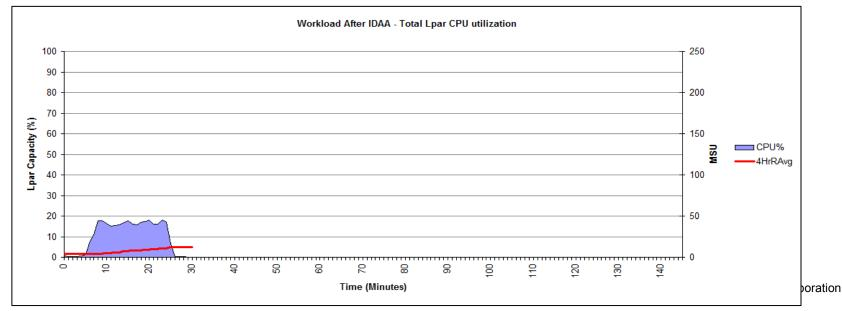


LPAR CPU utilization comparison

Without accelerator



With accelerator





Fast Evolution of IBM DB2 Analytics Accelerator

- Version 1
 - IBM Smart Analytics Optimizer
 - In-memory, column-store, multi-core and SIMD algorithms
 - Discontinued and replaced by IBM DB2 Analytics Accelerator



- New name: IBM DB2 Analytics Accelerator
- Incorporates Netezza query engine
- Preserves key V1 value propositions and adds many more



- Better performance, more capacity
- Incremental update
- High Performance Storage Server
- Version 4
 - Much broader acceleration opportunities
 - More enterprise features









Version 4.1 at a glance



More Query Acceleration

Static SQL

DB2 11 (2)

Multi-row fetch from local applications

EBCDIC and Unicode in the same DB2 system and Accelerator

NOT IN and ALL predicates (3)

FOR BIT DATA support (3)

24:00:00 time value (3)

MEDIAN support (3)

SELECT INTO for static SQL support (4)

Enhanced Capabilities

Improved scalability of Incremental Update

Better performance of Incremental Update

Improved performance for large result sets (2)

Better access control for HPSS archived partitions

HPSS archiving to multiple Accelerators

Extending WLM support to local applications

Rich system scope monitoring

Reporting prospective CPU cost and elapsed time savings

Separation of duties for Accelerator system administration operations

Support for N2002 hardware (3)

Incremental Update continues replicating even for tables in AREO state (3)

Loading from flat file or image copy or as of any point in time (1)

Loading in parallel to DB2 and Accelerator or into Accelerator only (1)

Improved load performance (4)

EXPLAIN of dynamic queries against a specific Accelerator (4)

Improved Transparency

Automatic workload balancing with multiple Accelerators

New RTS 'last-changed-at' timestamp (2)

Automated NZKit installation

Built-in Restore for HPSS

Protection for image copies created by HPSS archiving process

Profile controlled special registers (2)

Improved continuous operations for Incremental Update

Refreshing DB2 Analytics Accelerator table without table lock even if incremental update active (3)

Static SQL and workload balancing enablement migration tool ⁽³⁾

Enabling new use cases

^{(1) –} delivered by a separate tool

^{(2) -} DB2 11 only

^{(3) –} DB2 Analytics Accelerator Version 4.1 PTF2

^{(4) –} DB2 Analytics Accelerator Version 4.1 PTF3





Customer Observations and Experiences



What customers are saying...

- ➤ IBM says queries can run up to 2000x faster with the Accelerator, but we had one query run 4800x faster – from 4 hours to 3 seconds
- Our users call DB2 Analytics Accelerator the Magic Box
- Without acceleration, queries would take from several minutes to never returning – with DB2 Analytics Accelerator, queries return in less than 1 minute (usually 15 seconds)
- Whatever you paid for this, it was well worth it!
- It is unbelievable that there are still DB2 for z/OS shops out there without IBM DB2 Analytics Accelerator



Trends...

in the current customer set...



Are from the Finance and Insurance industries



Chose to purchase a full rack Accelerator or larger



Purchase more than one Accelerator



DB2 Analytics Accelerator – Four Usage Scenarios

Understand your workload and data:

Where transaction source data

On average, **70%** of the data that feeds data warehousing and business analytics solutions **originates on the System z platform** (financial information, customer lists, personal records, manufacturing...)



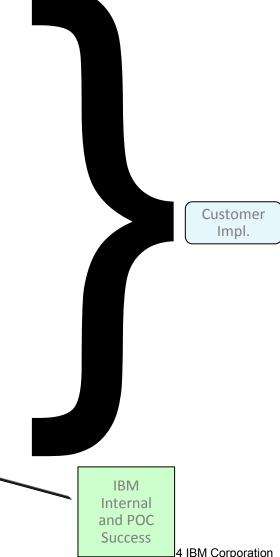
	is being analyzed today	Use Case	Benefits
	If the data is analyzed on the mainframe	Rapid Acceleration of Business Critical Queries	Performance improvements and cost reduction while retaining System z security and reliability
	If the data is offloaded to a distributed data warehouse or data mart	Reduce IT Sprawl for analytics	Simplify and consolidate complex infrastructures, low latency, reliability, security and TCO
	If the data is not being analyzed yet	Derive business insight from z/OS transaction systems	One integrated, hybrid platform, optimized to run mixed workload. Simplicity and time to value
9	If the analysis is based on a lot of historical data	Improve access to historical data and lower storage costs	Performance improvements and cost reduction





Rapid Acceleration of Business Critical Queries

- Accelerate data warehouse queries
- Accelerate scheduled reports
- Lower the cost of batch billing cycles
- Lower the cost of distributed DW and Mart extracts
- Lower the cost of SAS
- Meet ETL Service Level Agreements
- Accelerate operational reporting
- Improve customer ad-hoc experience
- Queries being killed by the Resource Limit Facility or have been determined too expensive to run
- Call Center Analytics
- Retail warehouse Inventory Analysis
- Cognos, Business Objects and QMF reports
- Customer is using other tools such as WinSQL, MicroStrategy, Microsoft Reporting Services, Microsoft SQL Server Analytic Services, Qlikview and Jaspersoft
- SAP and PeopleSoft customers with data on DB2 for z/OS

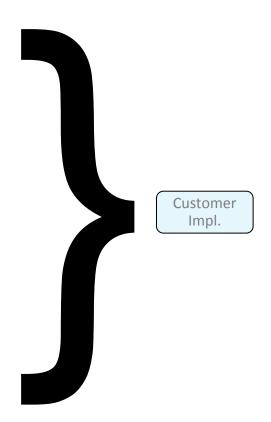




2

Reduce IT Sprawl for Analytics

- Bringing an ODS back to System z Accelerate scheduled reports
- Eliminate data marts and query the data warehouse directly
- Campaign Management (Unica)

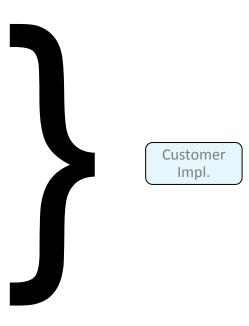


Less Bullets, But Huge Impact and Customer Commitment!



Derive business insight from z/OS transaction systems

- Analytics with the transactional detail data
- Virtual Data Warehouse (reporting via operational systems)
- Web Log Analytics
- Capacity Management Analytics
- Debit Card ODS Analysis
- Retail warehouse Inventory Analysis
- Store / Provider / Customer xyz "fuzzy" search





Sold / POC Success





Improve access to historical data and lower storage costs

High Performance Storage Saver

Customer Impl.

- -Customer Investigation Noticeably Increasing
- -DB2 Performance Data / BigInsights coming into play too



zEnterprise Analytics System 9700 / 9710

A cost-competitive, integrated combination of hardware, software and services to deliver business reporting and business critical analytics





Preselected

To deliver a comprehensive, endto-end, flexible solution

Pretested

To meet business critical analytic demands

Solution Priced

For deployment as an add-on to an existing zEnterprise system or as a new system



Forward Thinking Customers Leverage the 9700

9700 selected because...

- Workload Balancing across SMP and MPP
- Existing Security model
- Use of optimizer allows data to be used for both analytical and operational reporting purposes, if needed
- Leverage existing skill sets and tools
- Allows for quick ad-hoc research with existing operational tables, when needed



Forward Thinking Customers Leverage the 9700

9700 selected because...

Client Data Reporting... Dashboards, Detail and aggregated reports, Adhoc queries

- Improve report and ad-hoc experience where usability is tied to performance
- Improve Extract, Transform, Load (ETL) performance ETL jobs consistently missed SLA
- Reduce CPU consumption on z/OS
- And do it all without changing the data model or deploying on lower cost, but lower QoS platform...
- "What are you thinking? This is customer facing!"





Deepen Your Knowledge



Education and Essential Links

- Proof of Technology Events
- Primary Product Page
 - http://www.ibm.com/software/products/en/db2analacceforzos
- Redbook
 - http://www.redbooks.ibm.com/redpieces/abstracts/sg248213.html?Open&ce=ism0062&ct=swg&c
 mp=ibmsocial&cm=h&cr=im&ccy=us
- Customer Testimonials
 - https://engage.vevent.com/index.jsp?eid=556&seid=68284&code=brand
- zBig Data & Analytics Community
 - http://searchbusinessanalytics.techtarget.com/bigdataanalytics





Socialize



Socialization Steps

Work with IBM to drive Business / Application Use Cases

- Companion documents available
 - One is a short summary (slides geared to application folks) that discusses the Accelerator from their point of view.
 - Second is a questionnaire regarding potential use cases that can be filled out and sent back.
 - The only thing a DBA would really have to do is add some data source examples in the questionnaire in case the recipients don't know if their application is touching DB2 z/OS data.
 - In some cases, these have been tailored by industry.



Example Slide: A wide variety of use cases

- Claims reporting
- Risk analysis for underwriting
- Fraud analysis
- Catastrophe analysis
- Provider searching
- Customer churn reduction
- Increased cross-sell
- Web interaction analysis
- General month end processing/ad-hoc querying capabilities
- Historical data analysis (data that is typically archived) for understanding trends



Example Slide: Where to look for workloads

- Extending the use of operational data for business analysis, embedding operational analytics in other applications, or daily business intelligence reporting (Cognos, QMF, Business Objects)
- Long-running DB2 for z/OS queries (e.g. > 5 seconds) with at least one of the following: WHERE, GROUP BY, ORDER BY, aggregate functions
 - Queries run from a business intelligence environment that provide important business information.
 - Queries that are scheduled in batch processes overnight to not affect corporate users during the day.
- Forgotten queries that are no longer run because of performance issues.
- Analytical and ad hoc queries that may not currently run in DB2 for z/OS but could provide significant value to the end user or organization.
- Consolidating data and analytic workloads to a single secure data environment, thereby reducing organizational costs from maintenance, ETL, administration, licensing.
- Move less frequently used tables or table partitions to the Accelerator and remove the data from DB2 for z/OS.
 - Reduce the cost of storing, managing, and processing historical data while achieving improved response times for queries against the historical data.
- Analyzing non-DB2 data (e.g. IMS, VSAM, flat files) on the accelerator.
 - Users can load non-DB2 data into the accelerator in cases where the user would like to analyze this data.





Demo Time, If Time Permits





Gary Crupi, IBM Distinguished Engineer, Big Data & Analytics gary.crupi@us.ibm.com

44