



Business Analytics on the Ultimate Data Platform



Analyzing all the data about customers adds business value

Data Source

Analysis

Business Value

Traditional RDBMS



Analyze all customer records across departments

Complete view of customer value to the company

External Data











Analyze customer sentiment and experience

Attract and retain customers

Real Time Data





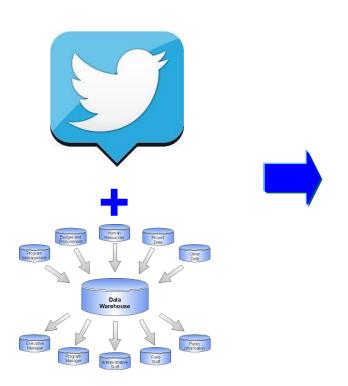
Analyze customer data as it happens

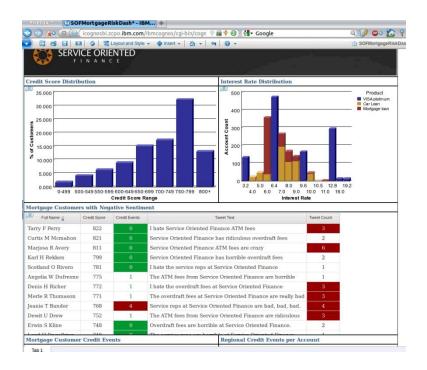
Personalize customer interaction in real time



DEMO: Gain a 360° view of customers to help improve profitability

- Identify good customers who have made complaints on Twitter
- Combined data from Twitter with mortgage data in the data warehouse
- Build report with Cognos Report Studio to show complete customer profile







Leading businesses are using IBM analytics systems and software to gain a competitive advantage



A Brazilian credit union realizes 200% internet growth and 600% overall growth, sustaining its over 2 million members



Slovakia automotive goods and services company implements smarter commerce – suggest-selling at point-of-sale – to significantly increase sales




US-base cancer research center realizes 100% payback in 3 months through proactive identification of fraudulent activities, and optimizes financial compliance processes

The more a business uses analytics, the better it performs



60-70% of operational data resides on System z...



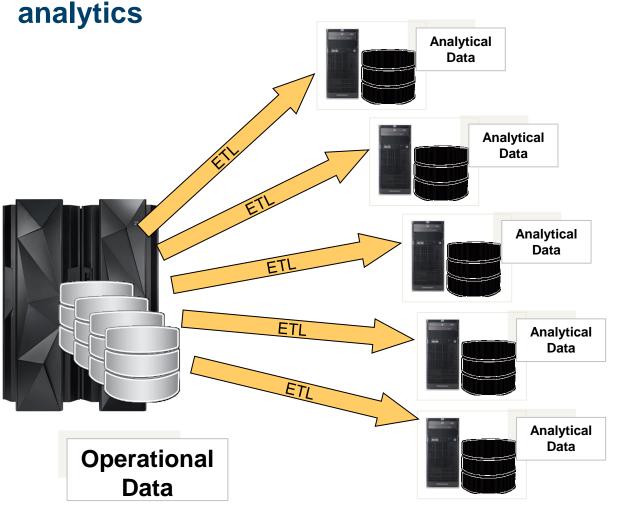


Yet, some customers do not perceive System z as a viable platform for data warehouse and analytics

So what happens?



They adopt an extremely expensive ETL strategy to support



A large European bank:

- 120 database images created from bulk data transfers
- 1,000 applications on 750 cores with 14,000 software titles
- ETL consuming 28% of total distributed cores and 16% of total MIPS

A large Asian bank:

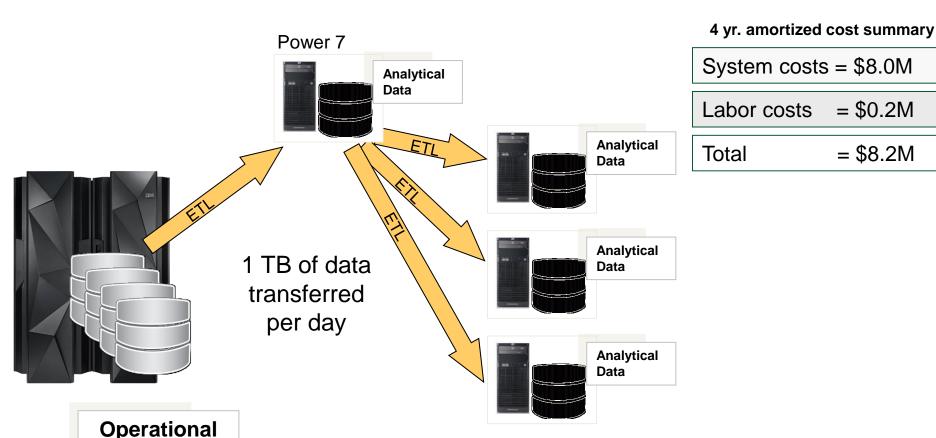
- One mainframe devoted exclusively to bulk data transfers
- ETL consuming 8% of total distributed core and 18% of total MIPS

With this strategy, IT costs grow faster than business growth

Source: IBM Eagle Studies




This leads to significant data transfer costs



Assuming all machines are 4 core, z10 runs at 85% utilization and Power servers run at 60% utilization, transfer will burn 557 MIPS and use 21 distributed cores per day

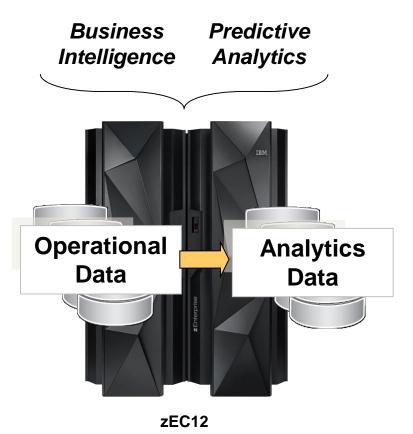
Source: IBM CPO cost case

Data



The best-fit solution – Move analytics closer to the data

Full function operational business intelligence AND business analytics on the same platform



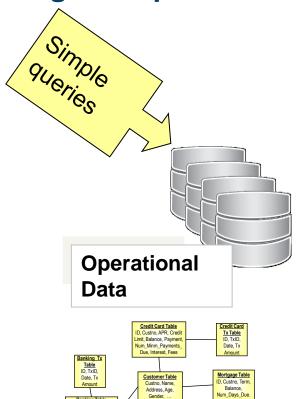
Benefits

- Reduce data transfer costs
- Run analytics in separate partition
- Achieve lowest cost for analytics workloads
- Enable application queries on real-time data
- Easier to surround data with highest levels of security
- Simplifies management

DB2 for z/OS – the enterprise standard for operational and business analytics



DB2 for z/OS is a first class platform for operational business intelligence queries



Amount, Balance

- z/OS Workload Manager optimizes resource sharing to minimize impact on OLTP performance
- Parallel sysplex yields near-linear scaling and high availability
- DB2 Cost Based Optimizer provides best access path and query execution plan



zEnterprise EC12

DB2 for z/OS supports up to 20,000 concurrent connections per subsystem

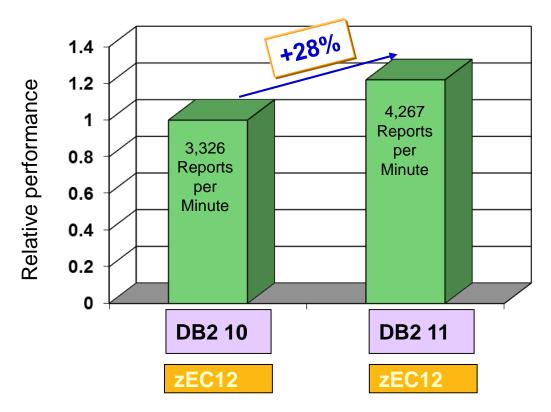


Source: IBM internal study

Balance, Savings



Upgrade to DB2 11 for z/OS to achieve more operational analytics throughput for the same cost



IBM internal analytics workload (BI Day)

Workload consisted of 160,860 Cognos BI Day simple reports. Both tests used 10 CPs and ran at 100% utilization. Results may vary based on customer workload profiles/characteristics.



DB2 for z/OS is also optimized for data warehouse queries

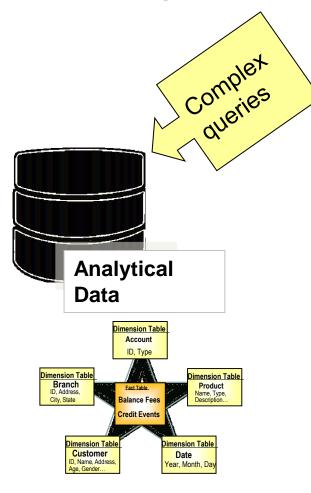
- Data is partitioned to increase parallelism, and compressed to increase I/O performance
- DB2 Cost Based Optimizer decides best execution plan for each query
 - Complex queries decomposed into operations that execute in parallel
 - Queries may be automatically rewritten to take advantage of pre-computed query tables

Data Warehouse workloads typically include a mix of simple, intermediate and complex queries

Up to 40%
CPU savings
with DB2 11!



zEnterprise EC12





Add IBM DB2 Analytics Accelerator to speed up deep analytics queries

- A workload-optimized, blade-based appliance based on Netezza Technology that runs queries in seconds versus hours
- Integrated with DB2 for z/OS, and transparent to applications
 - Storage integrated into the hardware rack
 - Pre-load data from DB2 for z/OS at over 400GB/hr
 - Maintain a single copy of data in Accelerator and update incrementally
 - System z workload management works across the Accelerator
- Drives down the costs of data warehousing and business analytics





IBM DB2 Analytics Accelerator executes complex queries significantly faster

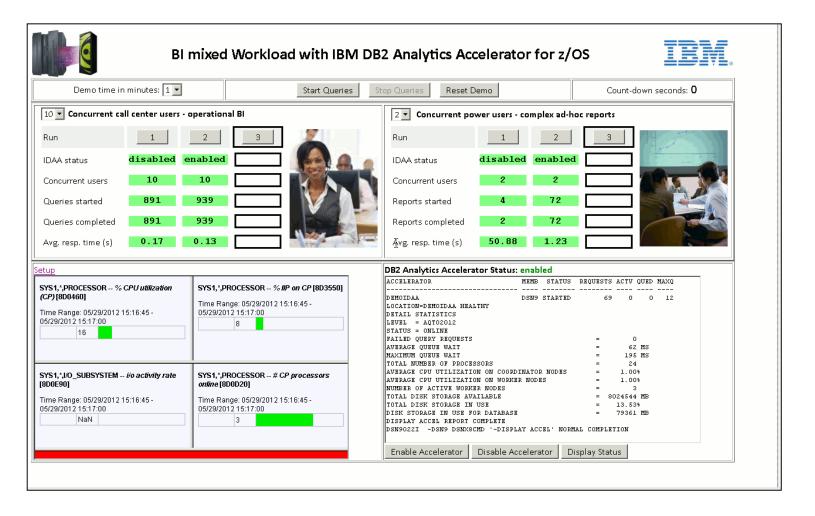
Query	DB2 (Secs)	DB2 + Analytics Accelerator (Secs)	Speed Up	Rows Reviewed	Rows Returned
Query 1	9,540	5	1,908x	2,813,571	853,320
Query 2	8,220	5	1,644x	2,813,571	585,780
Query 3	4,560	6	760x	8,260,214	274
Query 4	4,080	5	816x	2,813,571	601,197
Query 5	4,080	70	58x	3,422,765	508
Query 6	3,180	6	530x	4,290,648	165
Query 7	3,120	4	780x	361,521	58,236
Query 8	2,640	2	1,320x	342,529	724
Query 9	2,520	193	13x	4,130,107	137





DEMO: DB2 Analytics Accelerator

Compare DB2 BI Day query processing using the IBM DB2 Analytics Accelerator





zEnterprise is optimized for business analytics

Standalone Pre-integrated Competitor V3

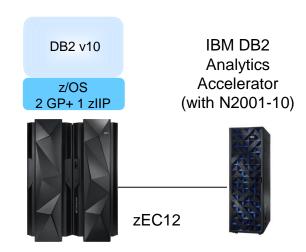
Quarter Unit



Unit Cost (3yr TCA) \$481/RpH

Workload Time (mins)	1,318
Reports per Hour (RpH)	7,337

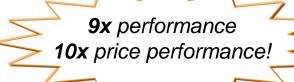
IBM zEnterprise with Analytics Accelerator



Unit Cost (3yr TCA) \$46/RpH

Workload Time (mins)	148
Reports per Hour (RpH)	65,338

Customer Study on 10TB BIDAY data running 161,166 concurrent reports. Intermediate and complex reports automatically redirected to IBM DB2 Analytics Accelerator for z/OS. Results may vary based on customer workload profiles/characteristics. Note: Indicative 9710 pricing only internal to IBM, quotes to customer require a formal pricing request with configurations.





zEnterprise is optimized for business analytics

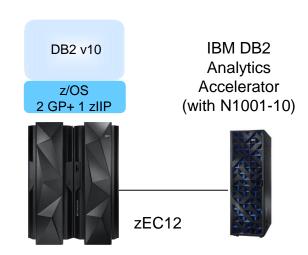
Traditional Data Warehouse Competitor



Unit Cost (3yr TCA) \$330K/QpH

Workload Time (secs)	1,519
Queries per Hour (QpH)	9

IBM zEnterprise with Analytics Accelerator



Unit Cost (3yr TCA) \$10K/QpH

Workload Time (secs)	61
Queries per Hour (QpH)	236

26x performance **33x** price performance!

Customer Study on 10TB BI Day data running 161,166 concurrent reports. Intermediate and complex reports automatically redirected to IBM DB2 Analytics Accelerator for z/OS. Results may vary based on customer workload profiles/characteristics.



zEnterprise is optimized for business analytics

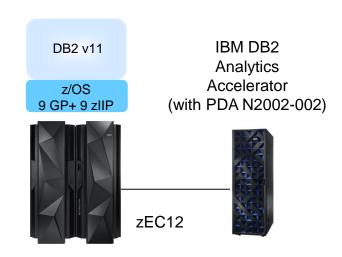
In-memory Database
Competitor
40 Intel Westmere cores
512 GB RAM
8X900 HDDs
1.2 TB SSD



Unit Cost (3yr TCA) \$72/QpH

Workload Time (mins)	302
Reports per Hour (RpH)	32,020

IBM zEnterprise with Analytics Accelerator



Unit Cost (3yr TCA) \$10/RpH

Workload Time (mins)*	24
Reports per Hour (RpH)	402,915

13x performance **7x** price performance!

Results may vary based on customer workload profiles/characteristics. * Results projected from IBM DB2 Analytics Accelerator V4.1 with N2002-002 hardware and DB2 11 for z/OS on zEC12-710 hardware



Swiss Mobiliar uses IBM DB2 Analytics Accelerator to deliver actionable insights



Need:

Cost-effective way to deliver complex analysis for eligibility and excess requirements for insurance products

Solution:

Implemented DB2 Analytics Accelerator and zEnterprise to provide transaction processing and analytics workloads in a cost-effective solution

50%

of the queries performed 100 times faster

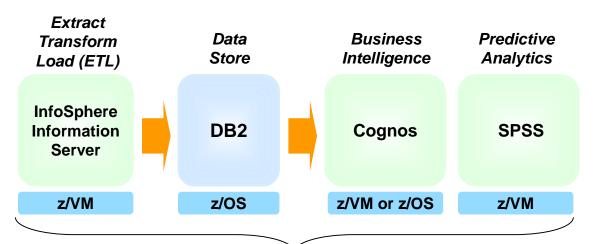
20 seconds

to complete queries that took 5 hours

IBM DB2 Analytics Accelerator enables us to support the additional workloads that come with business growth without activating more cores on the mainframe.



Run a complete portfolio of operational and analytics software on IBM zEnterprise EC12



IBM zEnterprise Analytics System 9700 –

A comprehensive packaged solution including hardware, OS, and business analytics software

FastStart Service Pack

Data Integration Pack

Data Analytics Pack






Business analytics answer key questions and drive a competitive edge

Descriptive Analytics:

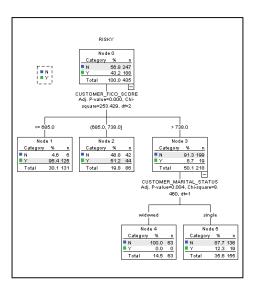
- Insight into what has happened
- Provides reports/dashboards
 - Aggregate and drill-down on data using different dimensional attributes such as by date, geography, demographics, etc.
- Visualize data using interactive charts, graphs, maps and other objects



IBM Cognos Enterprise

Predictive Analytics:

- Predicts what might happen
- Provides scores that helps in optimized decision support
 - Build models using historical data and mathematical algorithms such as clustering or classification
- Some models provide rules that can be integrated into business processes



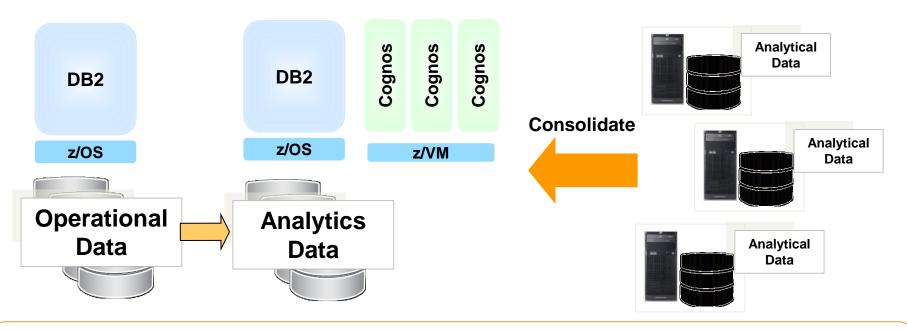
IBM SPSS Statistics and Modeler



IBM Blue Insight uses System z platform to deploy an internal private analytics cloud

Project Scope

- Consolidated 390+ reporting projects onto zEnterprise running Cognos BI
- Today, supports over 200K users and generates over 2M reports/quarter
- Savings of over 74K sq. ft. floor space and 30K MWh energy; user cost reduced 90%




400%

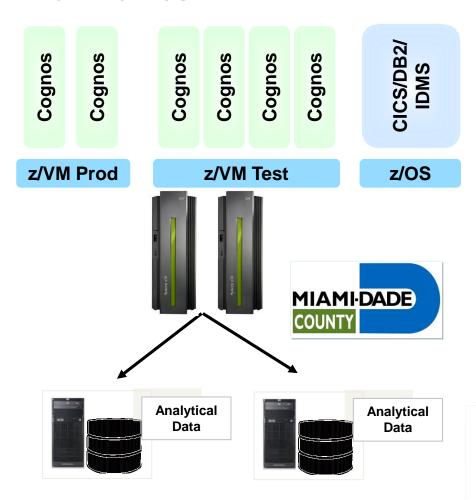
faster response to complex queries

100 hours to 6 minutes for one key analytics report

+\$25M TCO savings over 5 years



Miami-Dade County runs IBM Cognos on business class mainframes



- Moved Cognos BI deployment from Intel servers to System z in 11 days
 - Consolidated multiple deployments to a single platform
 - Consolidated multiple disparate data sources
- Single point for BI administration
- Added a complete disaster recovery plan
- Easily met requirements for growth,
 24x7 availability and TCO savings

"We have users from 25 County Service departments with almost 2000 users consuming and creating reports with stable environments on System z"

- Jaci Newmark, Miami-Dade County



Predictive analytics helps businesses run smarter

Turn a Call Center in a Profit Center

A large Dutch financial services company generated **\$30 Million in incremental sales** when 1M calls generated 180,000 suggestions, leading to 22,000 new sales.

Prevent crime before it happens

A large city in the US optimized deployment of police resources, **reducing homicides by 35%** year over year, and robberies by 20%.

Turn clients into advocates

A large Swiss telecom adopted a client retention approach based on satisfaction – and reduced churn from 14% to 2%.

Reduce the cost of claims

A large US insurer maximized and accelerated their collections process, achieving an ROI of 403% with payback in 3 months.




DEMO: Use predictive analytics to better understand and proactively address customer dissatisfaction

Problem: A bank is dealing with unhappy customers

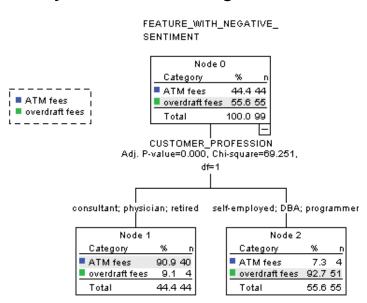
 Use Cognos Active Report with RAVE visualization to zero-in on most common complaints (ATM charges and overdraft fees)

Solution: Use predictive analytics to better characterize customers

- Target these customers differently to improve their satisfaction levels
- Load data from Data Warehouse on DB2 for z/OS into SPSS Statistics
- Select good customers based on high credit scores tweeting negatively about ATM fees or overdraft fees
- 3. Run Decision Tree to discover rules for characterizing customer complaints about overdraft and ATM fees



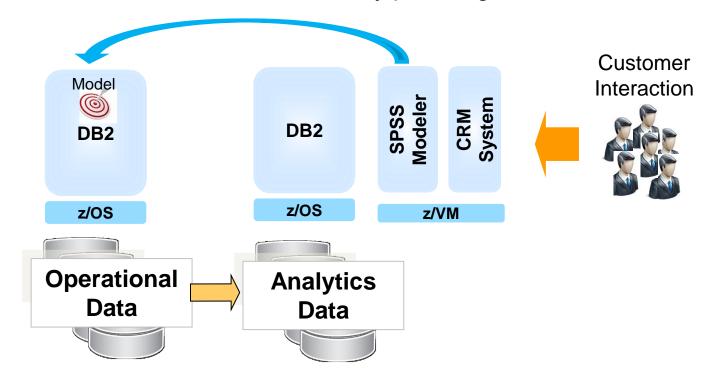
Key features with negative sentiments





Improve business outcomes by taking analytics to the data with in-transaction scoring

- Instantaneous and accurate decision based on real-time information or events
- Reduce risk by putting high risk customers on "watch"
- Increase satisfaction of valued customers by providing the "next-best offer"





Run end-to-end analytics on zEnterprise to reduce costs and improve reliability

- 60-70% of operational data resides on System z
- zEnterprise offers a fully integrated, optimized analytics solution on one platform
 - From operational data to business analytics
- Consolidating data warehouses on zEnterprise with DB2 Analytics Accelerator can reduce costs by over 90%







- Cognos adds unmatched descriptive intelligence
- SPSS adds unmatched predictive intelligence