

### The Right Solution: IBM's Enterprise Linux Server



### What's the right solution to address today's IT challenges?

Is this what your data center looks like?



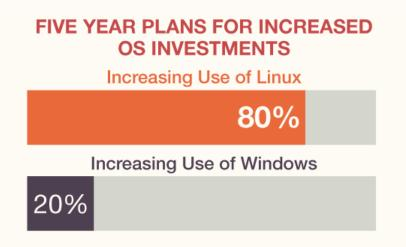
- Currently running *lots* of x86 or UNIX servers
- Have serious concerns about
  - Downtime
  - Data security
  - Data center floor space and energy usage
  - Growth and scalability
- Strategically committed to Linux and open source

Is this where you'd like to be?

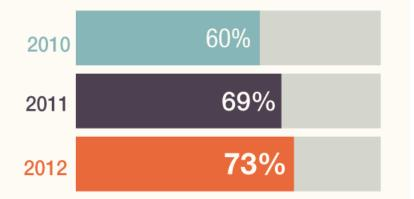
- Improved efficiency
  - Fewer servers, less networking
  - Fewer software licenses
  - Growth within the box
  - Better utilization of compute resources
- Reduced risk, better security, higher availability
- Reduced costs, reduced staff, simplification



### Linux adoption is growing to support cloud and mission-critical workloads



#### ENTERPRISES INCREASING USE OF LINUX FOR MISSION-CRITICAL WORKLOADS



### LINUX IS CORE TO THE CLOUD

Maintaining or Increasing Linux to Support Cloud

74%

#### **Decreasing Linux to Support Cloud**

1%



Data source: 2013 Enterprise End User Report. Linux Adoption: Third Annual Survey of World's Largest Enterprise Linux Uses his work is licensed under a Creative Commons Attribution-NoDerivs 3.0 Unported License. www.linuxfoundation.org

http://www.linuxfoundation.org/publications/linux-foundation/linux-adoption-trends-end-user-report-2013



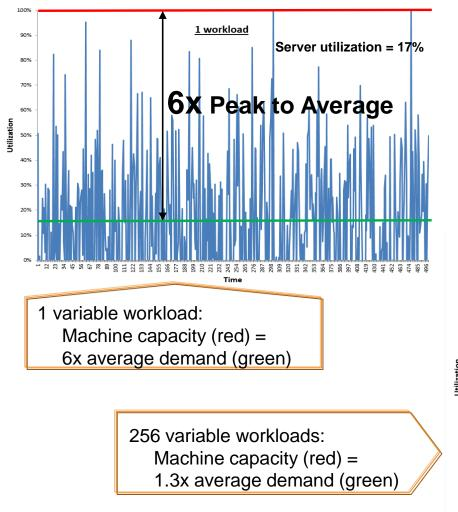
### Introducing the IBM Enterprise Linux Server (ELS)



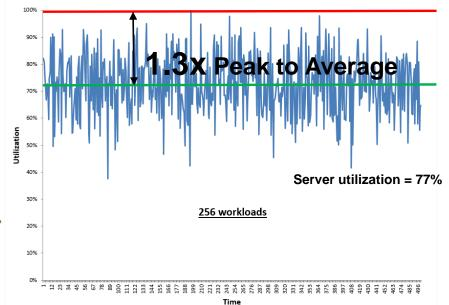
- An excellent platform for large scale consolidation
  - Highly virtualized, and designed to run at very high CPU utilization rates
- Fast, very high-capacity processors; extreme scalability and elasticity; ultimate levels
  of reliability, availability and security
- Simplified administration, efficient IT operations
- Low comparable total cost of ownership (TCO)
- Ideal Linux platform for today and the future

IBM. Ö

#### Statistical multiplexing models show how consolidating on a highly virtualized platform drives up CPU utilization

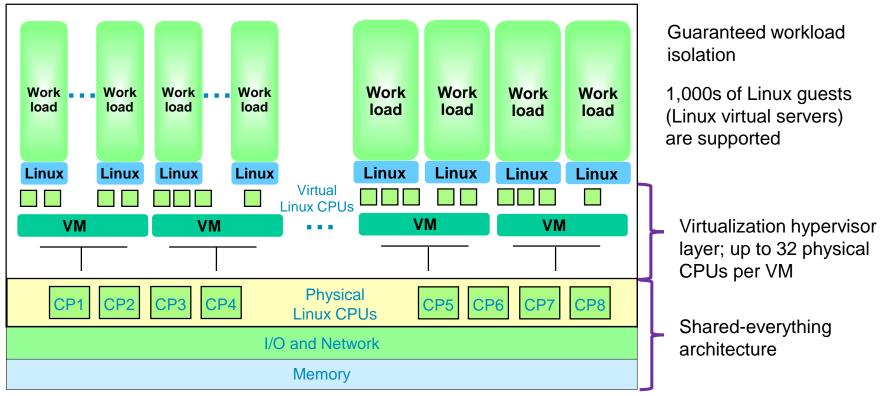


- Consolidating variable workloads on a virtualized server reduces the overall variance (statistical multiplexing)
- Consequently, larger servers with capacity to run more workloads can be driven to higher average utilization levels without violating service level agreements



IBM. 🗑

### Enterprise Linux Server virtualization is built-in (not added-on) to give the best workload isolation



Hardware-enforced isolation: 10% of circuits support virtualization



### Enterprise Linux Server has superior virtualization compared to distributed servers

Enterprise Linux Server is designed to run 1,000s of Linux virtual servers at nearly 100% utilization nearly 100% of the time

#### **Enterprise Linux Server**

- Most sophisticated and functionally complete hypervisors, based on shared-everything architecture
- Virtualization can simulate devices not physically present
- Highly granular resource sharing (<1%)
- Deploy Linux virtual servers (guests) in seconds
- Add physical resources without taking system down, scale out to 1,000s of Linux guests
- Extensive built-in facilities for virtual server life-cycle management
- Hardware-enforced isolation

#### **Distributed Platforms**

Limited per-core virtual server scalability

Physical server sprawl is needed to scale

Operational complexity increases as virtual server images grow

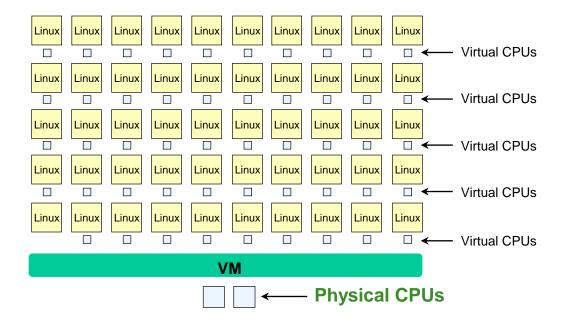
VMware tools only support VMware hypervisor (ESX)



## A key strength to ELS virtualization is the ability to over-commit resources

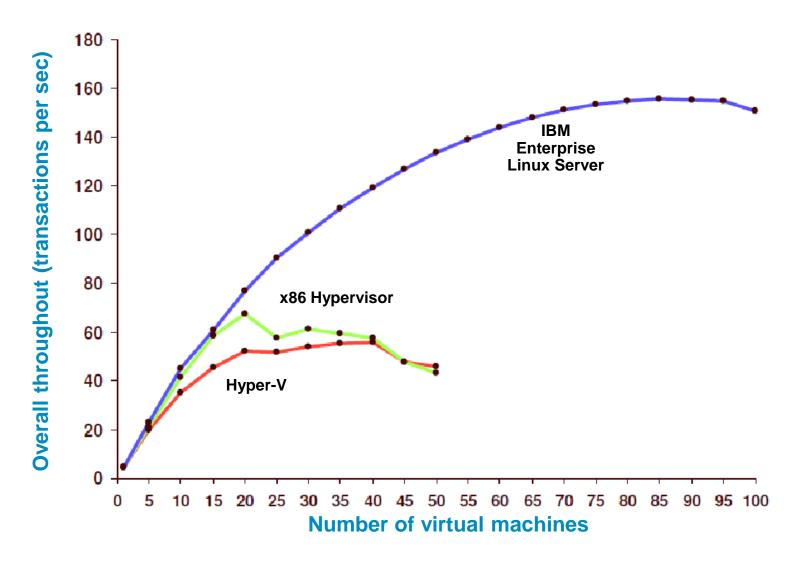
- Hosted environment consumes considerably more CPU and memory, in aggregate, than what is configured for the VM instance
  - Translate directly into cost savings for hardware and software

Example: Software is licensed for two physical CPUs, but runs on 50 virtual Linux CPUs



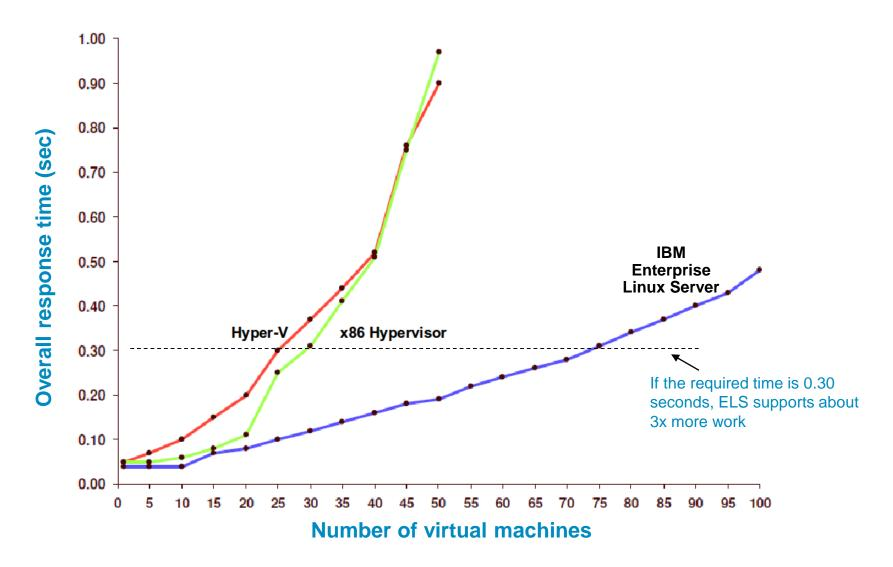


### Throughput comparison for different virtualization platforms



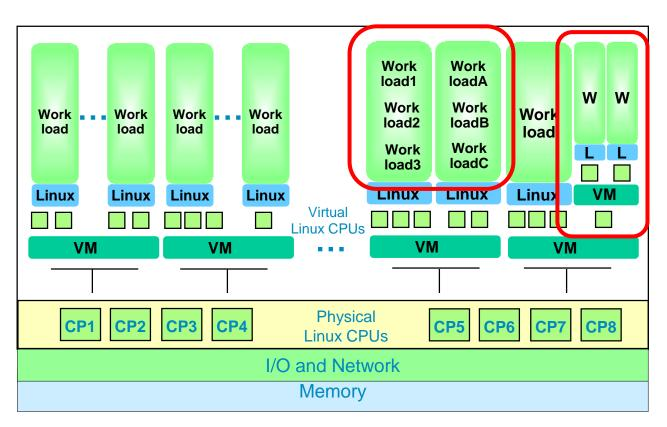


### **Response time comparison for different virtualization platforms**





## **IBM Enterprise Linux Server has many unique virtualization advantages**



Hypervisor recursion!

Multiple application instances per Linux guest

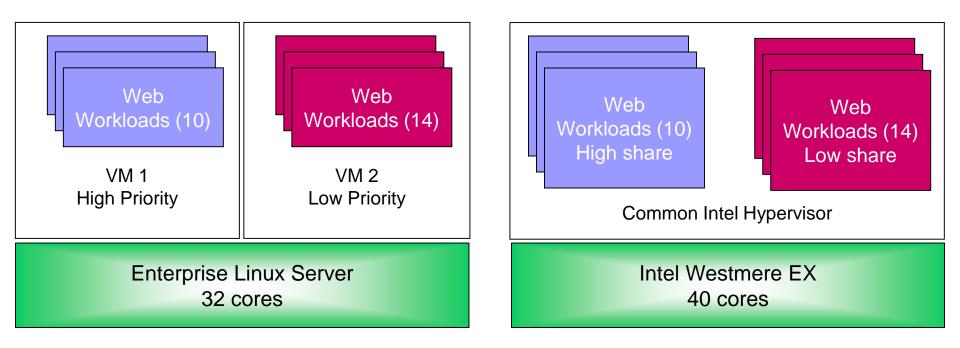
Easy partitioning and virtual server cloning enables high availability

Partition-to-Partition communication via very fast in-memory TCP/IP



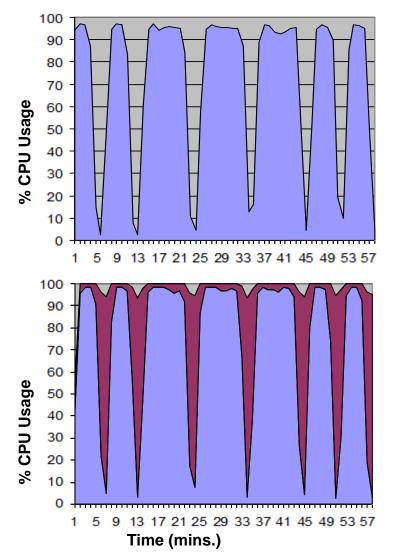
### Tests demonstrate comparison of Enterprise Linux Server virtualization to a common x86 hypervisor

- High priority workloads had defined demand over time
  - Service Level Agreement (SLA) requires that response time not degrade over time
- Low Priority workloads had unlimited demand
  - Allowed to "soak up" any unused CPU resource





# Enterprise Linux Server demonstrated perfect workload management and very high utilization



Demand curve for 10 high priority workloads running in VM 1

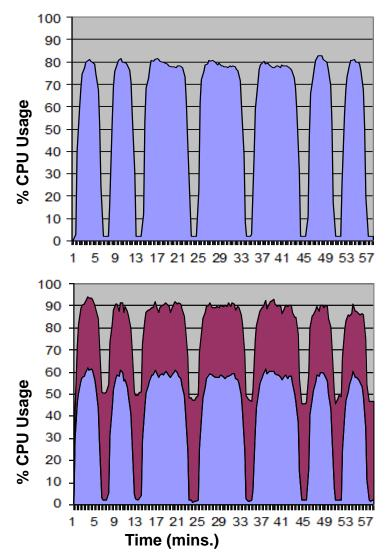
- Workloads consume 72% of available CPU resources (28% unused)
- Total throughput: 9.13M
- Average response time: 140ms

Demand curve when 14 low priority workloads are added in VM 2

- All but 2% of available CPU resources is used (high=74%, low=24%)
- High priority workload throughput is maintained (9.13M)
- No response time degradation (140ms)

IBM. Ö

## Common x86 hypervisor could not manage high priority workloads correctly, and ran at much lower utilization rate



Demand curve for 10 high priority workloads running on a common Intel hypervisor (high share)

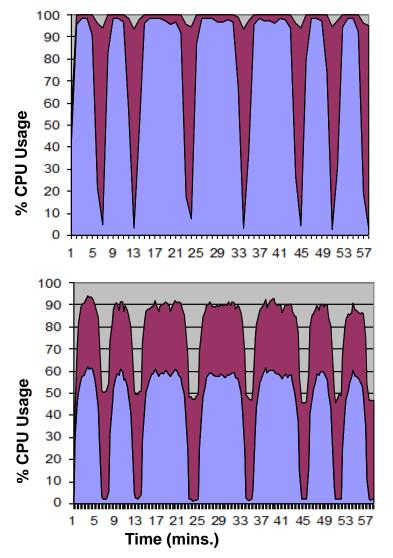
- Workloads consume 58% of available CPU resources (42% unused)
- Total throughput: 6.47M
- Average response time: 153ms

Demand curve when 14 low priority workloads are added (low share)

- 22% of available CPU resources is unused (high=42%, low=36%)
- High priority workload throughput drops 31% (4.48M)
- Response time degrades 45% (220ms)



### Enterprise Linux Server virtualization is much more efficient, and assures workload requirements are met



#### **IBM Enterprise Linux Server**

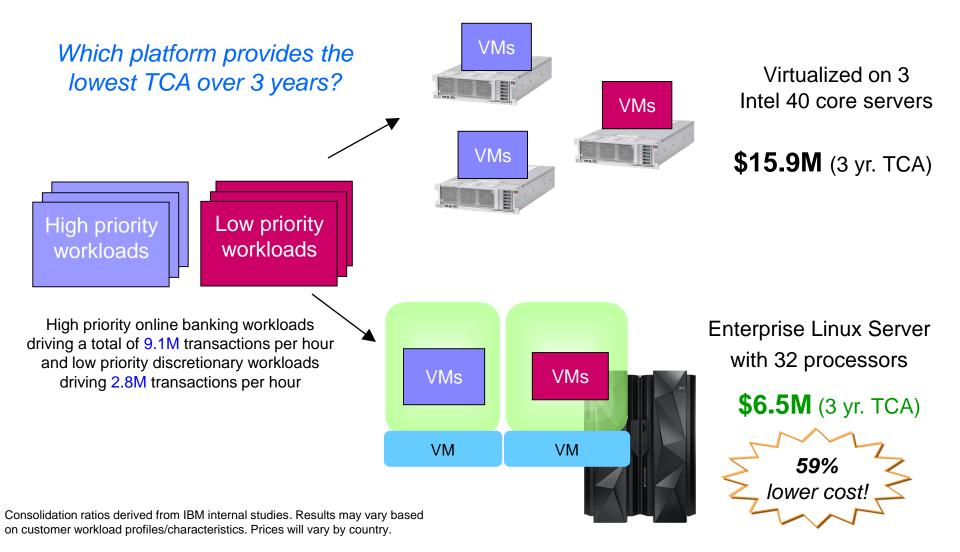
- Perfect workload management
- Consolidate workloads of different priorities on the same platform
- Full use of available processing resource (high utilization)

### Common hypervisor on Intel

- Imperfect workload management
- Forces workloads to be segregated on different servers
- More servers are required (low utilization)

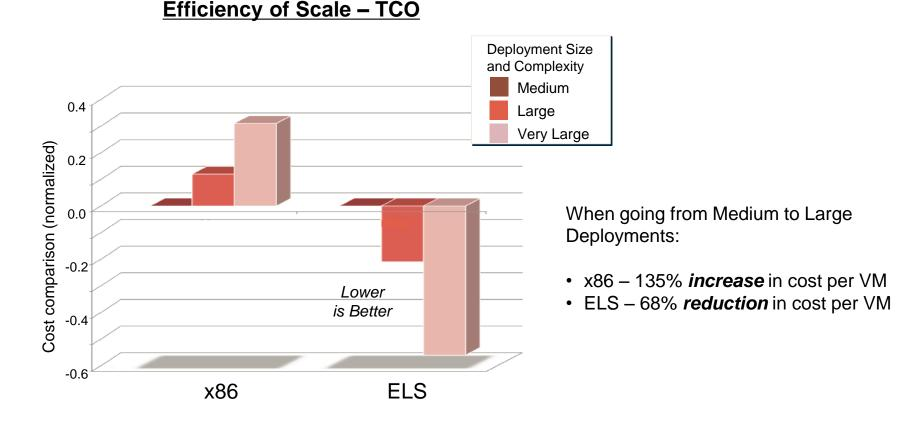
IBM. Ö

### Result: Enterprise Linux Server easily manages mixed priority workloads at lower cost





## When compared to other virtualization platforms, Enterprise Linux Server demonstrates real economies of scale



### Better efficiency leads to savings of millions of dollars in deployment and operational costs

IBN. Ö

# Better economies of scale leads directly to reduced administration staffing levels

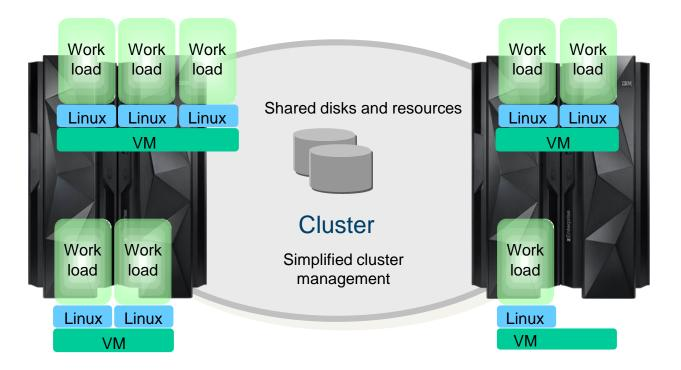
Staffing levels required to maintain a "gold standard":

- Normalized to VMWare in Medium-sized environment
- Staffing levels for ELS are up to 13x smaller





## IBM Enterprise Linux Server has multi-system clustering and virtual server mobility



Clustering – Up to 4 VM instances can be clustered as a single system image; cluster members can be on the same or different physical servers

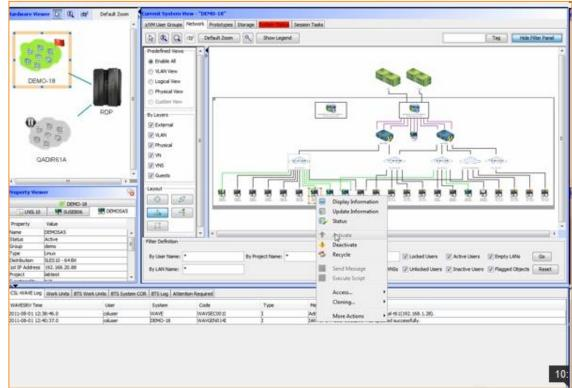
Live Guest Mobility – Move Linux virtual servers non-disruptively to another VM instance on the same or another physical server in the single system image



### Manage the complete virtualized network using a simple, intuitive, rich graphical user interface

#### IBM-WAVE virtualization management software for Enterprise Linux Server systems

- Intuitive graphical workspace with powerful drag-and-drop capability
- Automatically detects all resources in the environment
  - Spans partitions, servers, sites, geographies
  - Supports SSI clustering and Live Guest Mobility
- Simplifies and automates management
  - Monitor, provision, manage user accounts
- Significantly reduces administration requirements and costs



IBM. Ö

### **Enterprise Linux Server distributions supported**

- Enterprise Linux Server supports both SUSE and Red Hat distributions
- Plentiful availability of skills administrators and developers
- Large selection of applications middleware and tooling from IBM, ISVs and Open Source

#### IBM has been collaborating on innovative Linux solutions for years

- IBM has been an active Linux community member since 1999
- IBM has over 600 full-time developers working with Linux and open source

#### **Top 10 Linux Kernel Contributors (2013)**

Company	Changes	Total
None	12,550	13.6%
Red Hat	9,483	10.2%
Intel	8,108	8.8%
Texas Instruments	3,814	4.1%
Linaro	3,791	4.1%
SUSE	3,212	3.5%
Unknown	3,032	3.3%
IBM	2,858	3.1%
Samsung	2,415	2.6%
Google	2,255	2.4%
Vision Engraving Systems	2,107	2.3%
Consultants	1,529	1.7%
Wolfson Microelectronics	1,516	1.6%
Oracle	1,248	1.3%
Broadcom	1,205	1.3%



### Virtually all IBM middleware runs on the Enterprise Linux Server IBM Competitive Project Office

AIM / WebSphere (51)	IM (52)	SCI / Tivoli (57)	Industry Solutions (28)	
CICS Transaction Gateway Desktop Edition CICS Transaction Gateway for Multiplatforms Communications Server for Linux HTTP Server for WAS HE Novell SLES IBM Business Monitor IBM Business Process Manager Advanced IBM Business Process Manager Standard IBM Integration Bus IBM Mobile Foundation IBM Runtime Environment, Java Technology IBM Worklight TPF Toolkit WebSphere Adapter for Email WebSphere Adapter for File Transfer Protocol WebSphere Adapter for File Transfer Protocol WebSphere Adapter for JBBC WebSphere Adapter for JBBC WebSphere Adapter for Oracle E-Business WebSphere Adapter for SAP Software WebSphere Adapter for SAP Software WebSphere Adapter for Siebel Business WebSphere Adapter for Server WebSphere Adapter for Server WebSphere Adapter for Server FP Web 2.0 WebSphere Adapter for Server FP Web 2.0 WebSphere Application Server Hypervisor WAS HE for Novell SLES on System z (2) WAS HE for Red Hat Enterprise Linux Server WAS HE Intelligent Management Pack WAS HE V7.0 on RHEL for System z (2)	InfoSphere Information Analyzer InfoSphere Information Server, SAP (2) InfoSphere Master Data Management	IBM License Metric Tool IBM SmartCloud Control Desk IBM SmartCloud Cost Management IBM TRIRIGA Application Builder IBM TRIRIGA Application Platform IBM TRIRIGA Connector Business Apps (2) IBM TRIRIGA Connector Froject Maximo Adapter for Microsoft Project Maximo Adapter for Primavera Maximo Adapter for Primavera Maximo Asset Configuration Manager Maximo Asset Mgmt, Essentials, Schedule (3) Maximo Calibration Maximo Calibration Maximo Change and Corrective Action Mgr Maximo Enterprise Adapter, SAP (2) Maximo for Government Maximo for Service Providers Maximo for Service Providers Maximo for Utilities Maximo for Utilities Maximo for Utilities Maximo Mobile Asset Manager Maximo Mobile Inventory Manager Maximo Mobile Inventory Manager Maximo Mobile Work Manager Maximo Spatial Asset Manager Maximo Spatial Asset Manager Maximo Mobile Work Manager	Case Foundation Case Manager Content Analytics Content Foundation Content Integrator Enterprise Edition Content Manager Enterprise Edition Content Manager OnDemand Multiplatforms Cúram Social Program Management Enterprise Records FileNet Business Process Manager FileNet Business Process Manager FileNet Content Manager IBM WebSphere Multichannel Bank Toolkit Sterling Connect:Direct Sterling Connect:Express Sterling Connect:Express Sterling Control Center WebSphere Transformation Extender WebSphere Transformation Extender SAP WebSphere Transformation Extender EDI WebSphere Transformation Extender EDI WebSphere Transformation Extender EDI WebSphere Transformation Ext. Financial WebSphere Transformation Ext. Healthcare WebSphere Transformation Ext. NACHA	
WebSphere Application Server Liberty Core WebSphere Application Server ND WebSphere Enterprise Service Bus WebSphere Extended Deployment WebSphere Extended Deployment CG WebSphere Lombardi Edition WebSphere Mobardi Edition WebSphere MB Connectivity for Healthcare WebSphere MB Connectivity for Healthcare WebSphere MQ, FTE, Low Latency (3) WebSphere Service Registry and Repository WebSphere SSR Advanced Lifecycle Edition WebSphere SSR Client WebSphere Virtual Enterprise	InfoSphere Optim Configuration Manager InfoSphere Optim Performance Manager (2)	Tivoli Asset Discovery for Distributed Tivoli Asset Discovery for Distributed Tivoli Monitoring, Energy Mgmt, VE (3) Tivoli Netcool/Mpact Tivoli Netcool/OMNIbus Tivoli Netview for z/OS Tivoli Network Manager IP Edition Tivoli Provisioning Manager Tivoli Service Automation Manager Tivoli Storage Productivity Center Editions (3) Tivoli System Automation Application Mgr Tivoli System Automation for Multiplatforms Tivoli Usage and Accounting Manager, Ent (2) Tivoli Workload Scheduler, z/OS, Agent (3) TotalStorage SAN Volume Controller	Rational (19) Rational Asset Manager Enterprise Edition Rational Asset Manager Standard Edition Rational Automation Framework Rational Build Forge Enterprise Edition Rational Build Forge Enterprise Plus Edition Rational Build Forge Standard Edition Rational ClearCase Rational ClearCase MultiSite Rational Collaborative Lifecycle Management Rational Developer for System z Rational Developer for ZEnterprise Rational DOQRS	
ICS / Portal (15)	BA (15)	Security (7)	Rational Host Access Transformation Service Rational Programming Patterns	
IBM Connections IBM Connections Mail IBM Customer Experience Suite Rich Media IBM Domino IBM Forms Experience Builder IBM Forms Server IBM Mobile Portal Accelerator IBM Webi Content Manager, Rich Media (2)	Cognos Business Insight Cognos Business Intelligence & Analysis Cognos Insight Cognos Mobile Cognos Real-time Monitoring IBM SPSS License Authorization Wizard IBM SPSS Modeler Limited SPSS Collaboration and Deployment Services	IBM Security Access Manager for Web IBM Security Identity Manager Tivoli Access Manager for e-business Tivoli Directory Integrator Tivoli Federated Identity Manager Tivoli Federated Identity Mgr Bus. Gateway Tivoli Key Lifecycle Manager	Rational Programming Patterns for System Rational Quality Manager Rational Requirements Composer Rational Team Concert	
IBM Web Experience Factory Lotus Domino	SPSS Decision Management SPSS Modeler & Server (2) SPSS Statistics & Server (2)		Source: IBM Clearinghouse	
WebSphere Dashboard Framework WebSphere Portal Enable, Extend, Server (3)	SPSS Statistics & Server (2)		Last Updated: 9/11/13	

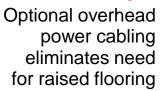


## The ISV ecosystem for the Enterprise Linux server is strong and continues to grow



24


#### The IBM Enterprise Linux Server is designed for high availability and redundancy



**Optional internal** batteries provides power backup

Two system configuration terminals

I/O drawers



Processor unit drawers (4)

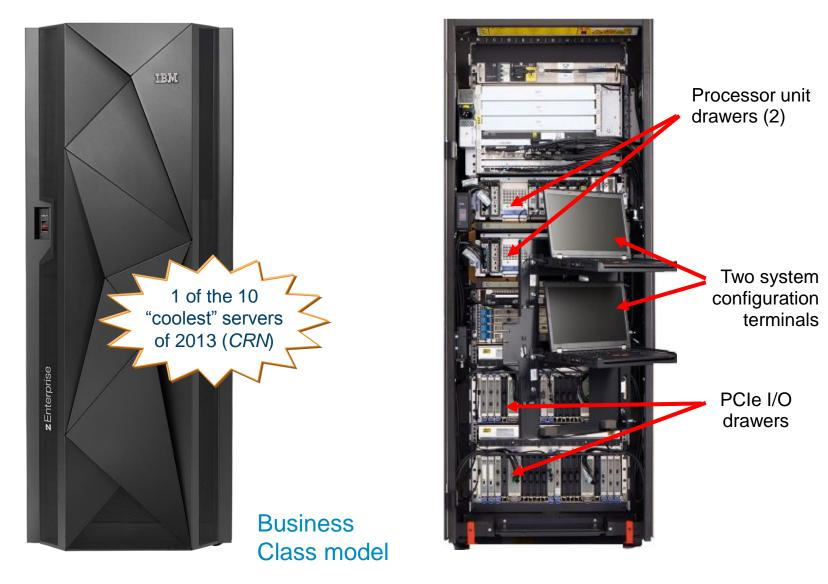
N+1 pumps, blowers and motors

Enterprise **Class model** 

02. The Right Solution.pptx




### Mid-sized businesses may prefer the business class model





# Blade-like processing unit drawers support a balanced, pluggable technology

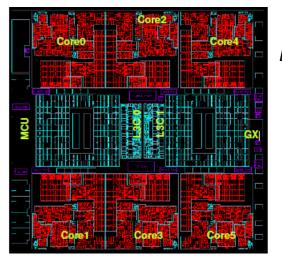


- co-processors, memory controllers and cache
- Drawers support concurrent maintenance



#### **Enterprise Linux Server yields exceptional processing power** from highly advanced processing unit chips

- Enterprise Class model
  - 5.5 GHz clock speed
    - Fastest commercially available! •
  - 6 to 101 Linux processors total
    - Across 6 chips
  - 32 GB RAIM memory per core
- Business Class model
  - 4.2 GHz clock speed
  - 2 to 13 Linux processors
    - Across 3 chips
  - 28 GB RAIM memory per core
- Superscalar design, with advanced pipelining and out-of-order processing
- Each processor has dedicated cryptographic and compression coprocessors



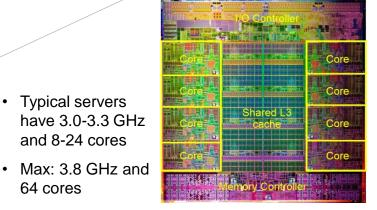
Typical servers

64 cores

have 3.0-3.3 GHz and 8-24 cores

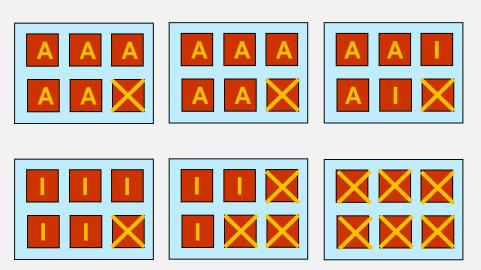
Enterprise Linux Server Processing Unit chip

Intel x86 chip



#### Pay only for the number of processors needed – use Capacity on Demand for additional processing power when needed

- Servers are shipped fully populated
  - Customers purchase (activate) only the number of processors desired
- Customers can also purchase "inactive" processors at reduced price (Capacity on Demand)
  - Activate only as needed
  - Use for temporary or permanent capacity
  - Self-managed on/off
- New capacity is immediately available for work without service disruption





Active processors (13) – pay standard price



Inactive processors (10) – pay only 2% of full price

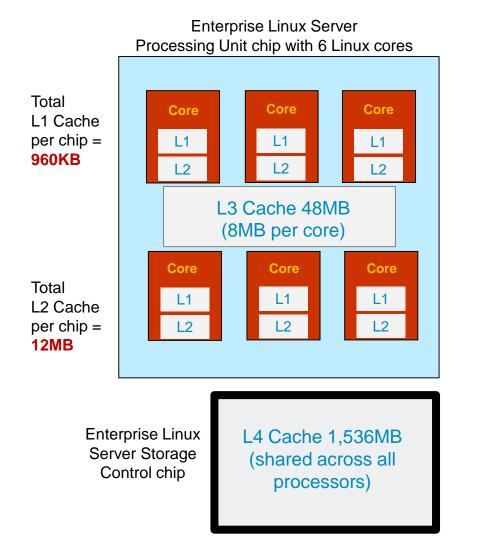


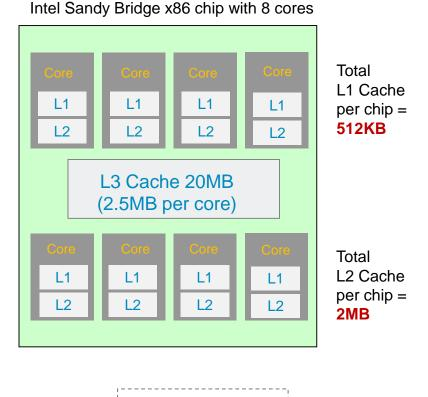
Dark processors (13) - no charge

Enterprise Linux Server with 36 processors



### Enterprise Linux Server includes optimized cache structure, designed to support large data sets

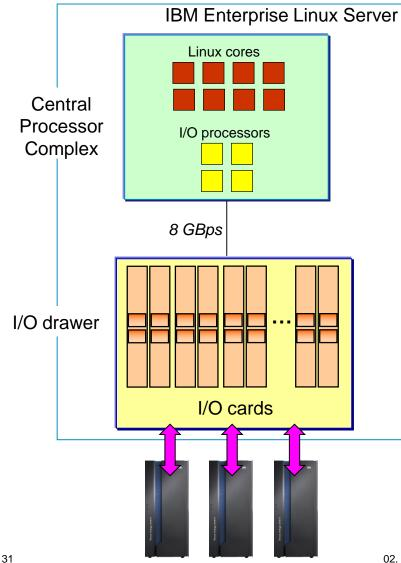






IBM. 🍯

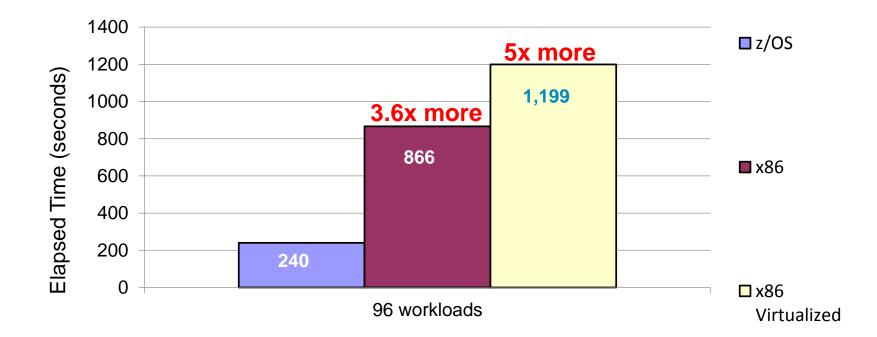
# Enterprise Linux Server includes special processors dedicated to driving I/O



- I/O processing logic is offloaded to special processors
  - Isolates Linux cores for business logic processing
- I/O processors managed Logical I/O Channel Subsystem
  - Determines optimal physical I/O path to be used
  - Delivers optimized I/O efficiency
- Dedicated I/O subsystem is excellent for high I/O workloads
- Intel servers have no dedicated I/O subsystem



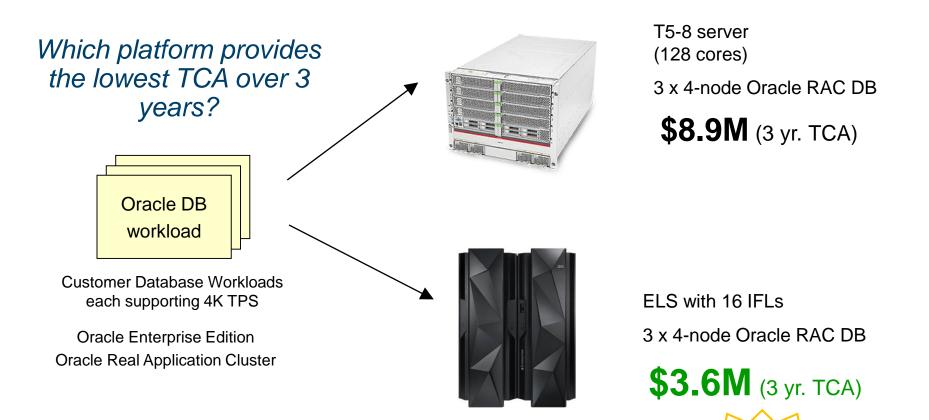
### In comparison tests of I/O load capacity, Intel times were significantly slower



Performance comparison test of an I/O intensive workload with identical enterprise class storage. Enterprise Linux Server EC model with 8 core. Westmere EX server with 40 core @2.4GHz. Each system connected via 4 x 8Gb links to DS8800. Enterprise Linux Server running against 8 SSD DASD CKD volumes. Intel server running against 8 SSD LUNs FB volumes. Note: Storage limitations came into effect at workload counts greater than 96.

IBM. Ö

### Workloads with higher I/O bandwidth requirements benefit from Enterprise Linux Server architecture

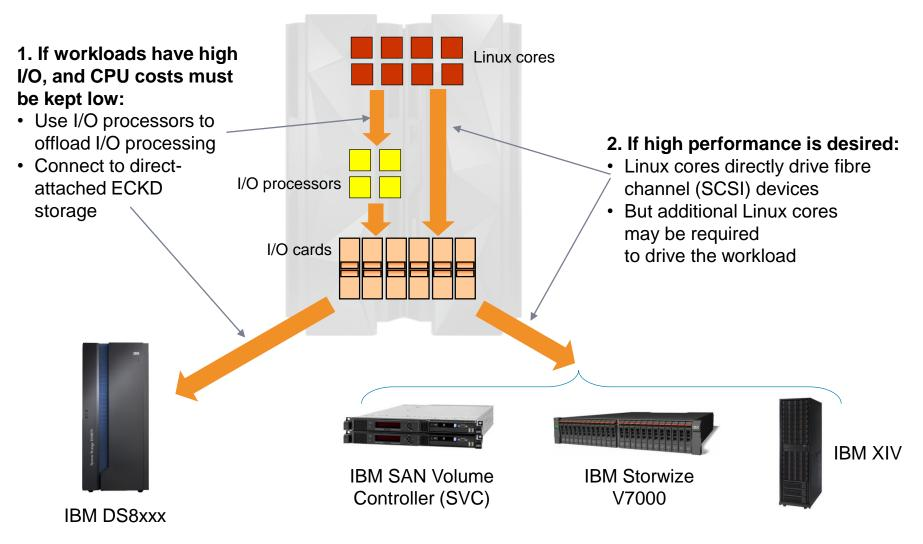


TCA includes hardware, software, maintenance, support and subscription. Workload Equivalence derived from a proof-ofconcept study conducted at a large Cooperative Bank and projecting to T5-8 servers using published TPC-C Results normalizing them to Relative Performance Units as available from Ideas International cost!

60% less



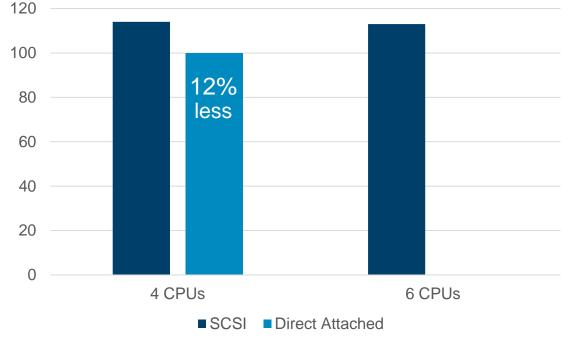
## Enterprise Linux Server can be configured to support different storage options





### Tests demonstrate how ELS with Direct Attached storage can be the right option for certain workloads

 Tests with high transaction workloads confirm: Direct attached storage option required less CPU than SCSI to drive the same amount of workload

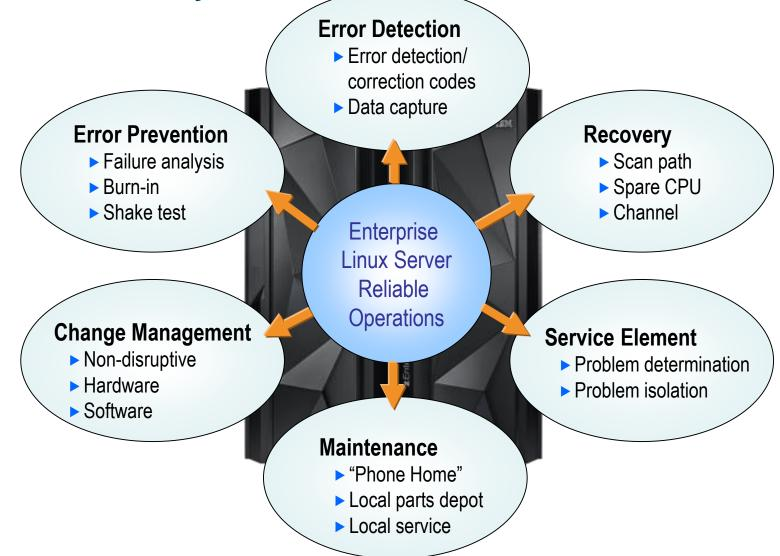


#### CPU Cost per Transactional Throughput

- Direct Attached storage costs 12% less with 4 CPUs
- Increasing SCSI system to 6 CPUs, and Direct Attached option still costs less



# Trusted reliability – comprehensive protection to ensure highest availability





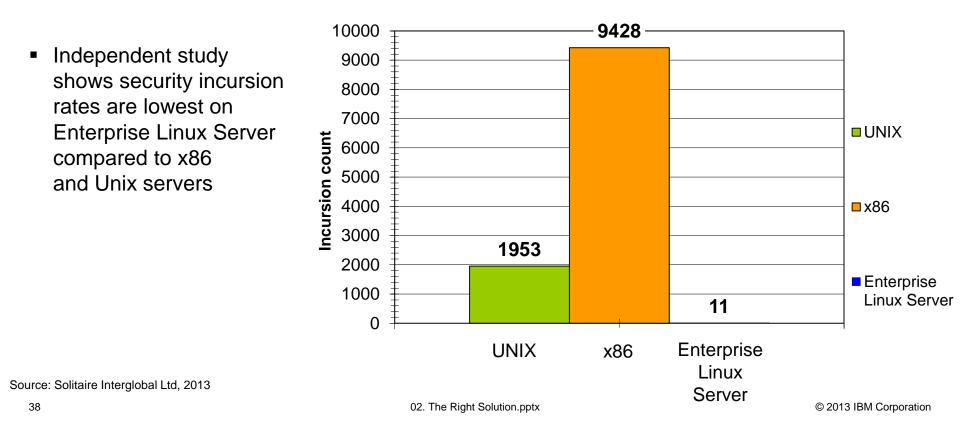
## IBM Enterprise Linux Server supports concurrent operations during maintenance

Capability	ELS	x86
ECC on Memory Control Circuitry	Transparent While Running	Can recognize/repair soft errors while running; limited ability with hard errors
Oscillator Failure	Transparent While Running	Must bring server down to replace
Core Sparing	Transparent While Running	Must bring server down to replace
Microcode Driver Updates	While Running	Some OS-level drivers can update while running, not firmware drivers; reboot often required
Book Additions, Replacement	While Running	Must bring server down
Memory Replacement	While Running	Must bring server down
Memory Bus Adaptor Replacement	While Running	Must bring server down
I/O Upgrades	While Running	Must bring server down to replace (limited ability to replace I/O in some servers )
Concurrent Driver Maintenance	While Running	Limited – some drivers replaceable while running
Redundant Service Element	2 per System	"Support processors" can act as poor man's SE, but no redundancy

Single book systems may not support concurrent memory upgrades



- Tight authentication and access control surround VM resources
- Virtualization architecture rated at one of the highest Common Criteria EAL ratings (5+)
  - By comparison, VMWare ESXi 5.0 rated at 4+





### Independent studies show how ELS security is superior to other platforms, and augmentation costs less

Security Level Description	IBM Enterprise Linux Server	x86	Competitive UNIX
Normal corporate	100.00%	18.16%	30.26%
Credit card processing involved	99.00%	11.04%	18.28%
Banking	94.00%	5.26%	10.22%
Healthcare	100.00%	3.24%	8.51%
Research	92.50%	2.86%	4.16%
Defense	85.54%	0.26%	1.86%

#### Security Natively Covered by Platform

- On System z, most security requirements are standard
- Major security deficiencies exist on distributed platforms

### Incremental Cost to Achieve Required Security

• Distributed platforms require considerable additional expense to achieve required security levels

Security Level Description	IBM Enterprise Linux Server	x86	Competitive UNIX
Normal corporate	0.00%	32.54%	12.37%
Credit card processing involved	2.32%	46.27%	29.53%
Banking	2.07%	51.31%	26.58%
Healthcare	0.00%	67.26%	35.89%
Research	4.28%	91.26%	64.28%
Defense	11.36%	125.41%	102.26%

#### Source: Solitaire Interglobal Ltd., 2013



## Summary – Advantages of Enterprise Linux Server over distributed server farms

- Exceptional virtualization complete workload isolation and perfect workload management
- World's fast CPU clock rates, with maximum overcommit of resources – nearly 100% utilization nearly all the time
- Designed for superior reliability, highest availability, and ultimate security
- Low total cost of ownership reduced costs for software licenses, networking, real estate, power and administration

