

IBM Software Group

Mach11 Customer Experiences

Andreas Weininger @de.ibm.com



Agenda

- Examples of Use Scenarios for Shared Disk Secondaries
 - SDS for HA
 - SDS for Scalability
 - SDS for Workload Isolation
- Case Study: A Mach 11 Cluster at a German Bank
 - Problem
 - Design of the Mach 11 Cluster
 - Performance
 - High Availability
 - Migration
 - Lessons Learned

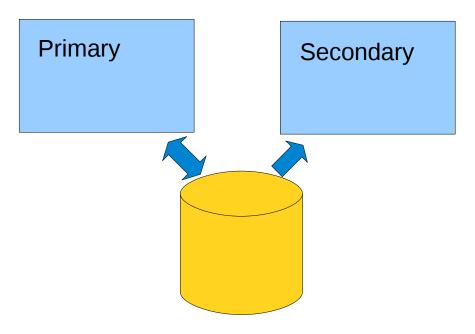


Examples of Scenarios for Shared Disk Secondaries





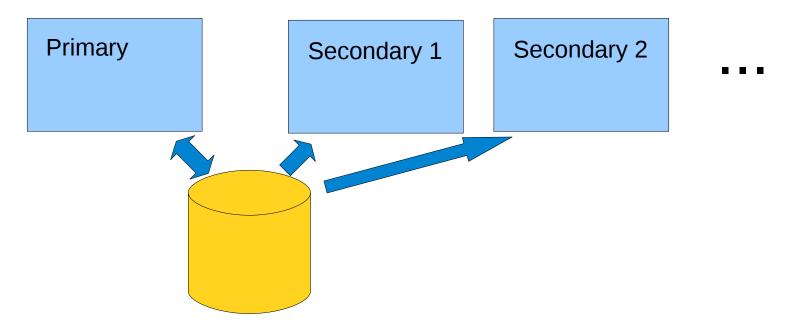
Shared Disk Secondaries for High Availability



- Advantages
 - Very easy to set up
 - Very fast failover



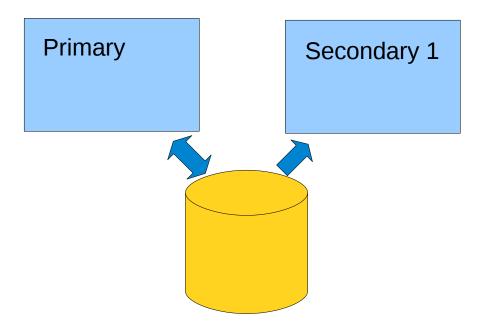
Shared Disk Secondaries for Scalability



- Advantages
 - Easy online extension of cluster
 - Number of Secondaries according to workload requirements



Shared Disk Secondaries for Workload Isolation



Advantages

- Workload with unknown characteristics can be separated on other system e.g. ad hoc queries
- Minimization of performance impact on primary
- But still same view of data as primary



Case Study: A Mach11 Cluster at a German Bank





Problem



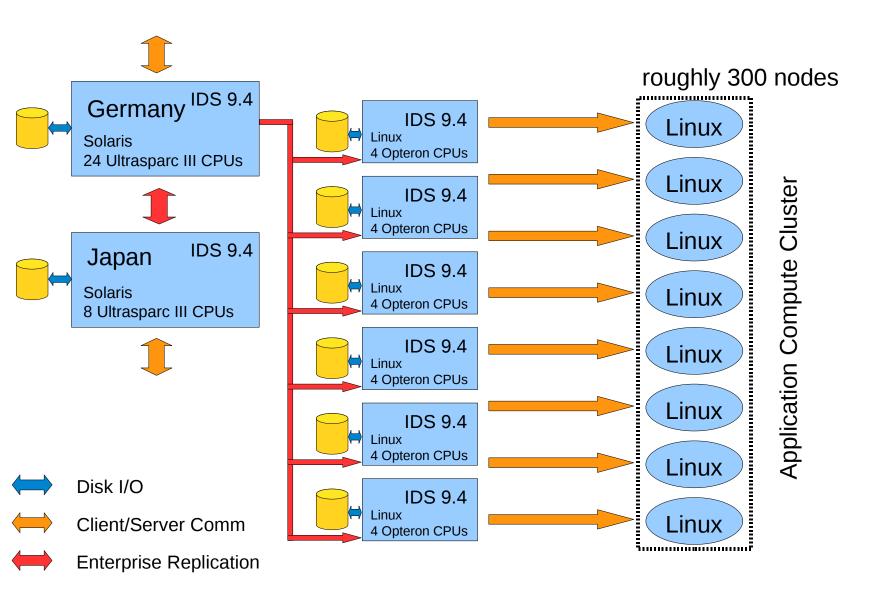


Application

- Analysis of securities
- Very computation intensive
- Each user gets 5 to 20 nodes on a Linux compute cluster
- Application is fully parallelized to use all the nodes
- Each node connects to database to get information on the securities (access is read-only)
- New information about securities continuously inserted
- Application is very business critical; therefore high availability requirements



Old Architecture





Evaluation of Existing Architecture

Pros:

- good availability
- fast disaster recovery
- good scalability
- sufficient performance

Cons:

- enterprise replication requires significant administration efforts
- costs



Design Mach 11 Cluster

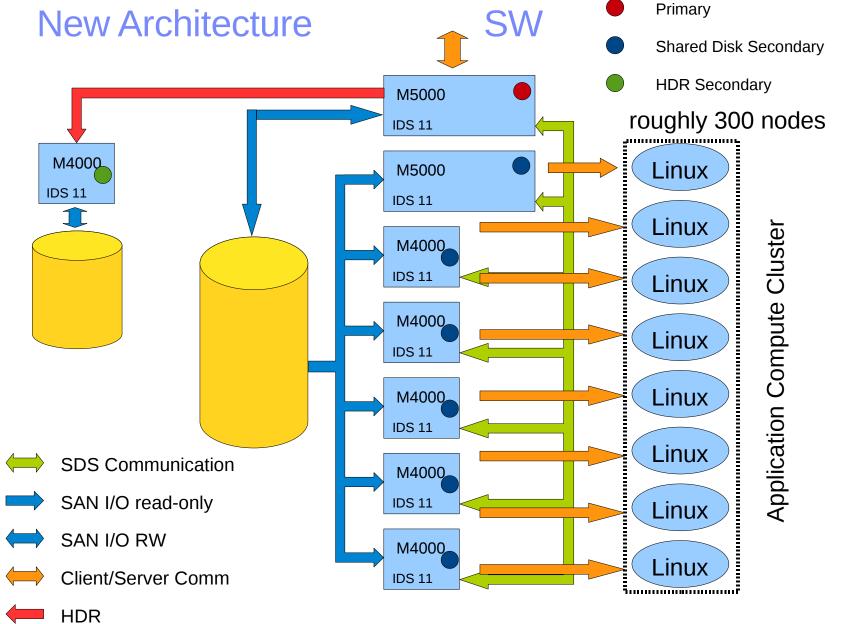




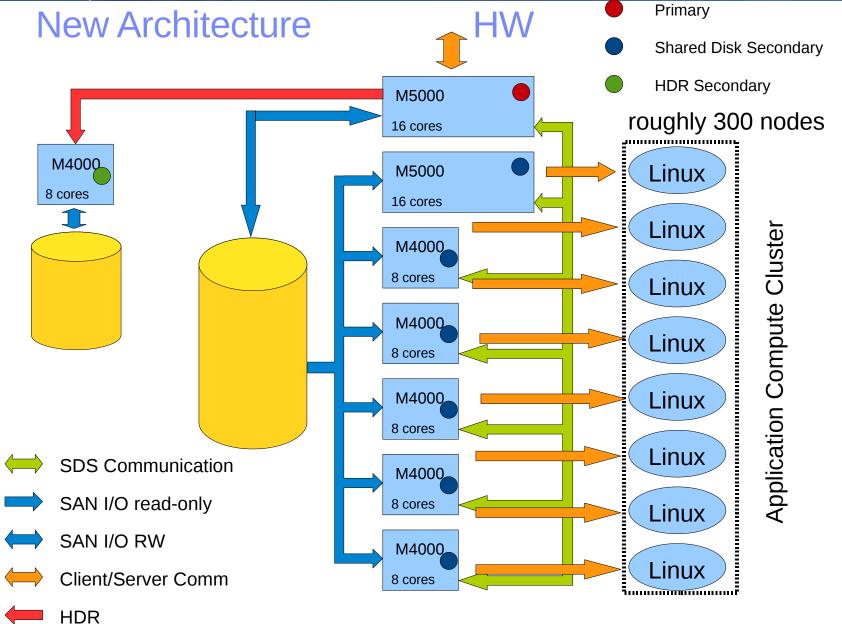
Requirements and Goals

- Scalability
- High availability
- Fast disaster recovery
- Minimize changes to application
- Smooth transition from old system
- No Linux for Database Servers
- Improvement of TCO
 - Reduce Maintenance Costs
 - Minimize Software License Costs (especially for 3rd Party Software)

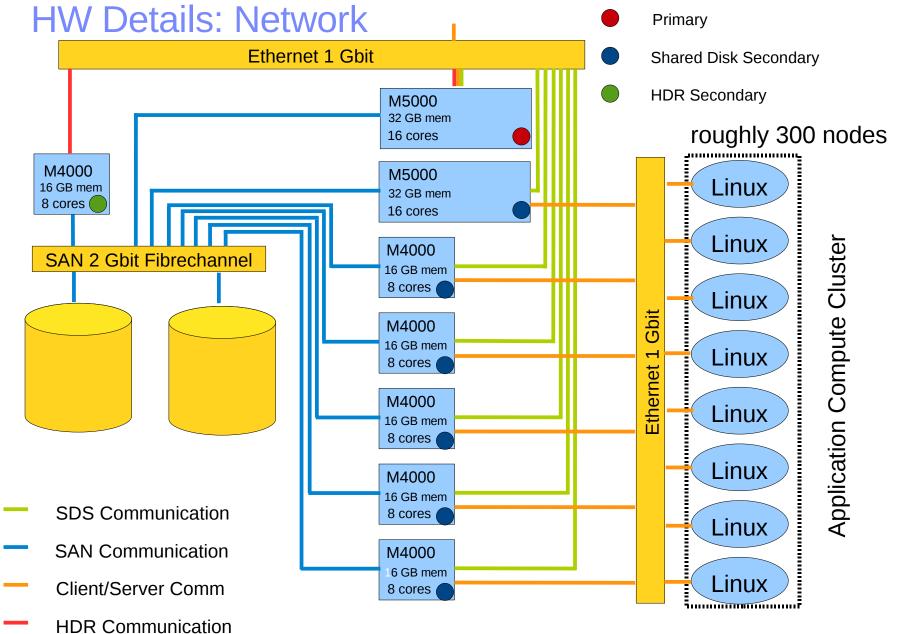














Redundancy at the Disk Level

- Primary and Shared Disk Secondaries share one set of logical dbspaces D1
- Local dbspaces of secondaries also located on SAN
- HDR Secondary has second copy of these dbspaces D2
- For all dbspaces in D1 and D2 Informix mirroring is used i.e. for each chunk c there is a mirror chunk cm
- The chunks c_i and cm_i are mapped to LUNs in two physically different disk arrays
- RAID-1 is used for each LUN

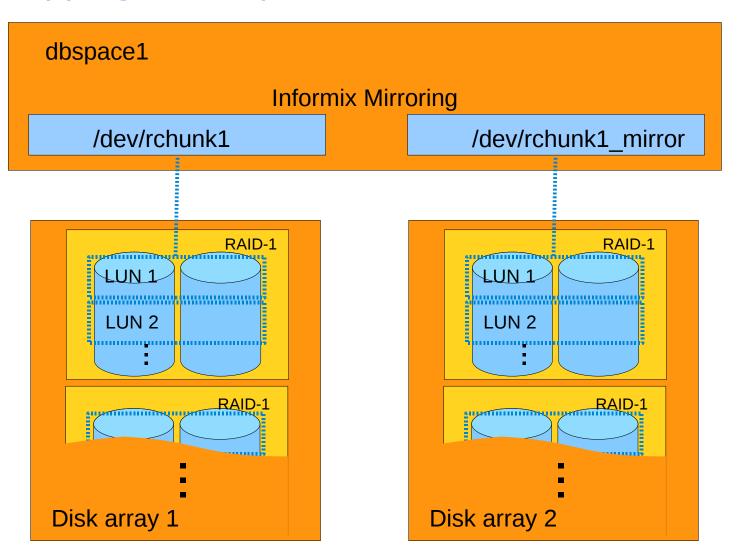


raw

devices

Mapping of DBSpaces to Disks

visible on all nodes



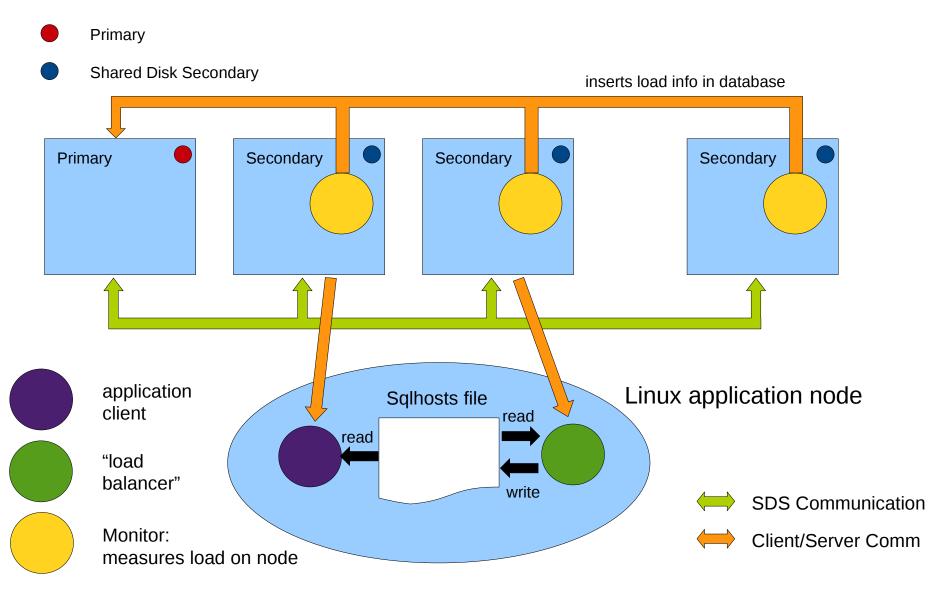


Why was the mapping of the dbspaces done this way?

- High degree of availability (see discussion on later slides)
- Good performance
- Raw devices instead of shared file system:
 - Cost of shared file system avoided
 - Performance
 - Stability (avoid additional SW layers)
 - Ease of use
- IDS Mirroring instead of LVM mirroring
 - Cost of logical volume manager avoided



Communication with the Compute Cluster





Performance





Avoiding Bottlenecks

- Shared Disk subsystem
- SAN
- Number of Cores
- Memory
- Ethernet



Shared Disk subsystem / SAN

- Shared Disk subsystem has to provide sufficient I/O bandwidth and number of I/Os for primary and all shared disk secondaries (do not size by disk capacity)
- Example:
 - Primary:
 - 400 MB/s bandwidth
 - 2000 IO/s
 - Each secondary (6 secondaries):
 - 200 MB/s bandwidth
 - 1500 IO/s
 - Requirements for shared disk subsystem:
 - > 1600 MB/s bandwidth (400+6*200)
 - > 11000 IO/s (2000+6*1500)



Scalability: Adding CPUs and Nodes

- Read-Write Load:
 - Options for Scaling: additional CPUs per node
 - Distributed Writes: If IUD operation is very compute intensive
- Read-Only Load:
 - Options for Scaling: additional CPUs per node
 - e.g. M5000 with 16 cores instead of 8 cores
 - Options for Scaling: additional nodes
 - Size may vary, but slowest secondary may determine maximum throughput of primary
 - Options for Scaling: Read-Only Clients also on HDR secondary



Memory and Ethernet

- Amount of memory:
 - Is working set of primary and secondaries similar?
 - Sizing of memory based on old system
- Ethernet:
 - GBit Ethernet especially for HDR
 - Not much bandwidth requirements for SDS



High Availability





Different Availability Scenarios

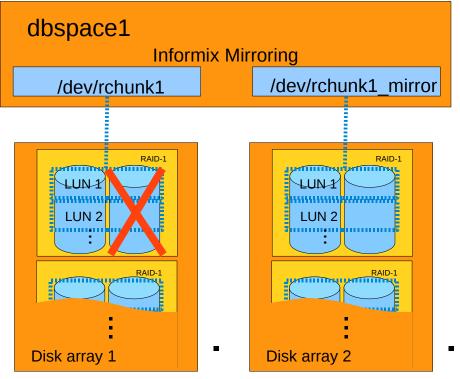
- Loss of physical disk
- Loss of disk array
- Loss of network (SAN or Ethernet both not discussed)
- Loss of primary
- Loss of HDR secondary
- Loss of SD secondary
- Loss of whole data center
- Corruption of shared disk
- Scheduled maintenance



Loss of a physical disk

- Captured locally in disk array
- Replacement and resilvering

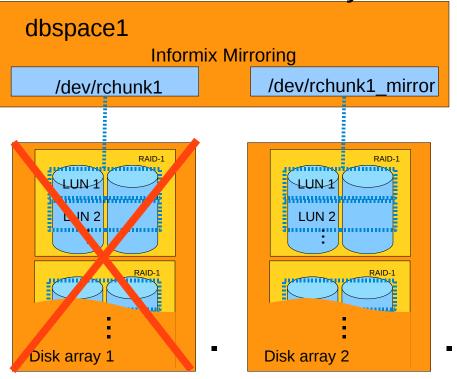
Transparent to all node and IDS





Loss of a disk array

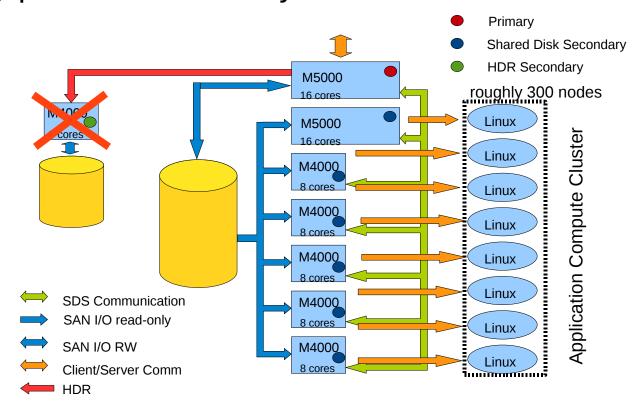
- Captured by Informix mirroring
- Chunk and mirror chunk on different disk arrays
- All mirrors are lost in case of disk array failure





Loss of HDR Secondary

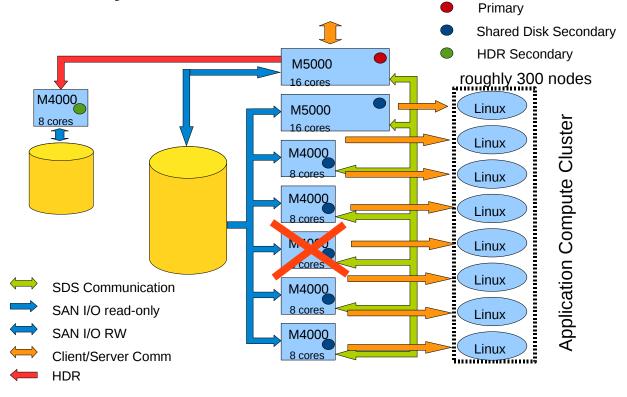
- No direct impact on clients since they aren't connected to the HDR secondary
- Only potential availability reduced





Loss of Shared Disk Secondary

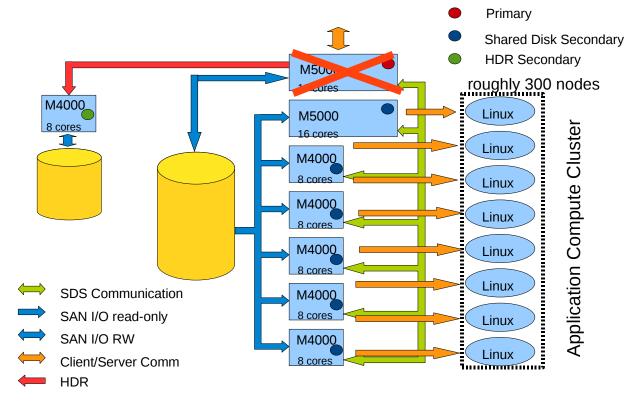
- No immediate impact on remaining servers
- Clients of failed node have to reconnect to other SDS node
- Node no longer used by load balance
- Performance impact





Loss of Primary

- Switch-Over to other M5000 which becomes new primary
- RW I/O access to SAN on new primary
- HDR secondary connects to new primary

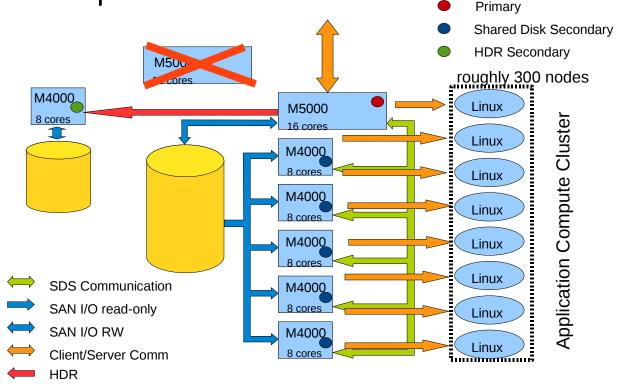




Loss of Primary: After Switch-Over

- RW Clients reconnect to new primary
- Read-Only Clients not affected

Small performance impact

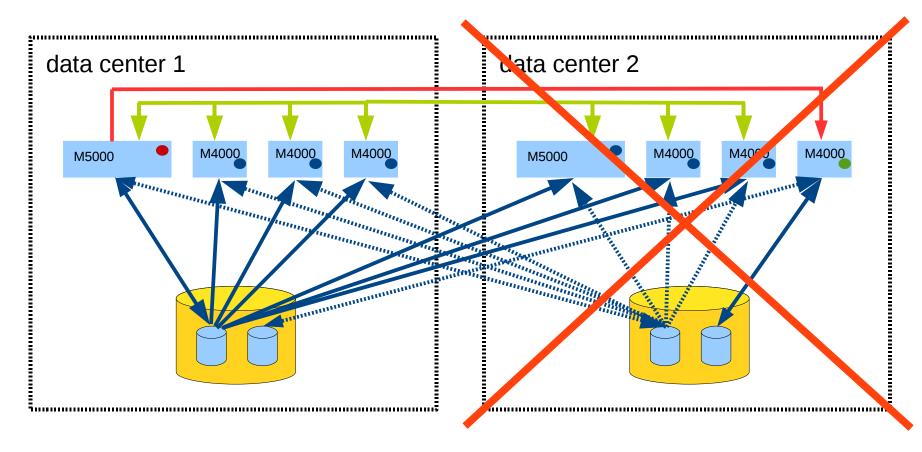




Loss of Data Center 2

- No interuption
- No HDR any longer

- Primary
- Shared Disk Secondary
- HDR Secondary
- No Informix Mirror
- Only 3 SDS nodes



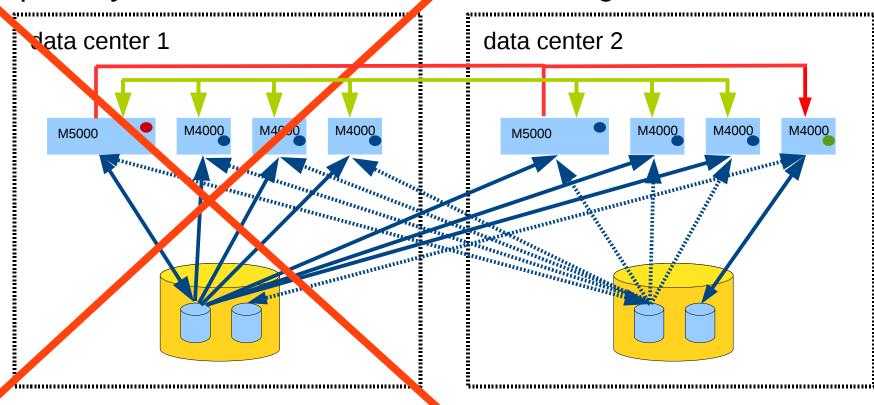


Loss of Data Center 1

- Primary
- **Shared Disk Secondary**
- **HDR Secondary**

- Failover of primary
- HDR reconnect to new primary

- Informix mirrors lost
- Only 2 SDS nodes remaining





Corruption of Shared Disk

- Assumptions:
 - Problem with dbspace including mirror on SDS Cluster
 - Primary and all shared disk secondaries fail
- Solution:
 - HDR Secondary is only surviving node
 - Becomes Standalone Server
 - Disks still protected by Informix mirroring



Scheduled Maintenance

- Any node may be taken out of the cluster for HW or OS maintenance without interrupting operations
- HDR Secondary:
 - Take out of cluster
 - Maintenance
 - Reconnect and catch up

- Shared Disk Secondary:
 - Take out of cluster
 - Maintenance
 - Reconnect
- Primary:
 - Switch primary to other M5000
 - Maintenance
 - Reconnect as Shared Disk Secondary
 - Optional: Switch primaries again



Migration





Requirements for Migration to New System

- "Smooth" migration:
 - No system outage
 - No performance degradation during migration
 - Fast switch to old system in case of problems
 - Parallel operating of old and new system
- Just 3 months from planning to going live
- No or only minimal application changes
- Project started before general availability of IDS 11.50

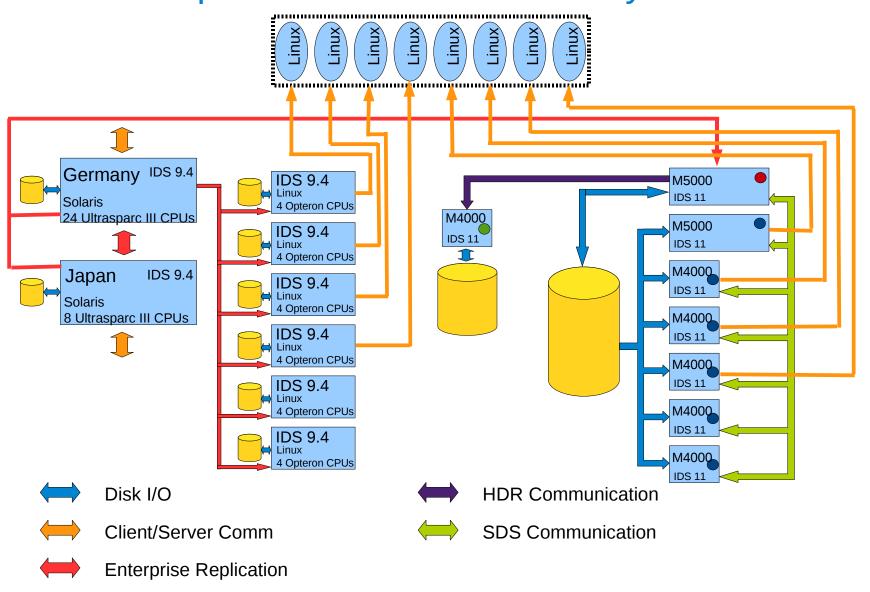


Implementation and Test

- Single node tests of IDS 11 on M4000:
 - Functionality
 - Performance
- Shared Disk Test: Primary with one Shared Disk Secondary
 - Performance
 - Availability
 - Flow control
- Combined Shared Disk and HDR Test
- Integration Test of all nodes

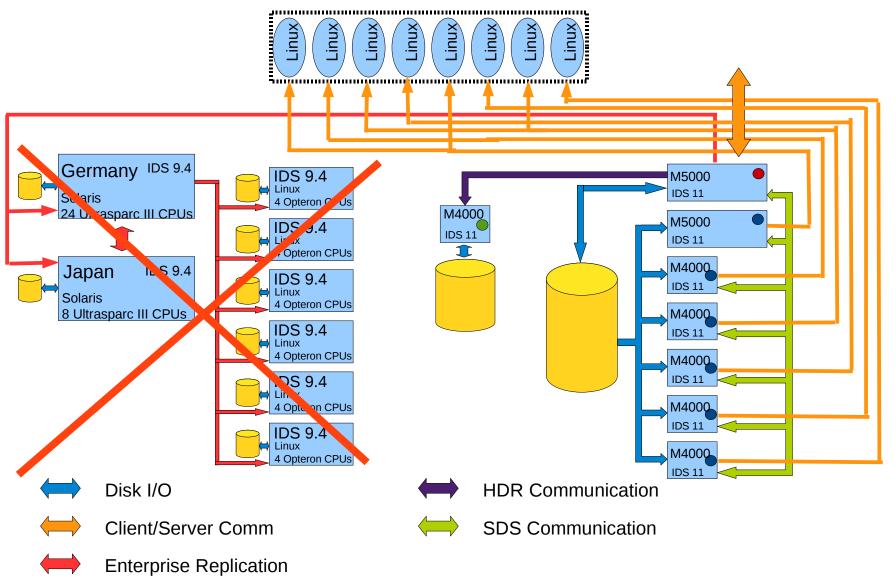


Parallel Operation of Old and New System





Migration Final Step





Lessons Learned





Experiences

- Significant cost reduction
- Mach 11 cluster without any 3rd party software possible
- Less than 3 month from 1st planning steps to start of production
- No major problems uncovered during intensive testing
- Easily extensible with additional SDS nodes (scalability)
- High degree of availability
- Fast disaster recovery



Thanks!