
Senior Designer & Architect



Assets & Locations – EAM & SCCD Migration Series



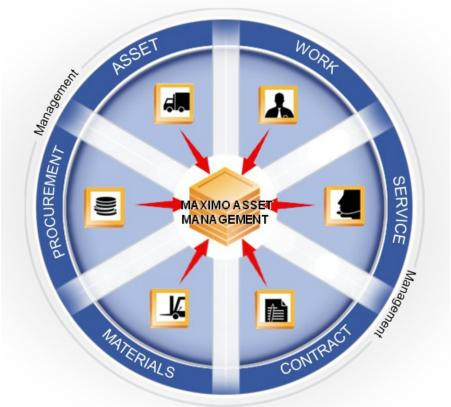


Objective

To provide an overview of the Assets and Locations

applications in Maximo 7.5 and highlight the features added

since Maximo 6





Maximo Applications

- Assets
 - Asset Templates
 - Service Address*
 - Map*
 - Relationships
 - New Work Tab
 - Issue Items from Storeroom
 - Swap Assets
 - Relationship Viewer
- Locations
 - Service Address*
 - Map*

* Available today in Scheduler 7.5.1 and will be available in core in future Maximo release



Enables creation of identical assets using a template

Asset Templates		Bulletins: (0) 🗢 Go To Reports Start Qenter Profile Sign Out Help TEM.
Find: Select Action List Asset Template Spare Parts PMs Meters Specifications Data Sheets	1 🖬 🥢 🗇 🔅 😵 🚱	
Asset Template: OHC Overfread Crane Status: DRAFT Details	t	Attachments Organization: EAGLENA
Asset Description: Overhead Crane	Asset Details	Purchase Price: Replacement Cost: Budgeted: Prionty:
Calibration Details		
Calibration?	Internal Calibration?: Pres No Is M&TE?: Yes No Is Contaminated?: Yes No	Operating Range From:



Identify spare parts in the template

Asse	et Templates	s - Windows Inte	ernet Explorer	and a state of the	adjust.
	🗢 🛇 http	o://qarhvm02.sv	wg.usma. ibm.com :7001/maximo/ui/?event=loada	app&value=plusctmplt&uisessionid=166&csrftoken=	3820anku 87070 I Sunbp6 oj hnr 8
🔶 Fav	vorites	Asset Templat	es		
Asset T	Templates				<u>B</u> ulletins: (0)
	2	Find:	Select Action		
List	Asset Templ	ate Spare Parts	PMs Meters Specifications Data Sheets		
	Template: OHC		rhead Crane	Organization: EAGLENA	
Spare		Iter > QUI ANI			
	<u>ltem</u>		Description	Quantity Remarks	
	61-2499	>>>	Filter, Primary Air	1.00	1
	61-2500	>>	Filter, Secondary Air	1.00	t
		_			



Identify Master PMs – Create PMs at the time of creating assets

Ø Asset Templates - Windows Internet Explorer	Starty Law Acceleration	(Street) (restreet)
Color thtp://qarhvm02.swg.usma.ibm.com:7001/maximo/	/ui/?event=loadapp&value=plusctmplt&uisessionid=	:177&csrftoken=b83g3uukurikbqhll8utd5qeo0 🔹 🛛 🛛 😽 🗙 🚺 Ga
🔶 Favorites 🚫 Asset Templates		🏠 🔻 🗟 👻 🖃 🖷
Asset Templates		<u>B</u> ulletins: (0) ▼ <u>G</u>o To <u>R</u> eports St
Find: Select Action	💽 🎦 🔒 🥢 💠 💱 😼 👦	
List Asset Template Spare Parts PMs Meters Specifications	Data Sheets	
Asset Template: OHC Overhead Crane	Organization: EAGLE	ENA Status: DRAFT
PMs ▶ Filter > Q A 合 ↓ (□ 1 - 1 of 1 ↓)		
Master PM	Description	Frequency Frequency Units
1017 >>>		0 DAYS



Identify Master PMs – Create PMs at the time of creating assets

Asset Templates	- Windows Internet Explorer		Case of	- BA	Alexand Print Ball	and Power Port		
- S http:	://qarhvm02.swg.usma. ibm.com	:7001/maximo/ui/?e	/ent=loadapp&v	alue=plusctm	plt&uisessionid=177&	csrftoken=b83g3uukurikbqh	nll8utd5qeo0	🔻 🗟 🍫 🗙 🚮 Ga
🔶 Favorites 🔕	Asset Templates							🔄 👻 🔝 👻 📑
Asset Templates							<u>B</u> ulletins	:: (0) 🛛 🔝 <u>G</u> o To <u>R</u> eports St
	Find: Sele	t Action	- 🔁 🔒	🧷 🔷 🄿	💱 😼 😡			
List Asset Templat	te Spare Parts PMs Meters	Specifications Dat	a Sheets					
Asset Template: OHC	Overhead Crane				Organization: EAGLENA	Í.		Status: DRAFT
PMs 🚺 🕨 Filter 🚿 🗌	31 Z 合 ↔ () 1 - 1 of 1 ⊂)							
Mas	ster PM			Description			Frequency Fre	quency Units
101	17 >>>						0 DA	YS

Meters, Specifications & Data Sheets





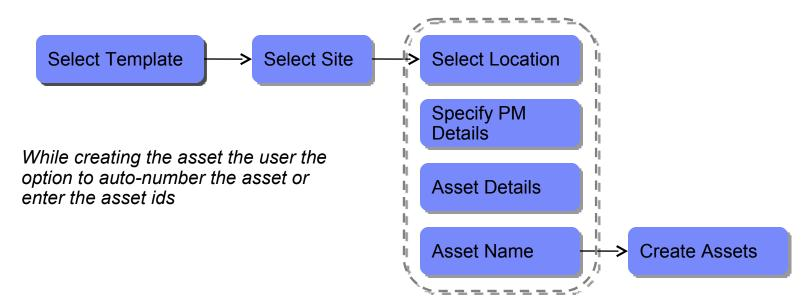
Asset Templates - Actions

Status Enabled



Draft, Active & Inactive

Generate New Assets





Generate New Assets

Bedford MA Site of	EAGLE Inc. North Am	nerica 🔃			
able Data section to se asset numbers, use the	t default values for new Generate Asset Num	<i>i</i> rows inserted in the Assets tabers section below.	able window.		
a					-
>>> Seria	ıl #:			PM Start Date: 9/12/12	
Installation Da	ate: 9/12/12			PM Storeroom:	>>
S					-
Starting	g Asset #:	Prefix:		Suffix:	
				Generate Assets Clear	
121승용1	(= 0 - 0 of 0 (_)			Download	
cation	Status	Serial #	Installation Date		
		No rows to display			
6	asset numbers, use the a Seria Seria Installation Da rs Starting	asset numbers, use the Generate Asset Numbers Serial #: Installation Date: 9/12/12 rs Starting Asset #: Continue of the set of	asset numbers, use the Generate Asset Numbers section below.	Serial #: Installation Date: 9/12/12	asset numbers, use the Generate Asset Numbers section below.



Asset Templates - Actions

Apply templates to existing Assets

0	Site: BEDF	ORD	Bedford I	MA Site o	f EAGLE Inc. North Am	nerica 🔃				
					et default values for new plate is applied.	v rows inserted in the Assets table v	window.			
De	efault Asset	Table Da	ta							
10	cation: BO	ILER	>>	Seri	al #:		PM St	tart Date: 9/12/12		1
-0	Cution. Do			Och	un.			ture Dute. Drizriz		
	Chatway OD	EDATING		telletion D	ata:	1000	DM C	••••••		
	Status: OP	ERATING	🔍 Inst	tallation D)ate:		PM St	toreroom:		>>
					Date:		PM St	toreroom:		*
As						Serial #	PM St		wnload	*
As	ssets Ď F				(= 1 - 4 of 4 =)		PM St	C♣ <u>Do</u>	wnload	
As	Asset	Filter >(Location) •	↓ 1 - 4 of 4 ↓ Status	Serial #		C♣ <u>Do</u>	wnload ate	
4s	Asset	Filter > (Location BOILER	♪ ♣ >	() 1 - 4 of 4 () Status	Serial #	PM St	C♣ <u>Do</u>	wnload ate)



Asset Templates - Actions

View Asset Template Usage

View Asset Template Usage

🕴 🕨 Fi	lter > 🔍	216₽	1 - 10 of 10	<> ⊶ □	ownload 🛛 🗖
Asset 🇢	Site	Changed Date	Changed By	Created?	Modified? *
11300	BEDFORD	9/12/12	WILSON		V
13150	BEDFORD	9/12/12	WILSON		V
13160	BEDFORD	9/12/12	WILSON		
13170	BEDFORD	9/12/12	WILSON		
2112A	BEDFORD	9/12/12	WILSON		
2113AS	BEDFORD	9/12/12	WILSON		
2114	BEDFORD	9/12/12	WILSON	V	
2115	BEDFORD	9/12/12	WILSON		
2116	BEDFORD	9/12/12	WILSON		
2117	BEDFORD	9/12/12	WILSON	V	



Service Address and Maps

New Service Address application

Service Address and Map tabs on:

- Locations
- Assets
- Work Order (Activity, Change, Release)
- Service Requests (Incident, Problem)

Map tab added to:

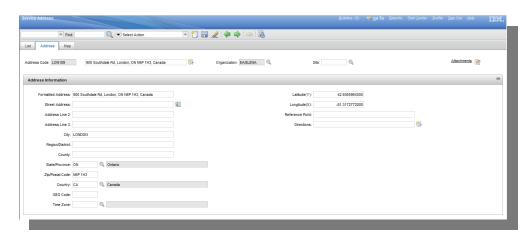
- Labor
- Crews

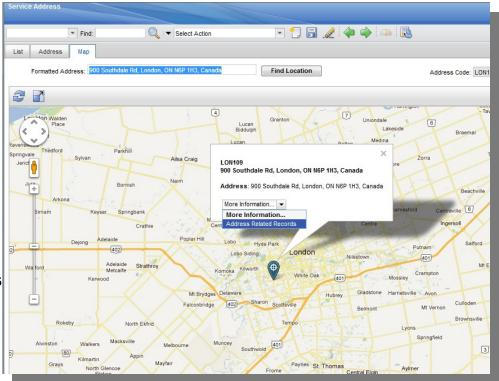
Start and End Location can be defined

New Map Manager application

- Define map provider
- Define map tips
- Define menu items (More Information)

Locations – action Manage Systems identifies Address System which derives a service address by using a location hierarchy.







Relationships

Enables associating assets that are not necessarily parent-child

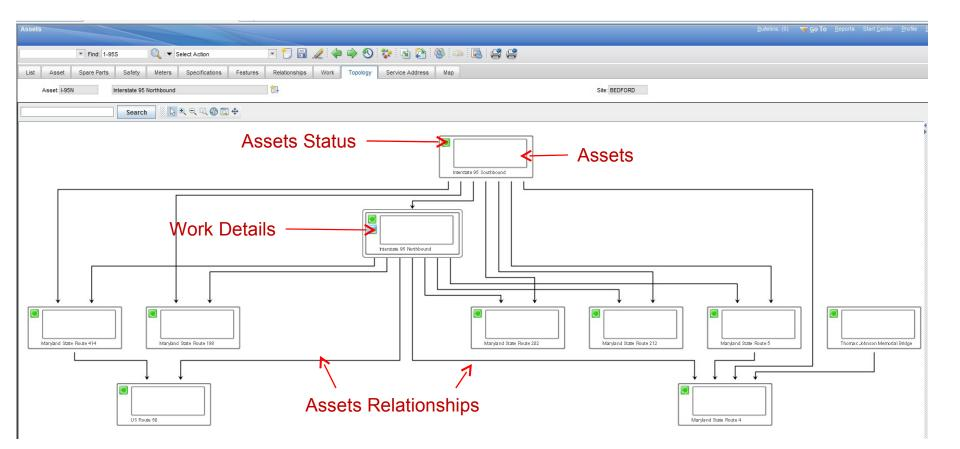
		🧶 🚭 🎧 櫐 🧔 1 - 16 of 16 💭
can relate assets that are in a process line	Relationship	Description
relationships are user defined		This is the container relationship for
Polationship application to define the	INCLUDES	assets
Relationship application to define the relationships	CONNECTS	Source is connected to the Target
	INSTALON	Installed On
View relationship history	RUNSON	Runs On
	CONTAINS	Contains
	RELATES	Relates
	AFFECTS	Affects
	1	

Picture Source: Jinan Dayi Extrusion Machinery Co., Ltd.



Topology Viewer

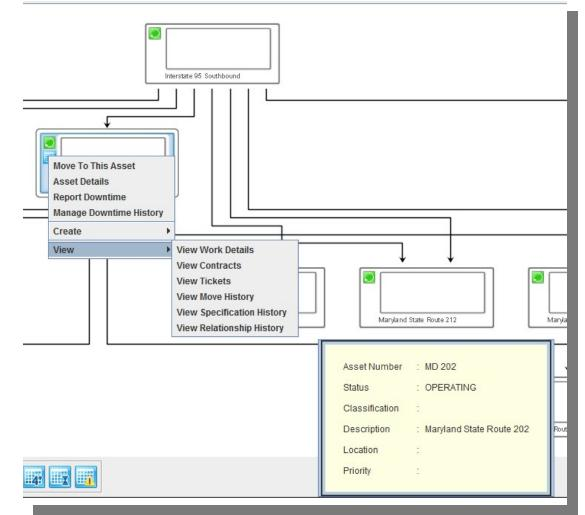
Enables the user to view asset relationships graphically

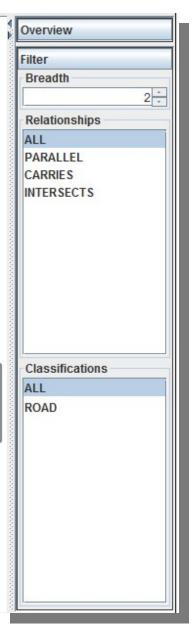




Topology Viewer

Enables the user to perform asset related actions







Work tab

Enables the user to view open work orders and tickets

List A	sset Spare Parts	Safety Meters	Specifications	Features	Relationships	Work	Topology	Service Address	Мар
Asset: I-95N	N Intersta	te 95 Northbound		1	Ĵ	Site: BE	DFORD		
View W	ork Orders and Tickets t	hat are open for this asset	Additional details	are available in '	Work Details.				
Work Ord	ers Tickets								
Work Or	ders 🚺 🕨 Filter 🔹 📿	4246 🗣 🤇	1 - 7 of 7 🖒						
Work Order		Description			S	tatus	Status Date	Та	irget Start
1146	>>	Patching near MP	20		W	APPR	2/9/08 11:40 AI	М	
1167	>>	Supervisor Monthly	Driving Inspection		W	SCH	2/17/11 9:46 AI	VI 2/.	28/11 12:00 AM
1168	>>	Mowing			W	APPR	2/17/11 10:02 A	M	
1169	>>	Mowing			W	APPR	2/17/11 10:03 A	M	
1170	>>	Annual Condition As	Annual Condition Assessment			APPR	PPR 2/17/11 10:04 AM		
1172	>>	Patching near MP 30)		W	APPR	2/17/11 10:05 A	AM	
1173	>>	Patching near MP 80)		N	IAPPR	2/17/11 10:05 A	AM	



Work tab – View Work Details

			Asset: 1-95 de Children?	5N	Interstate 95 Northbound	1			R	₹efres
					Collections					
W	Vork 💎 Filter	> (Q Z G	₽ (‡1	- 10 of 11 🔷			(Download	<u>d</u>
	Record		Class	Status	Reported Date	Target Start Date	Description	Priority History?	ls Tas	sk?
		>>						N	🔍 N	(
	1168	>>	WORKORDER	WAPPR	2/17/11 9:59 AM		Mowing			
	1169	*	WORKORDER	WAPPR	2/17/11 10:03 AM		Mowing			
	1170	>>	WORKORDER	WAPPR	2/17/11 10:04 AM		Annual Condition Assessment			
	1172	*	WORKORDER	WAPPR	2/17/11 10:05 AM		Patching near MP 30			
	1173	*	WORKORDER	WAPPR	2/17/11 10:05 AM		Patching near MP 80			
	1145	*	SR	INPROG	2/9/08 11:27 AM		Huge pothole in the right lane just after the intersection			
	1146	>>	WORKORDER	WAPPR	2/9/08 11:40 AM		Patching near MP 20			
	1146	>>	SR	NEW	3/16/08 11:26 PM		Pothole in the left lane			
	1167	>>	WORKORDER	WSCH	2/17/11 9:46 AM	2/28/11 12:00 AM	Supervisor Monthly Driving Inspection			
	1149	>>	en.	NEW	2/17/11 10:10 AM		Dead deer on the side of the road			



Issue Items from Storeroom

	er to issu	e item(s) to t	he cur	rent ass		an storer
Associated Items	Filter > 🔍 🖉	외 승 문 @1-1 of 1 다	>			C Download
ltem	Description			Storeroom	<u>Bin</u> <u>Lot</u>	Cond
	»		🗔	>>		Q
Details						
+ Item:	»				+ Site:	BEDFORD
Storeroom:	>>				Rotating Asset:	»
Quantity:	1.00				Lot:	Q
Bin:	0				GL Credit Account:	
GL Debit Account:	0				Transaction Type:	ISSUE
Condition Code:	Q				Issued To:	>>
* Actual Date:	9/13/12 12:09 AM	1				
Work Order:	>>					
						New R
Default Table Dat	a					

© 2012 IBM Corporation

Swap Assets

Enables the user to replace a defective component in a sub-assembly by moving the defective component to a repair location and installing the new component in a single transaction

Swap Assets						
swapped out as	asset swap, make sure the asset to be swapped out sset in the To Location field.	is listed in the Asset field. Us	e the Replacing As	set field to specify the	asset to be swapped in	. Specify a new location for the
Assets D Filt	er > 🔍 🖉 🎧 🖓 🏳 1 - 1 of 1 🖒					Cl Download
Asset	Description		Parent	Location	To Location	Replacing Asset
12210	Brake System- Overhead Crane #1	1	12200	SHIPPING	×	> 11210A >>>
\uparrow						Select More Assets
						OK Cancel
Defectiv	e	Move the Defective	to this			New
		location (r	epair)			

Even though the swap is done in a single transaction in the UI, two asset move transactions are Written in the database (one for the defective and the other for the new component)



Locations – Service Address and Maps

New Service Address application

Service Address and Map tabs on:

- Locations
- Assets
- Work Order (Activity, Change, Release)
- Service Requests (Incident, Problem)

Map tab added to:

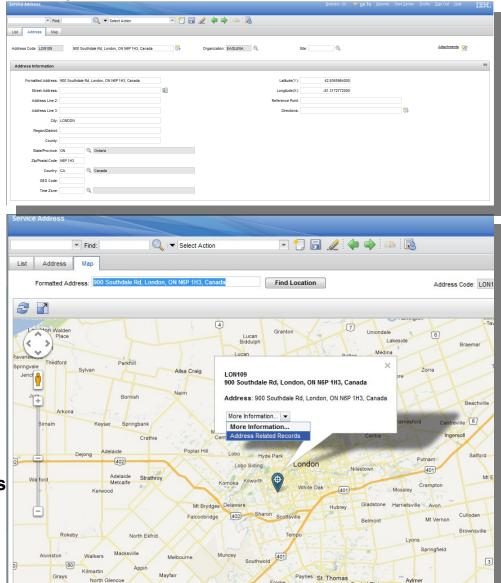
- Labor
- Crews

Start and End Location can be defined

New Map Manager application

- Define map provider
- Define map tips
- Define menu items (More Information)

Locations – action Manage Systems identifies Address System which derives a service address by using a location hierarchy.



© 2012 IBM Corporation

