

Tivoli AVP - Process Refresher Training

25-September-2012 Michael Hoeft Janis Thomas



@business on demand.

© 2012 IBM Corporation



Tivoli AVP Process Refresher Training (TAVPRT)

- PRT (JT)
- Executive Summary (MH)
- AVS Responsibility (MH)
- ROI (MH)
- Evangelist Role (JT)
- Sales Lead (JT)
- Audit (MH)
- AMPS Updates (MH)
- AVP Chat (JT)
- JCC (JT)
- Weekly Brown Bag (JT)





Tivoli AVP Process Review

- Objective Leverage valuable information sharing across Tivoli AVP team
 - Review need for new processes or improve existing processes
 - Ensure action items are tracked and completed
 - Coordinate with AVP management to ensure adequate representation, attendance and participation
- Collaboration How PRT information is shared with AVP team
 - Information will be shared with WW AVP team in Process Refresher Enablement
 - Every Six (6) Months





Executive Brief

• A Key Element in your Quarterly Report

Background

- 1. Priorities/goals that are strategic to the business' success this year
- 2. Any current situation/Issues
- 3. Contribution from AVP towards meeting the above priorities/issues this quarter
- 4. Recommended Actions targeted for next quarter
- 5. Expectations/benefits
- 6. Overall Account Status/Temperature Summary





Executive Brief

Purpose:

To proactively communicate an existing or high potential of a critical customer situation to executive management in a clear, concise manner

Key Elements:

- Customer temperature and stability (red, yellow, green)
- Brief clear description of the status, or description of progress since last summary
- Action plan including the priority, action, owner, timeline (projected hour/date to complete)
- Key IBM and Customer Contacts

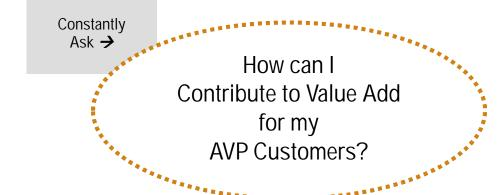
Implementation:

- Brand implementation consistent in key elements, though vary in format
- Cross brand template exists in QMX
 - https://d01db034.pok.ibm.com/q_dir/qmx/swg/qh0dl.nsf/procnum/ CSP-0008





AVS Considerations



Engage Additional Resources as needed ... AVLs, Managers, Lab Advocates, SMEs

Contribute to AVP Best Practices Initiatives

- ... Review AVP Refreshers
- ... Participate in Monthly AVL/AVS Meetings
- ... Volunteer for BP Initiatives (via Manager)
- ... Share what WORKS with rest of Team
- ... Help provide Consistency and Efficiency to Team

Proactive and Customized Support

- Customer Focused Product Management Assistance
- Installation, Upgrade, and Migration Assistance
- Staying informed about product updates and new technologies
- Knowledge Transfer
- See next slide of Value Add Ideas

Knowledge Sharing Sessions

- ... Invite your Customers to Attend/Participate
- ... Forward Playback Links
- ... Solicit Ideas/Recommendations for future sessions
- Work with Segment Champions
- ... Actively Participate in Inner Circle meetings
- ... Suggest topics for Discussion
- Keep Customer Updated on Offerings
- ... Vouchers, Training, Tools



AVS Responsibilities - Value Add

- Customer Question: Which of these are items that you might want to do throughout the year.
 - Proactive/Customized support
 - Customer focused product management assistance
 - Installation, Upgrade, Migration Assistance
 - Assistance with Customer environment
 - Knowledge Transfer
 - ✓ What items are of most value to them.
 - ✓ Items we would include in the Delivery Plan.
- Geared towards traditional AVP Full Contract
 - ✓ Not specific to special offerings which have their own specific features:
 - AVP Express, AVP Go Live, AVP Cloud Computing



AVS Responsibilities – Menu of Services

- > Building a "Menu of Services" can provide the following benefits:
 - Simplify purchase of AVP services by giving clients concrete examples of what we deliver
 - ✓ Encourage larger contracts:
 - By identifying how much effort each item requires, then letting a client pick, they should ask for more than if they just guess.
 - Encourage existing clients to better utilize their contracts
 - ✓ Increase consistency across AVP
 - ✓ Help us build an asset base





AVS - Value Add Ideas for Consideration

Sr No	AVP Value Add	AVP Deliverables	Examples
	Proactive and customized support	Custom Troubleshooting and Scripting Remote Administration and Cleanup Assistance with Disaster Recovery Planning Facilitate Architecture review and assistance Capacity / Performance analysis and tuning Recommendations on backup and recovery procedures Recommendations on security precautions	 Onsite days used to review product plans, and make a recommendation for product usage and potential growth. Follow-up 18 months later with an updated plan - Both times a formal document outlining the findings TSM Environment cleanup, Disaster Recovery, and Capacity Planning Architects working to review questions related to TSPM * Accelerated Value Leader's weekly cross-brand team meeting
	Customer Focused Product Management Assistance	 Maintain and track customer enhancement requests Facilitate Product management sessions Facilitate regular meetings to review and define enhancements requests based on customers business priorities Work with IBM product management teams to ensure continuous progress is being made on enhancement requests 	 Liaison with various teams within organization to capture requirements for technpack upgrades and manage the delivery of those requirements thru upgrade roadmap aligned with thier business needs Initiate and maintain the relationship with customer network equipment vendors for procurement of Documentation and Sample data in support of IBM TNPM Engineering forces for Probes/Tech-pack upgrades Manage Scope/Requirement Document Reviews and Approval process for each TNPM techpack upgrade Facilitate Cross-Brand Involvement Assist with Was 6.1 35 Upgrade- Collaborate with WAS AVL Assist with DB2 9.7 fp3 Upgrade- Collaborate with DB2 AVL
3	Installation, Upgrade, and Migration Assistance	 Assist customer with installation and configuration Custom APAR delivery thru iFix / LA Fix, Special APAR Reports Check of environment and OS levels for installs Upgrade Assistance Patch Strategy Recommendations Facilitate weekly and ad-hoc meetings among IBM development, Customer, and their 3rd parties for resolving issues arising on daily basis around release/fixpack roadmap planning and implementation 	Weekly Non-GA APAR / Internal Defects list AVS TDS LDAP migration and consolidation Custom installation scripts created for TAM Migration/Installation Custom APAR delivery thru iFix / LA Fix and Special APAR Reports Production environment Support 7.1.1.4 on DB2 9.7. Maximo 7.1.1.8 Upgrade (CCMDB, TSRM, TAMIT 7.2) Dev3 Environment. User load scale support - current user load 2800+
4	Assistance with Customer Environment	 Set up and maintain a test environment similar to customer Test Environment Recommendations Review of Customizations 	Daily Touch Point Meeting with various teams within Customer Sites POC assistance - e.g. WAS MQ Design VS SiBus JMS Assistance in creating Maximo Vanilla VM Provide assistance in creating or upgrading development environments at client site Collaborative with IBM Development, DE, and L3 teams in India to help resolve critical upgrade issue with TSRM 7.2.1.1FP (this saved customer opening critist and was able to continue the rollout and maintain Go-Live Date)
5	Knowledge transfer	 Access to user groups and advisory councils (peer collaboration with other AVP customers using same products) AVS deliver hands-on customized product training Ad-hoc assistance to end users on how best to solve their needs using the existing tool capabilities Process consulting and technical workshops Facilitate access to IBM's SMEs and Architects for assistance with customer's focused needs 	Maximo Advisory council - where all AVP customers get together to discuss, share and learn best practices from each other AVP Knowledge Sharing Sessions - only available to AVP customers. The topics that are presented could actually include topics on any type of AVP deliverable.





AVS Summary

Constantly Work To Provide Value Add for your Customer

- ✓ Understand Best Practices and AVS Responsibilities
- Develop an Ongoing Client Relationship through an Understanding of your Customer's Lifecycle and Business Environment
- Make Use of Existing Training, Meetings and Best Practice Initiatives
- ✓ Engage Other Resources as Needed
- ✓ Be a Go-To Person for AVP



Strategic Client ROI Analysis

•Goal to analyze ROI of AVP contracts for all strategic clients with over \$200k AVP spend..

•Measuring ROI in 4 key areas:

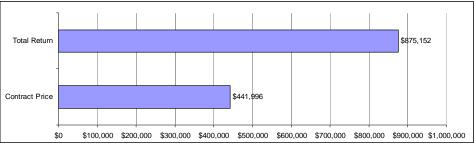
- Productivity Savings- time saved by customers in dealing with IBM products.
- Knowledge Sharing participation in education (AVKS) sessions, training hours and consulting.
- Staff Advisement -handling support-related tasks that customers would otherwise have had to deal with directly.
- Risk Avoidance mitigate productivity loss related to outages, performance bottlenecks, loss/corruption of data, and delays in delivering results.

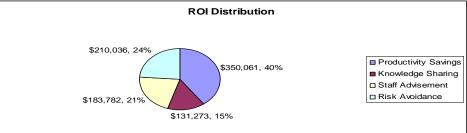
•Results intended to reinforce value to existing clients to ensure strong renewal rate, and provide sample ROI to prospective clients.

•Tivoli Top Twenty (20) AVP Strategic clients (all having positive ROI) with an overall average ROI of 98%

- AVP Contract Avg. \$440k
- Avg. Return On Investment (ROI) = \$875k

Tivoli Strategic Client Averages



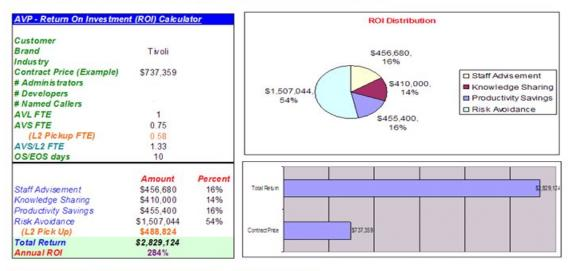




Example Usage of ROI

Projected ROI on Potential New Allocations - Tivoli AVP

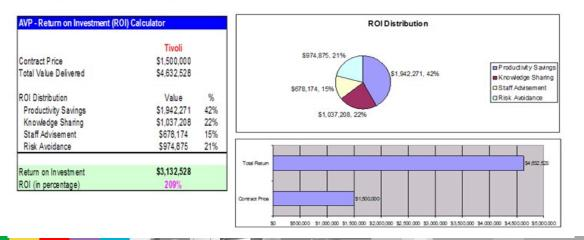
ROI Study Results Looking forward using Potential New Allocations table above:



1. ROI projections for a New Proposal using the presales ROI v2 tool based upon the new resource allocations.

ROI on Current Allocations - Tivoli AVP

ROI Study Results using Current Allocations



2. Tivoli AVP ROI pulled from the standard ROI v1 tool based upon standard AVL questionnaire from current allocations, and completed AVP activity.



Tivoli AVP ROI Process

ROI Results:

Ad Hoc Requests – generated on demand after request from management or sales. Six (6) Months after contract start, depending on contract length.

Case Studies

Ad Hoc Requests – generate on demand after request from management. Six (6) Months after contract start, depending on contract length.

Update each quarter

Single Repository for Results:

Wiki / AVP team room database

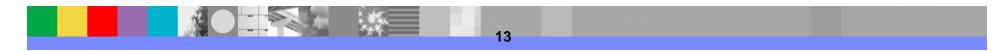
Tools:

xBrand AVP ROI v1 (based upon 20 question AVL questionnaire, post delivery) xBrand AVP ROI v2 (presales, projections)

ROI Team Review : The ROI Team members review our customers and make sure they are updated accordingly:

- Update ROI Results Spreadsheet
- Update Case Study

We may include in the AVP Audit Process in the future.





Evangelist Role

- True "Evangelizing" of AVP
 - Seeking opportunities to educate and create awareness of AVP
 - SW Sales, Support, Development
 - Meetings, Conferences, Communities
 - Establish network for people to understand who to engage
- Prospect Identification
 - Review/qualify opportunities submitted into AVP Sales Lead Tool
 - Identifying potential customers through self-analysis
 - Top PMR generators, CritSit contributors, Large S&S spend

If lead is identified as one that has significant justification for AVP, the Evangelist will work with AVP Sales Team to hand over lead

AG Sales Evangelist Paul Gardiner Glen Musick Mark Vanderboll

EMEA Sales Evangelist Pete Goudbourne Judith Hamilton

India & AP Sales Evangelist Kiran Garapati



What Constitutes a Good AVP Candidate?

- Is Customer often in Crit Sits or raising many S1's?
- Does Services get sent on-site just to "save the account"?
- Are License renewals or New License opportunities at risk?
- Does Customer have mission-critical applications?
- Is Customer's software sitting on the shelf?
- → Do they consider Tivoli SW too complex or do they lack skills?
- Is there a pending upgrade, migration or new deployment?
- Is Customer asking for a more Proactive Support Model?



AVP Sales Lead Tool

- Available to submit potential AVP Sales Leads
- Can be accessed via Request Central:

http://rcserv.tivlab.raleigh.ibm.com/rc/index.html

- Click on "new request" and then select "AVP"
- The information will be qualified, reviewed and evaluated
- Status will reflect current action



AVP Sales Lead Tool

Accessed via Request Central tool:

http://rcserv.tivlab.raleigh.ibm.com/rc/index.html

Click on "New Request" and then select "AVP"

🥹 Request Central - Mozilla Firefox		
<u>F</u> ile <u>E</u> dit <u>V</u> iew Higtory <u>B</u> ookmarks <u>T</u> ools <u>H</u> elp		
Request Central +		+
()> (rcserv.tivlab.raleigh.ibm.com/rc/index.html	📩 - C) 🚼 - Google	<i>P</i>
		^
	Inclu C Thomas II Mr Darfle II Elling	
	Janis F Thomas My Profile Filter: All	V Log Out
My Requests New Request		
Please review before submitting a request.		
Request Types:		
Mouse flyover for more info.		
AVP		
AVP		
CSPO		
GRT		
SWAT/ATG		=
on Albaro		
TAP		
SAC		
ISST Lab Services		
Choose a Request Type		
Create New Request		
See an issue? Subm	it a bug report here.	
		~



_	·	
-	_	

AVP Sales Lead Tool

Note: Fill in as much detail as possible to explain why this is a good AVP Lead. There is an Engagement Abstract section under the section shown below where you can fill in additional comments.

Request Central - Mozilla Firefox	x					. P
e <u>E</u> dit <u>V</u> iew Hi <u>s</u> tory <u>B</u> ookmarks <u>T</u>	<u>fools H</u> elp					
Request Central +						
-)-> (rcserv.tivlab.raleigh.ibm.com/	/rc/index.html			☆ - C 🚼 - Google		
			Janis F Tho	omas My Profile Filter: All	v	Log Out
My Requests New Request						
Please review before submitting a request.						
	Submit Cancel					H
Request Types: Mouse flyover for more info.	Request Details					
wouse hydrer for more into.	* In all so that a second so of stand				Print	
AVP	* indicates a required field					
CSPO	CUSTOMER DETAILS					=
GRT			***			
GRI	* Customer Name: * Customer Number:		* Customer Contact Name: * Customer Contact Phone:			
SWAT/ATG	* Request Type:	AVP	* Customer Contact Email:			
	Assigned:		* Geography:	*		
TAP	*Engagement Status:	Unassigned 💌	* IMT:	*		
	*Deal Status:	Pending 💌	* Product (click):			
SAC			* Product Category:			
	LEAD DETAILS					
ISST Lab Services	Submitted By:	Janis F Thomas	Contact Phone:			
Choose a Request Type	Date Submitted: Date Closed:	11/14/2011	Contact Email: Sales Account Contact:			
AVP	Leaders (click):		Odds %:			
1004	Transferred to:		Contract Revenue:			
Create New Request	* Engagement Abstract:					
	w w % @ [B/¥ S 8844 533				
						~
		See an issue? Submit a b	oug report here.			





Audit - How is Excellence of Service Delivery Defined

- Commitment to the future, continuance of the planned service delivery. A good understanding the clients needs.
- Perceived benefit or value by the customer for the delivered service.
- Regular customer contact (conference/meetings/visits) and feedback about their level of satisfaction.
- Tangible evidence of service delivery relevant to their stated requirements.
- Good responsiveness (how quickly the need was serviced).
- Evidence of best-practices delivery





Audit - How do we assess Quality?

The Delivery Plan:

If the assigned AVL was absent, could another AVL not previously associated with the account, be able to find the goals for specific period and key delivery dates? Would they be able to step in and take action and communicate the plan with the customer contacts?

The plan must be filed within AMPS and contain sufficient detail for the current period. It must be shared with the customer, either distributed or available via the Support Portal.

Quarterly Report

Are the activities easily recognizable and match what is detailed in the ES and DP? Is there sufficient activity relative to the AVL's percentage allocation?

Executive Summary

If I were the customer executive and read the executive summary, would I have a good feel for what the customer wanted to achieve and their goals to make their business successful? What (if any) current issues they have and what contribution AVP is making towards meeting their priorities? Do I expect a hostile or warm meeting with the customer?

The Executive Summary would need to be current and available within AMPS, and preferably available to the customer via the Support Portal, unless it contained sensitive internal information with regards to any escalation. There should be an emphasis on highlighting benefits and value from AVP efforts.





Audit - How do we rate Quality?

- 5 Star: Ready to approach customer as a reference, or for contract uplift. Excellent documentation over two to three periods.
- 4 Star: Expected to renew. Good documentation of service delivery.
- 3 Star: Average level of service quality, no major concern but room for improvement.
- 2 Star: More examples of service quality required, or documentation needs to be improved. (Renewal at risk)
- 1 Star: Basic service delivery and documentation. (Renewal at risk)
- Non-compliant, documentation missing. (Renewal at risk)
- Low scoring AVLs (1 or 2 star) will be audited more frequently





AMPS - Tivoli Brand & Product Groups

+ https://tige	r.lenexa. ibm.com /amps/amps_main
Most Visited (2) Ge	etting Started 🔊 Latest Headlines 🦲 IBM 🦲 IBM 🦲 IBM 🦲 IBM 🦲 IBM
No. Aller	
	WG Premium Support Assistant
WWO	
My Workplace	Accounts Reports Profiles Tools My Settings Admin Return
Account Contacts	Product Group Managment Page
Manage TM Users	Froduct Group Managment Fage
Add/Delete Non-Customer Files	AIM BA IM IS Lotus Rational Security Other
Manage Product Groups	Current AVP product groups and subproduct groups Tiv Maximo
	Tiv Monitoring
	Tiv Network Service Assurance Added Product Groups
Cross-Brand Links	Tiv Service Provider and Automation
	Tiv Storage
Premium Support	Tivoli Original Product Group
Home	Add AVP product group or subproduct group
Customer Alert	Add Reset
Aleit	*AMPS Group Type OAVP Product Group
Generate CritSit	*Name
X-Brand	*Short Name (for use in
X-Brand Working Practices	TaylorMade selection lists)
	SMD Group/Map
	Name(s) (comma separated
	list)





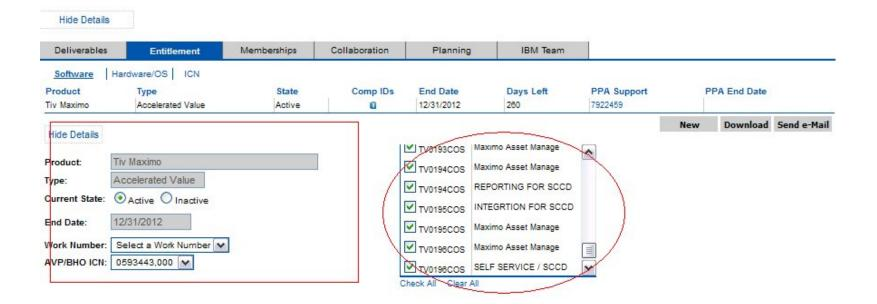
AMPS -Product Group & Comp-IDs

My Workplace	Accounts Reports Profiles Tool	s My Settings Admin Return	
Account Contacts			
Manage TM Users	Product Group Managment Page	()	
Add/Delete Non-Customer Files	AIM BA IM IS Lotus	Rational Security Tivoli	Other
Manage Product	Current AVP product groups and subprodu	uct groups	
Groups	<u>Tiv Maximo</u>		
	Tiv Monitoring		
Cross-Brand Links	Tiv Network Service Assurance Tiv Service Provider and Automation		
Premium Support	Tiv Storage Tivoli	>	
Home	Update Tiv Storage		
Customer	Update Reset Clear Delete)	
Alert	*Brand	AIM BA IM IS Lotus	Rational Security V Tivoli Other
Generate CritSit	*AMPS Group Type	AVP Product Group Osubproduct group	
	*Name	Tiv Storage	1
 X-Brand Working 	*Short Name	STORAGE	
Practices	(for use in TaylorMade selection lists) *SMD Group/Mapping Name		
	(uncheck to delete)	Segment_STORAGE	
	Additional SMD Group/Map Name(s) (comma separated list)		
erms of use	[-] Hide Comp-ids (uncheck to delete)	L	
	Segment_STORAGE		
	5608AC600 FLSHCPYMGR RTING ID	5608AC6AP FLSHCPYMGR CUSTOMAP	5608AC6DB FLSHCPY DB2 AGENT
	5608AC6EX FLSHCPY EXCHANG AGT	5608AC6MC FLSHCPYMGR MMC	5608AC6OC FLSHCPY ORA NOSOA
	5608AC6OS FLSHCPY ORACLE SAP	5608AC6SQ FLSCPY SQL AGENT	5608AC6VM FLSHCPYMGR VMWARE
	5608AC6VS FLSHCPY VSS	5608ACS00 TSM AD COPY SV RTID	5608ARM00 IBM SYS STOR ARC MG
	5608B0100 TPC BASIC ED RTID	5608CDFCL TIV CONT DP FOR FIL	5608CDFCS TIV CDP STARTER ED
	5608CSS00 TSM F COPY SVS RTID	5608E1400 TPC DISK ME RTID	5608FBW00 FB4WKST RTID





AMPS - Entitlement





	<u> </u>	
-		
	- Hereite (1997)	1 C C C C C C C C C C C C C C C C C C C

AMPS - Subscriptions

All	BA	Lotus	Rational	Tivoli	Other Cont	acts				
unic Dharia	Technical	847-937-3574	Lotus		Dea	~		× .	× .	
eanne Ruhl	Technical	847-938-4667	Lotus	1.0	Des	×		×	×	
igendar Ranga	Application Contact	(289) 270-1838	Cognos		Des	×	~	× .	× .	~
imu Amanchi	Technical	(847) 935-6490	Tivoli	0		×		1	×	×
dney Poche	Technical	951.914.6749	Tivoli		Data in the second s	~		~	*	~
n Shores	Technical	847-9389-9234	Lotus		Des	~		×	× .	
rah Macintosh	IBMer	613-356-5869			Dea					
nitha Singh	Management	847-935-9150	Cognos		Des 🗸				×	~
omas Goshaw	Technical	847-938-4538	Lotus		Dea	×		×	× .	
		047 007 0050	There		Des .	× 1	~	~	~	~
Ison So	Technical	847-937-9259	Tivoli		Cara .					
gesh Thota	Technical Management	8479366117	Cognos		gas Gas	Ú.	4	Nev	*	~
ilson So ogesh Thota Prev Next Hide Details			10070		100			~	*	~
eesh Thota Prev Next Hide Details Info Note: The default product	Management	e-Mail Groups	Cognos	Collaboration		~	~	Nev	v Down	load Send e-
Prev Next Hide Details Info Note: The default product BA L	Management Subscriptions list displays active Accel Lotus Rational Select	e-Mail Groups	Cognos ICNs d products associated	Collaboration	e. Select the sp	propriate subs	criptions by p	New product that	Down apply to Roc	load Send e-
Resh Thota Prev Next Hide Details Info Note: The default product	Management Subscriptions list displays active Accel Lotus Rational	e-Mail Groups	Cognos ICNs d products associated	Collaboration		~	criptions by p	Nev	Down apply to Roc	load Send e-



BM

IBM Software Group

AMPS - Customer Snapshot is now Brand Specific

view:	Open PMRs	~	Show S
		PMR Filters	Other Ac
			🔺 Pendir
1	APAR	ICN	
		5772604	Custom
		5772604	0 Severit
	IV23068	5772604	0 Hot PM
		5772604	0 Open (
	i i	5772604	11 Open 11 PMRs
		5772604	2 PMRs v
		5772604	2 Open A
		5772604	Avg. PMF Avg. PMF
		5772604	5 Aging I
		6230267	
	PM55351	5773007	Deliver
Rs Downl	oad Send e-Ma	il Scheduler	A contract 0 of 10 c 0 of 4 er

Show Secondary Customers Other Accounts Pending Journal Entries Customer Snapshot - Tivoli O Severity 1 PMRs O Hot PMRs O Open Critical situations 11 Open PMRs 11 PMRs with no AVP updt in 5 days 2 PMRs with active APARs 2 Open Activities Avg. PMR Duration is 65 days Avg. PMR Backlog Age is 72 days 5 Aging PMRs - Older than 60 days Delivery Status - Tivoli

A contract for this account expires in **95** days 0 of 10 onsite days used 0 of 4 emergency days used 0 of 0 block hours used Travel Budget Named Callers Memberships No Collaboration Sites on file

Planning - Tivoli

Delivery Plan Account Renewal Brief







AMPS - Send A Direct Link to Content

•The "Send" icon on the "Info" tab in the detail section of a report will send a link to the item being displayed. This link will display this same item as long as it remains in the database. For example, unless the journal entry is deleted, the link to it will always display that journal entry.

•When the "Send" icon is clicked, a standard send e-Mail pop-up will display allowing you to enter recipients, subject, and some text. The link shown below the text box will be inserted in the generated e-Mail after your text.

•Note that anyone who receives an AMPS link in an e-Mail or otherwise uses a generated AMPS link, must still be a registered AMPS user. If they are not an AMPS user they will be prompted to register as a Read-only user or to request access at some higher level using the same access request mechanism that exists today. Also, users will not be able to access unauthorized features using a link that they receive. For example if an AMPS user with the AVL/AVS role tries to access a link to the back office, they will receive a page indicating that they are not authorized to access the requested feature.

Inf	o Customer Summa	ry						
*Activity:	DB2 and IM 2012 renewa	al				ROI Category:		
Type: 🔍	Administrative	Opened: 01/16/2	012 🔟 Owi	ner: Natalie Kinney	-	Include in Qrtly Report:	C Yes	
Status:	Open ○ Completed	Target: 01/16/2	012 🛄 Proj	ect: Select Project	-	Recommended Action:	C Yes	No No ■ No ■ No ■ ■
		AVP Portal: C Yes	No Send AMF	S Link		Alexandra de contende referir	Close V	Vindow
Sele	ate Products DB2 LUW ct Group • ge Products DB2 LUW Font Family •	Informix Font Size	Add to <u>Jo</u>	Group ge e-Mail urnal O Yes O No theboss@ibm.com				
Detail:	IBM CONFIDENTIAL INFORM AVP Support Contract Details Status: Final AVP Delive AVP Sales Rep: Nicholas N	s & Deliverables ery Managers: cindy white	bcc: Subject:	ARB for AT&T Hi Jill, Here is the <u>ARB</u> journal e	entry I crea	ated in AMPS:		
*Required Fi	ields			-h-				
	Reset New Delete Attac	h File	Link: Send	Link to selected AMPS cont	<u>tent</u>			



AVP Chat - Overview

Strategy: Provide AVP customers with a way to chat on-line with their IBM contacts. The tool provides clients a means to interact with AVP contacts in a more expedient way in real time, and encourages the use of the IBM Support Portal (one of the strategic tools for AVP).

Goals:

- Added value to the AVP offering with social software tools
- Increased client satisfaction with the AVP Chat offering
- Increased communication through convenience, efficiency and accuracy of instant messaging

Key features of AVP Chat

- No installation required by customer (use a web browser via "IBM Support Portal")
- Customer has real-time availability of their AVL's/AVS's listed in "My IBM Contacts"
- On IBM side, it uses TechSupport Sametime community no new tools required

AVP Chat advantages frequently cited by customers and IBM Support

- Maintaining a real-time "life line" with the customer and the ability to "multi-task IBM
- Handling of quick status checks or updates
- Communicating technical long command strings or web addresses
- Communicating in noisy environments or where there's language differences





AVP Chat - AVL/AVS set up steps

AVP Chat Wiki page:

https://w3.tap.ibm.com/w3ki08/display/SametimeChat/AVP+Chat Instructions to install the Plug-in: https://w3.tap.ibm.com/w3ki08/display/SametimeChat/Plug-in+Instructions FAQs https://w3.tap.ibm.com/w3ki08/display/SametimeChat/FAQ

- 1) Verify in AMPS that the AVL/AVS and the AVP client named callers are listed. Modify any additional contact related content in AMPS to ensure it is appropriate for client viewing via the IBM Support Portal
- 2) AVL and AVS who plan to use the AVP Chat tool in the IBM Support Portal need to set up their Sametime client to connect to IBM AVP Chat:

a) Add the Technical Support community to your ST

b) Install the Technical Support Plug-In

c) Change the Alert Notification time out value in ST – default is 10 seconds; can be extended to 180 seconds

*** Also make sure you are listed in the Tivoli Boarding Form (talk to Janis or Colin)

3) Set Customer Expectations:

AVL/AVS are to ensure they set customer expectations on their availability with AVP Chat. We recommend as a best practice to let customers know when you would generally be available and online with AVP Chat. For example: 10am-Noon M,W,F, and 2-4pm Tues/Thurs.

Colin Thompson and Janis Thomas are the Tivoli Brand Contacts for AVP Chat



_	
	1 A A
_	

AVP Customer Experience

 AVP customer goes to the IBM Support Portal

 Displayed is the TS Chat Portlet where AVP clients click:

- My IBM Contact's for participation in AVP Chat
- The "My IBM Contacts" page:

Services *

Solutions

← Return to Overview

Home

Shows the AVL's/AVS's availability based on real-time state in the Technical Support Sametime community

 The customer can click on a name to initiate a chat request

Products *

My IBM contacts

My IBM contact information

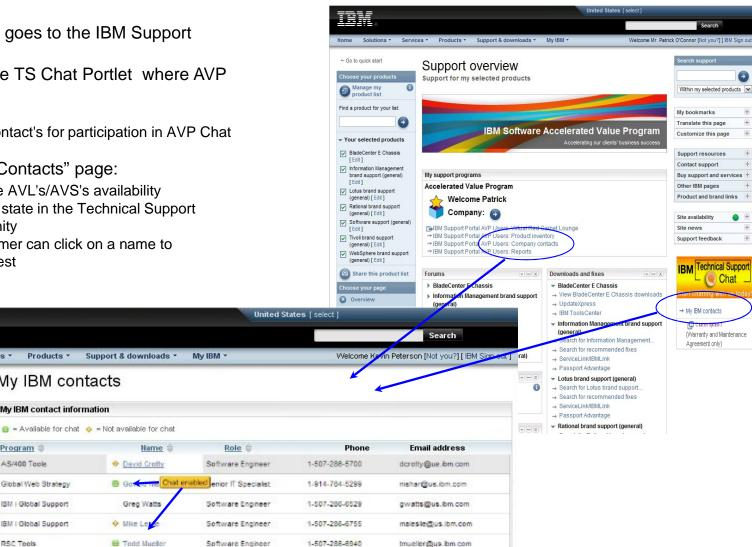
Program 👙 AS/400 Tools

Global Web Strategy

IBM I Global Support

IBM | Global Support

RSC Tools



Note: The IBM Contact must be enabled in the TS Chat application and have their ST Connect client set up to receive Chats



Customer Experience (Continued)

 Customer clicks on the AVL/ AVS name:



Secondary AVL

 Customer completes and submits form.

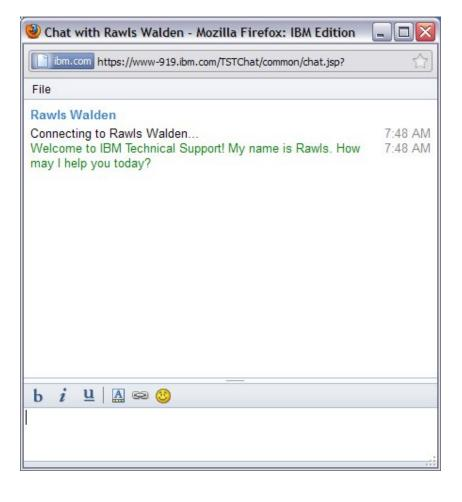
IBM TST Sametime chat - SPMC form pa	age - Mozilla Firefo 🖃 🗖 🔀
IEM ibm.com https://www-919.ibm.com/TSTChat/S	PMC/index.jsp
	^
Chat with an IBM represe	entative
Complete the information below and click 'S web chat. Do not close your active browser o session is complete.	
The fields indicated with an asterisk (*) are r transaction.	required to complete this
Name:*	
E-mail address:	
Phone number:	
This chat session will be used to exchange IBM (see <u>terms</u>). It may be recorded for qual	
Submit 🛛 No, thanks	wered by Lotus Sametime.
Terms of use Privacy	Close [x]

31



Customer Experience (Continued)

 As soon as the AVL/AVS accepts the request, the chat window displays.



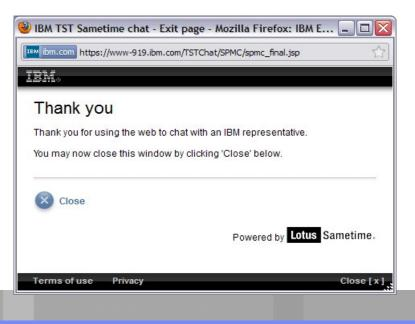


Customer Experience (Continued)

 After closing the chat window, the customer may choose to have the chat transcript sent to themselves.

 The flow then continues to a "Thank you" page.

IBM®		Close [x]
E-mail chat tr	anscript	
To receive an e-mail conta comfirm your e-mail addre	ining the transcript of your ess below.	online web chat,
E-mail address:		
Send as HTML:	Ves	
	a transcript of your online w	veb chat?





IBM Experience

 The AVL/AVS Contact needs to manually set their status to "I Am Available" in the Technical Support Community

IBM Lotus Sametime Connect - rwwald 🖃 🗖 🔀		
Eile Edit View Tools Help		
🔍 Type to find name		
🥥 🜘 🖓 👻 All 🔻 🌐 664-3 A103		
Contact		
🗉 88 A Tools Development (13/15)		
🗄 😂 A Tools Support Team (3/6) 🦳 🔤		
E 88 Tools Contacts (16/29)		
E 88 Center Managers (16/22)		
B 88 RSC Ops Contacts (4/10)		
🗄 😂 RSC SW Contacts (26/46) 🗸 🗸		
😭 Sametime Primary Contacts 👔 🖼 🚍		
Connected		





jCC v0.9.9 Release Information

- What's New in jCC v0.9.9
 - http://rchgsa.ibm.com/~thrgsa/public/jcc/doc/099/099.htm
 - Screenshots
 - How to Use
- jCC Community
 - https://w3-connections.ibm.com/communities/community/jcc
 - Platform for Interaction with other jCC users

jCC is a solution for call handling and integration of support related back –end systems (e.g. RETAIN, Ecurep, AMPS, Blue Pages, etc)





Weekly Brown Bag Sessions

 Brown Bag – generally a training or information session scheduled during a lunch break. (Brown Bag is a symbol for meals brought along by the attendees, or provided by the host. In the US, those are often packed in brown paper bags.)

 Aim is to use these sessions to provide information to the attendees in a voluntary and informal setting for knowledge management and internal communication.



Sessions begin in September for optional attendance.



Questions

