

#### **IBM Software Group**

## IBM Cognos 績效管理系統介紹

浦建東 Steven Pu

## 簡報大綱

- 績效管理(PM)簡介
- IBM COGNOS 8 BI 商業智慧簡介
- IBM COGNOS FPM 財務績效管理簡介
- 產品功能展示



# IBM Information Management Software Major Product Brands

**Information Management** 

Lotus. Tivoli. WebSphere. Rational.

Information On Demand



Plan, understand & optimize business performance...



Establish a trusted, accurate view of information...



Optimize business processes & streamline compliance...





Optimize the management of data over its lifetime...

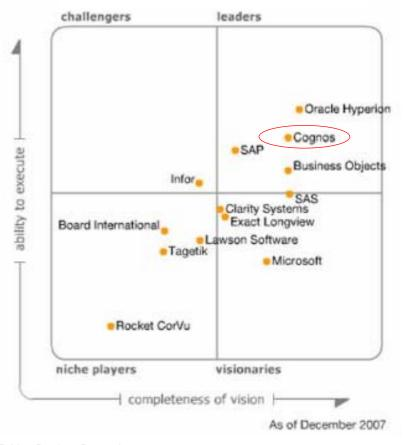


## Cognos Positioned in Leaders Quadrants BI Platforms and CPM Suites Magic Quadrants

Figure 1. Magic Quadrant for Business Intelligence Platforms



Figure 1. Magic Quadrant for CPM Suites, 2007



Source: Gartner "Magic Quadrant for CPM Suites, 2007, Nigel Rayner, Neil Chandler, John E. Van Decker, December 19, 2007 "Magic Quadrants for Business Intelligence Platforms, 1Q08", K. Schlegel, B. Hostmann, A. Bitterer, J, Richardson, January 31, 2008
This Magic Quadrant graphic was published by Gartner, Inc. as part of a larger research note and should be evaluated in the context of the entire report. The Gartner report is available upon request from Cognos. The Magic Quadrant is copyrighted December 2006 by Gartner, Inc. and is reused with permission, which permission should not be deemed to be an endorsement of any company or product depicted in the quadrant. The Magic Quadrant is Gartner, Inc.'s opinion and is an analytical representation of a marketplace at and for a specific time period. It measures vendors against Gartner defined criteria for a marketplace. The positioning of vendors within a Magic Quadrant is based on the complex

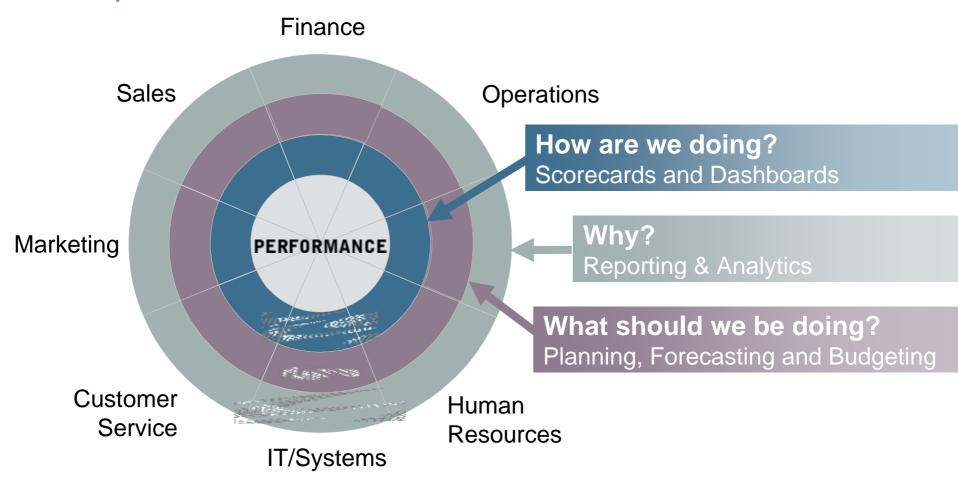
enterprise's requirements Well-informed vendor selection decisions should rely on more than a Magic Quadrant. Gartner research is intended to be one of many information sources including other published in contact interaction. Gartner, Inc. as part of a large Quadrant graphic was published by Gartner, Inc. as part of a large Quadrant graphic was published by Gartner, Inc. as part of a large Quadrant graphic was published by Gartner, Inc. as part of a large Quadrant graphic was published by Gartner, Inc. as part of a large Quadrant graphic was published by Gartner, Inc. as part of a large Quadrant graphic was published by Gartner, Inc. as part of a large Quadrant graphic was published by Gartner, Inc. as part of a large Quadrant graphic was published by Gartner, Inc. as part of a large Quadrant graphic was published by Gartner, Inc. as part of a large Quadrant graphic was published by Gartner, Inc. as part of a large Quadrant graphic was published by Gartner, Inc. as part of a large Quadrant graphic was published by Gartner, Inc. as part of a large Quadrant graphic was published by Gartner, Inc. as part of a large Quadrant graphic was published by Gartner, Inc. as part of a large Quadrant graphic was published by Gartner, Inc. as part of a large Quadrant graphic was published by Gartner, Inc. as part of a large Quadrant graphic was published by Gartner, Inc. as part of a large Quadrant graphic was published by Gartner, Inc. as part of a large Quadrant graphic was published by Gartner, Inc. as part of a large Quadrant graphic was published by Gartner, Inc. as part of a large Quadrant graphic was published by Gartner, Inc. as part of a large Quadrant graphic was published by Gartner, Inc. as part of a large Quadrant graphic was published by Gartner, Inc. as part of a large Quadrant graphic was published by Gartner, Inc. as part of a large Quadrant graphic was published by Gartner, Inc. as part of a large Quadrant graphic was published by Gartner, Inc. as part of a large Quadrant graphic was published by Gartner, I

## 簡報大綱

- 績效管理(PM)簡介
- IBM COGNOS 8 BI 商業智慧簡介
- IBM COGNOS FPM 財務績效管理簡介
- ■產品功能展示

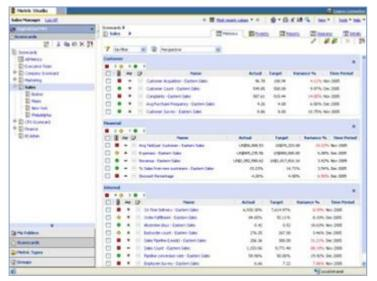


## Performance Management is Relevant Across the Enterprise





#### **How Are We Doing?**





#### Scorecards

- Deliver at-a-glance information
- Show how the organization performs against targets immediately
- Communicate strategy and targets
- Increase accountability
- Connect departments

#### Dashboards

- Translate complex information into high-impact presentations
- Allow you to spot changes
- Are highly intuitive
- Align decision makers



## Why?



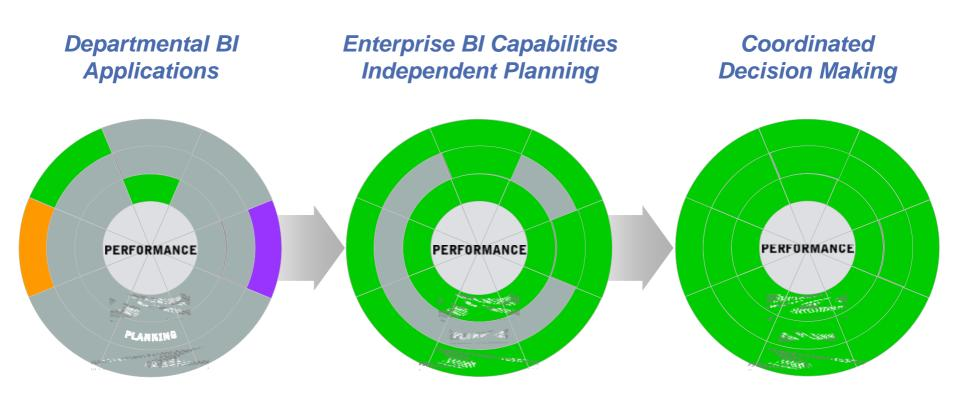
#### Enterprise Reporting

- Supports multiple report types: Production, Managed, Ad-hoc, Financial, etc
- Is adaptable to any data source
- Operates from a single metadata layer
- Can be personalized and targeted
- Can be distributed via email, portal, MS-Office applications, search application and mobile device

#### Analysis

- Enables the guided exploration of information that pertains to all dimensions of your business
- Performs complex analysis and scenario modeling easily and quickly
- Gets to the "why" behind an event or action to improve business performance.
- Moves from summary level to detail levels of information effortlessly

# The Performance Management Journey Typical Customer Phases



What Do Customers Need To Support their Performance Management Journey?



## IBM Cognos 8 Performance Management System Open, enterprise-class platform to optimize business performance

PERFORMANCE SOLUTION

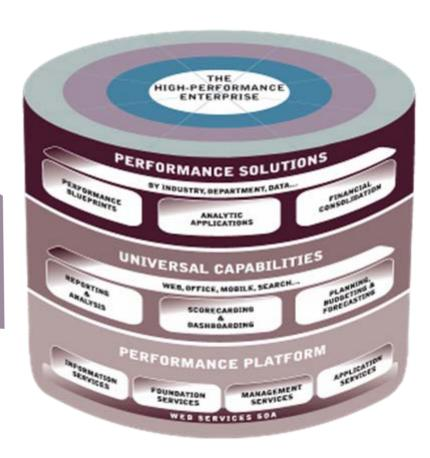
## **Solutions Based on Best Practices**

**UNIVERSAL CAPABILIT** 

Complete, Consistent View Anytime, Anywhere

PERFORMANCE SYSTEM PLATFORM

**Enterprise-Class Platform** 





## Understanding Performance Management Capabilities

- The IBM Cognos 8 Performance Management System consists of
  - Business Intelligence (BI) Capabilities
  - Financial Performance Management (FPM) Capabilities
  - Analytical Applications and Performance Blueprints that leverage Bl and FPM capabilities
  - A Web Services SOA Platform for common infrastructure

#### Bl Capabilities:

- Reporting, Analysis, Dashboards, Scorecards, Event Management
- FPM Capabilities
  - Planning, Consolidation, Business Analytics
- We offer customers these capabilities in role based packaging allowing customers to start with one or more capabilities and add incremental capabilities over time as needed

#### 簡報大綱

- 績效管理(PM)簡介
- IBM COGNOS 8 BI 商業智慧簡介
- IBM COGNOS FPM 財務績效管理簡介
- ■產品功能展示

## Traditional BI Challenges

- Users with different needs
- Multiple data sources
- Diverse platforms and security systems
- Global deployment, multilingual support
- Many BI technologies deployed



#### What is Needed?

#### **Environment**

 Product that is open, flexible, and can leverage existing investments

## **Coverage and Consistency**

 Ability to meet the needs of all the business users and administrators with a single product

## **Enterprise Class**

 Robust, reliable and scalable software that can be deployed globally








## IBM Cognos Business Intelligence

- IBM Cognos Business Intelligence software delivers the information that drives better business decisions to optimize your organization's performance:
  - Leverage your existing data investment
  - Understand the why behind results
  - Align everyone with one, reliable version of business issues
  - Shorten the time to make the right decision
  - Meet the information needs of all users



## What is Cognos 8 Business Intelligence?

- Complete range of BI capabilities in a single product, on a single proven Web services architecture
- Single query engine with a single metadata layer
- Zero-footprint, Web interface for all users
- Standardizes the delivery of information to accelerate and improve decision-making
- Foundation for performance management



## Cognos 8 Business Intelligence

## **Simple**

one product, one architecture

## **Complete**

all capabilities, all users, all data

#### **Proven**

proven technology from the leader in BI





## Zero Footprint Task-Based Interfaces

Full range of BI capabilities needed to improve decision-making and manage performance

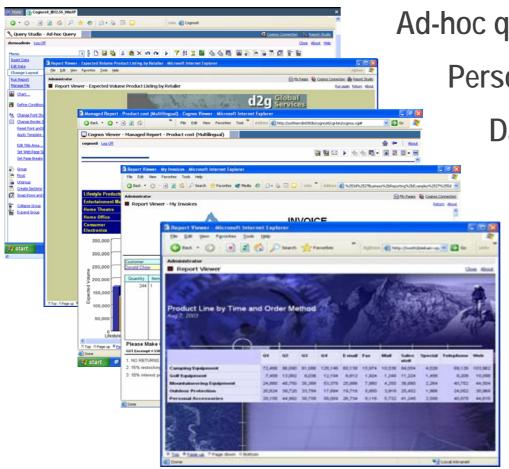
- Reporting
- Dashboarding
- Ad-hoc Query
- Analysis
- Portal

- Scorecarding
- Office Connection
- Event Management
- Search

Eliminates need for multiple BI tools, lowering costs and easing standardization



## Complete Report Coverage



Ad-hoc query

Personalized

**Dashboard** 

**Production** 

Managed

All reporting needs with a single product



### **Dynamic Dashboards**

- Simply an extension of reporting
  - No dedicated tool required
- High levels of graphic design control
  - Rich chart styles well-suited for dashboards
  - Gauges, maps,3D charts...

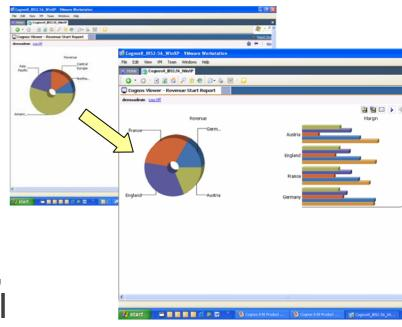


Single authoring and viewing for reports and dashboards simplifies dashboard creation and distribution



#### **Dimensional Reporting**

- Leveraging dimensional awareness:
  - Out-of-the-box dimensional awareness
  - -Automatic drill capabilities
  - Select and filter by metadata, member, or dimensional level to personalize information



Users can access the right level of information and complexity is hidden



#### Web-based Authoring

#### 100% Web-based

#### Adaptive

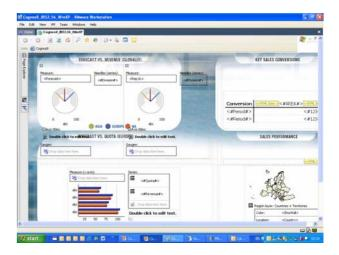
- Layout automatically adapts
- Group properties to reduce work
- Improves time to create/modify reports

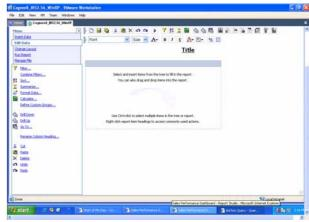
#### Report lifecycle

Enables user and IT collaboration

#### Flexibility

- Extensive chart styles and powerful graphic design
- Multi-page, multi-query, multisource
- Bursting, scheduling and event based deployment







#### Self-Service and Ad-hoc Reporting

- Flexible formatting
- Templates
- Conditional Formatting
- Multiple calculations in group and footer summaries
- Compound filters
- Dimensional awareness



Web based interface for ease of use and broad user access



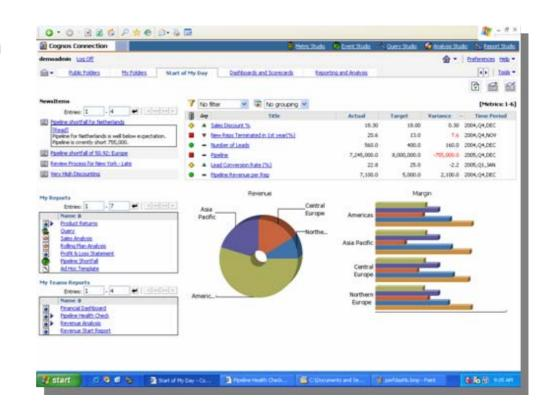
#### Flexible Portal Creation and Support

#### Single, personalized view to all BI information

Centralized deployment of MyPages

#### Easy integration of:

- Dynamic BI headline showing latest status
- Key metrics
- Search & navigate
- WSRP portlets
- Images

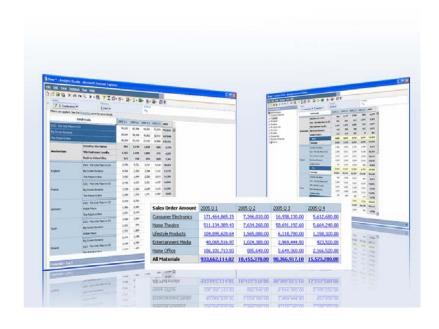


Users can get immediate access to information *they* need; increased self-service alleviates IT backlog



## **Comparative Analysis**

- Top down exploration and analysis by key business drivers
  - Automatic intelligent time trending
- Designed for large data volumes
  - OLAP or relational data sources
- Powerful comparative analysis
  - Mixed grain analysis
  - Simple or compound filters
  - Nested top and bottom reports
  - Custom sets

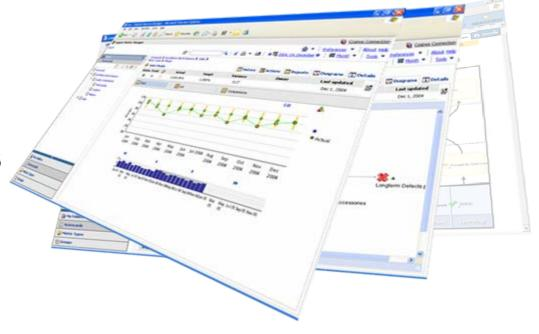


Makes exploration and discovery simple and accessible



#### **Actionable Scorecards and Metrics**

- At a glance performance with interactive scorecard
- Centralized pool of metrics organizational alignment
- Projects and initiatives for collaboration on actions
- Impact analysis to determine root cause
- Reporting and analysis to understand performance

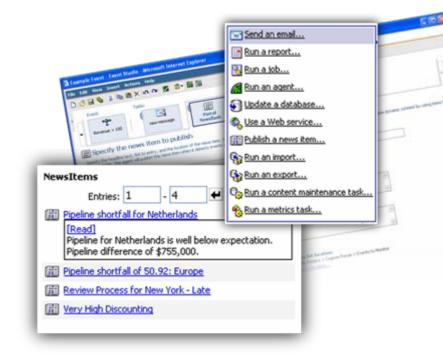


Improves performance management by connecting strategy to individuals



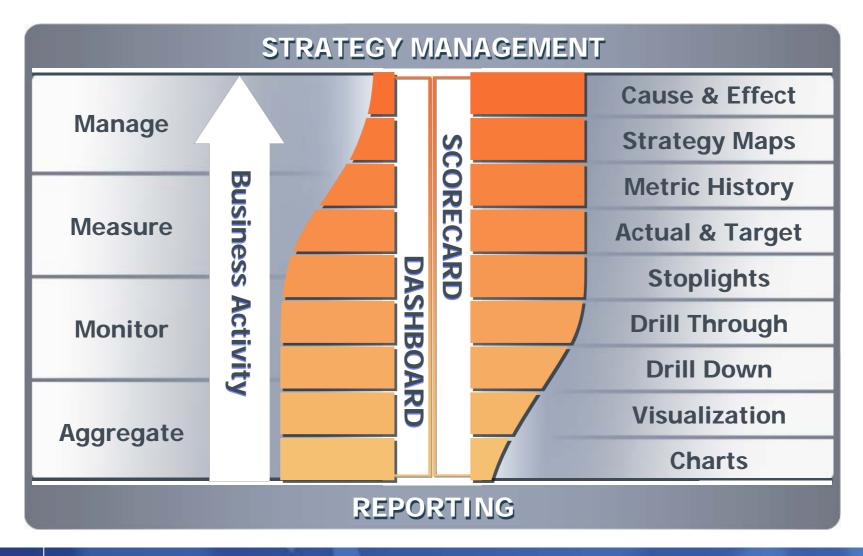
#### Advanced Business Event Management

- Automated monitoring and management
- Real Time Alerts
  - Within Portal or email
- Automatic launching of business processes
- Qualify events, Escalate actions, close the loop
- Integration with BPM applications



Provides focus and accelerates time to action

#### **Scorecard and DashBoard**



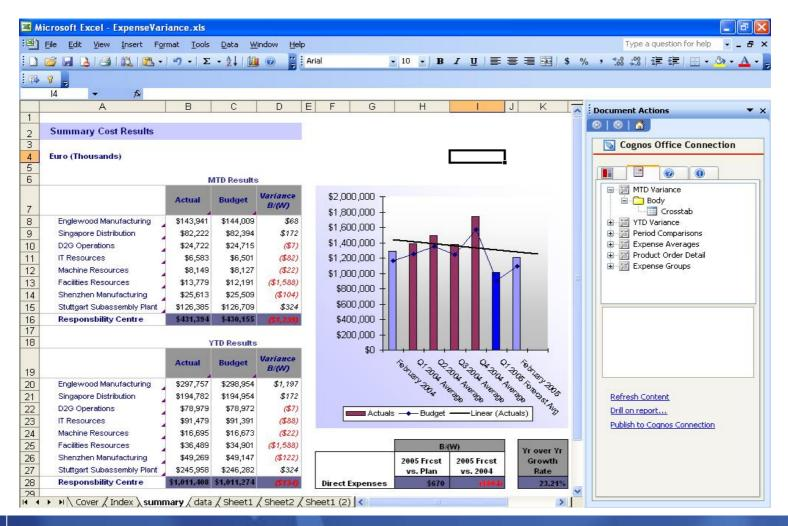


## Cognos 8 Go! Mobile

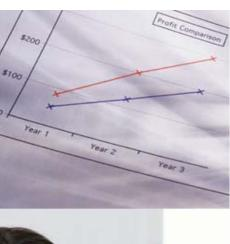




## Cognos 8 Go! Office for Cognos 8 BI



#### **Cognos Office Connection**

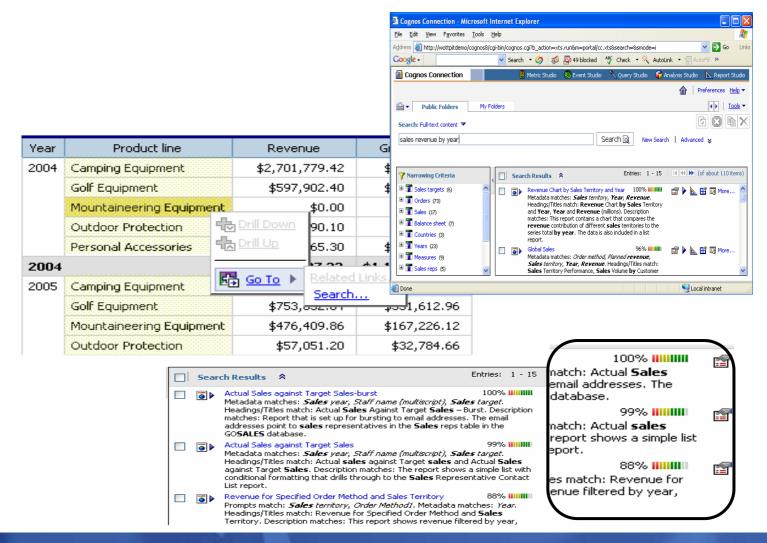




- Extend the reach of the Cognos BI value to business users who live in Office (Word, Excel & PowerPoint)
- Enhance and automate Office
  - Easy access to "trusted" Cognos Business Intelligence
  - Data context and ability to refresh query
  - Publish reports back to Cognos Content Manager
- Cognos provides centrally managed data access and spreadsheet report administration
  - "Single Version of the Truth"



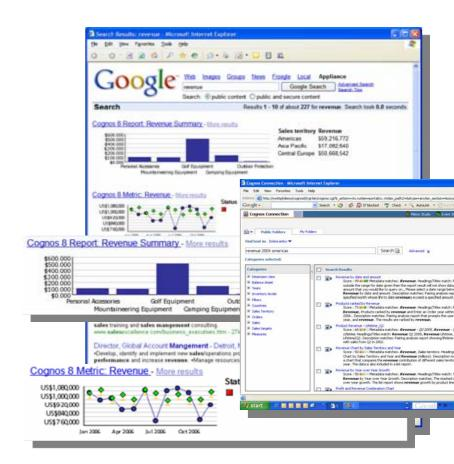
#### Cognos 8 Go! Search





#### Search for the Enterprise

- Enables faster, easier, and more informed decision-making
  - Presents BI information alongside other enterprise documents
- Encourages broad user adoption; allows average user to access business intelligence
- Extends the value of both the enterprise search and Cognos BI investments





## Operational Business Intelligence (BI): Providing Continuous Visibility Across the Organization





## **IBM Cognos Now!**

#### Continuous business monitoring of operational KPIs and metrics

For critical, intra-day monitoring

- Aggregated across multiple transactional systems
- Data and process views

#### Closed loop business optimization

- Complete loop from monitor to insight to corrective action
- Identify, customize operational KPIs and metrics
- Understand and perform root cause analysis
- Drive rapid, effective decision-making

#### Autonomy for line of business user

- Self service model
- User-defined threshold, alerts
- Graphical watch points
- Customization by end users

#### Cost effective, low risk and rapid deployment

- No roles based pricing, unlimited user pricing
- Prepackaged hardware or software appliance





## IBM Cognos Now! Autonomy for the Business User

#### Instant Visibility

- Always up-to-date operational metrics & KPIs
- Single view across multiple systems
- In memory analytic data store
- Role based security

#### Flexible user interface

- Easy to use, self-service model
- Rich graphical visual displays
- Drill down to detail

#### **Exception Management**

- User-defined thresholds, alerts
- Graphical watch points

#### Collaboration

- Built-in task management
- Integration to external BPM
- Closed loop from discovery to action



## 簡報大綱

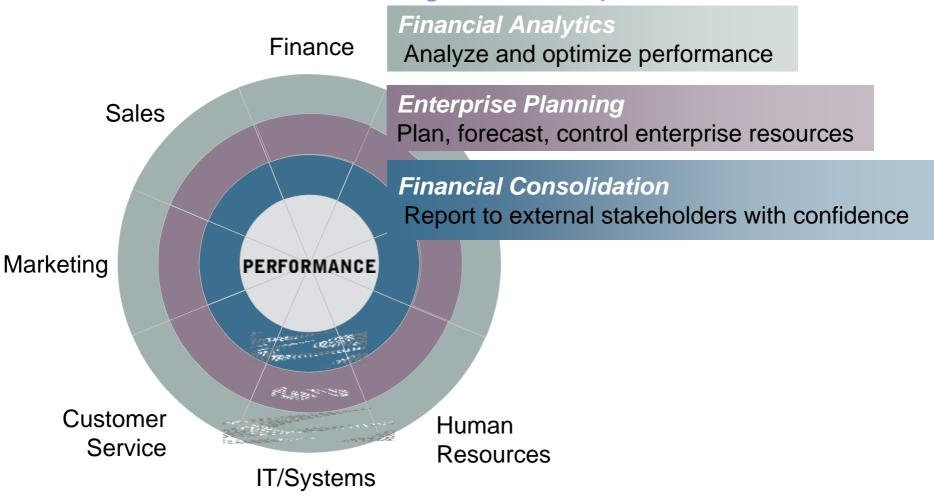
- 績效管理(PM)簡介
- IBM COGNOS 8 BI 商業智慧簡介
- IBM COGNOS FPM 財務績效管理簡介
- ■產品功能展示

### FPM – A Specialized View Of Performance Management



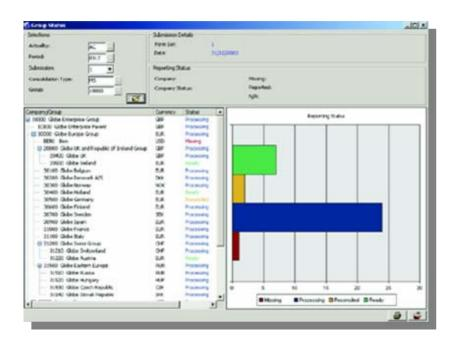
- Financial Performance
   Management systems
   structure and automate
   the processes that help
   companies
  - Plan, forecast and control enterprise resources;
  - Measure, analyze and optimize performance in the context of strategy;
  - Report to external stakeholders with confidence.

### Financial Performance Management: A Specialized View





## **How Are We Doing?**



- Financial Consolidation
  - Replaces manual spreadsheet based or legacy consolidation solutions
  - Improves the cycle times to ensure a timely close
  - Minimizes errors and improves data quality during the closing process
  - Accelerates the deliver of financial information to business stakeholders
  - Ensure better controls around the consolidation process to ensure compliance



# Why?

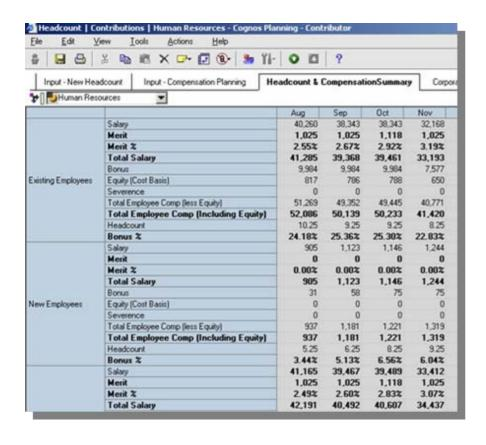


### Financial Analytics

- Offers high performance, real-time, read-write capabilities.
- Analyzes and optimizes large, highly complex, rapidly changing data sets with real-time response.
- Analyzes profitability, sales mix, and price/volume variance.
- Improves planning, analytics, and "what-if" scenario modeling.



## What Should We Be Doing?



- Enterprise Planning
  - Replaces spreadsheet based, manual budgeting and planning processes
  - Connects operations and finance
  - Engages the whole organization to make better informed decisions
  - Replaces rigid, annual budgeting with continuous planning for higher responsiveness
  - Supports best practices such as drive based planning and rolling forecasts
  - Offers packaged best practice Blueprints for processes inside and outside of finance across multiple industries

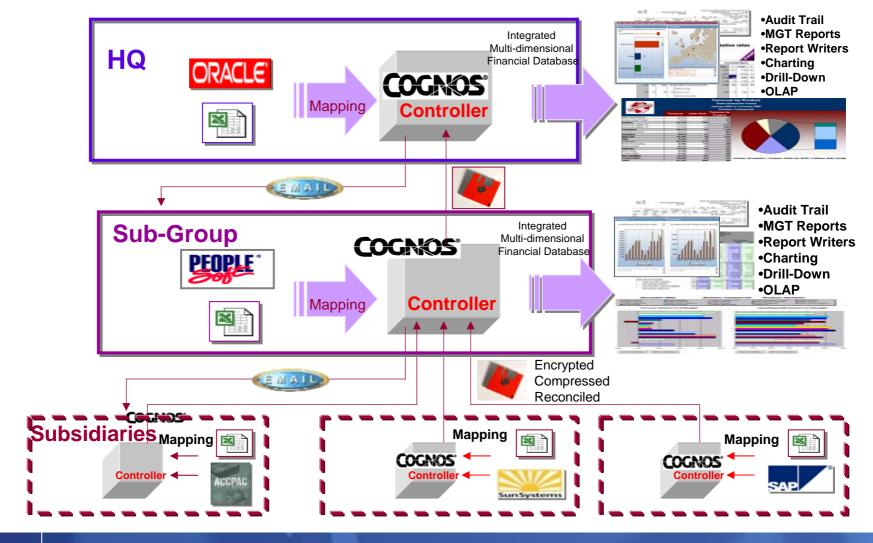


### **IBM Software Group**

How are we doing? IBM Cognos 8 Controller



# IBM Cognos 8 Controller





# **Subsidiary Level Data Capture / Validation / Output**

### **External Source**





Mapping of external data into Controller



Tax, GAAP



**Journals** 





Reconciliation between Accounts, **Opening Balances** 

### **Complement Data**

	Name	B=FA Building	C=FA Machinery	D=FA Furniture & Filtings	E Total
A CO.	ers	2.350.000		215.000	
	ening Costs 1 Jan			215,000	2,565,00
1 6 6	ditions	200,000 500,000		10,000	
-	Uniposal	-500,000			
5	Exchange Difference			_	
6	Closing Costs 31 Dec	2.050.000		225,000	2.275.00
8	Closing Costs 31 Dec	2,050,000		225,000	2,279,00
9	ACCUMULATED DEPRECIATION				
10		1.570.830		215,000	
11	Depreciation Charged	183,413		1,167	
12	Depreciation Disposed	-400,000			-400,00
13	Depreciation Transferred				
14	Exchange Dillerenc - Depr				
15	Closing Accumulated Depreciation	1,354,243		216,167	1,570,411

Manual data entry directly

> **Print Reports**, **Export data to HQ**



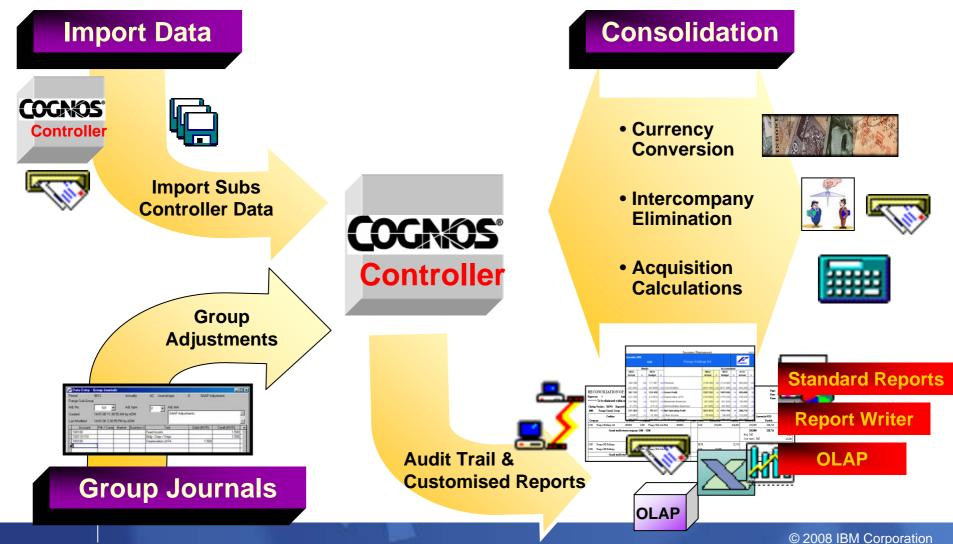
Ť					Income Sta	temen					AERT
	Documber H		SGD							J.	
		More	h	_				Accure	lated		
	9812 Actual		9812 Budget	·		9912 Actual		9812 Eludget		9712 Actual	*
	349 396	200	177 067	500	Revenue	2150 0	00 55	2124 800	100	988,800	100
	(92.285)	720	(52 600)	<b>/30</b>	Cost of Sales	(030.7	H) (38	(631,296)	CNU	-493,200	(50)
	267 131	76	124 459	70	Gross Profit	1327 2	52 6	1493 504	70	495,600	50
	(23 74%)	ch	(14 902)	(4)	Depreciation of FA	(184.5)	10 (1	(178-830)	(40	-190,830	CHI
	(14.766)	7.0	(6 927)	74	Manpower Expenses	(83.2	(4	(81 920)	10	-64,000	(4)
	(7.233)		(2.412)	co	Administrative Expenses	(41.0	X0 (4	(40.960)	(0	-32,000	(3)
	221 303	63	99 317	54	Net Operating Profit	1017 0	72 6	1191 794	- 54	200,770	29
_	14.655		10.704		American a	1604				152400	







# **Group Level**Data Capture / Calculations / Output



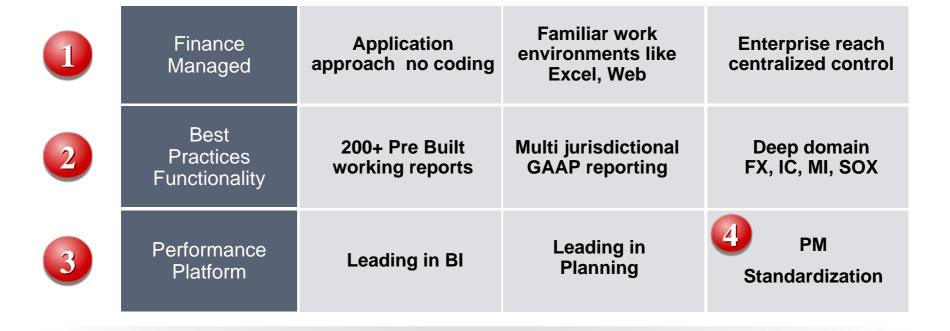
# **Group Level**

### **Automated Consolidation Processes**

- Reconciliation of reported data
- Currency conversion, with full analysis of conversion differences
- Reconciliation and automatic elimination of intercompany accounts
- Minority interest calculation
- Elimination of investment in subsidiaries
- Amortisation of goodwill
- Equity accounting (associated companies)
- Split method consolidation (joint ventures)

# Automating Consolidation – Proof Points for Cognos Controller









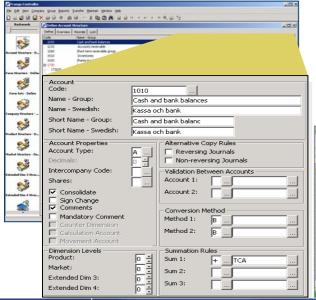
# Automating Consolidation – Proof Points for Cognos Controller "Finance Managed"





### **Finance Managed**

#### **Application Approach**



# Familiar Environments Web, Excel

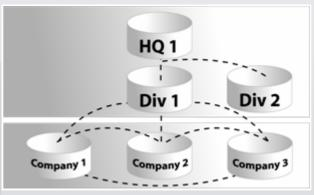
100% Web : Administration and Consumption

Integration with Cognos PM portal Integrated EXCEL capabilities

Secretarit Escal - Bunk!	Castolia White Sub	Fyge a guesson for help
Description to Historia Bill	Log on Log off	新聞報刊   4 名 田・5 · A・
A 0	Reports  Forms  Data Entry  About Cognos Controller Link  Cognos Controller Link Help	Refresh F9 Paste Codes Export Date Convert Workbook Run Report Create Report Open Report Save Report
(Sheets / Sheets / Sh	[4]	-

# Centralized Control and Management

Central application managementprocess, deployment, security





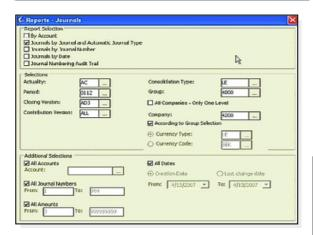
# Automating Consolidation – Proof Points for Cognos Controller "Best Practices"





### **Best Practices Functionality**

#### 200+ Pre-built Reports



This report allows you to see manual and automatic journals, with several different configurations

# Multi Jurisdictional GAAP Reporting

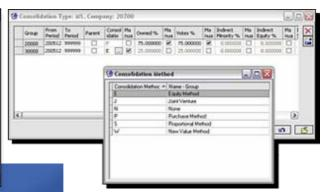
#### **One System**

Unadjusted views
Adjustments
Comparative views
Financial statements
Custom reports

#### Reports - Company Journals Across (Preview) Currently Sharing 🖫 🗗 Company Journals Across Company: 48298 Globe Horth Americ Form: BS#1 Balance Sheet - Compiled Product: Total Closing Version: USG US GAAF Curry Total Currency: USD Ext.Dim & Total Period: #312 Actual Cash & Bank 2 445 793 2.440.043 92,435,709 Total stocks 38,827,360 Total debtors 133,703,112 Current sesets 132000 15,503,490 15 503 490 279,633 Intangible Assets 15.883.123 149,586,435 149,586,235 Creditors due <1 year - Total .22 248 741 -22 248 541 Creditors due > 1 year - Total 70,578,660

### Deep Domain Financial Consolidation

Foreign Exchange
Minority Interest
Internal Controls
Automatic Journals





## Transformation Through Best Practices

#### **Blueprint Philosophy**


- Elevate process improvement and transformation options
- Link process, technology and internal controls
- Provide best practices from world class partners





Radiate Beyond Finance

PM for Strategy Execution



# **Group Consolidation** and Reporting Blueprint

Pre-configured template and reports for delivering IFRS and Group reports.



### Deloitte Close, Consolidate, Report

Best practices for internal controls and financial consolidation



# Management and Financial Reporting Blueprint

Pre-configured template and reports for delivering IFRS and Group reports





# Automating Consolidation – Proof Points for Cognos Controller "Performance Platform"





### **Best Practices Functionality**

Cognos 8 BI

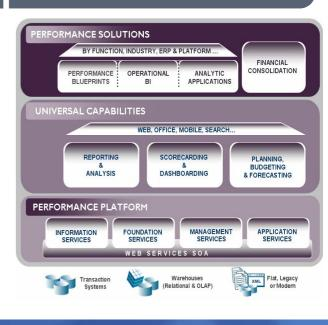


### **Cognos 8 Planning**



#### PM Standardization







### **IBM Software Group**

Why? IBM Cognos TM1

### IBM Cognos TM1

- Leading OLAP server and business-user centric analytic reporting
  - Patented, 64 bit, in-memory multidimensional server
  - High performance real-time read-write
  - Best in class Excel integration
  - Best in class, self-service analytic reporting with EV
  - Proven, accessible technology delivering benefits quickly

### Features

- Multi-dimensions logically data cube
  - Replace thousands of spreadsheets and tables
  - Meaningful and flexible grouping of data for analysis
- Slice and Dice, Drill-down, Drill-through
  - Simple and easy to explore data and analysis problem
- Write Back Capable
  - True support of 'what-if' analysis
  - Real-time response to user queries
- Rule-based automatic calculation on the fly
  - RAM-based Intra-cube, Inter-cube calculation and data exchange
  - Facilitate business driver-based budgeting, forecast and planning

### Features continue

- Automatic data consolidation
  - Real-time data consolidation periodical, regional, departmental, functional and operational
- Seamlessly integrate with Excel
  - User friendly, handy and powerful tool for financial users
  - Maximize functions and features provided by TM1 and Excel
  - Bottom-up, Top-down data entry, Data spreading utilities
- Web deployable
  - .NET
- Replication
  - Automatic Cube replication for heavy remote users
- Sophisticated and reliable security control
  - Access control from server to cell level
  - User group security setting
  - Comprehensive activity log



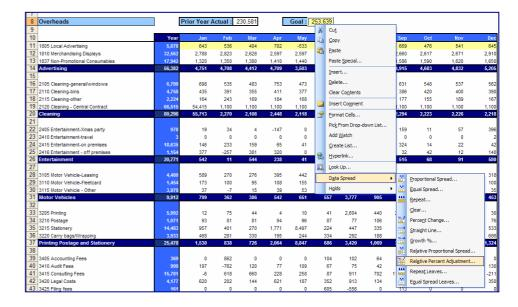
## What if Analysis – Data Spread

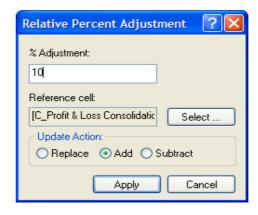
# **Spreading Functions supported** include

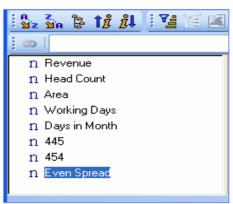
- Proportional Spread
- Equal Spread
- Repeat
- Straight Line
- Growth%
- Relative Proportional Spread
- Percent change and others

### **Excluding Cells From Spreading**

- Hold Leaves
- Hold Consolidate











### **Enterprise Customers**

- **HP/Compaq 26,000**+ Users
- **■** Citigroup 10,000+ Users
- One of the top three US Insurance Companies 10,000+ Users
- Microsoft EMEA 3,000+ Users
- Mastercard International 1,000+ Users
- Royal Dutch Airline KLM 1,000+ Users
- Surfit Kappa Group 1,000+ Users
- La Poste 1,000+ Users
- Alcatel 1,000+ Users
- Bank of America 500+ Users
- The Kroger Company 500+ Users
- ALICO/AIG 400+ Users



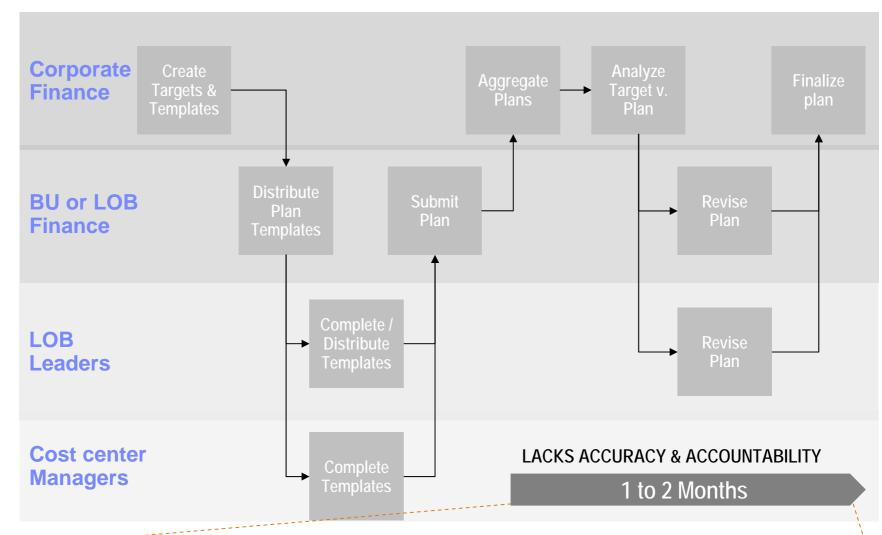
### **IBM Software Group**

What Should We Be Doing? IBM Cognos 8 Planning



### Illustrative

# Budgeting, Planning and Forecasting Processes



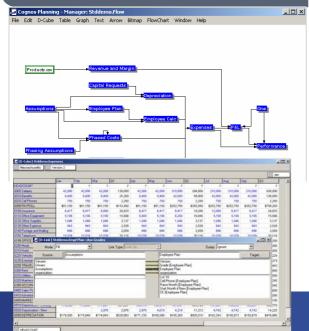


## **Automating the Planning Process**



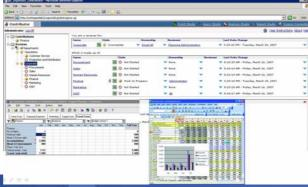
**Embrace and Extend Your Existing Infrastructure** 

#### **Centralized Modeling Approach**



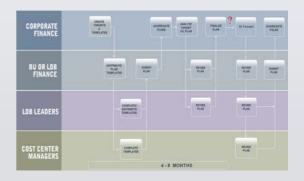
## Familiar Environments Web, Excel

100% Web : Consumption
Integration with Cognos PM portal
Integrated EXCEL capabilities

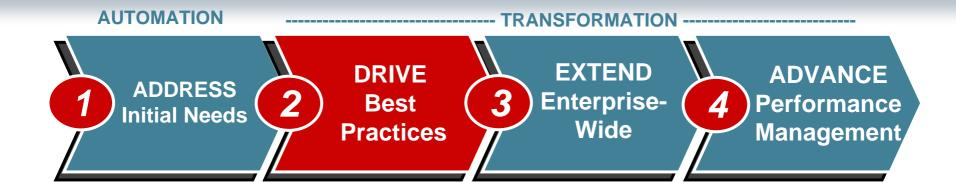


# Centralized Control and Management

Central application management – process, deployment, security



### DRIVE BEST PRACTICES



#### DRIVER BASED PLANNING

- Reduce cycle time
- Greater reliability
- Greater Accountability

#### **ROLLING FORECASTS**

Continually align investment with market opportunity

#### TIMEFRAME-APPROPRIATE PLANS

#### **HIGH PARTICIPATION**

Tap Knowledge experts

#### A WIDER / DEEPER VIEW

Cross enterprise value



### **COGNOS INNOVATION CENTER**





### **Provides Best Practices:**

- Enterprise Planning
- Financial Management
- Strategy Management
- Business Intelligence

www.cognos.com/InnovationCenter



## **BEST-PRACTICE** THOUGHT LEADERSHIP

**AUTOMATION** 

**TRANSFORMATION** 



**DRIVE Best Practices** 

**EXTEND Enterprise-**Wide



PM for **Strategy Execution** 

#### RESEARCH, CASE STUDIES, PUBLICATIONS



**Axson** Sonax



Hope **BBRT** 



Roth **Hackett** 



**Norton BSCol** 

#### **ASSETS, RESOURCES, EVENTS**

**Business Content Customer Forums** 

COGNOS INNOVATION CENTER

for Performance Management™

**Strategy Development Performance Blueprints** 

**MEMBERS AND PEER NETWORK / COMMUNITY** 





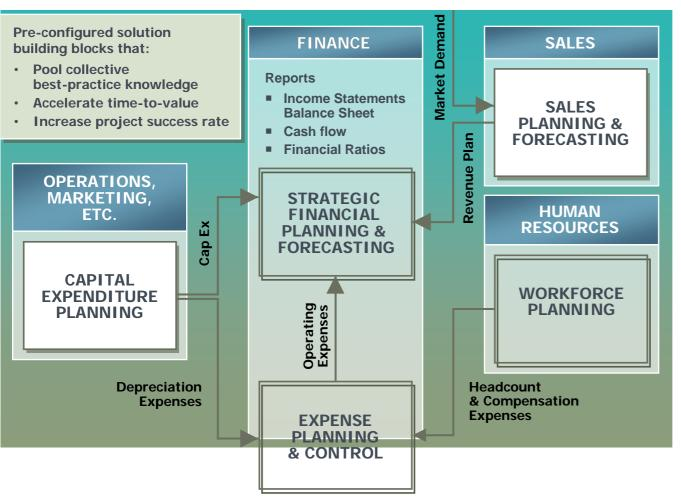




Pizer MANPOWER ...



# Enterprise Planning Performance Blueprints: Functional Solutions



#### **FUNCTIONAL SOLUTIONS**

- Strategic Financial Planning & Forecasting
- Strategic Long Range Planning
- Risk Analysis
- Sales Planning & Forecasting
- Sales Compensation Planning
- Workforce Planning
- Expense Planning & Control
- Allocations
- Capital Project Planning
- Discretionary Capital Expenditure
- Initiative Planning



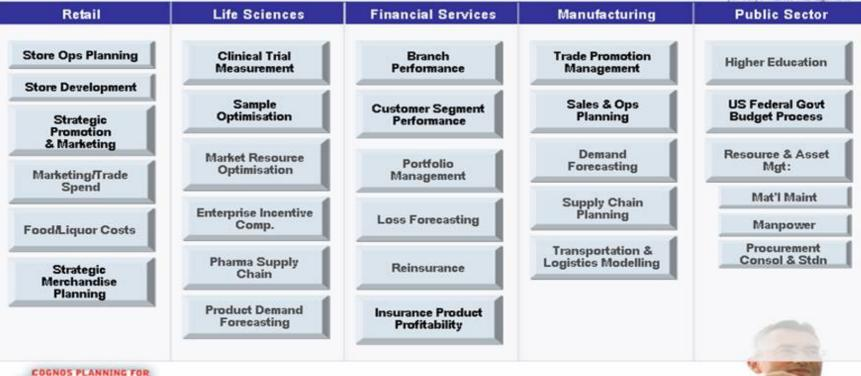
# **Industry Blueprints**

### **Industry Blueprints**

for Performance Management **Public Sector Higher Education US Federal Govt Budget Process** Resource & Asset Migrt: Mat'l Maint Manpower

COGNOS INNOVATION

CENTER



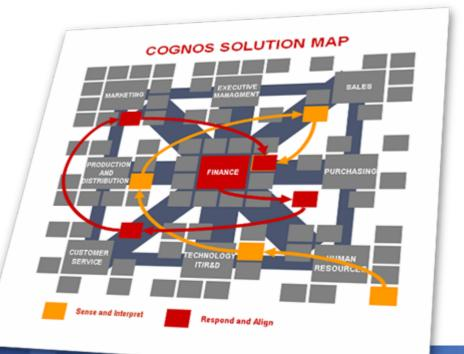


### **EXTEND Enterprise - Wide**

AUTOMATION ------ TRANSFORMATION ------



- Model the whole business
- Link operational plans to financial plans
- Increase forecast reliability
- Performance Blueprints accelerate implementations





# ADVANCE PERFORMANCE MANAGEMENT

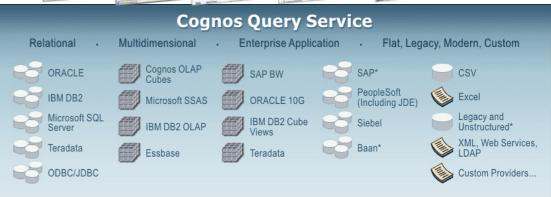
#### **AUTOMATION**

#### TRANSFORMATION -




- Set goals, make plans, and measure progress
- Reporting must cross all time horizons
- Eliminate fragmentation
- Eliminate latency
- Information you can rely on
- High participation
- Reduced cost of ownership
- Position Finance as business partner






### Financial Performance Management: A Specialized View





## Performance Management is Relevant Across the Enterprise





# IBM Cognos 8 Performance Management System Open, enterprise-class platform to optimize business performance

PERFORMANCE SOLUTION

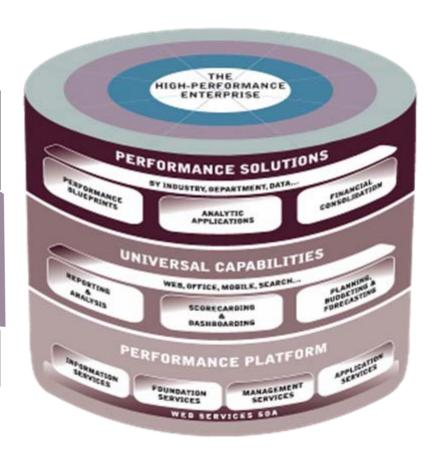
# **Solutions Based on Best Practices**

**UNIVERSAL CAPABILIT** 

Complete, Consistent View Anytime, Anywhere

PERFORMANCE SYSTEM PLATFORM

**Enterprise-Class Platform** 



## 簡報大綱

- 績效管理(PM)簡介
- IBM COGNOS 8 BI 商業智慧簡介
- IBM COGNOS FPM 財務績效管理簡介
- ■產品功能展示



### IBM Software Group

謝謝