<u>TRM</u>

Dr. Bruce Powel Douglass

Chief Evangelist IBM Software, Rational



The premier software and product delivery event



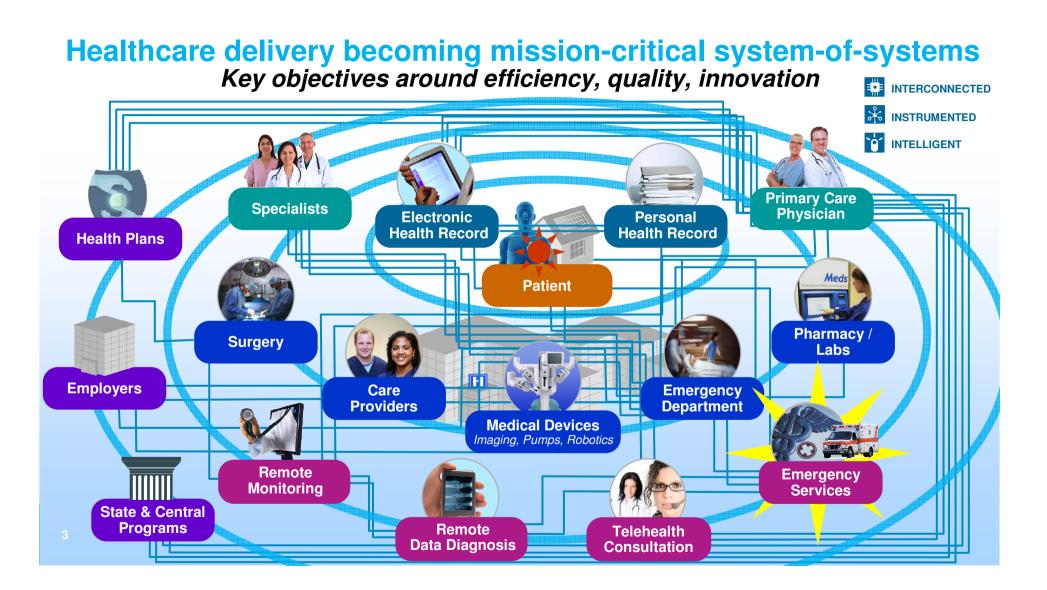
1 Trillion Interconnected **Devices**

Software is the invisible thread enabling systems-of-systems

The difference between SoS and **Enterprise** is greater than between **Enterprise and single-user systems** 10101

010101011101

The premier software and product delivery event



- Heart disease is the leading cause of death
- In 2010, heart disease will cost the U.S. more than \$316 billion
- With congestive heart failure cases, **30–50%** of patients are readmitted within 3 months



1. Implanted medical device generates event that notifies cardiac center





Enabled by:

- 200,000 lines of software code in the device
- Wireless transmissions (alarm signal, data stream from device)
- Monitors and sensors (event duration, thresholds)
- GPS for location of implanted device









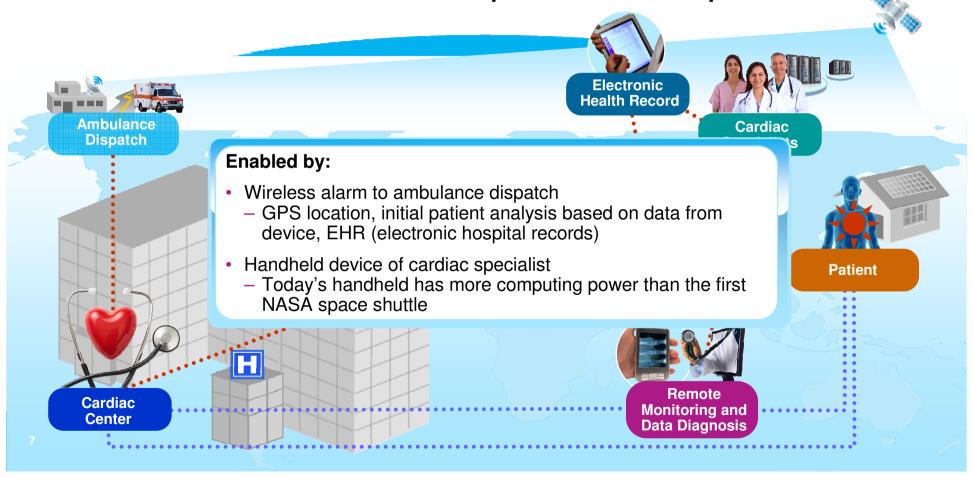
Data Diagnosis

- Patient whose heart has short-circuited has six minutes to live
- National standard is four-minute response time to 90% of all emergencies





2. Cardiac center notifies ambulance dispatch and on-call specialist



3. Ambulance dispatch prioritizes response based on patient criticality, location, ambulance readiness



- Most ambulance services report that only 10% of calls are true life and death situations
- More than 80% of false alarms are due to human error



- Ambulance queuing system analyzes available health, situational data
- Decision support system selects resources (Fire, Air Support, etc.)
- Assign ambulance based on vehicle service readiness, onboard staffing skills





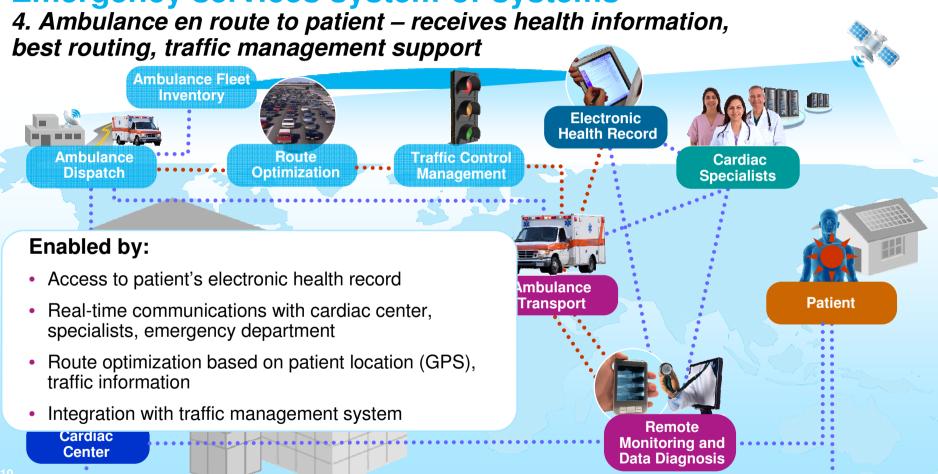




Patient

- There are **8,500 ambulance collisions** per year in the U.S.
- Ambulance transport costs range from \$300–\$700, plus \$10 per mile





5. Ambulance arrives on-site, providing real-time patient information to virtual team (ER, specialists)

Ambulance Fleet Inventory





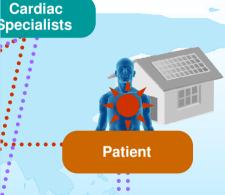


Ambulance Dispatch

 Response time of five minutes doubles the survival rate

Enabled by:

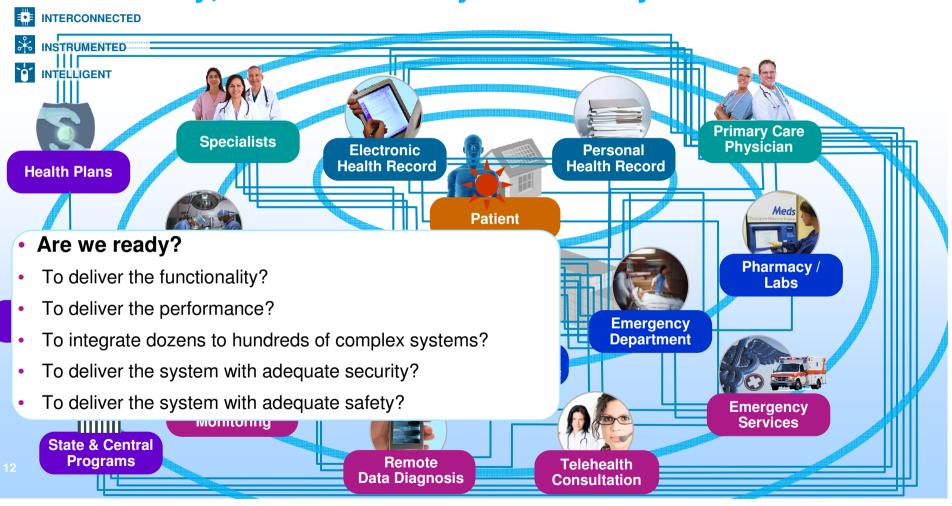
- 50-plus million lines of code in the vehicle
 - -1,000 software components, each with 10 different interfaces
 - 10,000 interfaces to track, update, test, deploy and maintain for the next 15 – 20 years
- Integration with vehicle monitoring system
- Real-time data transfer of patient vitals to virtual team





Cardiac

One industry, thousands of systems-of-systems scenarios

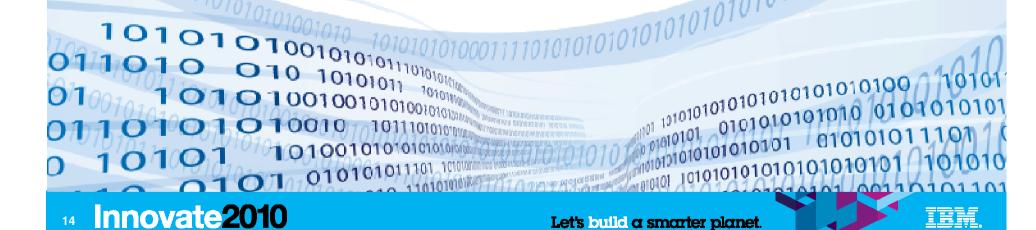


Malware implicated in fatal Spanair plane crash

- msnbc.com August 23, 2010







Traditional engineering approach Measurements based on internal focus may not generate real value

Traditional Software and Systems	Efficiency	Quality	?
 Computer-assisted Prioritization & Advice System 	Meet	Fulfill function	Software flaws or manual errors cause death
 Ambulance vehicle Patient treatment equipments Two-way radio Tail lift, Trauma lighting 	schedule Low cost	specification Achieve non-	 Necessary treatment in transit can save time thus save people's life
 Traffic light preemption remote control 		function quality	Early implementation does not alert pedestrians and may cause more accidents

15 Innovate2010





From the angle of social and fiscal impact

Innovation is part of the delivery process

Systems of Systems with Software threads

- Prioritization & Dispatching
 - Implanted medical devices
 - Cardiac specialist's handhelds
 - · EHR, queuing system, DSS
- · Ambulance vehicle
 - More devices and software for in transit treatment & diagnose
- Traffic control system
 - Displays to alert people
 - · Reconciliation for 2 ambulances
 - · GPS-enabled preemption



- Integrate info from devicesPeople are part of systems
- Decision support with accumulated knowledge
- Cardiac center & EMD
- Accurate info collection
- •Triage, Assist layperson
- •Dispatch ambulance

Smarter and flexible ambulance configured with various capabilities

Treatment on scene & in transit according to situation

Integrating emergency medical services systems with Intelligent Transportation System

Fast route, less congestion
Awareness of pedestrians
Conflict resolution

Emergency medical services outcomes

2X survival rate

- 5 min response
- Reduce false alarmsGolden hour

Reduce ambulance collisions

16 Innovate2010



From the angle of social and fiscal impact

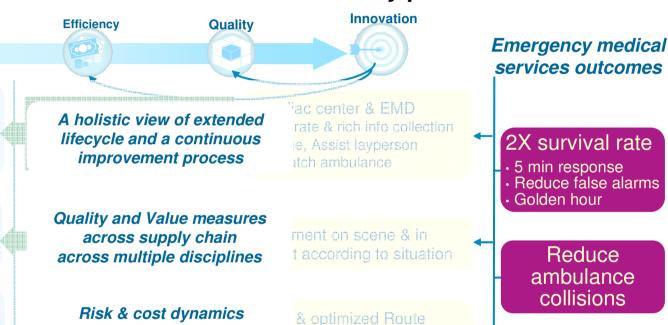
Key elements to map economic measurements to delivery process metrics

Uncertainty in satisfaction

Variance in estimate

Systems of Systems with Software threads

- Prioritization & Dispatching
 - Implanted medical devices
 - Cardiac specialist's handhelds
 - EHR, queuing system, DMSS
- Ambulance vehicle
 - More devices and software for in transit treatment
- Traffic light preemption
 - Displays to alert people
 - Reconciliation for 2 ambulances
 - GPS-enabled preemption



17 Innovate 2010

Let's build a smarter planet.

Conflict resolution

eness of pedestrians



Efficiency & quality measurement paradigm shift

from Conventional Engineering to Software and System Econometrics

Conventional Engineering **Approach**

- Precise specification or plan
- Waterfall model management
- Function & non-function quality
- Traditional "plan and track" PM techniques



Software & System **Econometric Approach**

- A holistic view of extended lifecycle and a continuous improvement process
- Quality and Value measures across supply chain across multiple disciplines
 - Risk and cost dynamics Uncertainty in satisfaction Variance in estimate

- Integrated delivery platform
 - Improved value delivery across multiple disciplines
 - Real time data
- Continuous improvements
 - Measure and steer
- Incremental approach
 - Monetization along the way
 - **Honest progress insights**



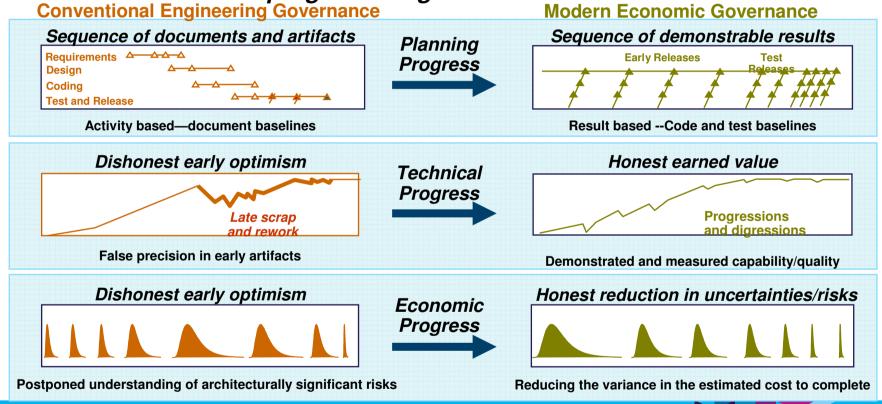






Software & systems econometrics – incremental approach

Core metrics for honest progress insight

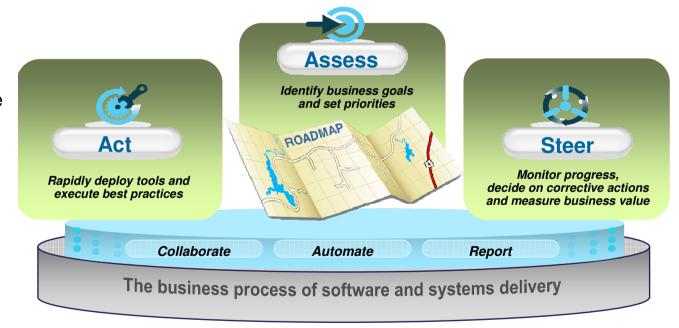


Software & Systems Econometrics - Measured Improvement

Drive business innovation through measured & continuous process improvement

Captures over 10 years of Rational experiences in incremental adoption

- Used in over 80 IBM agile projects
- Used in conjunction with RUP, Harmony, XP, Scrum and other processes
- Demonstrated in the Rational Executive Dashboard

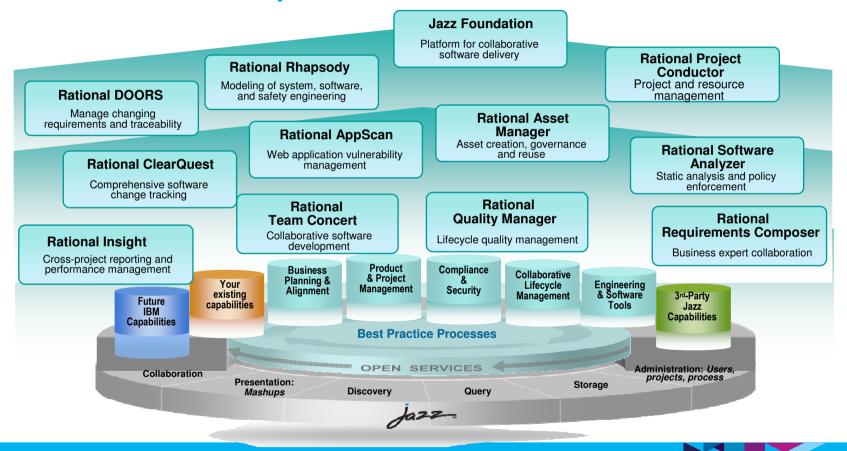


20 Innovate2010





Jazz Platform and Capabilities





IBM client results - Gain efficiency in development & production

Collaboration and automation driven by standardization to reduce cost, and drive more predictable, measurable outcomes

"Reduced product development time by 60% – from five months to two months"

"Reduced development costs by 25%, reduced development time by a factor of 10" "Reduced project overrun costs 20% by making project deliveries more repeatable and predictable"

"Achieved 30% productivity gain on global projects"



On-Time Delivery Risk Fixed and Variable Costs Process Adoption

Staffing Variance

Technical Debt

Schedule Fidelity

Productivity

Project Velocity

Burn-down

STANDARDIZE, MEASURE AND IMPROVE

Cloud Deployment

Open and OSLC Specs

C/ALM Adoption

Project Management Application Security

Jazz

IBM client results - Improve product quality & flexibility

Deliver more perceived value at lower cost of ownership

"Six-fold increase in targeted promotion effectiveness, more than 95% reduction in time and cost of developing new promotions"

"Achieved 50% reuse of services"

"Saved more than \$25 million in defects, plus \$7 million a year in defect avoidance"

"Improved insight is helping managers improve predictability and mitigate business risk"





STANDARDIZE, MEASURE AND IMPROVE

Change Management Modeling and Design Asset Management Quality Management Security and Compliance

Ja22_

23 Innovate2010



IBM client results - Drive new value and faster innovation

Reduce financial, market and organizational risks – make innovation through software the driver of opportunity

"Saved \$20 million by finding and avoiding risk in the consolidation of merchandising operations"

"Improved fuel economy 60 – 70%, according to EPA, 40% reduction in CO2 emissions"

"Regulators removed industry-standard 15% 'risk premium,' providing competitive advantage"

"Recovered £10 million in costs by using enterprise planning to optimize IT landscapes and processes"

Innovation

New Product ROI ROA R&D Margin Risk-Value Ratios
Operational and Maintenance Ratios
Asset Reuse Velocity Time to Value Customer Share of Wallet

STANDARDIZE, MEASURE AND IMPROVE

Enterprise Architecture Portfolio Management Product Management

Business Analytics Requirements Management

Ja22

What we do - Jazz.net

Agile planning – half month iterations

Agile development

Free RTC developer licenses

Rational Team Concert is now more affordable for small teams

Top rating for Rational Team

One tool for collaboration

Bugs, source control, planning,

Agile response to requests in the next iteration

Community drives faster adoption of our products

IBM Rational Team Co earns top rating

IBM Rational has the best current offering ac the The Forrester WaveTM: Agile Developme

Management Tools, Q2 2010 (May 2010). IBM, rocusing on collaborative development, adds strong project

management and analytics.

Managing quality

reporting, and more

Raising the bar

Concert

25 Innovate2010







Econometrics: a discipline to optimize software delivery processes towards continuously measured innovation

Systematic management for desired outcomes and failure avoidance

- Quantify emerging opportunity and risk
- Manage new collaborators in value chains
- Design for flexibility and extensibility
- Configure for multiple, diverse linkages
- Deliver perceived quality sustainably



Quantify value measures, and tie to fiscal and societal impact – monetize!



www.ibm/software/rational

© Copyright IBM Corporation 2010. All rights reserved. The information contained in these materials is provided for informational purposes only, and is provided AS IS without warranty of any kind, express or implied. IBM shall not be responsible for any damages arising out of the use of, or otherwise related to, these materials. Nothing contained in these materials is intended to, nor shall have the effect of, creating any warranties or representations from IBM or its suppliers or licensors, or altering the terms and conditions of the applicable license agreement governing the use of IBM software. References in these materials to IBM products, programs, or services do not imply that they will be available in all countries in which IBM operates. Product release dates and/or capabilities referenced in these materials may change at any time at IBM's sole discretion based on market opportunities or other factors, and are not intended to be a commitment to future product or feature availability in any way. IBM, the IBM logo, Rational, the Rational logo, Telelogic, the Telelogic logo, and other IBM products and services are trademarks of the International Business Machines Corporation, in the United States, other countries or both. Other company, product, or service names may be trademarks or service marks of others.