

USING TEXT ANALYTICS TO IMPROVE THE BOTTOM LINE

Nick Singh Kandola
DIRECTOR FOR TRANSFORMATION



Agenda

- About HHFT
- Text Analytics The new world
- Text Analytics and NHS Coding
- Predicted benefits
- Future plans



Our organisation

- One hospital service across multiple localities
- Delivering services as close to peoples' homes as possible
 - Three hospitals (BNH, RHCH, AWMH)
 - Community hospitals
 - GP surgeries
 - Locality facilities
- 500,000 Outpatient Appointments
- 800 Inpatient beds
- Turnover £300m+
- Looking to build new Critical Treatment Hospital





HHFT Architecture

Cognos BI Reports and Dashboards

IBM DB2 Data Warehouse

IBM Datastage ETL

Business Information/ Information and Data Quality Analysts

Data Warehouse Analyst

Source Systems

ETL Developer

Business Intelligence/
IT Department
External System Suppliers

ED Dashboard













Jun 2014

All Patient Types

All Arrival Modes

All Attendance Categories

All Attendance Disposals

All Age Groups on Arrival

All Sites

ED Dashboard



Waiting Times

 Average Wait Times

 Average Wait

 Arrival to Treatment
 Arrival to Conclusion

 Time in ED

 0 to 1 Hour
 0h 21m
 0h 32m

 1 to 2 Hours
 0h 53m
 1h 29m

 2 to 3 Hours
 1h 18m
 2h 31m

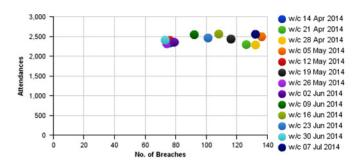
 4 Hours +
 1h 52m
 5h 54m

4 Hour Performance

2,000



4 Hour Breaches Rolling 13 Week Trend





What Is Text Analytics?

...turning unstructured clinical information into actionable insights

...finding nuggets of insight in text data that will improve our services

From Wikipedia:

... a set of linguistic, statistical, and machine learning techniques that model and structure the information content of textual sources for business intelligence, exploratory data analysis, research, or investigation

Text Analytics



- The most explosive data growth is coming from the messiest sources – natural language text, images, videos, audio and sensors that are often in unpredictable environments. This data is expected to grow by 800 percent over the next five years.
- In order to arrive at the depth of understanding, accuracy, and transparency they need from their analytics environments, healthcare organizations will need to integrate unstructured data into this analysis. IDC Health Industry Insights
 June 2012

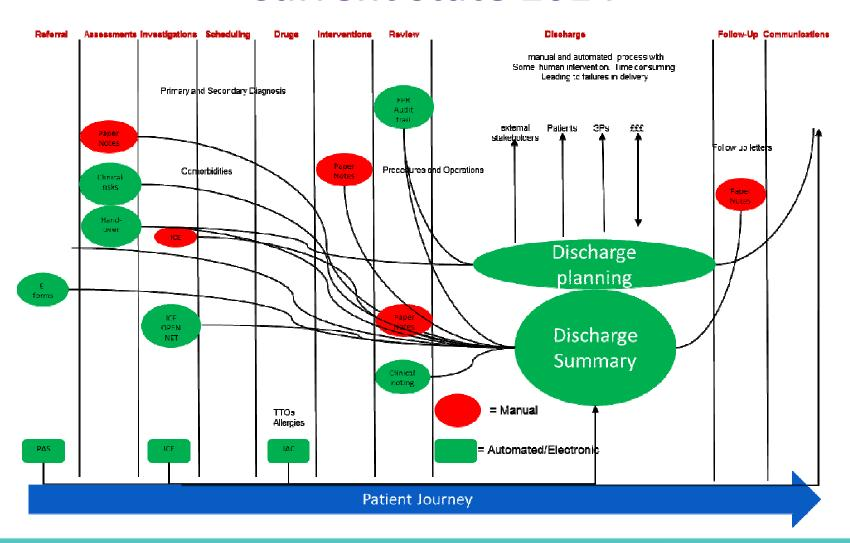


Why is analytics becoming even more important now?

- Much more clinical and operational data is being created and captured because of the use of EPR technology (structured)
- Much more unstructured data is being captured and stored because of the shift to Paperless NHS as well as using single EPR to access all systems, handover notes, discharge summaries, patient experience

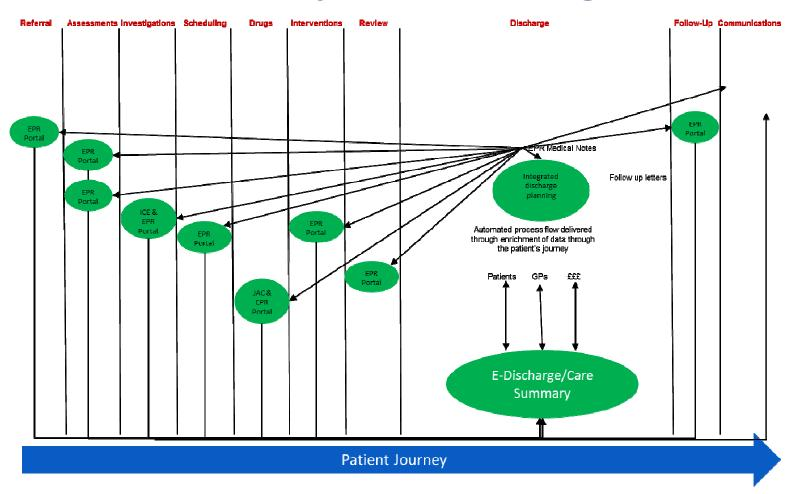


Current state 2014



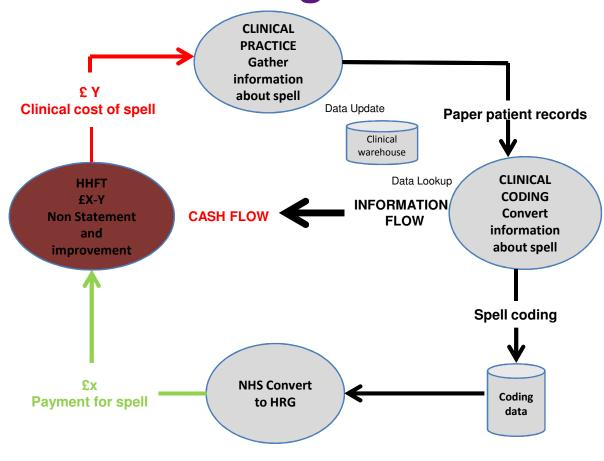


2015-18 Paperless through EPR



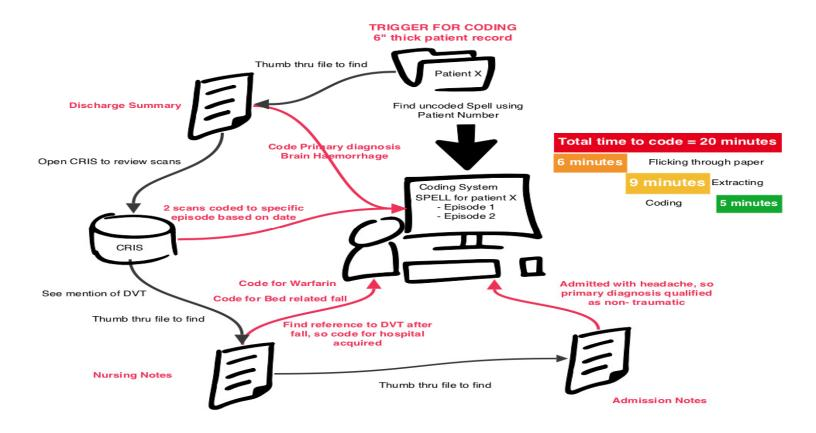


Clinical Coding and its role within the Trust



- HRG payments are calculated to cover the cost of clinical practice, the overheads of facilities and utilities with some margin for investment in improvement programs
- Where coding is based on incomplete or poorly recorded clinical records, the Trust may not recover all available revenues, starving the Trust of funds for improvement, and potentially impacting clinical budgets
- Incomplete or inaccurate coding affects everyone who analyses this data, from HHFT strategists to W.H.O







Electronic Patient Record

Situation

Background

Assessment

Care **Recommendation**

Medical **Recommendation**

Decreased mobility, increased urinary frequency

Lymphoma, asthma, htn, Type 2 dm

LA qds poc

Self-caring and mobile

Continue antibiotics, stop smoking

There are many SBARR records for each patient spell Typically one record is made per patient per shift.



Proof of Concept Objective

- To determine if Text Analytics technology applied to EPR records could add value to the medical coding process.
- Could co-morbidities be automatically identified?
- How accurate would these be compared to manual approaches?
- How suitable is the data in the EPR for coding purposes?
- What insight can be gained into the general applicability of Text Analytics technology to the trust?



Proof of Concept Exercise

- 141,595 SBARR records analysed covering a 71 day period.
- The records comprised 22,126 individual patient episodes
- Attempted to automatically identify the following co-morbidities.
 - Asthma
 - COPD
 - COPD
 - Diabetes Type I
 - Diabetes Type II
 - Diabetes Unspecified
 - Hypertension
 - Pulmonary Hypertension
 - Smoker
 - Ex-smoker
- Attempted to identify where any high cost drugs were used.



POC Result

- Yes we think so.....
 - More accurate clinical coding
 - Less need to chase paper through automation
 - 10% of co-morbidities seen in EPR- not in Case notes
 - Flexible, can search for any concepts



Challenges

- Identify Type I, Type II and unspecified type diabetes from the multitude of combinations of words and grammar used.
- Variants of words for diabetes seen in the records

diab	diabectic	diabete	t1dm
diabetec	diabeteic	diabetes	idd
diabetic	diabetics	diabeties	dmt2
diabetis	diabtes	diabtetic	niddm
dm	dmt1	iddm	t2dm

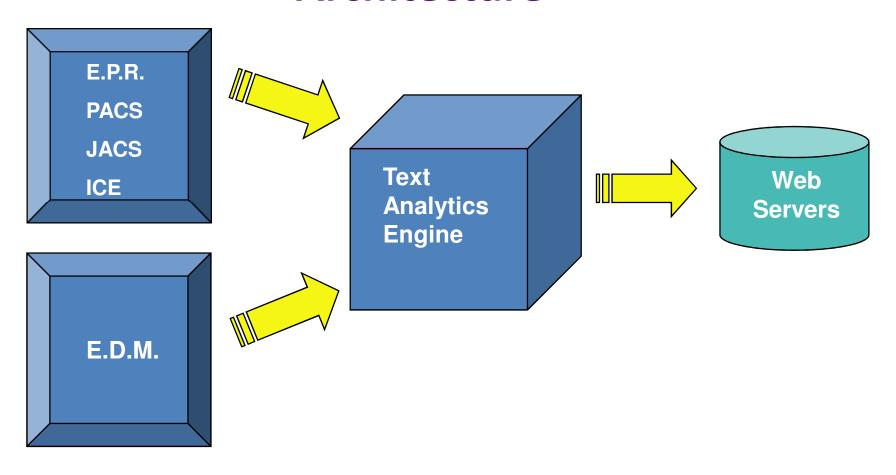


Text Analytics Production Solution

- To be able to reduce the time of data collection by 50% by using Text Analytics solution (from 15mins to 7.5mins per episode)
- To improve quality of coding by increasing the amount and quality of clinical information
- To optimise Trust income through improved quality of coded data – monthly internal audits within "fix-freeze regime".
 Opportunity of £300k+ p.a identified in benchmarking.
- Integrated ICD-10 web based dictionary



Architecture





Benefits

- Enable coders to quick access to relevant clinical information powerful engine to capture information from relevant applications spell based
- Timely coding up to 72 hours after discharge c.f 10 days behind
- Ability to easy access to patient's medical history co-morbidities, continuity of treatment (chemotherapy patients, pain clinic, rheumatology)
- Avoiding of ambiguity of clinicians' handwriting
- Developing and improvement of "coder-clinician" collaboration
- Allowing as regular quality self control as internal audits
- Supports optimization of coding data through value of clinical information – quality of Dr Foster data
- Identify HCD (High Cost Drugs) generic v trade names



Going forward

- Using Text Analytics for Patient Relationship Management
- More sources of data
- Alignment with Paperless journey
- Considering IBM Blue
- Rollout Cognos mobile solutions