

Business Analytics Live 2012 - IBM

Gary Seaman Head of Business Analytics



Speed date with Medway Youth Trust

Get to know Medway Youth Trust in 60 seconds



SPEED DATE WITH



We are a 4 year old non-profit charity dedicated to improving the life chances of young people

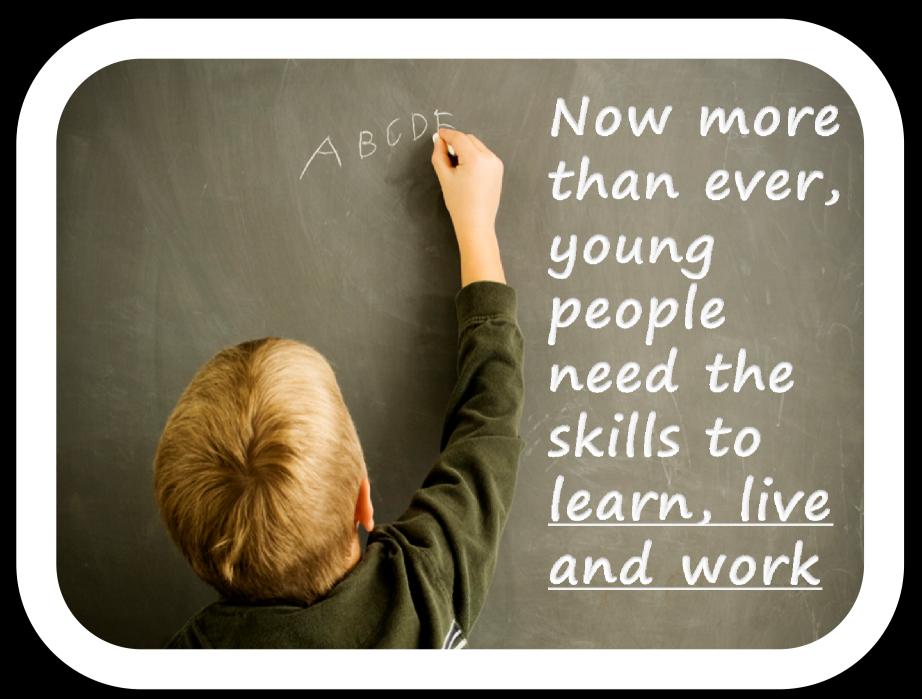


We work each year with

24,768 young people

in a 192 km²area

30km south east of London





So we provide information, advice and guidance

through
personal 1:1
support &
group
programmes

That build... CONFIDENCE ASPIRATION SKILLS KNOWLEDGE and **OPPORTUNITIES**



So we help them face up to their problems



Young people's voices are loud, clear and HEARD

of our charity Trustees are aged 16-18 years



partnership can-do approach our partners and funders say we are OUTSTANDING at communication creativity

volunteers

We have enjoyed our date, it's been really nice to meet you. We hope this is the start of something exciting...



www.medwayyouthtrust.org.uk





Small Project Team:



- Data Quality Manager
- •CEO
- Business Manager

46 x Fte staff £2.1m turnover

Project Resources:

- •22 days IBM Consultancy
- •IBM SPSS Modeler
- •57 week Project
- •€123,000 in total



BI excellence is possible with limited resources, a focus on social outcomes and in a small organisation!

Number of young people aged 16 24 in England unemployed?

Impact in later life for those who spent time unemployed when young?

depression

reduced earnings

unemployment

The lifetime costs to the UK taxpayer of the 2008 and holbyed youth cohort?

poor health



Why, when so much in their lives is the same, does one young person become Unemployed whilst their next door neighbour has gone to College?

STRUCTURED DATA

Age
Gender
Ethnicity
Postcode
Support Levels
Vulnerable Groups

UNSTRUCTURED DATA

Interactions:

Intervention recording Text Messages/Email Action Plans S139a Reviews

UNSTRUCTURED DATA

Attitudinal:
Opinions
Preferences
Needs
Desires

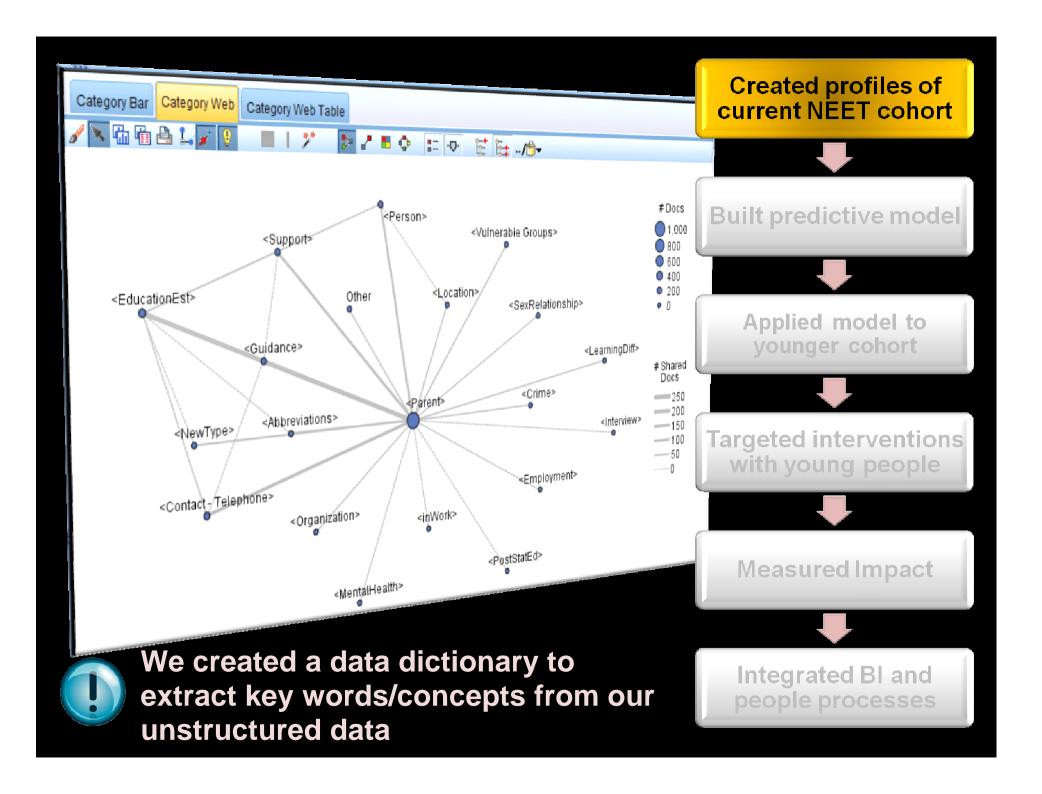
UNSTRUCTURED DATA:

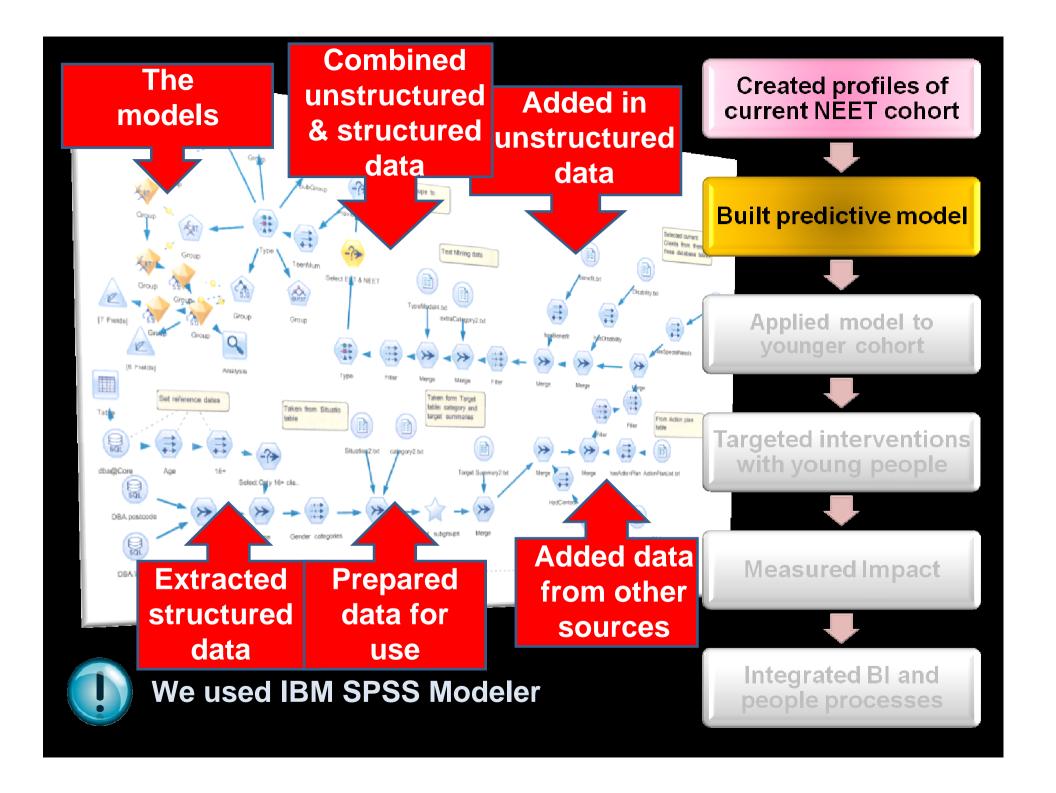
Behavioural:

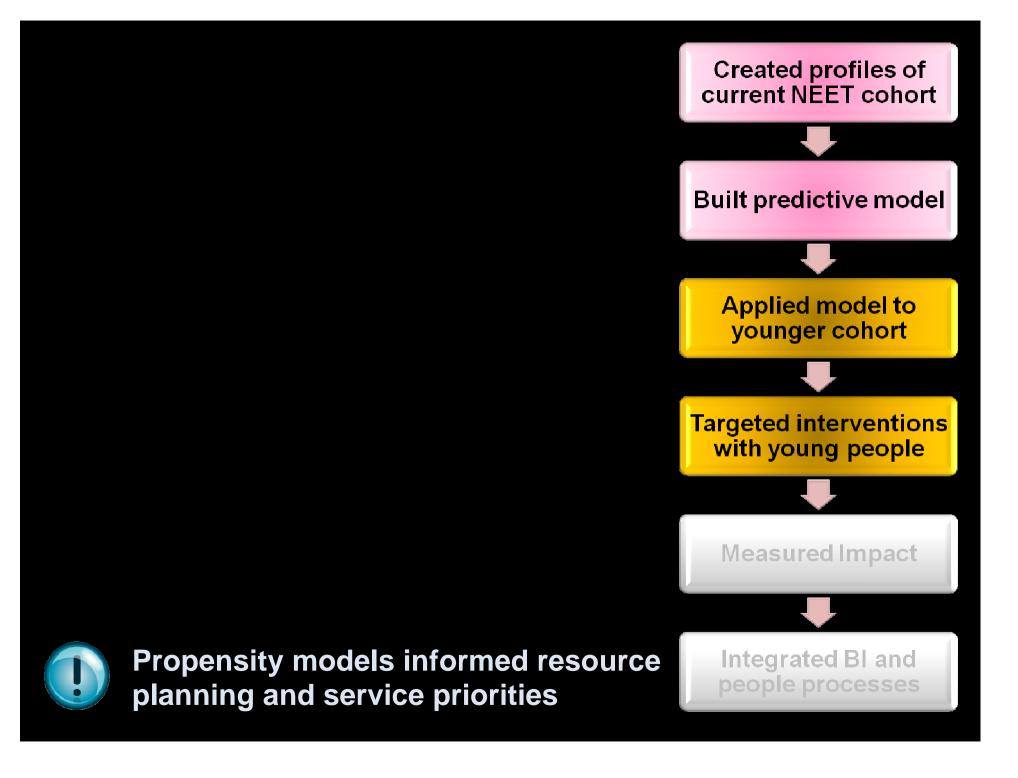
Attendance
Number of Interventions
Destination History
Exam History



Unstructured data – we had 175,000,000 words we were not using before this project







YEAR ONE IMPACT

52% with positive outcomes

29% college
7% work
7% training
6% school
3%
apprenticeships

Created profiles of current NEET cohort



Built predictive model



Applied model to younger cohort



Targeted interventions with young people



Measured Impact



Integrated BI and people processes

732
young
people
with
>70%
propensity
risk
identified

48% with negative outcomes

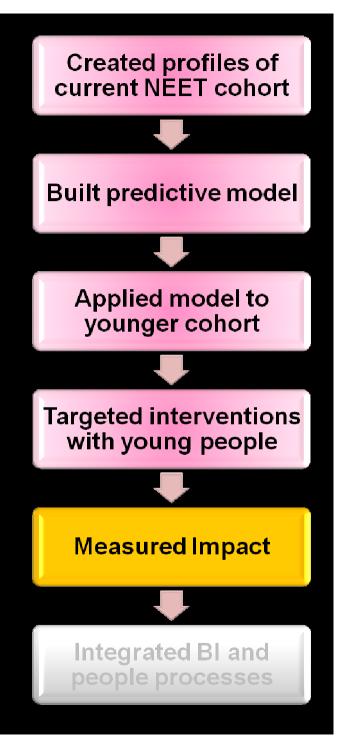
4% custody 4% not available for work 11% moved away

16% NEET13% Lost contact

Impact:

Process assessment by IBM:

- •Model currently has 83.2% accuracy against historical data, suggesting high degree of validity for real-world predictions
- •77% improvement in accuracy of identification of young people at risk
- •Reduces time for reviewing records and identification by 250%





Other future dimensions:

Preventative approaches...

- Post 16, FE and HE drop-out
- Teenage Pregnancy
- Offending Behaviour
- Exclusion
- Troubled families prevention



Aspiration based approaches...

- Predicted grades & School Choices
- Destination progression

Professional challenge approaches...

- Soft outcomes measurement (link to PBR contracts)
- Austerity cuts management

Award Winning Concept:

Winner of the Gartner EMEA Business Intelligence Excellence Award in 2012

Gary Seaman | Head of Business Analytics gary.seaman@hiddenpatterns.co.uk

