WebSphere  $^{\ensuremath{\mathbb{R}}}$  Application Server V4.0.1 for z/OS and OS/390



## Migration

WebSphere  $^{\ensuremath{\mathbb{R}}}$  Application Server V4.0.1 for z/OS and OS/390



## Migration

#### Note

Before using this information and the product it supports, be sure to read the general information under Appendix B, "Notices", on page 177.

#### Fifth Edition (July 2003)

This is a major revision of GA22-7860-03.

This edition applies to WebSphere Application Server V4.0.1 for z/OS and OS/390 (5655-F31), and to all subsequent releases and modifications until otherwise indicated in new editions.

The most current versions of the WebSphere Application Server V4.0.1 for z/OS and OS/390 publications are at this Web site: http://www.ibm.com/software/webservers/appserv/zos\_os390/

© Copyright International Business Machines Corporation 2000, 2003. All rights reserved. US Government Users Restricted Rights – Use, duplication or disclosure restricted by GSA ADP Schedule Contract with IBM Corp.

### Contents

Figures v
Tables
About this book       ix         Who should read this book       ix         Where to find related information, tools, and         supplements       ix         How to send your comments       x
Summary of changes
Part 1. General migration considerations 1
Chapter 1. Migration overview
Chapter 2. Migration roadmap7WebSphereV3.02SE or V3.5SE to WebSphere V4.0.1summary7WebSphere V4.0 to WebSphere V4.0.1 summary8WebSphere AE to WebSphere V4.0.1 summary9Summary of SE V3.02, SE V3.5, V4.0, and V4.0.1WebSphere Application Server characteristics and functional differences9
Part 2. Migrating from WebSphere V3.02SE or V3.5SE to WebSphere V4.0.1
Chapter 4. Preparing to install the WebSphere for z/OS V4.0.1 runtime 21 Choosing mountpoints for WebSphere V4.0.1 21 Creating version specific mountpoints to move WebSphere V3.02SE for coexistence with V4.0.1 21 Creating version specific mountpoints to move WebSphere V3.5SE for coexistence with V4.0.1 22 Determining system requirements for WebSphere V4.0.1

### Chapter 5. Installing the WebSphere Application Server V4.0.1 for z/OS and OS/390 runtime . . . . . . . . . . . . . . .

OS/390 runtime			. 25
Installing the WebSphere V4.0.1 runtime.			. 25
Related and useful information	•		. 26

## Chapter 6. Migration considerations for new and changed function in

WebSphere V4.0.1	1	27
Operating system and database requirements		28
Process/execution model differences		32
Application assembly and deployment differences		35
WebSphere HTTP session state database repository		37
Security mechanism		39
Common Connector Framework support		42
Accessing CICS		44
Accessing IMS		47
Accessing DB2 for OS/390 through JDBC V2.0		
Standard Extension DataSource APIs		50
JRas support		53
J2EE services for Web applications		55
RunAs		56

#### Chapter 7. Migrating existing WebSphere V3.02SE and V3.5SE

applications to WebSphere V4.0.1 57
Background on migration.
Migration scenarios for applications running on
WebSphere Application Server for z/OS and OS/390
for z/OS or OS/390 Standard Edition
Chapter 8. Removing WebSphere
V3.02SE or WebSphere V3.5SE 61
Part 3. Migrating from WebSphere
V4.0 to WebSphere V4.0.1 63
Chapter 9. Differences between
WebSphere for z/OS V4.0 and
WebSphere for z/OS V4.0.1 65
webSphere for 2/05 v4.0.1
Chapter 10. Overall migration tasks to
go from WebSphere for z/OS V4.0 to
WebSphere for z/OS V4.0.1 69
Gathering the appropriate information
Migrating your runtime from WebSphere for $z/OS$
V4.0 to WebSphere for z/OS V4.0.1
Exploiting new function in V4.0.1
Upgrading applications that are already installed in
a WebSphere for z/OS J2EE server

### Chapter 11. New function in

Ι

WebSphere for z/OS V4.0.1	. 73
WebSphere V4.0.1 Release Summary	. 73
Accessibility	. 75
Accessibility	. 76
Buffer limits	. 77
Classloader diagnostics	. 78
Classloader diagnostics	
Transport Handler	. 81
Client container	
Concurrency control management	. 85
Container Managed Persistence (CMP) Connection	n
and Prepared Statement Pooling	. 87
and Prepared Statement Pooling	. 88
Custom user registry	. 91
Custom user registry	. 95
Distributed exceptions	99
Distributed exceptions	103
HTTP and HTTPS Transport Handlers	105
HTTP and HTTPS Transport Handlers JAVA Mail/JAVA Beans Activation Framework .	107
Java Message Service (JMS).	109
Java Naming and Directory Interface (JNDI)	. 107
caching	. 111
caching	. 111
Maintaining session data in a DD2 database	. 112
Modify command	. 115
Peer restart and recovery	. 117
RunAs.	
RunAs.         . <td></td>	
SMF recording: Support of EJB container	. 124
SMF recording: Support of WebContainer	. 125
SQLID for managed datasources	. 127
TDBM database for LDAP	. 129
TDBM database for LDAP	. 131
Trust association intercentor support	
Trust association interceptor support Type 4 JDBC Connectors in WebSphere for z/OS	. 155
VA 0.1	. 137
V4.0.1	. 137
Web: Application Assembly tool WebSphere	. 157
Application and XDD support	. 141
Application and XDD support	
Web Security conaborator	
Web Security	. 145
WebSphere plug-ins for Web servers Support.	. 147
WebSphere for z/OS-supported connectors	. 151
WebSphere Studio Application Developer Integration Edition support for z/OS Connectors	155
integration Edition support for 2/05 Connectors	. 155

|

### 

### 

z/OS V4.0.1
Understanding database differences between
WebSphere AE and WebSphere for z/OS and
OS/390
Considerations when moving DB2 Universal
Database (UDB) applications to DB2 390 160
Understanding differences in specification levels
and programming interfaces between WebSphere
AE and WebSphere for z/OS and OS/390 162
WebSphere differences within the J2EE 1.2
specification level
WebSphere differences outside the J2EE 1.2
specification level
Moving applications from an AE 3.5x level to
any WebSphere 4.0.x product
Moving applications from an AE 4.0.x level to a
WebSphere for z/OS 4.0.1 product
Managing connectivity to IMS and CICS
applications between WebSphere AE and
WebSphere for z/OS and OS/390
Moving WebSphere AE platform applications with
the Application Assembly tool to WebSphere for
z/OS and OS/390
Managing JVM differences between AE and
WebSphere for $z/OS$ and $OS/390$
Migrating user registry mappings from WebSphere
Advanced Edition
Appendix A. Migration Considerations 169
Migrating from V3.5 SE .         .
Migrating from JDK 1.1x to SDK 1.3
Setting runtime properties
Setting Session properties
Accessing services
Appendix B. Notices
Examples in this book
Programming Interface information
Trademarks         . <th.< td=""></th.<>
Indentarko
Glossary
Glossary

### Figures

### Tables

Ι

1.	Specification and functional differences between
	WebSphere for z/OS releases
2.	Summary of SE V3.02, SE V3.5, and
	V4.0/V4.0.1 J2EE server characteristics, for
	migration purposes
3.	Specification and functional differences
	between WebSphere Application Server
	V3.02SE, V3.5SE, and V4.0.1
4.	Process/execution model comparison
5.	Application assembly and deployment
	comparison
6.	comparison
	State database repositories
7.	Security mechanism comparison
8.	Common Connector Framework comparison 43
9.	Accessing CICS comparison
10.	Accessing IMS comparison
11.	Accessing DB2 for OS/390 through JDBC
	comparison
12.	Migration tasks
13.	Checklist of roles and potential migration
	actions
14.	Differences between WebSphere for z/OS V4.0
	and V4.0.1
15.	Customization dialog decisions
16.	Summary of WebSphere updates for
	WebSphere Application Server V4.0.1 for z/OS
	and OS/390
17.	Accessibility migration tasks
18.	Batch compiling of JSPs migration tasks 76
19.	Buffer limits migration tasks
20.	Classloader diagnostics migration tasks 79
21.	Client container migration tasks
22.	Concurrency control management migration
	tasks
23.	Customization panels migration tasks 89
24.	Custom user registry migration tasks 93
25.	"Direct Deployment Tool/390fy" migration
	tasks

26.	Distributed exceptions migration tasks	102
27.	Dynamic fragment caching migration tasks	104
28.	HTTP and HTTPS Transport Handler	
	migration tasks	106
29.	JAVA Mail/JAVA Beans Activation	
	Framework migration tasks	108
30.	Java Message Service (JMS) migration tasks	110
31.	Java Naming and Directory Interface (JNDI)	
	migration tasks	111
32.	Maintaining session data in a DB2 database	
	Migration Tasks.	113
33.	Classloader diagnostics migration tasks	116
34.	Multiple nodes in a sysplex migration tasks	118
35.	Peer restart and recovery migration tasks	121
36.	RunAs migration tasks	122
37.	SMF recording: Support of EJB container	
	migration tasks	126
38.	SMF recording: Support of WebContainer	
	migration tasks	128
39.	Creating a TDBM database for LDAP	132
40.	Classloader diagnostics migration tasks	134
41.	Using Type 4 JDBC Connectors with	
	WebSphere for $z/OS$ V4.0.1 migration tasks	137
42.	Warm start migration tasks	140
43.	Web: Application Assembly tool WebSphere	
	Application and XDD support migration	
	tasks	142
44.	Security collaborator migration tasks	144
45.		145
46.	Web security	
	tasks	148
47.	IBM WebSphere plug-in for Web servers	
	support migration tasks	150
48.	CICS and IMS RRS-compliant connectors	
	migration tasks	153
49.	"WebSphere Studio Application Developer	
	Integration Edition support for z/OS	
	Connectors" migration tasks	156
	-	

### About this book

This book describes migration procedures for WebSphere for z/OS.

**Note:** The full product name is "WebSphere Application Server V4.0.1 for z/OS and OS/390", hereafter referred to in this text as "WebSphere for z/OS".

#### Who should read this book

This book is intended for those migrating to WebSphere for z/OS from the following WebSphere Application Server products:

- WebSphere Application Server V3.02 (Standard Edition feature) for OS/390 (V3.02SE)
- WebSphere Application Server V3.5 Standard Edition for OS/390 (V3.5 SE)
- WebSphere for z/OS V4.0
- WebSphere Application Server Advanced Edition V4.0 (V4.0 AE)
- It is intended for system programmers, security administrators, network administrators, or database administrators who will be migrating the WebSphere runtime from one release to another.
- It is also intended for application programmers who fulfill the tasks defined in the Sun Microsystems Java 2 Enterprise Edition Specification V1.2 for the roles of Application Component Provider, Application Assembler, and Deployer. For details about those roles and associated responsibilities, refer to the Sun Microsystems J2EE specification, which is available at: http://java.sun.com/

### Where to find related information, tools, and supplements

This is a list of books that are in the WebSphere for z/OS library. They can be found by accessing the following Web site:

http://www.ibm.com/software/webservers/appserv/zos\_os390/library/

- WebSphere Application Server V4.0.1 for z/OS and OS/390: Program Directory, GI10-0680, describes the elements of and the installation instructions for WebSphere for z/OS.
- WebSphere Application Server V4.0.1 for z/OS and OS/390: License Information, LA22-7855, describes the license information for WebSphere for z/OS.
- WebSphere Application Server V4.0.1 for z/OS and OS/390: Installation and *Customization*, GA22-7834, describes the planning, installation, and customization tasks and guidelines for WebSphere for z/OS.
- WebSphere Application Server V4.0.1 for z/OS and OS/390: Messages and Diagnosis, GA22-7837, provides diagnosis information and describes messages and codes associated with WebSphere for z/OS.
- WebSphere Application Server V4.0.1 for z/OS and OS/390: Operations and Administration, SA22-7835, describes system operations and administration tasks.
- *WebSphere Application Server V4.0.1 for z/OS and OS/390: Assembling J2EE Applications,* SA22-7836, describes how to develop, assemble, and install J2EE applications in a WebSphere for z/OS J2EE server.

- WebSphere Application Server V4.0.1 for z/OS and OS/390: Assembling CORBA Applications, SA22-7848, describes how to develop, assemble, and deploy CORBA applications in a WebSphere for z/OS (MOFW) server.
- WebSphere Application Server V4.0.1 for z/OS and OS/390: System Management User *Interface*, SA22-7838, describes the system administration and operations tasks as provided in the Systems Management User Interface.
- WebSphere Application Server V4.0.1 for z/OS and OS/390: System Management Scripting API, SA22-7839, describes the functionality of the WebSphere for z/OS Systems Management Scripting API product.
- WebSphere Application Server V4.0.1 for z/OS and OS/390: Migration, GA22-7860, describes migration procedures for WebSphere for z/OS.

Here are some other WebSphere Application Server books on that Web site that you might find particularly helpful:

- WebSphere Application Server for OS/390 V3.5 Standard Edition Planning, Installing, and Using, GC34-4835, provides information about running the Version 3.5 runtime shipped with the V4.0.1 product within the HTTP Server address space. You can use this configuration if you want to continue running non-J2EE-compliant Web applications in the V3.5 runtime within the HTTP Server address space while migrating to the full WebSphere for z/OS run time.
- Building Business Solutions with WebSphere, SC09-4432

The integrated WebSphere Application Server Advanced Edition and WebSphere Application Server Enterprise Edition InfoCenter includes CORBA (MOFW) information you need to code CORBA (MOFW) components. Go to: http://www.ibm.com/software/webservers/appserv/infocenter.html

For additional WebSphere for z/OS tools and supplements, go to the following Web site and select the download link:

http://www.ibm.com/software/webservers/appserv/zos\_os390/

You might also need to refer to information about other z/OS or OS/390 elements and products. All of this information is available through links at the following Internet locations:

http://www.ibm.com/servers/eserver/zseries/zos/ http://www.ibm.com/servers/s390/os390/

#### How to send your comments

Your feedback is important in helping to provide the most accurate and highest quality information. You can e-mail your comments to: wasdoc@us.ibm.com

or fax them to 919-254-0206.

Be sure to include the document name and number, the WebSphere Application Server version, and, if applicable, the specific page, table, or figure number on which you are commenting.

When you send information to IBM, you grant IBM a nonexclusive right to use or distribute the information in any way it believes appropriate without incurring any obligation to you.

### Summary of changes

I Т Τ 1 I Т I Т I 1 I

Summary of changes for GA22–7860–04 WebSphere for z/OS V4.0.1 as updated, July, 2003, service level W401508
This is the fifth edition of this book. This book contains information previously presented in GA22-7860-03, which supports WebSphere for $z/OS$ . The following changes have been made to this edition:
• The table in Chapter 3, "Specification and functional differences between WebSphere V3.02SE, V3.5SE, and V4.0.1", on page 15 has been updated to be current with the latest support in WebSphere Application Server V4.0.1 for z/OS and OS/390.
• The table in Chapter 9, "Differences between WebSphere for z/OS V4.0 and WebSphere for z/OS V4.0.1", on page 65 has been updated to be current with the latest support in WebSphere Application Server V4.0.1 for z/OS and OS/390.
<ul> <li>"Custom user registry" on page 91 discusses a built-in authentication and authorization mechanism for Web clients.</li> </ul>
<ul> <li>"Migrating user registry mappings from WebSphere Advanced Edition" on page 166 discusses how you can you can manually migrate your mappings to the XML file containing your authorization tables if you previously used a user registry on a WebSphere Application Server Advanced Edition V4 system, and you have already defined security mappings for your enterprise applications.</li> </ul>
Summary of changes for GA22–7860–03 WebSphere for z/OS V4.0.1t as updated, September, 2002, service level W401400
This is the fourth edition of this book. This book contains information previously presented in GA22-7860-02, which supports WebSphere for $z/OS$ . The following changes have been made to this edition:
• The table in Chapter 3, "Specification and functional differences between WebSphere V3.02SE, V3.5SE, and V4.0.1", on page 15 has been updated to be current with the latest support in WebSphere Application Server V4.0.1 for z/OS and OS/390.
<ul> <li>In "Accessing DB2 for OS/390 through JDBC V2.0 Standard Extension DataSource APIs" on page 50 a new optional entry field on J2EE datasource definitions that allows specification of an SQLID is introduced</li> </ul>
• The table in Chapter 9, "Differences between WebSphere for z/OS V4.0 and WebSphere for z/OS V4.0.1", on page 65 has been updated to be current with the latest support in WebSphere Application Server V4.0.1 for z/OS and OS/390.
<ul> <li>"Batch compiling JSPs" on page 76 discusses an IBM enhancement to JSP support. WebSphere for z/OS provides a batch JSP compiler tool called the JspBatchCompiler tool. Use this tool to batch compile your JSP files.</li> </ul>
<ul> <li>"Classloader diagnostics" on page 78 helps you diagnose and correct errors related to class loaders and application packaging. WebSphere for z/OS now issues new error or warning messages for reporting specific conditions related to</li> </ul>

loading application classes. These new messages are issued at application run-time, and their explanations provide diagnostic procedures for correcting the reported condition.

- **Note:** WebSphere for z/OS now uses application mode as the default mode for its application class loaders.
- In "Client certificate support when using the HTTPS Transport Handler" on page 81 and using SSL, WebSphere for z/OS allows you to:
  - Set up and administer your own certificate authority (CA), and administer your own certificates.
  - Set up client authentication using client certificates signed by an internal CA.
     Using an internal CA to sign your client certificates is independent of whether you used an internal or external CA to sign your server certificate.
  - Set up client authentication using a server certificate signed by an external CA .
  - Set up client authentication using client certificates that are signed by an external CA.
- "Container Managed Persistence (CMP) Connection and Prepared Statement Pooling" on page 87 aids in the management of CMP Bean performance. It does so by pooling and reusing both JDBC connections and prepared statements, and allowing reliable across-transaction pooling.
- "Direct Deployment Tool/390fy" on page 95 is a command line processor that allows the user to do reference and resource resolution and assign JNDI names (mapping). This functionality will allow the users who are starting to move their development environment from Visual Age Java and WebSphere Studio to a new integrated J2EE development environment tooling, WebSphere Studio Application Developer. This new tooling will enable a user to directly import and deploy their J2EE applications (EAR files) without requiring a trip through an application assembly tool.
- "Dynamic fragment caching" on page 103 is a WebSphere for z/OS performance enhancement that gives the ability to cache the output of dynamic servlets and JSP files.
- "Maintaining session data in a DB2 database" on page 112 on WebSphere for z/OS now provides two versions of session persistence for maintaining session data in a DB2 database.
- New function has been added to the "Modify command" on page 115 in order to to cancel a server instance, alter trace variables for a server instance dynamically, and display server instance status.
- "SMF record type 80" on page 124 discusses how as WebSphere becomes more capable of authentication and setting or changing the identity on a thread, so arises the need for the ability to audit these changes.
- "SQLID for managed datasources" on page 129 is the WebSphere for z/OS equivalent of userid/password. It is a technique used to control effective qualifier references in DB2 unqualified database table references.
- "TRACESPECIFIC environment variable" on page 133 specifies tracing overrides for specific WebSphere for z/OS trace points.
- "WebSphere plug-ins for Web servers Support" on page 149 provide a means of redirecting servlet and JSP requests from a Web server installed on a workstation to WebSphere for z/OS where J2EE Web container functions are supported. Use of this type of plug-in allows the HTTP Web server function to execute on a separate platform, directing only those requests requiring Web container services to the z/OS platform.

- "WebSphere Studio Application Developer Integration Edition support for z/OS Connectors" on page 155 adds support for deploying applications developed from within WebSphere Studio Application Developer Integration Edition using the CICS or IMS J2EE Connectors, and running these applications on the WebSphere Application Server V4.0.1 for z/OS and OS/390 platform.
- "Considerations when moving DB2 Universal Database (UDB) applications to DB2 390" on page 160 contains new information on qualifiers and when to specify SQLID.

Change bars in the left margin indicate a technical change to information.

Summary of changes for GA22–7860–02 WebSphere for z/OS V4.0.1 as updated, July, 2002, service level W4011082

This is the third edition of this book. This book contains information previously presented in GA22-7860-01, which supports WebSphere for z/OS. The following changes have been made to this edition:

- Table 3 on page 15 includes new specifications for the HTTPS handler, savings session data in-memory, and the use of cookies.
- Chapter 9, "Differences between WebSphere for z/OS V4.0 and WebSphere for z/OS V4.0.1", on page 65 includes new updates for the HTTPS Transport Handler.
- "HTTP and HTTPS Transport Handlers" on page 105 describes the migration tasks for HTTP and HTTPS Transport Handlers (APAR PQ59911,PTF UQ90049, service level 11).
- "Peer restart and recovery" on page 119 describes the migration tasks in WebSphere for z/OS support for recovery after failures when running in a sysplex (APAR PQ57396, PTF UQ99332, service level W401042).
- "SMF recording: Support of WebContainer" on page 127 produces additional SMF record subtypes (subtypes 7 and 8). These subtypes contain data which describe the specifics of web containers and the activities therein (APAR PQ59911, PTF UQ90049, service level L00PTF11).
- "Trust association interceptor support" on page 135 describes the trust association interceptor support and the tasks that need to be performed before a customer can use this function (APAR PQ55181, PTF UQ90049, service level 11).
- "Type 4 JDBC Connectors in WebSphere for z/OS V4.0.1" on page 137 introduces the capability to define Type 4 JDBC connector datasources with the WebSphere z/OS Systems Management Enhanced User Interface tool and provides a sample resource factory class that you can customize for a particular Type 4 JDBC connector resource (APAR PQ61755, PTF UQ90050, service level W401076).
- "Web container security collaborator" on page 143 describes the migration tasks for the new version of the Web container security collaborator which enables security to be applied to requests that are received via the HTTP/HTTPS Transport handlers (APAR PQ59911,PTF UQ90049, service level 11).

Summary of changes for GA22–7860–01 WebSphere for z/OS V4.0.1 as updated, March 2002, service level W401038 This is the second edition of this book. The following changes have been made to this edition:

- HTTP Session Affinity APAR, included in PTF AQ57888, describes changes to how HTTP session data is stored in memory. The restriction that only one server region can be defined for a J2EE server instance hosting applications for which HTTP session data is being stored in memory has been eliminated. Multiple server regions can now be defined within the same J2EE server instance even if HTTP session data is being stored in memory. Where sections of this document are affected with this change, revision bars in the left margin indicate the new/changed information.
- Contains new and changed information about the connector support that WebSphere for z/OS provides, found in the following sections:
  - "Security mechanism" on page 39
  - "Common Connector Framework support" on page 42
  - "Accessing CICS" on page 44
  - "Accessing IMS" on page 47
  - "Accessing DB2 for OS/390 through JDBC V2.0 Standard Extension DataSource APIs" on page 50
- "Concurrency control management" on page 85 has been added to briefly describe concurrency control management, and list optional migration tasks for existing applications. To get this new function, install service level W401030 according to the warmstart procedures found in *WebSphere Application Server V4.0.1 for z/OS and OS/390: Installation and Customization*, GA22-7834.
- "Multiple nodes in a sysplex" on page 117 contains support that been added to WebSphere for z/OS V4.0.1 to allow multiple WebSphere for z/OS nodes (host clusters) within the same sysplex. To get this new function, install service level W401014 according to the hot start procedures found in *WebSphere Application Server V4.0.1 for z/OS and OS/390: Installation and Customization*, GA22-7834.
- "TDBM database for LDAP" on page 131 contains a new migration consideration that has been added to the topic on moving applications from WebSphere Application Server Advanced Edition to WebSphere for z/OS. To get this new function, install PTF UQ90048 (service level W401038) according to hot start procedures found in *WebSphere Application Server V4.0.1 for z/OS and OS/390: Installation and Customization*, GA22-7834.
- "WebSphere for z/OS-supported connectors" on page 151 describes WebSphere for z/OS connection management in more detail. To get this new function, install service level W401030 according to warmstart procedures found in *WebSphere Application Server V4.0.1 for z/OS and OS/390: Installation and Customization*, GA22-7834.
- "Managing connectivity to IMS and CICS applications between WebSphere AE and WebSphere for z/OS and OS/390" on page 164 contains a new migration consideration that has been added to the topic on moving applications from WebSphere Application Server Advanced Edition to WebSphere for z/OS.

Summary of changes for GA22-7860-00 WebSphere for z/OS V4.0.1 as updated, October 2001

This is the first edition of this book. Migration information has been moved from *WebSphere Application Server V4.0 for z/OS and OS/390: Installation and Customization, GA22–7834* and *WebSphere Application Server V4.0 for z/OS and OS/390: Assembling* 

*J2EE Applications*, SA22–7836 and merged into this book. We've added new information as well. This book is now organized into the following parts:

- Part 1, "General migration considerations", on page 1
- Part 2, "Migrating from WebSphere V3.02SE or V3.5SE to WebSphere V4.0.1", on page 13
- Part 3, "Migrating from WebSphere V4.0 to WebSphere V4.0.1", on page 63
- Part 4, "Migrating applications from WebSphere AE to WebSphere for z/OS V4.0.1", on page 157
- **Note:** This document does not cover WebSphere Application Server Version 3.0.2 Enterprise Edition (EE) migration to WebSphere Application Server V4.0.1 for z/OS and OS/390.

### Part 1. General migration considerations

Chapter 1. Migration overview       . <t< th=""><th>WebSphereV3.02SE or V3.5SE to WebSphere V4.0.1summarywebSphere V4.0 to WebSphere V4.0.1 summary.WebSphere AE to WebSphere V4.0.1 summary.Summary of SE V3.02, SE V3.5, V4.0, and V4.0.1WebSphere Application Server characteristics andfunctional differences9</th></t<>	WebSphereV3.02SE or V3.5SE to WebSphere V4.0.1summarywebSphere V4.0 to WebSphere V4.0.1 summary.WebSphere AE to WebSphere V4.0.1 summary.Summary of SE V3.02, SE V3.5, V4.0, and V4.0.1WebSphere Application Server characteristics andfunctional differences9		
Chapter 2. Migration roadmap 7			

This part of the book contains general migration considerations from previous releases of WebSphere to WebSphere V4.0.1. and contains the above chapters.

### Chapter 1. Migration overview

Your plan for migrating to the new level of WebSphere for z/OS should include information from a variety of sources. These sources of information describe topics such as coexistence, service, hardware and software requirements, installation and migration procedures, and interface changes.

The following documentation, which is supplied with your product order, provides information about installing your OS/390 system.

• WebSphere Application Server V4.0.1 for z/OS and OS/390: Program Directory, GI10-0680

This document leads you through specific installation steps and is provided with your WebSphere for z/OS product order.

• ServerPac Installing Your Order

This is the order-customized, installation book for using the ServerPac Installation method. Be sure to review the product information in the appendixes, which describes data sets supplied, jobs or procedures that have been completed for you, and product status. IBM may have run jobs or made updates to PARMLIB or other system control data sets. These updates could affect your migration.

Within this book, you can find information about the specific updates and considerations that apply to this release of WebSphere for z/OS.

• Chapter 2, "Migration roadmap", on page 7

This section identifies the migration paths that are supported with the current level of WebSphere for z/OS. It also describes the additional publications that can assist you with your migration to the current level.

Chapter 11, "New function in WebSphere for z/OS V4.0.1", on page 73 This section describes the specific updates that were made to WebSphere for z/OS for the current release. For each item, this section provides an overview of the change, a description of any migration and coexistence tasks that may be considered, and where you can find more detailed information in the WebSphere for z/OS library or other element libraries.

### Terms you need to know

This section describes some terms you may need to know as you use this book.

Migration	Activities that relate to the installation of a new version or release of a program to replace an earlier level. Completion of these activities ensures that the applications and resources on your system will function correctly at the new level.
Coexistence	Two or more systems at different levels (for example, software, service or operational levels) that share resources. Coexistence includes the ability of a system to respond in the following ways to a new function that was introduced on another system with which it shares resources: ignore a new function, terminate gracefully, support a new function. The following are examples of configurations in which resource sharing can occur:

- WebSphere Application Server Standard Edition for OS/390 V3.02 and WebSphere for z/OS
- WebSphere Application Server Standard Edition for OS/390 V3.5 and WebSphere for z/OS

**Exploitation** Activities related to taking advantage of optional functional enhancements for a release.

#### Interoperability

Two or more systems on differing platforms that communicate with each other. For example, a client on a WebSphere distributed platform interoperates with a server on WebSphere for z/OS.

### **Developing a migration strategy**

The recommended steps for migrating to a new release of WebSphere for z/OS are:

1. Become familiar with the supporting migration and installation documentation for the release.

You should determine what updates are needed for products that are supplied by IBM, system libraries, and non-IBM products. Review Chapter 2, "Migration roadmap", on page 7 and Chapter 1, "Migration overview", on page 3 for information about WebSphere for z/OS.

2. Develop a migration plan for your installation.

When planning to migrate to a new release of WebSphere for z/OS, you must consider high-level support requirements, such as machine and programming restrictions, migration paths, and program compatibility.

**3.** Obtain and install any required program temporary fixes (PTFs) or updated versions of the operating system.

Call the IBM Software Support Center to obtain the pre-requisite products and preventive service planning (PSP) upgrade for WebSphere for z/OS, which provides the most current information about PTFs for WebSphere for z/OS. Check RETAIN again just before testing WebSphere for z/OS. For information about preventive service planning, refer to *WebSphere Application Server V4.0.1 for z/OS and OS/390: Program Directory*, GI10-0680. Although the *Program Directory* contains a list of the required PTFs, the most current information is available from the IBM Software Support Center.

- 4. For coexistence of your current version of WebSphere for z/OS and WebSphere Application Server V4.0.1 for z/OS and OS/390, choose different mount points. See "Choosing mountpoints for WebSphere V4.0.1" on page 21 for more information.
- 5. Determine whether you need to install WebSphere V4.0.1 for the first time, or migrate to WebSphere V4.0.1. IBM recommends that you use the customization dialog which supports either. For installing for the first time, see "Installing and customizing your first runtime" in WebSphere Application Server V4.0.1 for z/OS and OS/390: Installation and Customization, GA22-7834. For migrating to V4.0.1, see "Steps for performing a warm start from WebSphere V4.0 to WebSphere V4.0.1" found in WebSphere Application Server V4.0.1 for z/OS and OS/390: Installation and Customization, GA22-7834.
- 6. Determine whether you can do a rolling warm start in a sysplex or if you need or can afford to do a disruptive upgrade. More information can be found on these in *WebSphere Application Server V4.0.1 for z/OS and OS/390: Installation and Customization*, GA22-7834.

- 7. Install the product using *WebSphere Application Server V4.0.1 for z/OS and OS/390: Program Directory,* GI10-0680 or the *ServerPac Installing Your Order* documentation.
- 8. Contact programmers who are responsible for updating applications at your installation.

Verify that your installation's applications will continue to run, and, if necessary, make changes to ensure compatibility with the new release.

- 9. Decide among differing possibilities for migrating your applications.
- 10. If necessary, customize the new function for your installation.
- 11. Exercise the new functions.

### Reviewing changes to WebSphere for z/OS processing

As you define your installation's migration plan, consider how the new and changed WebSphere for z/OS support might affect the following areas of WebSphere for z/OS processing. For each item described in Chapter 1, "Migration overview", on page 3, you should review the "What this change affects" and "Migration procedures" sections to determine how, or if, the support affects the tasks that are performed at your installation.

Administration	Administrators must be aware of how changes introduced by a new product release can affect an installation's data processing resources. Changes to real and virtual storage requirements, performance, security, and integrity are of interest to administrators or to system programmers who are responsible for making decisions about the computing system resources used with a program.
Application development	Application development programmers must be aware of new functions introduced in a new release of WebSphere for z/OS. To ensure that existing programs run as before, your application programmers need to know about any changes in application programming interfaces and processing requirements. This book provides an overview of the changes that might affect existing application programs.
Auditing	Typically, auditors are responsible for ensuring proper access control and accountability for their installation. This book identifies any changes to security options, audit records, and report generation utilities.
Customization	To meet the specific requirements of your installation, you can customize WebSphere for z/OS functions to take advantage of new support after the product is installed. For example, you can tailor WebSphere for z/OS to improve performance. This book lists changes to WebSphere for z/OS that might require your installation to tailor the product, either to ensure that WebSphere for z/OS runs as before or to accommodate new security controls that your installation may need.

General user	This book provides an overview of the changes that might affect existing procedures for general users.
Operations	The new WebSphere for z/OS release might introduce changes to its operating characteristics, such as changed commands, new or changed messages, or in the methods of implementing new functions. This book identifies those changes for which you should provide user education before running this release of the product.

### **Reviewing changes to WebSphere for z/OS interfaces**

When defining your installation's migration plan, also consider that WebSphere for z/OS interfaces may also be affected by the new or changed functions that are introduced in this release. These interfaces include:

- Commands
- Database templates
- Messages
- Panels
- SMF Records
- Utilities

### Chapter 2. Migration roadmap

This section describes the migration paths that are supported by the current release of WebSphere for z/OS. It also provides information about how you can obtain the WebSphere for z/OS migration information from previous releases.

You can migrate to WebSphere Application Server V4.0.1 for z/OS and OS/390 from the following releases:

- WebSphere Application Server Standard Edition for OS/390 V3.02 (hereafter referred to as "WebSphere V3.02SE").
- WebSphere Application Server Standard Edition for OS/390 V3.5 (hereafter referred to as "WebSphere V3.5SE").
- WebSphere Application Server V4.0 for z/OS and OS/390
- WebSphere Application Server Advanced Edition (hereafter referred to as "WebSphere AE"

You can also migrate J2EE applications from other platforms to WebSphere Application Server V4.0.1 for z/OS and OS/390.

The roadmaps in this section provide an overview of each migration.

#### WebSphereV3.02SE or V3.5SE to WebSphere V4.0.1 summary

The migration from Standard Edition V3.02 and Standard Edition V3.5 is nearly the same, with the following exceptions:

- If you are migrating from Standard Edition V3.02, you can either migrate your applications directly to V4.0.1, or you can migrate them to Standard Edition V3.5, and then, over time, to V4.0.1. V3.5 applications can be run in a V4.0.1 environment provided:
  - You specify the fully qualified name of the V4.01 was.conf file as the second parameter on the ServerInit directive in the hosting Web server's httpd.conf configuration file, and
  - You copy all of the webapp and deployedwebapp properties that apply to those applications from your V3.5 was.conf file to the V4.0.1 was.conf file.

For more information about migrating to WebSphere Application Server Standard Edition for OS/390 V3.5, see *WebSphere Application Server for OS/390 V3.5 Standard Edition Planning, Installing, and Using*, GC34-4835.

- To migrate directly to WebSphere for z/OS V4.0.1 from Standard Edition V3.02, the following are steps to be considered:
  - "Choosing mountpoints for WebSphere V4.0.1" on page 21
  - "Determining system requirements for WebSphere V4.0.1" on page 22
  - Chapter 5, "Installing the WebSphere Application Server V4.0.1 for z/OS and OS/390 runtime", on page 25
  - Migrate your Java environment and your applications to the following levels:
    - Update your JDK to SDK 1.3
    - Update your servlets to Java<sup>™</sup> Servlet Specification V2.2
    - Update your JSPs to JavaServer Pages V1.1 specification
    - Repackage your applications as a .war file

- To migrate your applications from Standard Edition V3.5 to WebSphere for z/OS V4.0.1, you must make sure
  - Your servlets are written to Java Servlet Specification V2.2
  - Your JSPs are written to JavaServer Pages V1.1 specification
  - Your applications are packaged as a .war file

For information about	See
Operating system and database requirements	"Operating system and database requirements" on page 28
Process/execution model differences	"Process/execution model differences" on page 32
Application assembly and deployment differences	"Application assembly and deployment differences" on page 35
WebSphere HTTP session state database repository	"WebSphere HTTP session state database repository" on page 37
Security mechanism	"Security mechanism" on page 39
Common Connector Framework support	"Common Connector Framework support" on page 42 See the "Download Connector Support" for J2EE Connector Architecture based Beta connectors, located at:
	http://www.ibm.com/software/webservers/appserv/download_v4z.htm
Accessing CICS	"Accessing CICS" on page 44
Accessing IMS	"Accessing IMS" on page 47
Accessing DB2 for OS/390 through JDBC	"Accessing DB2 for OS/390 through JDBC V2.0 Standard Extension DataSource APIs" on page 50
JRas support	"JRas support" on page 53
J2EE services for Web applications	"J2EE services for Web applications" on page 55
RunAs	"RunAs" on page 122

### WebSphere V4.0 to WebSphere V4.0.1 summary

The migration from WebSphere V4.0 to WebSphere V4.0.1 has the following considerations:

- Depending on whether you are in a monoplex or sysplex, there are various choices you may have to make to migrate from WebSphere V4.0 to WebSphere V4.0.1. For more information, see the sections named "Warm start" and "Steps for performing a warm start from WebSphere for z/OS V4.0 to V4.0." in *WebSphere Application Server V4.0.1 for z/OS and OS/390: Installation and Customization*, GA22-7834.
- You need to determine whether you used the customization dialog in configuring your WebSphere V4.0. There are various configuration choices you may have to make based on whether you used the customization dialog in configuring V4.0. See Table 15 on page 71 for more information on some decision paths that may help you in your installation and configuration to V4.0.1.
- To migrate directly to WebSphere for z/OS V4.0.1 from WebSphere for z/OS V4.0, the following are steps to be considered:
  - Creating the proper HFS structure for upgrades found in "Migrating your runtime from WebSphere for z/OS V4.0 to WebSphere for z/OS V4.0.1" on page 70
  - Backing up your WebSphere for z/OS V4.0 system, also found in "Migrating your runtime from WebSphere for z/OS V4.0 to WebSphere for z/OS V4.0.1" on page 70

• No application changes are required if the warmstart process is utilized when migrating to WebSphere for z/OS V4.0.1 from WebSphere for z/OS V4.0.

For information about the following areas of processing:

- Administration
- Application development
- Auditing
- Customization
- General user
- Operations
- Interfaces

see Part 3, "Migrating from WebSphere V4.0 to WebSphere V4.0.1", on page 63 for the tasks needed to migrate from WebSphere for z/OS V4.0 to WebSphere for z/OS V4.0.1. This section also contains the new V4.0.1 functions and contains the following on each new function:

- Description
- Summary of the WebSphere for z/OS tasks or interfaces that might be affected
- Coexistence considerations, if any, that are associated with the item
- Migration procedures, if any, that are associated with the item
- References to other publications that contain additional detailed information

### WebSphere AE to WebSphere V4.0.1 summary

See Part 4, "Migrating applications from WebSphere AE to WebSphere for z/OS V4.0.1", on page 157 for the tasks needed to migrate from WebSphere AE to WebSphere V4.0.1.

## Summary of SE V3.02, SE V3.5, V4.0, and V4.0.1 WebSphere Application Server characteristics and functional differences

Table 1 shows the various releases of the WebSphere for z/OS family and the specification and functional differences between them.

Specifications	WebSphere V3.02SE	WebSphere V3.5SE	WebSphere V4.0	WebSphere V4.0.1
Java related	• Requires SDK 1.1.8	• Requires SDK 1.3	• Requires SDK 1.3	• Requires SDK 1.3
	• Supports specification levels:	• Supports specification levels:	• Supports J2EE 1.2 levels:	• Supports J2EE 1.2 levels:
	– Servlet 2.1	- Servlet 2.1/2.2	– Servlet 2.2	– Servlet 2.2
	– JSP 1.0	– JSP .091/1.0/1.1	– JSP 1.1	– JSP 1.1
	- JDBC 1.1	– JDBC 1.2	– JDBC 2.0	- JDBC 2.0
			– EJB 1.1	– EJB 1.1
			– JNDI 1.2	– JNDI 1.2
			– JTA 1.0	– JTA 1.0
			– RMI/IIOP 1.0	– RMI/IIOP 1.0
				– JMS 1.1
				– JavaMail 1.1
				– JAP 1.0
				- Client container

Table 1. Specification and functional differences between WebSphere for z/OS releases

Table 1. Specification and functional	differences between	WebSphere for z/OS rele	ases (continued)

Web Services	N/A	N/A	N/A	Introduces Web Services equivalent to those provided by:
				• WebSphere AE V4.0
				- HTTP to Stateless Session beans
				• Requires SDK 1.3 PTF available 10/2001
				• Supports specification levels:
				- SOAP 1.1
				– Apache SOAP V2.2

- **WebSphere V3.02SE** provides a JAVA runtime for executing Web applications consisting of servlets/JSPs.
- **WebSphere V3.5SE** adds support for Servlet/JSP specification levels required by the J2EE 1.2 specifications, allowing customers to take advantage of the latest levels and to start early migration of applications in preparation for movement to J2EE 1.2 servers.
- WebSphere V4.0 introduces a J2EE server that provides support for enterprise applications consisting of Web applications and enterprise java beans (EJBs). Support for Servlets, JSPs, and EJBs is compliant to the J2EE 1.2 architecture and provides all the benefits of this architecture. Tooling supports the J2EE 1.2 required packaging scheme. The J2EE server, unlike prior JAVA runtimes provided by WAS SE, provides container managed services for items such as transactions and security, simplifying the application programmers job. In addition the J2EE server utilizes the z/OS infrastructure to provide QOS expected on the 390 platform.
- WebSphere V4.0.1 finishes delivery of all functional items required for certification. This includes delivery of JMS, JAVAMail, and client container support. In addition, WebSphere 4.0.1 provides the initial delivery of Web Services.

Table 2 summarizes the characteristics for the releases of WebSphere Application Server for OS/390 and WebSphere Application Server V4.0.1 for z/OS and OS/390.

Table 2. Summary of SE V3.02, SE V3.5, and V4.0/V4.0.1 J2EE server characteristics, for migration purposes

Characteristic	SE V3.02	SE V3.5	V4.0/V4.0.1
Minimum system	n requirements:		
Operating System	<ul> <li>z/OS V1R1, or</li> <li>OS/390 V2R7 or higher</li> </ul>	<ul> <li>z/OS V1R1, or</li> <li>OS/390 V2R8 or higher</li> </ul>	<ul> <li>z/OS V1R1, or</li> <li>OS/390 V2R8 or higher</li> </ul>

Characteristic	SE V3.02	SE V3.5	V4.0/V4.0.1
System Configuration	OS/390 HTTP Server	OS/390 HTTP Server	<ul> <li>OS/390 HTTP Server</li> <li>Sysplex (monoplex minimum)</li> <li>Workload management in goal mode</li> <li>RRS</li> <li>System logger</li> <li>LDAP</li> <li>DB2 for OS/390 V7.1</li> </ul>
Software Development Kit (SDK)	Sun or IBM JDK 1.1.8	IBM Java 2 Standard Edition (J2SE) V1.3 for OS/390	IBM Java 2 Standard Edition (J2SE) V1.3 for OS/390
Process/ Execution Model	Provides a Go Web Server (GWAPI) Plug-in Routine. See "Process/execution model differences" on page 32 for a detailed description of differences.	Provides a Go Web Server (GWAPI) Plug-in Routine. See "Process/execution model differences" on page 32 for a detailed description of differences.	The J2EE Server contains a Web container.
WebSphere Administration Database	No database is required. Server configuration is provided in a configuration file.	No database is required. Server configuration is provided in a configuration file.	Administration Database is required to be resident and accessed within DB2 V7.1.
	Server operations are performed via HTTP server facilities.	Server operations are performed via HTTP server facilities.	An Administration application is provided for configuring and managing J2EE and system servers.
			HTTP servers that are configured to route Web requests to J2EE Servers are managed using existing HTTP server facilities.
Application Assembly and Deployment	The notion of a Web Application is supported. See "Application assembly and deployment differences" on page 35.	The notion of a Web Application is supported. See "Application assembly and deployment differences" on page 35.	WebSphere for z/OS accept enterprise applications in the form of an Enterprise Archive (.ear) file.
WebSphere HTTP Session State Database repository	Database must exist in DB2 for OS/390 V5 (with PTFs) or V6 (with PTFs). See "WebSphere HTTP session state database repository" on page 37.	Database must exist in DB2 for OS/390 V5 (with PTFs) or V6 (with PTFs). See "WebSphere HTTP session state database repository" on page 37.	Database must exist in DB2 for OS/390 V7.1.

Table 2. Summary of SE V3.02, SE V3.5, and V4.0/V4.0.1 J2EE server characteristics, for migration purposes (continued)

Characteristic	SE V3.02	SE V3.5	V4.0/V4.0.1
Security Mechanism	SAF-based, LocalOS. See "Security mechanism" on page 39.	SAF-based, LocalOS. See "Security mechanism" on page 39.	SAF-based, LocalOS.
Common Connector Framework (CCF) support	Compliant with the IBM Common Connector Framework V1.1. Minimal qualities of service and runtime integration are provided. See "Common Connector Framework support" on page 42.	Compliant with the IBM Common Connector Framework V1.1. Minimal qualities of service and runtime integration are provided. See "Common Connector Framework support" on page 42.	Compliant with the IBM Common Connector Framework V1.1. Minimal qualities of service and runtime integration are provided.
Access to CICS	CICS Transaction Gateway (CTG) product (5648-B43) provides a CCF based connector that allows access to CommArea based CICS Transaction programs. See "Accessing CICS" on page 44.	CICS Transaction Gateway (CTG) product V4.0 provides a CCF based connector that allows access to CommArea based CICS Transaction programs. See "Accessing CICS" on page 44.	CICS Transaction Gateway (CTG) product V4.0 provides a CCF based connector that allows access to CommArea based CICS Transaction programs. CTG 4.0.2 provides a J2EE connector. For more information, see "WebSphere for z/OS-supported connectors" on page 151.
Access to IMS	IMS Connect (5655-E51) provides a CCF based connector that allows access to IMS Transaction Programs. See "Accessing IMS" on page 47.	See "Accessing IMS" on page 47 for additional information.	See "Accessing IMS" o page 47 for additional information. IMS Connect 1.2 provides a J2EE connector. For more information see "WebSphere for z/OS-supported connectors" on page 151.
DB2/ESA Access via JDBC V2.0 Standard Extension DataSource APIs	Database must exist in a DB2 subsystem at either a V5 level (with PTFs) or a V6 level (with PTFs). See "Accessing DB2 for OS/390 through JDBC V2.0 Standard Extension DataSource APIs" on page 50 for more specific information.	Database must exist in a DB2 subsystem at either a V5 level (with PTFs) or a V6 level (with PTFs). See "Accessing DB2 for OS/390 through JDBC V2.0 Standard Extension DataSource APIs" on page 50 for more specific information.	DB2 V7.1.

Table 2. Summary of SE V3.02, SE V3.5, and V4.0/V4.0.1 J2EE server characteristics, for migration purposes (continued)

# Part 2. Migrating from WebSphere V3.02SE or V3.5SE to WebSphere V4.0.1

Chapter 3. Specification and functional differences between WebSphere V3.02SE,	Application assembly and deployment differences35WebSphere HTTP session state database repository37
V3.5SE, and V4.0.1	Security mechanism
	Common Connector Framework support
Chapter 4. Preparing to install the WebSphere	Accessing CICS
for z/OS V4.0.1 runtime	Accessing IMS
Choosing mountpoints for WebSphere V4.0.1 21	Accessing DB2 for OS/390 through JDBC V2.0
Creating version specific mountpoints to move	Standard Extension DataSource APIs
WebSphere V3.02SE for coexistence with V4.0.1 . 21	JRas support
Creating version specific mountpoints to move	J2EE services for Web applications
WebSphere V3.5SE for coexistence with V4.0.1 22	RunAs
Determining system requirements for WebSphere	
V4.0.1	Chapter 7. Migrating existing WebSphere
	V3.02SE and V3.5SE applications to WebSphere
Chapter 5. Installing the WebSphere Application	<b>V4.0.1</b>
Server V4.0.1 for z/OS and OS/390 runtime 25	Background on migration
Installing the WebSphere V4.0.1 runtime 25	Migration scenarios for applications running on
Related and useful information	WebSphere Application Server for z/OS and OS/390 for z/OS or OS/390 Standard Edition
Chapter 6. Migration considerations for new and	
changed function in WebSphere V4.0.1	Chapter 8. Removing WebSphere V3.02SE or
Operating system and database requirements	WebSphere V3.5SE 61

This part of the book is intended for those who are migrating to WebSphere V4.0.1 from either WebSphere V3.02SE or V3.5SE and contains the above chapters.

# Chapter 3. Specification and functional differences between WebSphere V3.02SE, V3.5SE, and V4.0.1

The following table shows releases V3.02 SE, V3.5 SE, and V4.0.1 of the WebSphere for z/OS family and the specification and functional differences between them.

Table 3. Specification and functional differences between WebSphere Application Server V3.02SE, V3.5SE, and V4.0.1

Specifications	WebSphere V3.02SE	WebSphere V3.5SE	WebSphere V4.0.1
Java related	<ul> <li>Requires JDK 1.1.8</li> <li>Supports specification levels: <ul> <li>Servlet 2.1</li> <li>JSP 1.0</li> <li>JDBC 1.1</li> </ul> </li> </ul>	<ul> <li>Requires SDK 1.3</li> <li>Supports specification levels: <ul> <li>Servlet 2.1/2.2</li> <li>JSP .091/1.0/1.1</li> <li>JDBC 1.2</li> </ul> </li> </ul>	<ul> <li>Requires SDK 1.3</li> <li>Supports J2EE 1.2 levels: <ul> <li>Servlet 2.2</li> <li>JSP 1.1</li> <li>JDBC 2.0</li> <li>EJB 1.1</li> <li>JNDI 1.2</li> <li>JTA 1.0</li> <li>RMI/IIOP 1.0</li> <li>JMS 1.1</li> <li>JAP 1.0</li> <li>Client container</li> </ul> </li> </ul>
Web services	N/A	N/A	<ul> <li>Introduces Web services equivalent to those provided by:</li> <li>WebSphere AE V4.0 <ul> <li>HTTP to Stateless Session beans</li> </ul> </li> <li>Requires SDK 1.3 PTF available 10/2001</li> <li>Supports specification levels: <ul> <li>SOAP 1.1</li> <li>Apache SOAP V2.2</li> </ul> </li> </ul>

			0 141 -1 X 700000
HTTP request handler	An IBM HTTP Server	An IBM HTTP Server	Can use either the HTTP Transport Handler provided with WebSphere for z/OS or an IBM HTTP Server. The port specified on a application request determines which HTTP request handler will handle the request.
			The port for the HTTP Transport Handler should be used for Web applications executing in a Web container. The port for the HTTP Server should only be used to handle requests for Web applications that are running in the WebSphere for z/OS local redirector plug-in that is provided with WebSphere for z/OS.
HTTPS request handler	An IBM HTTP Server	An IBM HTTP Server	Can use either the HTTPS Transport Handler provided with WebSphere for z/OS or an IBM HTTP Server. The port specified on a application request determines which HTTPS protocol catcher will handle the request.
			The port for the HTTPS Transport Handler should be used for Web applications executing in a Web container. The SSL port for the HTTP Server should only be used to handle requests for Web applications that are running in the local redirector plug-in that is provided with WebSphere for z/OS.

Table 3. Specification and functional differences between WebSphere Application Server V3.02SE, V3.5SE, and V4.0.1 (continued)

Table 3. Specification and functional differences between WebSphere Application Server V3.02SE, V3.5SE, and	
V4.0.1 (continued)	

Maintaining session data	HTTP session data	HTTP Session data	If the HTTP or HTTPS
Maintaining session data in-memory	HTTP session data maintained in-memory cannot be shared across multiple instances of the Web application that exist concurrently in multiple Application Server regions.	HTTP Session data maintained in-memory cannot be shared across multiple instances of the Web application that exist concurrently in multiple Application Server regions.	If the HTTP or HTTPS Transport Handler is handling an application request, HTTP session data maintained in-memory still cannot be shared across multiple instances of a Web application. However, HTTP session data stored in memory can now be maintained across multiple J2EE server instances and multiple server regions within each instance. WebSphere for z/OS can route requests for a specific session back to the server instance and server region maintaining the data for that session. If you want to maintain session data across multiple J2EE server instances, you must install a supported Web server and WebSphere plug-in for Web servers on a distributed platform workstation and configure them to communicate with the appropriate WebSphere for z/OS J2EE server instances. If the local redirector plug-in is handling an application request, the session data cannot be shared across multiple instances of the Web application within a J2EE server instance. Therefore, if session data for an application is going to be

Table 3. Specification and functional differences between WebSphere Application Se	erver V3.02SE, V3.5SE, and
V4.0.1 (continued)	

V4.0.1 (continuea)			
Maintaining session data in a DB2 database using DB2 Session Persistence Version 2 (Version 2 resembles the session persistence currently available with WebSphere Application Server for Distributed Platforms and may provide improved performance.)	N/A	N/A	<ul> <li>webcontainer.conf file property session.</li> <li>persistenceversion is set to 2. This version requires that you:</li> <li>Use an HTTP(S) Transport Handler to handle requests, and</li> <li>Define a new session database, tablespace, and table as described in <i>WebSphere Application</i> <i>Server V4.0.1 for z/OS and</i> <i>OS/390: Assembling J2EE</i> <i>Applications</i>. The name of this new table must be specified on the webcontainer.conf session.dbtablename property.</li> </ul>
			If you want to maintain session data across multiple J2EE server instances, you must also install a supported Web server and WebSphere plug-in for Web servers on a distributed platform workstation and configure them to communicate with the appropriate WebSphere for z/OS J2EE server instances.
			If you fail to satisfy these requirements, (i.e., if a request comes in on a port other than one that has been defined for an HTTP(S) Transport Handler), you will encounter session-related errors when running your applications.
Maintaining session data in a DB2 database using DB2 Session Persistence Version 1 (Version 1 is the persistence version used in previous versions of WebSphere Application Server for z/OS and OS/390 and should only be used if you need to maintain compatibility with these previous versions of the product.)	was.conf file property settings determine how session data will be maintained in a DB2 database.	was.conf file property settings determine how session data will be maintained in a DB2 database.	webcontainer.conf file property session. persistenceversion does not exist or is set to 1.

Using cookies	Cookies are not required.	Cookies are not required.	If the HTTP or HTTPS Transport Handler will be handling any application requests, cookies must be enabled (the session.cookies.enable property in the webcontainer.conf file must be set to true). <b>Note:</b> If you are maintaining session data across multiple server instances, you must also use JSESSIONID as your cookie name.
			Cookies do not have to be enabled if application requests will only be handled by the local redirector plug-in.
Dynamic fragment caching	N/A	N/A	Dynamic fragment caching can be used to cache the output of dynamic servlets and JSP files.
Use of WebSphere plug-ins for Web servers	N/A	N/A	Servlet and JSP requests can be redirected from a Web server installed on a workstation to WebSphere for z/OS where J2EE Web container functions are supported.
Batch processing of JSPs	N/A	The jsp10BatchCompile.sh shell script can be used to batch compile level 1.0 JSP source files. The jsp11BatchCompile.sh shell script can be used to batch compile level 1.1 JSP source files. Level 0.91 JSP source files can not be batch compiled.	The JspBatchCompiler tool can be used to batch compile level 1.1 JSP source files.
Custom user registry support	N/A	N/A	Third party custom user registries can be used for client authentication and authorization as an alternative to SAF.

Table 3. Specification and functional differences between WebSphere Application Server V3.02SE, V3.5SE, and V4.0.1 (continued)

| | |

I

## Chapter 4. Preparing to install the WebSphere for z/OS V4.0.1 runtime

This chapter addresses the various preparation steps needed to migrate to WebSphere Application Server V4.0.1 for z/OS and OS/390 from either WebSphere V3.02SE or V3.5SE, including:

- "Choosing mountpoints for WebSphere V4.0.1"
- "Determining system requirements for WebSphere V4.0.1" on page 22

#### Choosing mountpoints for WebSphere V4.0.1

WebSphere for z/OS V4.0.1 uses two different hierarchical filesystem (HFS) directories to store executable code and sample files:

- 1. a Java (SDK) directory, usually /usr/1pp/java
- 2. a WebSphere directory, usually /usr/lpp/WebSphere

These directories and their subdirectories are usually contained in HFS data sets which are separate from the z/OS or OS/390 root filesystem HFS data set. In the following instructions, it is assumed that all three HFS data sets are separate, as recommended during WebSphere Application Server product installation.

When two different versions of WebSphere Application Server are used concurrently on a z/OS or OS/390 system, it is necessary to have HFS data sets from both versions mounted. Either the old or new HFS data sets must be mounted at version-specific mountpoints during the interval that the two WebSphere Application Servers are being run side by side. For ease of migration, we recommend, when necessary, that the older WebSphere version be moved to allow for installation of the new WebSphere code at the customary mountpoints. Using the customary mountpoints for WebSphere for z/OS V4.0.1 will make migration to future WebSphere releases easier.

## Creating version specific mountpoints to move WebSphere V3.02SE for coexistence with V4.0.1

Both the Java and WebSphere levels in WebSphere V3.02SE are incompatible with those on WebSphere V4.0.1. Before installing WebSphere for z/OS V4.0.1 on your target system, perform the following steps:

- Create version specific mountpoints such as /usr/lpp/java118 and /usr/lpp/WebSphere302 on your target system. This can be done using either the OMVS shell or the TSO MKDIR command. Note that the HFS data set containing the /usr/lpp/ hierarchy must be mounted read/write.
- 2. Shut down all Web servers using WebSphere V3.02SE.
- 3. Unmount the WebSphere V3.02SE HFS data sets, using the TSO UNMOUNT command:

UNMOUNT FILESYS('old.java.hfs.data.set')

- UNMOUNT FILESYS('old.was.hfs.data.set')
- 4. Remount the WebSphere V3.02SE HFS data sets at the new version-specific mountpoints using the TSO MOUNT command: MOUNT FILESYS('old.java.hfs.data.set') TYPE(HFS) MOUNTPOINT('/usr/lpp/java118') MOUNT FILESYS('old.was.hfs.data.set') TYPE(HFS) MOUNTPOINT('/usr/lpp/WebSphere302')

- 5. Each Web server running WebSphere V3.02SE will have a Web server configuration file, a Web server environment variables file, and a WebSphere Application Server file; the usual names for these files are httpd.conf, httpd.envvars and was.conf. Find the copies of these files used by each WebSphere V3.02SE enabled Web server on your system, and use an editor of your choice to change all occurrences of the old Java and WebSphere mountpoints to the new version-specific Java and WebSphere mountpoints. (Remember to save unmodified copies of these files in case you need to return to using the old Java and WebSphere mountpoints.)
- 6. Restart all Web servers that use WebSphere V3.02SE. Test your existing WebSphere applications to make sure they work correctly. If problems arise, review your Web configuration files.

You are now ready to install WebSphere for z/OS V4.0.1.

## Creating version specific mountpoints to move WebSphere V3.5SE for coexistence with V4.0.1

The WebSphere level in WebSphere V3.5SE is incompatible with that contained in WebSphere V4.0.1; the Java levels are compatible. Therefore, only the WebSphere HFS data set needs to be moved to a version-specific mountpoint. Before installing WebSphere V4.0.1 on your target system, perform the following steps:

- Create a version specific mountpoint such as /usr/lpp/WebSphere35 on your target system. This can be done using either the OMVS shell or the TSO MKDIR command. Note that the HFS data set containing the /usr/lpp/ hierarchy must be mounted read/write.
- 2. Shut down all Web servers using WebSphere V3.5SE.
- **3**. Unmount the WebSphere V3.5SE HFS data sets, using the TSO UNMOUNT command:

```
UNMOUNT FILESYS('old.was.hfs.data.set')
```

- Remount the WebSphere V3.5SE HFS data sets at the new version-specific mountpoint using the TSO MOUNT command: MOUNT FILESYS('old.was.hfs.data.set') TYPE(HFS) MOUNTPOINT('/usr/lpp/WebSphere35')
- 5. Each Web server running WebSphere V3.5SE will have a Web server configuration file, a Web server environment variables file, and a WebSphere Application Server file; the usual names for these files are httpd.conf, httpd.envvars, and was.conf. Find the copies of these files used by each WebSphere V3.5SE enabled Web server on your system, and use an editor of your choice to change all occurrences of the old WebSphere mountpoint to the new version-specific mountpoint. (Remember to save unmodified copies of these files in case you need to return to using the old WebSphere mountpoint.)
- **6.** Restart all Web servers using WebSphere V3.5SE Application Server 3.5. Test your existing WebSphere applications to make sure they work correctly. If problems arise, review your Web configuration files.

You are now ready to install WebSphere for z/OS V4.0.1.

#### **Determining system requirements for WebSphere V4.0.1**

See the *WebSphere Application Server V4.0.1 for z/OS and OS/390: Installation and Customization*, GA22-7834 for determining the system requirements for the following:

• z/OS or OS/390 hardware requirements

- z/OS or OS/390 software requirements for WebSphere V4.0.1
- Workstation requirements
- Software requirements for developing WebSphere for z/OS applications
- Requirements for J2EE components
- · Recommendation for developing EJB components
- · Recommendation for developing Web components
- Requirements for CORBA (MOFW) components

## Chapter 5. Installing the WebSphere Application Server V4.0.1 for z/OS and OS/390 runtime

Now you are ready to install the WebSphere Application Server V4.0.1 for z/OS and OS/390 runtime on your target system, using the product program directory or ServerPac instructions, and customizing it according to *WebSphere Application Server V4.0.1 for z/OS and OS/390: Installation and Customization*, GA22-7834. When customization is complete, you will be able to run servlets, JSPs and Enterprise Java Beans on your WebSphere Application Server V4.0.1 runtime system. This chapter addresses:

- "Installing the WebSphere V4.0.1 runtime"
- "Related and useful information" on page 26

and directs you to related information that will help in your install and customization of the WebSphere V4.0.1 runtime.

#### Installing the WebSphere V4.0.1 runtime

To migrate from either WebSphere V3.02SE or V3.5SE to WebSphere V4.0.1 involves multiple changes in support of the J2EE servers introduced by WebSphere V4.0.1. You must setup the supporting infrastructures (DB2 7.1, RRS, WLM, LDAP, etc.), set-up the system server structure (daemon, naming, system management, etc.) and utilize the new administration application to define and execute the IVP. These changes require you to do a cold start and initialize the WebSphere 4.0.1 runtime as if it was your first installation.

**Note:** Release changes after WebSphere for z/OS V4.0 do not require the cold start method.

**Running the customization dialog:** The customization dialog is intended for the system programmer or administrator responsible for installing and customizing WebSphere for z/OS. For more information see "Running the customization dialog" in the *WebSphere Application Server V4.0.1 for z/OS and OS/390: Installation and Customization.* The dialog covers a portion of WebSphere for z/OS customization. Specifically, it creates tailored jobs to:

- Copy the generated jobs into your system libraries
- · Create the system management HFS structure and the initial environment file
- Create and customize the LDAP server
- Set up WebSphere for z/OS security controls (RACF)
- Define the WebSphere for z/OS runtime configuration (systems management server, naming server, interface repository server, daemon server)
- Run the installation verification programs (IVPs)

**Installation and customization topics to review:** See the section "Installing and customizing your first runtime" in the *WebSphere Application Server V4.0.1 for z/OS and OS/390: Installation and Customization* which contains the steps needed to go to V4.0 from V3.02SE and V3.5SE.

#### **Related and useful information**

The following references will provide help in installing the WebSphere V4.0.1 runtime and can be found at the following Web site:

http://www.ibm.com/software/webservers/appserv/

- WebSphere Application Server V4.0.1 for z/OS and OS/390: Program Directory, GI10-0680, describes the elements of and the installation instructions for WebSphere for z/OS.
- WebSphere Application Server V4.0.1 for z/OS and OS/390: License Information, LA22-7855, describes the license information for WebSphere for z/OS.
- WebSphere Application Server V4.0.1 for z/OS and OS/390: Installation and *Customization*, GA22-7834, describes the planning, installation, and customization tasks and guidelines for WebSphere for z/OS.

# Chapter 6. Migration considerations for new and changed function in WebSphere V4.0.1

The following WebSphere V4.0.1 functions will contain the following:

- Description
- Summary of the WebSphere for z/OS tasks or interfaces that might be affected
- Coexistence considerations, if any, that are associated with the item
- · Migration procedures, if any, that are associated with the item
- · References to other publications that contain additional detailed information

The following new or changed function topics include:

- "Operating system and database requirements" on page 28
- "Process/execution model differences" on page 32
- "Application assembly and deployment differences" on page 35
- "WebSphere HTTP session state database repository" on page 37
- "Security mechanism" on page 39
- "Common Connector Framework support" on page 42
- "Accessing CICS" on page 44
- "Accessing IMS" on page 47
- "Accessing DB2 for OS/390 through JDBC V2.0 Standard Extension DataSource APIs" on page 50
- "JRas support" on page 53
- "J2EE services for Web applications" on page 55
- "RunAs" on page 122

#### Operating system and database requirements

#### Description

This section describes new operating system and database requirements that affect your migration.

### What this change affects

This support might affect the following areas of WebSphere for z/OS processing.

Area	Considerations
Administration	None
Application development	None
Auditing	None
Customization	See "Migration tasks" on page 30.
General user	None
Operations	New operational procedures for running servers. See <i>WebSphere Application Server V4.0.1 for z/OS and OS/390: Operations and Administration</i> , SA22-7835.
Interfaces	None

### **Dependencies**

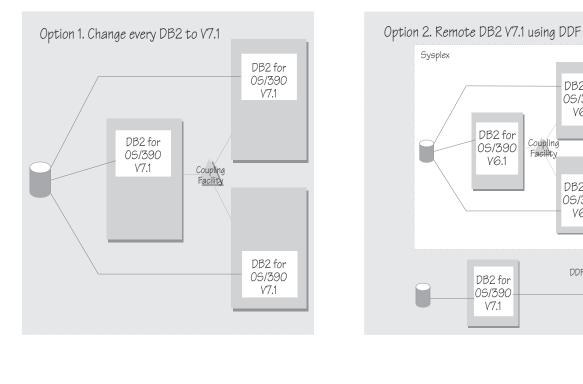
For a complete list of WebSphere V4.0.1 requirements, see "Determining WebSphere for z/OS system requirements" found in *WebSphere Application Server V4.0.1 for z/OS and OS/390: Installation and Customization,* GA22-7834.

## **Coexistence considerations**

The following are compatibility or coexistence issues introduced by the J2EE run time:

- A Standard Edition V3.02 or V3.5 system can coexist on the same system or sysplex with WebSphere V4.0.1, provided they have different mount points (you cannot use the default mount point for both products). See "Choosing mountpoints for WebSphere V4.0.1" on page 21 for more information on choosing mount points. You may want to create a separate test system or LPAR to provide isolation for test purposes.
- DB2 for OS/390 V7.1 is required at run time. Customers may wish to stage the migration of DB2 7.1 into application environments not related to WebSphere. DB2 provides several ways to support coexistence between DB2 7.1 and earlier DB2 versions. Consider:
  - DB2 for OS/390 V7.1 can coexist with an earlier DB2 on same image with unique test data
  - DB2 for OS/390 V7.1 can do a distributed call to an earlier DB2 to access test data
  - DB2 for OS/390 V7.1 can do datasharing with an earlier DB2 to access test data. Note that only two levels of DB2 for OS/390 can be in the same datasharing group. If datasharing, you must install DB2 for OS/390 compatibility APARs.

**Recommendation:** Keep data sharing between multiple releases of DB2 for OS/390 to a limited timeframe.



DB2 for

05/390

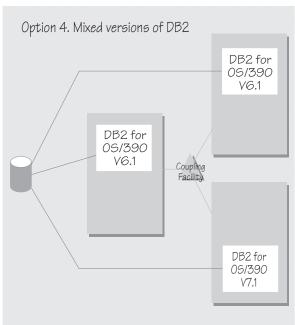
V6.1

DB2 for

05/390

V6.1

Figure 1 shows possible DB2 for OS/390 configurations for migration to DB2 for OS/390 V7.1.



DB2 for

05/390 V6.1

DB2 for 05/390 V6.1

DDF

Coupling Facility

Figure 1. Possible configurations for migration to DB2 for OS/390 V7.1

Coupling Facility

Option 3. Local DB2 V7.1 using DDF

DB2 for

05/390 V6.1

DB2 for 05/390 V7.1

DDF

• If you want to interoperate with a Standard Edition V3.5 system, you must install a compatibility PTF on the SDK for V3.5. See the latest PTF information in the PSP bucket.

## **Migration tasks**

Review the following high-level migration tasks to better understand the impacts to your environment. **Required** tasks apply to all installations enabling the function. **Optional** tasks apply to only specified operating environments or to situations where there is more than one way to set up or enable the function. For more details on the procedures associated with a task, see the reference listed.

Task	Condition	Reference Information
Upgrade your hardware, if necessary. There are significant performance advantages for those applications doing floating point arithmetic if the machine has binary floating point hardware, such as S/390 Parallel Enterprise Server-Generation 5 and later systems.	Highly recommended	
Upgrade your operating system. WebSphere V4.0.1 requires OS/390 V2R8 or later or z/OS. WebSphere sysplex configurations should use the shared HFS function introduced in OS/390 V2R9 to minimize complexity. New installations should consider OS/390 V2R10 as the base operating system level.	Required	z/OS and z/OS.e Planning for Installation, GA22-7504
Install PTFs. See the PSP bucket for required PTFs for:	Required	Documentation accompanying the PTFs.
Workload management		
• RACF		
• LDAP		
• XML parser		
<ul><li>SSL/security (optional)</li><li>RRS</li></ul>		
• OS/390. Review PTFs that may be required for mixed releases of the operating system running in the sysplex.		
Migrate to DB2 for OS/390 V7.1	Required	DB2 Release Planning Guide, SC26-9943
Choose different mountpoints for coexistence of two different releases of WebSphere. See "Choosing mountpoints for WebSphere V4.0.1" on page 21 for more information.	Optional	
<ul> <li>Install and customize WebSphere V4.0.1. There are operating system requirements:</li> <li>Sysplex (minimum: monoplex)</li> <li>Workload management in goal mode</li> <li>RRS and Logger</li> <li>LDAP</li> <li>FTP server</li> </ul>	Required	"Preparing the base OS/390 or z/OS environment" found in WebSphere Application Server V4.0.1 for z/OS and OS/390: Installation and Customization, GA22-7834 and "Installing and customizing your first runtime" found in WebSphere Application Server V4.0.1 for z/OS and OS/390: Installation and Customization, GA22-7834

Task	Condition	<b>Reference Information</b>
<ul> <li>There are some prereqs for JMS and Java Mail:</li> <li>Define J2EE mail session resources if you're an administrator who supports the JavaMail/JAVA Beans Activation Framework.</li> <li>Run the bbomcfg script.</li> </ul>	Optional	See "JAVA Mail/JAVA Beans Activation Framework" on page 107 and "Java Message Service (JMS)" on page 109.
• Declare JMS Administered objects as J2EE resource references in the deployment descriptor.		
• Ensure that MQSeries Version 5 Release 2 with PTFs UQ67401 and UQ59338, and support pack MA88 are installed		

For more detailed information about this support, refer to the following WebSphere for z/OS publications:

- WebSphere Application Server V4.0.1 for z/OS and OS/390: Installation and Customization, GA22-7834
- z/OS and z/OS.e Planning for Installation, GA22-7504
- DB2 Release Planning Guide, SC26-9943
- z/OS MVS Planning: Workload Management, SA22-7602
- z/OS MVS Setting Up a Sysplex, SA22-7625z/OS MVS Programming: Resource Recovery, SA22-7616
- z/OS Communications Server: IP Configuration Guide, SC31-8775

## Process/execution model differences

#### **Description**

This section compares the process/execution model for WebSphere for z/OS with the process/execution models for versions 3.02 and 3.5 of the Application Server.

## What this change affects

This support might affect the following areas of WebSphere for z/OS processing.

Area	Considerations
Administration	• New ServerInit, Service, and ServerTerm directives must be added to the HTTP server's httpd.conf file.
	• Web containers need to be configured within a J2EE server.
Application development	Application installation process has changed.
Auditing	None
Customization	None
General user	None
Operations	Method for defining a JVM has changed.
Interfaces	None

### **Dependencies**

For a complete list of Standard Editions V3.02, V3.5, and WebSphere 4.0.1 J2EE server characteristics, for migration purposes, see Table 2 on page 10.

## **Coexistence considerations**

The following table summarizes the differences in the SE V3.02, SE V3.5 and V4.0.1 process/execution model.

Table 4. Process/execution model comparison

SE V3.02	SE V3.5	V4.0.1
Uses a Go Web Server (GWAPI)		Uses a Go Web Server (GWAPI)
plug-in routine to initialize a JDK		plug-in routine to initialize an SDK
1.1.8 Virtual Machine within the	1.3 Virtual Machine within the HTTP	1.3 Virtual Machine within the HTTP
HTTP server address space.	server address space.	server address space.

SE V3.02	SE V3.5	V4.0.1
Web Components are executed in an Application Server instance that executes within the address space of an IBM HTTP Server. The Application Server is initialized via a GWAPI plug-in routine that is provided with the V3.02 product. The Application Server gets its configuration from a was.conf configuration file that is provided as input to the plug-in.	Same as for V3.02.	<ul> <li>Web Applications execute inside of a Web Container that resides in the Server region of a J2EE Server. Web Containers are configured within J2EE Servers using properties contained in the webcontainer.conf.</li> <li>Uses either the HTTP Transport Handler or an HTTP server to handle traffic from Web clients. If an HTTP server is used, it must be configured within the same Sysplex as the J2EE Servers containing the installed Web applications, and the V3.5 runtime that is shipped with the V4.0.1 product (also referred to as the WebSphere V4.0.1 Plug-In Routine) must reside in its address space. Note: Web applications previously run in a V3.5 Application Server can temporarily be run in the V3.5 runtime shipped with the V4.0.1 product. For more information on the how to do this, see"Migrating from V3.5 SE" on page 169.</li> </ul>
The GWAPI plug-in routine is configured to the HTTP server address space by adding ServerInit, Service, and ServerTerm directives within the HTTP server's httpd.conf file.	Same as for V3.02.	Same as for V3.02
Only one GWAPI plug-in routine can be configured to a single Web server address space. To run multiple levels of the plug-in routine on a system simultaneously, the plug-in routines must be configured within separate HTTP server address spaces.	Same as for V3.02	Same as for V3.02
Does not support Web containers.	Does not support Web containers.	Web containers are configured within J2EE servers using properties contained in a webcontainer.conf configuration file that is provided to the J2EE server as an environment variable. <b>Note:</b> The V4.0.1 Systems Management facilities is used to install Web applications into the Web container. The V4.0.1 Systems Management facilities is used to install Web applications into the Web container. The V4.0.1 Systems

Table 4. Process/execution model comparison (continued)

- WebSphere Application Server for OS/390 V3.02 Standard Edition Planning, Installing, and Using, GC34-4806
- WebSphere Application Server for OS/390 V3.5 Standard Edition Planning, Installing, and Using, GC34-4835
- WebSphere Application Server V4.0.1 for z/OS and OS/390: Assembling J2EE Applications, SA22-7836

## Application assembly and deployment differences

#### Description

This section compares the application assembly and deployment process for WebSphere for z/OS with the application assembly and deployment process for versions 3.02 and 3.5 of the Application Server.

## What this change affects

This support might affect the following areas of WebSphere for z/OS processing.

Area	Considerations
Administration	Application deployment process has changed.
Application development	Application assembly and deployment process has changed.
Auditing	None
Customization	None
General user	None
Operations	None
Interfaces	None

### **Dependencies**

For a complete list of Standard Editions V3.02, V3.5, and WebSphere 4.0.1 J2EE server characteristics, for migration purposes, see Table 2 on page 10.

## **Coexistence considerations**

The following table summarizes the differences in Standard Editions V3.02, SE V3.5 and WebSphere V4.0.1 application assembly and deployment process

Table 5. Application assembly and deployment comparison

SE V3.02	SE V3.5	V4.0.1	
Physical properties, such as the document root in the HFS where HTML and JSPs are stored, the classpath for locating servlet, and Java bean implementations, as well as the application's address (rootURI specification within its host), used during application deployment are specified in the <b>deployedwebapp</b> properties in the was.conf configuration file.	Same as for V3.02.	oot in the HFS where (SPs are stored, the r locating servlet, and nplementations, as well as on's address (rootURI within its host), used ication deployment are the <b>deployedwebapp</b> n the was.conf	Enterprise applications (which can include Web applications) must exist as an Enterprise Archive (.ear) file in order to be deployed into a Web container. The .ear file is provided as input to the System Management Application provided with V4.0.1. The Administration application is able to do full deployment of the application, including resource resolution and installation of the physical files.
		The application level deployment descriptor for each .war file within the application is assigned a "context root". Context roots are equivalent to the root.URI specification that is provided on deployedwebapp was.conf file properties in previous versions of the Application Server.	

Table 5. Application assembly and deployment comparison (continued)

SE V3.02	SE V3.5	V4.0.1
Web application definition properties, such as servlet definitions, and initialization properties, are either specified using <b>webapp</b> properties in the was.conf file, or in a separate webapp.xml file that exists within the Application Server classpath. (The separate document structure allows the developer to supply application assumptions to the administrator in a formalized manner.)	Same as for V3.02.	Web application definition properties, such as servlet definitions, and initialization properties, are contained in a separate web.xml file located in the WEB-INF directory.
Virtual host definitions and binding to the deployed Web applications that are to be served through them are specified in <b>host</b> properties in the was.conf file.	Same as for V3.02 with one addition; it also provides utilities that create the necessary deployment information (.webapp files, or deployedwebapp properties for the was.conf file) from an industry standard Web Application Archive (.war file). This allows applications that have been developed and packaged in a .war file format, using application development tools, to be deployed within the Application Server. The full set of functions contained in the deployment descriptors for Web applications are not supported.	Web applications are able to be imported and assembled into an Enterprise application using the Application Assembly tool that is provided with the product. Once an application is installed into a J2EE Server, it can be exposed through a Virtual Host that is defined within the webcontainer.conf file.

- WebSphere Application Server for OS/390 V3.02 Standard Edition Planning, Installing, and Using, GC34-4806
- WebSphere Application Server for OS/390 V3.5 Standard Edition Planning, Installing, and Using, GC34-4835
- WebSphere Application Server V4.0.1 for z/OS and OS/390: Assembling J2EE Applications, SA22-7836

## WebSphere HTTP session state database repository

#### **Description**

This section compares the WebSphere HTTP Session State database repositories used in Standard Editions V3.02, V3.5 and WebSphere V4.0.1.

## What this change affects

This support might affect the following areas of WebSphere for z/OS processing.

Area	Considerations
Administration	DB2 is set up as part of the J2EE server installation process instead of as part of the WebSphere for OS/390 and z/OS installation process.
Application development	None
Auditing	None
Customization	None
General user	None
Operations	None
Interfaces	None

### **Dependencies**

For a complete list of Standard Editions V3.02, V3.5, and WebSphere 4.0.1 J2EE server characteristics, for migration purposes, see Table 2 on page 10.

## **Coexistence considerations**

The following table summarizes the differences in how DB2 for OS/390 databases for storing session data are set up in Standard Editions V3.02, V3.5 and WebSphere V4.0.1 environments.

Table 6. Setup differences for WebSphere HTTP Session State database repositories

SE V3.02	SE V3.5	V4.0.1
If you are using persistent HTTP Session State, a DB2 for OS/390 database, at a V5.0 or V6.0 level, must be defined as described in <i>WebSphere</i> <i>Application Server for OS/390 V3.5</i> <i>Standard Edition Planning, Installing,</i> <i>and Using,</i> GC34-4835.	If using persistent HTTP Session State, a DB2 for OS/390 database, at a V5.0, V6.0 or V7.0 level, must be defined as described in <i>WebSphere</i> <i>Application Server for OS/390 V3.5</i> <i>Standard Edition Planning, Installing,</i> <i>and Using</i> , GC34-4835.	If using persistent HTTP Session State a DB2, a DB2 for OS/390 database, at a V7.1 level, must be defined as described in <i>WebSphere Application</i> <i>Server V4.0.1 for z/OS and OS/390:</i> <i>Assembling J2EE Applications,</i> SA22-7836.
A Session State database at the DB2 V5 or V6 level can be concurrently shared between V3.02 and V3.5.	A Session State database at the DB2 V5 or V6 level can be concurrently shared between V3.02 and V3.5; a Session State database at the DB2 V7.1 level can be concurrently shared between V3.5 and V4.0.1.	A Session State database at the DB2 V7.1 level can be concurrently shared between V3.5 and V4.0.1.

## For more information

For more detailed information about this support, see:

• WebSphere Application Server for OS/390 V3.02 Standard Edition Planning, Installing, and Using, GC34-4806

- WebSphere Application Server for OS/390 V3.5 Standard Edition Planning, Installing, and Using, GC34-4835
- WebSphere Application Server V4.0.1 for z/OS and OS/390: Assembling J2EE Applications, SA22-7836

### Security mechanism

#### **Description**

This section compares the security mechanism in Standard Editions V3.02, V3.5, and WebSphere V4.0.1.

## What this change affects

This support might affect the following areas of WebSphere for z/OS processing.

e HTTP server's httpd.conf file ers need to be specified within the lescriptors
coorr toro

### **Dependencies**

For a complete list of Standard Editions V3.02, V3.5, and WebSphere 4.0.1 J2EE server characteristics, for migration purposes, see *Table 2* in *Chapter 2*. *Migration roadmap*.

## **Coexistence considerations**

The following table summarizes the differences in how security is handled in an SE V3.02, SE V3.5 and V4.0.1 environment.

SE V3.02	SE V3.5	V4.0.1
SAF-based, LocalOS.	Same as for V3.02.	Same as for V3.02.
<b>User Registry:</b> Users are defined in operating system SAF repository.	<b>User Registry:</b> Same as for V3.02.	User Registry: Same as for V3.02.
Challenge Mechanism for Authentication: HTTP Server protection directives can be set up within the httpd.conf file to make use of the HTTP Basic Authentication function, which require users to provide userid and password for authentication. Client Certificate is provided over HTTPS SSL Connection. The Client Certificate must resolve to a userid within the SAF User Registry.	Challenge Mechanism for Authentication: Same as for V3.02.	<ul> <li>Challenge Mechanism for Authentication: Same as for V3.02 with the following additions:</li> <li>Userid and Password may be obtained via Form-based Login as prescribed by the Servlet V2.2 Specification.</li> <li>The challenge mechanism for components of a Web Application may be configured using either information in the .webapp file that is part of the deployed Web application, or using HTTP server protection directives within the httpd.conf file.</li> </ul>

Table 7. Security mechanism comparison

SE V3.02	SE V3.5	V4.0.1
<b>URL Access Checks:</b> URL access checking can be performed using the authenticated identity. These checks can be configured using HTTP Server protection directives within the httpd.conf file.	<b>URL Access Checks:</b> Same as for V3.02.	URL Access Checks: Same as for V3.02.
<b>Operating System Execution</b> <b>Identity:</b> The system identity in which the request will execute is determined by the protection directives within the HTTP server. The identity resulting from the HTTP server authentication is then used as the Operating System execution identity.	<b>Operating System</b> <b>Execution Identity:</b> Same as for V3.02.	<b>Operating System Execution Identity:</b> All requests inside of the V4.0.1 Web container execute with a system identity equal to that of the application server region.
J2EE Execution Identity: N/A	J2EE Execution Identity: N/A	J2EE Execution Identity: Maintains information about the requestor for use by Web components at runtime. APIs on the input request object allow servlets to retrieve information about the subject of the request, such as information from an X509 certificate or userid. J2EE Services, such as JDBC, can obtain the proper information about a requestor at runtime for use in its service level security checking.
		The user identity that the WebSphere for z/OS J2EE server uses for a J2EE connection, and thus uses for resource authentication, depends on the combination of deployment descriptor values, the parameters of the getConnection method, and run-time environment settings.
Access Control Checks: SAF Checks are performed against resources in the SOMDOBJS facility class. Properties in the was.conf. configuration file specify which resources to check.	WebSphere Access Control Checks: Same as for V3.02.	<b>WebSphere Access Control Checks:</b> Access Control checks to Web Components based on requestor access to roles associated with the Web Component. SAF checks are performed against profiles in the EJBROLE class.
Single Sign-On Capability: No support provided.	Single Sign-On Capability: No support provided.	<b>Single Sign-On Capability:</b> Single Sign-on to a Web Application is supported as described in the Servlet Specification V2.2.
<b>Recommendations and Usage:</b> Authentication must be performed by the HTTP server, using parameters specified in either HTTP server protection directives and/or was.conf file properties.	<b>Recommendations and</b> <b>Usage:</b> Same as for V3.02	<b>Recommendations and Usage:</b> Use the deployment descriptors packaged with Web applications as the basis for authentication and authority checking. Security processing configured within the HTTP server is performed prior to entering the J2EE server environment. Existing protection directives can initially be left in the HTTP server's httpd.conf file. However, you should eventually consider removing them to

Table 7. Security mechanism comparison (continued)

- "Setting up security" found in WebSphere Application Server V4.0.1 for z/OS and OS/390: Installation and Customization, GA22-7834
- WebSphere Application Server for OS/390 V3.02 Standard Edition Planning, Installing, and Using, GC34-4806
- WebSphere Application Server for OS/390 V3.5 Standard Edition Planning, Installing, and Using, GC34-4835
- "Authorization controls for J2EE application components" and "Determining the user ID for resource authentication" found in *WebSphere Application Server V4.0.1* for z/OS and OS/390: Assembling J2EE Applications, SA22-7836

## **Common Connector Framework support**

## **Description**

This section describes Common Connector Framework support.

## What this change affects

This support might affect the following areas of WebSphere for z/OS processing.

Area	Considerations
Administration	None
Application development	IBM recommends moving to WebSphere for z/OS-supported connectors that are designed to implement the Sun Microsystems Corporation's J2EE Connector Architecture. See "WebSphere for z/OS-supported connectors" on page 151 for more information.
Auditing	None
Customization	See "Migration tasks" on page 43.
General user	None
Operations	None
Interfaces	See "Migration tasks" on page 43.

## Dependencies

See "Migration tasks" on page 43.

## **Coexistence considerations**

See "Migration tasks" on page 43.

## **Migration tasks**

SE V3.02	SE V3.5	V4.0.1
Minimal qualities of service and runtime integration are provided using IBM Common Connector Framework (CCF) V1.1. CCF support is not enabled to be user transaction aware. Connectors are configured to the runtime via installing their implementation files within the Application Server classpath. Client programs gain access to connectors via static access to the CCF Connection Factory that is provided by the runtime.	Same as for V3.02.	<ul> <li>CCF Connector support is provided for Web components at the same level as it was provided for versions 3.02 and 3.5. This support is intended as a migration aid for existing Standard Edition customers. If you continue to use the CCF connector support, however, the client identity is no longer placed on the thread. The user identity that the WebSphere for z/OS J2EE server uses for a J2EE connection, and thus uses for resource authentication, depends on the combination of deployment descriptor values, the parameters of the getConnection method, and run-time environment settings.</li> <li>Recommendation: Customers should recode, reassemble, and reinstall existing applications to work with WebSphere for z/OS-supported connectors that are designed to implement the J2EE Connector Architecture. See "WebSphere for z/OS-supported connectors" on page 151 for more information.</li> <li>With these new connectors, however, the following are not supported:</li> </ul>
		<ul><li>The use of CCF extended connectors.</li><li>The use of CCF connectors by Enterprise beans.</li></ul>

Table 8. Common Connector Framework comparison

## For more information

- WebSphere Application Server for OS/390 V3.02 Standard Edition Planning, Installing, and Using, GC34-4806
- WebSphere Application Server for OS/390 V3.5 Standard Edition Planning, Installing, and Using, GC34-4835

## **Accessing CICS**

#### **Description**

This section compares how to access CICS in Standard Editions V3.02, V3.5 and WebSphere V4.0.1.

### What this change affects

This support might affect the following areas of WebSphere for z/OS processing.

Area	Considerations
Administration	None
Application development	See Table 9 on page 45.
Auditing	None
Customization	None
General user	None
Operations	None
Interfaces	None

### **Dependencies**

For a complete list of Standard Editions V3.02, V3.5, and WebSphere 4.0.1 J2EE server characteristics, for migration purposes, see *Table 2* in *Chapter 2*. *Migration roadmap*.

#### **Coexistence considerations**

The following table summarizes how to access CICS in an SE V3.02, SE V3.5 and V4.0.1 environment.

Table 9. Accessing CICS comparison

SE V3.02	SE V3.5	V4.0.1
CICS Transaction Gateway (CTG) product (5648-B43) Version 4.0 provides a CCF based connector that allows access to CommArea based CICS Transaction programs. This connector is not transaction aware. It uses the System Identity (ACEE) on the execution thread for access control checking (see "Security mechanism" on page 39).	CICS Transaction Gateway (CTG) product V4.0 provides a CCF based connector that allows access to CommArea based CICS Transaction programs. This connector is not transaction aware when used within the J2EE Server runtime. It uses the System Identity (ACEE) on the execution thread for access control checking (see "Security mechanism" on page 39).	<ul> <li>CICS Transaction Gateway (CTG) product</li> <li>V4.0.2 provides a J2EE connector that allows access to CommArea based CICS transaction programs. This J2EE connector is designed specifically to work with the resource recovery (RRS) component of z/OS or OS/390, so applications can benefit from two-phase commit capability for transactions.</li> <li>CCF Connector support equivalent to versions 3.02 and 3.5 is still provided, as a migration aid for existing Standard Edition customers. If you continue to use the CCF connector support, however, the client identity is no longer placed on the thread. The user identity that the WebSphere for z/OS J2EE server uses for a J2EE connection, and thus uses for resource authentication, depends on the combination of deployment descriptor values, the parameters of the getConnection method, and run-time environment settings.</li> <li><b>Recommendation:</b> Customers should recode, reassemble, and reinstall existing applications to work with WebSphere for z/OS-supported connectors? on page 151 for more information.</li> <li>With these new connectors, however, the following are <b>not</b> supported:</li> <li>The use of CCF connectors by Enterprise beans.</li> </ul>
Recommendations and Usage: Client authentication and access control checking should be applied to the Web component that is being accessed. Requests should be executed with a system identity equal to that of the HTTP server. Therefore, HTTP protection directives should be configured to allow requests to execute as %%SERVER, thereby enabling system resources, such as existing CICS, IMS, DB2, and files, to only allow access control from Application Server instances. With the most current service level installed, the HTTP server no longer needs to be configured with a Unix System Services ID of UID=0. Therefore, the HTTP Server can be configured with a UID that only provides user level access rights.	Same as for V3.02.	Recommendations and Usage: Client authentication and access control checking should apply to the Web component being accessed via the HTTP client, enabling system resources, such as existing CICS, IMS, DB2, and files, to only allow access control from WebSphere for OS/390 and z/OS instances. (All Web components within the WebSphere V4.0.1 J2EE runtime execute with a system identity equal to that of the J2EE Server.) J2EE servers can be configured with minimal access rights and privileges. For information about using the recommended J2EE connectors, see "WebSphere for z/OS-supported connectors" on page 151 for more information.

- WebSphere Application Server for OS/390 V3.02 Standard Edition Planning, Installing, and Using, GC34-4806
- WebSphere Application Server for OS/390 V3.5 Standard Edition Planning, Installing, and Using, GC34-4835
- WebSphere Application Server V4.0.1 for z/OS and OS/390: Assembling J2EE Applications, SA22-7836
- http://www.ibm.com/software/webservers/appserv/
- The IBM Redbook "Revealed! Architecting Web Access to CICS", located at: http://www.redbooks.ibm.com/abstracts/sg245466.html

## **Accessing IMS**

#### **Description**

This section compares how to access IMS in Standard Editions V3.02, V3.5 and WebSphere V4.0.1.

#### What this change affects

This support might affect the following areas of WebSphere for z/OS processing.

Area	Considerations
Administration	None
Application development	See "Coexistence considerations".
Auditing	None
Customization	None
General user	None
Operations	None
Interfaces	None

#### **Dependencies**

For a complete list of Standard Editions V3.02, V3.5, and WebSphere 4.0.1 J2EE server characteristics, for migration purposes, see *Table 2* in *Chapter 2*. *Migration roadmap*.

#### **Coexistence considerations**

The following table summarizes how to access IMS in Standard Editions V3.02, and V3.5, and a WebSphere for z/OS V4.0.1 environment.

SE V3.02	SE V3.5	V4.0.1
IMS Connect (5655-E51) provides a CCF based connector that allows access to IMS Transaction Programs. This connector is not user transaction aware.	Same as for V3.02.	<ul> <li>IMS V7.1 and IMS Connect for z/OS V1.2 provide J2EE connectors that allow access to IMS databases and to IMS transaction programs, respectively. These J2EE connectors are designed specifically to work with the resource recovery (RRS) component of z/OS or OS/390, so applications can benefit from two-phase commit capability for transactions.</li> <li>The user identity that the WebSphere for z/OS J2EE server uses for a J2EE connection, and thus uses for resource authentication, depends on the combination of deployment descriptor values, the parameters of the getConnection method, and run-time environment settings.</li> <li>CCF Connector support equivalent to versions 3.02 and 3.5 is still provided, as a migration aid for existing Standard Edition customers.</li> <li><b>Recommendation:</b> Customers should recode, reassemble, and reinstall existing applications to work with WebSphere for z/OS-supported connectors that are designed to implement the J2EE Connector Architecture. See "WebSphere for</li> </ul>
Recommendations and Usage: Client authentication and access control checking should be applied to the Web component that is being accessed. Requests should be executed with a system identity equal to that of the HTTP server. Therefore, HTTP protection directives should be configured to allow requests to execute as %%SERVER, thereby enabling system resources, such as existing CICS, IMS, DB2, and files, to only allow access control from Application Server instances. With the most current service level installed, the HTTP server no longer needs to be configured with a Unix	Same as for V3.02.	<ul> <li>z/OS-supported connectors" on page 151 for more information.</li> <li>Recommendations and Usage: Client authentication and access control checking should apply to the Web component being accessed via the HTTP client, enabling system resources, such as existing CICS, IMS, DB2, and files, to only allow access control from WebSphere for OS/390 and z/OS instances.</li> <li>J2EE servers can be configured with minimal access rights and privileges.</li> <li>For information about using the recommended J2EE connectors, see "WebSphere for z/OS-supported connectors" on page 151 for more information.</li> </ul>
System Services ID of UID=0. Therefore, the HTTP Server can be configured with a UID that only provides user level access rights.		

Table 10. Accessing IMS comparison

- WebSphere Application Server for OS/390 V3.02 Standard Edition Planning, Installing, and Using, GC34-4806
- WebSphere Application Server for OS/390 V3.5 Standard Edition Planning, Installing, and Using, GC34-4835

• WebSphere Application Server V4.0.1 for z/OS and OS/390: Assembling J2EE Applications, SA22-7836

# Accessing DB2 for OS/390 through JDBC V2.0 Standard Extension DataSource APIs

## Description

This section compares how to access DB2 for OS/390 through JDBC V2.0 Standard Extension DataSource APIs in standard Editions V3.02, and V3.5 and WebSphere V4.0.1.

## What this change affects

This support might affect the following areas of WebSphere for z/OS processing.

Considerations	
DB2 tables may need to be modified.	
Web applications needing to use JDBC must include a deployment descriptor indicating that JDBC is an external resource that needs to be accessed. The com.ibm.ejs.ns.jndi.CNInitialContext Factory class can not be used for V4.0.1 Web applications.	
None	

## Dependencies

For a complete list of Standard Editions V3.02, V3.5, and WebSphere 4.0.1 J2EE server characteristics, for migration purposes, see *Table 2* in *Chapter 2*. *Migration roadmap*.

## **Coexistence considerations**

The following table summarizes how to access DB2/ESA via JDBC V2.0 Standard Extension DataSource APIs in an SE V3.02, SE V3.5 and V4.0.1 environment.

Table 11. Accessing DB2 for OS/390 through JDBC comparison

SE V3.02	SE V3.5	V4.0.1
Connection pools can be configured using connection pool properties in the was.conf file. Pool configuration settings includes min and max connections, idle connection timeout, and the name of the database driver.	Same as for V3.02.	<ul> <li>WebSphere Application Server V4.0.1 for z/OS and OS/390 requires datasources to be configured using the Administration application.</li> <li>WebSphere for z/OS automatically uses connection pooling to reduce overhead, based on connection management policies specified in the deployment descriptors for J2EE application components. Additionally, connection reuse is enabled through a JVM property for the J2EE server.</li> <li>Web applications needing to use JDBC must include a deployment descriptor indicating that JDBC is an external resource that needs to be accessed.</li> </ul>

SE V3.02	SE V3.5	V4.0.1
A JNDI name can be specified for a datasource object. This name can be used to obtain and release JDBC connections. The com.ibm.ejs.ns.jndi. CNInitialContextFactory class provides an initial context factory for gaining access to the JNDI name space. The datasource implementation returned from the namespace contains implementation for the following methods: • getConnection (userid,Password) • getConnection()	Same as for V3.02	<ul> <li>As part of application deployment, the Administration application resolves references and establishes name spaces which enable application components using J2EE programming techniques to locate such datasources at runtime. The datasource implementation returned from the name space contains implementation for the following methods:</li> <li>getConnection (userid,Password)</li> <li>getConnection()</li> <li>In the Administration application, current functionality introduces a new optional entry field on J2EE datasource definitions that allows specification of an SQLID. If specified, all connections through that datasource will have the specified SQLID setting, which will in turn act as the qualifier for all unqualified table references made through connections that</li> </ul>
		<ul> <li>are created through that datasource.</li> <li>Notes:</li> <li>1. This works for CMP and direct JDBC programming alike.</li> <li>2. If you don't specify SQLID on a datasource definition, the server identity serves as the qualifier for unqualified table references.</li> </ul>
When getConnection is performed with no input parameters, the resultant JDBC handle is established with a primary authorization identity equal to the identity under which the current thread is executing. JDBC Connections can not be used in conjunction with user transactions.	Same as for V3.02	<ul> <li>WebSphere for z/OS is designed to manage its JDBC connection to DB2 as it would any J2EE connector, so the same benefits apply for DB2 as well as for the WebSphere for z/OS-supported connectors for CICS and IMS. The benefits of WebSphere for z/OS connection management include connection pooling, reuse, transaction support, and resource recovery through two-phase commit processing.</li> <li>For J2EE connectors, including the JDBC connection to DB2, the user identity that the WebSphere for z/OS J2EE server uses for a J2EE connection, and thus uses for resource authentication, depends on the combination of deployment descriptor values, the parameters of the getConnection method, and run-time environment settings.</li> </ul>

Table 11. Accessing DB2 for OS/390 through JDBC comparison (continued)

Table 11. Accessing DB2 for OS/390 through JDBC comparison (continued)

- WebSphere Application Server for OS/390 V3.02 Standard Edition Planning, Installing, and Using, GC34-4806
- WebSphere Application Server for OS/390 V3.5 Standard Edition Planning, Installing, and Using, GC34-4835
- WebSphere Application Server V4.0.1 for z/OS and OS/390: Assembling J2EE Applications, SA22-7836

#### JRas support

#### Description

The JRas support has been changed as follows:

- New interfaces allow Java applications to obtain message or trace loggers.
- A customer-supplied trace settings file, instead of runtime environment variables, now enables or disables the collection of trace data.
- Message collection is always enabled.

#### What this change affects

This support might affect the following areas of processing:

Area	Considerations	
<ul> <li>Administration</li> <li>To enable the collection of trace data for Java applications:</li> <li>Provide a trace settings file, and</li> <li>Modify the application server runtime environment vari point to that settings file.</li> </ul>		
Application development	For new Java applications, use the new JRas interfaces for obtaining message and trace loggers. Although the previous interfaces are deprecated, you do not have to change any of the Java applications that currently use them. For additional details, see the topic about logging messages and trace data for Java applications in <i>WebSphere Application Server V4.0.1 for z/OS and OS/390: Assembling J2EE Applications</i> , SA22-7836.	
Auditing	None	
Customization	None	
General user	None	
Operations	Messages or trace data for Java applications might appear in either the error log, the CTRACE data set, or both. Also, because message collection is always enabled, this support might increase message traffic on the master console.	
Interfaces	None	

#### Dependencies

There are no additional hardware, software, or functional dependencies associated with this support.

#### **Coexistence considerations**

There are no coexistence considerations associated with this support.

#### **Migration tasks**

Review the following high-level migration tasks to better understand the impacts to your environment. **Required** tasks apply to all installations enabling the function. **Optional** tasks apply to only specified operating environments or to situations where there is more than one way to set up or enable the function. For more details on the procedures associated with a task, see the reference listed.

Task	Condition	Procedure reference
Recode Java applications to use the new JRas interfaces.	Optional	WebSphere Application Server V4.0.1 for z/OS and OS/390: Assembling J2EE Applications, SA22-7836
<ul> <li>Prepare the runtime environment for logging Java application messages and trace requests, which includes:</li> <li>Creating a trace settings properties file</li> <li>Updating the JVM properties file for the application server</li> </ul>	Required	WebSphere Application Server V4.0.1 for z/OS and OS/390: Assembling J2EE Applications, SA22-7836
Required if existing applications use JRas support.		
Update the environment variables for the application server, to remove the obsolete JRas variables.	Optional	

Table 12. Migration tasks

For more detailed information about this support, refer to the following publications:

- WebSphere Application Server V4.0.1 for z/OS and OS/390: Assembling J2EE Applications, SA22-7836
- WebSphere Application Server V4.0.1 for z/OS and OS/390: Messages and Diagnosis, GA22-7837
- The JRas topic in the Information Center on your WebSphere workstation

#### J2EE services for Web applications

#### Description

J2EE services for Web applications consists of the following:

- Java Message Service (JMS): which provides a framework for developing and supporting Java software components that communicate by creating, sending, and receiving messages. This method of communication, known as messaging, allows components to interact asynchronously and reliably, without knowing more about their communication partners than message formats and destinations. For more information on JMS, see "Java Message Service (JMS)" on page 109.
- JAVA Mail/JAVA Beans Activation Framework: which provides a framework for developing and supporting Java applications that send, store, and receive mail. According to the Sun Microsystems J2EE specification, a JavaMail configuration consists of the following:
  - The JavaMail API implementation, which provides general facilities for reading and sending E-mail.
  - The JavaBeans Activation Framework (JAF), another Java API that handles mail in forms that are more elaborate than plain text (in other words, MIMEs, URL pages, file attachments, and so on).
  - Service providers, which implement protocols for mail transport and storage. In other words, these service providers allow applications to send mail through mail servers and to access stored mail.

The WebSphere for z/OS JavaMail package supports the use of the JavaMail API by all types of application components: Servlets, JavaServer Pages (JSPs), Enterprise JavaBeans, and application clients. This package contains:

- The JavaMail API implementation
- The JAF API
- Two service providers: An SMTP service provider and an IMAP service provide

For more information on JMS, see "JAVA Mail/JAVA Beans Activation Framework" on page 107 and "Java Message Service (JMS)" on page 109.

#### For more information

For more detailed information about this support, refer to the following publications:

• WebSphere Application Server V4.0.1 for z/OS and OS/390: Assembling J2EE Applications, SA22-7836

#### RunAs

#### Description

EJB RunAs is the mechanism defined by J2EE for determining the identity under which an EJB method will run. This support does not directly implement any of the J2EE specification levels, but is a composite of these levels, along with enhanced function. The composite part is that there are three RunAs settings defined, caller, server, and role. The enhanced function is that, RunAs is set at the method level, rather than the J2EE suggested bean level, and there is an option to force the operating system identity to match that of the RunAs setting. The RunAs settings are controlled using the Application Assembly tool, and the synchronization of the operating system identity is controlled using a combination of the SMGUI, and the Application Assembly tool. For more information on RunAs, see "RunAs" on page 122.

#### For more information

For more detailed information about this support, refer to the following publications:

• WebSphere Application Server V4.0.1 for z/OS and OS/390: Assembling J2EE Applications, SA22-7836

# Chapter 7. Migrating existing WebSphere V3.02SE and V3.5SE applications to WebSphere V4.0.1

Once you have migrated the operating system and subsystems to required levels and the WebSphere run time, you must migrate your applications from Standard Editions V3.02 or V3.5.

The following sections contain information about migrating applications to the WebSphere for z/OS J2EE server environment. Because WebSphere for z/OS V4.0.1 requires compliance with the latest J2EE programming and packaging specifications, and requires the use of specific development, assembly, and installation tools, consider reading the following introductory material before using the instructions to migrate application components:

• "Overview of application tools" found in *WebSphere Application Server V4.0.1 for z/OS and OS/390: Assembling J2EE Applications,* SA22-7836 for a brief introduction to tools and processes for developing, assembling, and installing J2EE applications in the WebSphere for z/OS J2EE server.

The following sections contain information on:

- 1. "Background on migration" for a brief introduction to migration concepts, tasks, and recommendations.
- 2. "Migration scenarios for applications running on WebSphere Application Server for z/OS and OS/390 for z/OS or OS/390 Standard Edition" on page 59

#### **Background on migration**

Generally speaking, migration encompasses actions that you complete to ensure that existing applications continue to function correctly on a new version or release of an IBM product.

Table 13 is a checklist of migration actions that might be either required or optional, depending on the type of application you want to migrate and its current runtime environment. The checklist also indicates the role of the most appropriate person to complete each action or set of actions, based on the Sun Microsystems J2EE specification. Many actions are the same as steps for developing, assembling, deploying, and installing a new application, as described in "Creating, assembling and deploying J2EE server applications" found in *WebSphere Application Server V4.0.1 for z/OS and OS/390: Assembling J2EE Applications*, SA22-7836. Familiarity with those procedures will help you complete the migration process more efficiently.

Table 13. Checklist of roles and potential migration actions

x	Potential migration actions:	Condition / Comments		
For	system programmers or administrators:			
x	Understand how product, system, database, or configuration changes might affect your applications.	<b>Required</b> for any migration path. See "Operating system and database requirements" on page 28 for more information.		

x	Potential migration actions:	Condition / Comments				
x	Preconfigure J2EE resources, such as DB2	<b>Optional</b> , depending on requirements of application to be installed (required for connection pooling)				
For a	For application component providers:					
x	Understand how tooling changes might affect your applications	<b>Required</b> because WebSphere for z/OS requires specific tools. See "Application assembly and deployment differences" on page 35 for more information.				
x	Understand how interface changes might affect your applications	<b>Required</b> because WebSphere for z/OS requires compliance with particular levels of programming specifications. Servlets and JSPs must be updated to comply with the Servlet 2.2, JSP 1.1, and SDK 1.3 specifications. Applications using CTG 3.x must change to use CTG 4.0.				
x	Change component design or rewrite source code because of interface changes	<b>Required</b> , depending on the type of application component and its compliance with required levels of programming specifications				
x	Regenerate code to pick up interface enhancements, or enhancements to or maintenance for development tools	<b>Optional</b> , modify to use JRAS function. Modify to use JMS/JAVAMail capability provided in WAS 4.0.1				
For a	pplication assemblers or deployers:					
x	Repackage applications and regenerate metadata because of enhancements to or maintenance for application assembly and deployment tools	<b>Required</b> for all applications to be installed in a WebSphere for z/OS J2EE server.				
For a	pplication installers:					
x	Re-install any reassembled applications to replace existing or add new EAR files.	<b>Required</b> for all applications to run in a WebSphere for z/OS J2EE server				
x	Modify conversation elements because of enhancements to or maintenance for the WebSphere for z/OS Administration application	<b>Required</b> to define and activate a WebSphere for z/OS J2EE server and the J2EE resources associated with it, and to install J2EE applications				

Table 13. Checklist of roles and potential migration actions (continued)

X	Potential migration actions:	Condition / Comments
x	Modify z/OS or OS/390 constructs because of product, system, or configuration changes. Such changes include moving or reconstructing application databases, changing WLM service goals, and so on.	<ul> <li>Required for:</li> <li>Applications that require role-based security <ul> <li>Required: Changes to z/OS Security Server definitions</li> <li>Optional: Redeploy of application deployment with rolename matching z/OS Security Server definitions</li> <li>Web applications that formerly ran in the WebSphere for z/OS Standard Edition environment</li> </ul> </li> </ul>

Table 13. Checklist of roles and potential migration actions (continued)

#### Migration scenarios for applications running on WebSphere Application Server for z/OS and OS/390 for z/OS or OS/390 Standard Edition

Depending on the version of the Standard Edition product you are currently using, you might have to upgrade elements of your z/OS or OS/390 system as well as perform migration actions for your Web applications.

For additional information about the Standard Edition products and WebSphere for z/OS, see:

- "Migrating from V3.5 SE" on page 169 for information about migrating from Standard Edition V3.02 or V3.5, or if you want to run existing Web applications in a Standard Edition environment at the same time you run new Web applications in a WebSphere for z/OS J2EE server.
- WebSphere Application Server for OS/390 Application Server Planning, Installing and Using, Version 3.5, GC34–4835, to determine how to:
  - Install and configure Standard Edition V3.5.
  - Migrate Web applications from previous versions of Standard Edition to the V3.5 runtime provided with the V4.0.1 product.

# Chapter 8. Removing WebSphere V3.02SE or WebSphere V3.5SE

When all applications have been successfully migrated to WebSphereV4.0.1, you can delete your WebSphere Application Server Version 3.02SE or V3.5SE data sets, and remove any version-specific mountpoints you created.

#### Part 3. Migrating from WebSphere V4.0 to WebSphere V4.0.1

Chapter 9. Differences between WebSphere for	
z/OS V4.0 and WebSphere for z/OS V4.0.1	. 65

# Chapter 10. Overall migration tasks to go fromWebSphere for z/OSV4.0.169Gathering the appropriate information69Migrating your runtime from WebSphere for z/OSV4.0 to WebSphere for z/OSV4.0 to WebSphere for z/OS

1.0 to Webbpliele 101 2/ 00 V 1.0.1	•	•	•	•	•	•	10
Exploiting new function in V4.0.1.							71
Upgrading applications that are alread	dy	in	stal	lled	in		
a WebSphere for z/OS J2EE server							71

#### Chapter 11. New function in WebSphere for z/OS

<b>V4.0.1</b>	′3
WebSphere V4.0.1 Release Summary	73
Accessibility	75
Batch compiling JSPs	76
Buffer limits	77
Classloader diagnostics	78
Client certificate support when using the HTTPS	
Transport Handler	31
Client container	32
Concurrency control management 8	35
Container Managed Persistence (CMP) Connection	
and Prepared Statement Pooling 8	37
Customization panels	38
Custom user registry	<i>)</i> 1
Direct Deployment Tool/390fy	<i>э</i> 5
Distributed exceptions.	
*	

I

Dynamic fragment caching	103
HTTP and HTTPS Transport Handlers	105
JAVA Mail/JAVA Beans Activation Framework .	107
Java Message Service (JMS).	109
Java Naming and Directory Interface (JNDI)	
caching	111
Maintaining session data in a DB2 database	112
Modify command	115
Multiple nodes in a sysplex.	117
Peer restart and recovery	119
RunAs	122
SMF record type 80	124
SMF recording: Support of EJB container	125
SMF recording: Support of WebContainer	127
SQLID for managed datasources	129
TDBM database for LDAP	131
TRACESPECIFIC environment variable	133
Trust association interceptor support	135
Type 4 JDBC Connectors in WebSphere for z/OS	
V4.0.1	137
Warm start	139
Web: Application Assembly tool WebSphere	
Application and XDD support	141
Web container security collaborator	143
Web Security	145
Web services for V4.0.1 (SOAP)	147
WebSphere plug-ins for Web servers Support	149
WebSphere for z/OS-supported connectors	151
WebSphere Studio Application Developer	
Integration Edition support for z/OS Connectors	155
- **	

This part of the book is intended for those who are migrating to WebSphere V4.0.1 from WebSphere V4.0 and contains the above chapters:

# Chapter 9. Differences between WebSphere for z/OS V4.0 and WebSphere for z/OS V4.0.1

Following are the differences between WebSphere for z/OS V4.0 and V4.0.1:

	1 2/00 V4.0 and V4.0.1
WebSphere for z/OS V4.0	WebSphere for z/OS V4.0.1
Introduces J2EE server capable of running enterprise applications consisting of Web and Enterprise Java Bean components:	J2EE certified server capable of running enterprise applications consisting of Web and Enterprise Java Bean (EJB) components:
Requires SDK 1.3	• Requires SDK 1.3 and PTF PQ52841.
Supports J2EE 1.2 levels:	• Supports J2EE 1.2 levels:
– Servlet 2.2	– Servlet 2.2
– JSP1.1	– JSP1.1
– JDBC 2.0	– JDBC 2.0
– EJB 1.1	– EJB 1.1
– JNDI 1.2	– JNDI 1.2
– JTA 1.0	– JTA 1.0
– RMI/IIOP 1.0	– RMI/IIOP 1.0
	– JMS 1.1
	– JavaMail 1.1
	– JAF 1.0
	<ul> <li>Client container</li> </ul>
	Introduces Web services equivalent to those provided by:
	• WebSphere AE V4.0
	- HTTP to Stateless Session beans
	Supports specification levels:
	- SOAP 1.1
	– Apache SOAP V2.2
Uses an IBM HTTP Server as its HTTP request handler.	Uses either the HTTP Transport Handler provided with WebSphere for z/OS or an IBM HTTP Server as its HTTP request handler. The port specified on a application request determines which HTTP request handler will handle the request.
	The HTTP Transport Handler should be used for Web applications executing in a Web container.

	Uses either the HTTPS Transport Handler provided with WebSphere for z/OS or an IBM HTTP Server as its HTTP request handler. The port specified on a application request determines which HTTP request handler will handle the request.
	The port for the HTTPS Transport Handler should be used for Web applications executing in a Web container. The SSL port for the HTTP Server should only be used to handle requests for Web applications that are running in the WebSphere for z/OS local redirector plug-in.
cannot be shared across multiple instances of the Web application within a J2EE server instance. Therefore, if HTTP session data is going to be maintained in-memory, only one server region is allowed within that J2EE server instance.	If the HTTP or HTTPS Transport Handler is handling an application request, HTTP session data maintained in-memory still cannot be shared across multiple instances of a Web application. However, HTTP(S) session data stored in-memory can be maintained across multiple J2EE server instances and multiple server regions within each instance. WebSphere for z/OS can route requests for a specific session back to the server instance and server region maintaining the data for that session. If you want to maintain session data across multiple J2EE server instances, you must install a supported Web server and WebSphere plug-in for Web servers on a distributed platform workstation and configure them to communicate with the appropriate WebSphere for z/OS J2EE server instances. If the WebSphere for z/OS local redirector plug-in is handling an application request, the session data cannot be shared across multiple instances of the Web application within a J2EE server instance. Therefore, if session data for an application is going to be maintained in-memory, that application must be placed in a J2EE server instance for

Table 14. Differences between WebSphere for z/OS V4.0 and V4.0.1 (continued)

Table 14. Differences between WebSphere for z/OS V4.0 and V4.0.1 (continued)

Table 14. Differences between WebSphere for	z/OS V4.0 and V4.0.1 (continued)
webcontainer.conf file property settings determine how session data will be maintained in a DB2 database. Only DB2 Session Persistence Version 1 is available. No property is available for changing the persistence version.	<ul> <li>webcontainer.conf file setting for the session.persistenceversion property determine how session data will be maintained in a DB2 database:</li> <li>If this property is not added to the webcontainer.conf file or if it is set to 1, Session Persistence Version 1 is used. This is the persistence version used in previous versions of WebSphere Application Server for z/OS and OS/390 and should only be used if you need to maintain compatibility with these previous versions of the product.</li> </ul>
	<ul> <li>If this property is set to 2, Session Persistence Version 2 is used. Version 2 resembles the session persistence currently available with WebSphere Application Server for Distributed Platforms and may provide improved performance. It requires that you:</li> <li>Use an HTTP(S) Transport Handler to</li> </ul>
	<ul> <li>handle requests, and</li> <li>2. Define a new session database, tablespace, and table as described in WebSphere Application Server V4.0.1 for z/OS and OS/390: Assembling J2EE Applications. The name of this new table must be specified on the webcontainer.conf session.dbtablename property.</li> </ul>
	If you want to maintain session data across multiple J2EE server instances, you must also install a supported Web server and WebSphere plug-in for Web servers on a distributed platform workstation, and configure them to communicate with the appropriate WebSphere for z/OS J2EE server instances.
	If you fail to satisfy these requirements, (i.e., if a request comes in on a port other than one that has been defined for an HTTP(S) Transport Handler), you will encounter session-related errors when running your applications.

Cookies are not required.	If the HTTP Transport Handler will be handling any application requests, cookies must be enabled (the session.cookies.enable property in the webcontainer.conf file must be set to true). <b>Note:</b> If you are maintaining session data
	across multiple server instances, you must also use JSESSIONID as your cookie name. Cookies do not have to be enabled if an HTTP Server will be handling all application requests.
Dynamic fragment caching is not available.	Dynamic fragment caching can be used to cache the output of servlets and JSP files.
WebSphere plug-ins for Web servers can not be used with this version.	WebSphere plug-ins for Web servers can be used to redirect servlet and JSP requests from a Web server installed on a workstation to WebSphere for z/OS where J2EE Web container functions are supported.
The JspBatchCompiler tool is not available on this version.	The JspBatchCompiler tool can be used to pre-compile JSP files. Using this tool usually results in a performance improvement.
Third party custom user registries can not be used for client authentication and authorization.	Third party custom user registries can be used for client authentication and authorization as an alternative to SAF.

Table 14. Differences between WebSphere for z/OS V4.0 and V4.0.1 (continued)

- WebSphere V4.0 introduced a J2EE server that provided support for enterprise applications consisting of Web applications and enterprise java beans (EJBs). Support for Servlets, JSPs, and EJBs is compliant to the J2EE 1.2 architecture and provides all the benefits of this architecture. Tooling supports the J2EE 1.2 required packaging scheme. The J2EE server, unlike prior JAVA runtimes provided by WAS SE, provides container managed services for items such as transactions and security, simplifying the application programmers job. In addition the J2EE server utilizes the z/OS infrastructure to provide Quality of Service (QOS) expected on the 390 platform.
- WebSphere V4.0.1 finishes delivery of all functional items required for certification. This includes delivery of JMS, JAVAMail, and client container support. In addition, WebSphere 4.0.1 provides the initial delivery of Web services.

|
|
|

# Chapter 10. Overall migration tasks to go from WebSphere for z/OS V4.0 to WebSphere for z/OS V4.0.1

This chapter contains the following overall migration task sections:

- "Gathering the appropriate information"
- "Migrating your runtime from WebSphere for z/OS V4.0 to WebSphere for z/OS V4.0.1" on page 70b
- "Exploiting new function in V4.0.1" on page 71
- "Upgrading applications that are already installed in a WebSphere for z/OS J2EE server" on page 71

#### Gathering the appropriate information

Gather the supporting installation documentation for WebSphere V4.0.1. Following are a list of books and other information that are in the WebSphere for z/OS library. They can be found at the following Web site:

http://www.ibm.com/software/webservers/appserv/

- WebSphere Application Server V4.0.1 for z/OS and OS/390: Program Directory, GI10-0680, describes the elements of and the installation instructions for WebSphere for z/OS.
- WebSphere Application Server V4.0.1 for z/OS and OS/390: License Information, LA22-7855, describes the license information for WebSphere for z/OS.
- WebSphere Application Server V4.0.1 for z/OS and OS/390: Installation and *Customization*, GA22-7834, describes the planning, installation, and customization tasks and guidelines for WebSphere for z/OS.
- WebSphere Application Server V4.0.1 for z/OS and OS/390: Messages and Diagnosis, GA22-7837, provides diagnosis information and describes messages and codes associated with WebSphere for z/OS.
- WebSphere Application Server V4.0.1 for z/OS and OS/390: Operations and Administration, SA22-7835, describes system operations and administration tasks.
- WebSphere Application Server V4.0.1 for z/OS and OS/390: Assembling J2EE Applications, SA22-7836, describes how to develop, assemble, and install J2EE applications in a WebSphere for z/OS J2EE server. It also includes information about migrating applications from previous releases of WebSphere Application Server for OS/390, or from other WebSphere family platforms.
- WebSphere Application Server V4.0.1 for z/OS and OS/390: Assembling CORBA Applications, SA22-7848, describes how to develop, assemble, and deploy CORBA applications in a WebSphere for z/OS (MOFW) server.
- WebSphere Application Server V4.0.1 for z/OS and OS/390: System Management User *Interface*, SA22-7838, describes the system administration and operations tasks as provided in the Systems Management User Interface.
- WebSphere Application Server V4.0.1 for z/OS and OS/390: System Management Scripting API, SA22-7839, describes the functionality of the WebSphere for z/OS Systems Management Scripting API product.

## Migrating your runtime from WebSphere for z/OS V4.0 to WebSphere for z/OS V4.0.1

Following are some basic steps in preparing to upgrade from WebSphere for z/OS V4.0 to WebSphere for z/OS V4.0.1:

- **Creating the proper HFS structure for upgrades:** You can install new functional levels of WebSphere for z/OS without disrupting service to your clients provided you have the proper HFS structure in a sysplex and you use what we call a rolling upgrade. See "Overview of creating the proper HFS structure for upgrades" in *WebSphere Application Server V4.0.1 for z/OS and OS/390: Installation and Customization*, GA22-7834 for more information.
- **Backing up your WebSphere for z/OS V4.0 system:** If you want to back up all persistent data for your WebSphere for z/OS system, you must back up:
  - The system management database
  - The LDAP database tables containing the naming space and the interface repository
  - Files in the HFS WebSphere for z/OS runtime information
  - WebSphere for z/OS PROCLIBs
  - WebSphere for z/OS LOADLIBs

For more backup information, see "Guidelines for backup of the WebSphere for z/OS system" in *WebSphere Application Server V4.0.1 for z/OS and OS/390: Installation and Customization*, GA22-7834.

- Applying the minimum service levels for your WebSphere for z/OS V4.0 system in order to migrate to WebSphere for z/OS V4.0.1: There are two paths for migrating from V4.0 to V4.0.1 which have the following prereqs:
  - 1. If you are on a monoplex, or you are on a sysplex and can afford an outage, you need the following WebSphere 4.0 APARS/PTFs:
    - APAR PQ48857 (PTF UQ90027)
    - APAR PQ49276 (PTF UQ55643)
  - 2. If you are on a sysplex and want to do a rolling warmstart, you need the following WebSphere 4.0 APARs/PTFs:
    - APAR PQ48857 (PTF UQ90027)
    - APAR PQ49276 (PTF UQ55643)
    - APAR PQ53552
    - IBM Developer Kit for OS/390, Java2 Technology Edition indicated: APAR PQ52841 (PTF UQ99325)

**Note:** The above service information is current with this edition. See the latest PTF information in the PSP bucket.

• Using the customization dialog or samples in customizing WebSphere for z/OS V4.0.1: There are various configuration choices you may have to make based on whether you used the customization dialog in configuring V4.0. Following are some decision paths that may help you in your installation and configuration to V4.0.1.

Table 15.	Customization	dialog	decisions.
-----------	---------------	--------	------------

If you are upgrading from V4.0 to V4.0.1 and	Then follow	Notes
used the customization dialog in V4.0	the sections named "Warm start" and "Steps for performing a warm start from WebSphere for z/OS V4.0 to V4.0.1" in WebSphere Application Server V4.0.1 for z/OS and OS/390: Installation and Customization, GA22-7834	The customization dialog allows you to load the V4.0 variables you used.
did not use the customization dialog but want the advantages the customization dialog brings	the sections named "Warm start" and "Steps for performing a warm start from WebSphere for z/OS V4.0 to V4.0.1" in WebSphere Application Server V4.0.1 for z/OS and OS/390: Installation and Customization, GA22-7834	You may need to modify the jobs created by the customization dialog according to your specific environment. For example, you may have updated a steplib that did not appear in the V4.0 samples.
did not use the customization dialog and prefer to use the sample jobs instead	See the section called "Migrating from WebSphere for z/OS V4.0 to V4.0.1 without the customization dialog" in the appendix of <i>WebSphere</i> <i>Application Server V4.0.1 for z/OS</i> <i>and OS/390: Installation and</i> <i>Customization,</i> GA22-7834.	

#### Exploiting new function in V4.0.1

No application changes are required if the warmstart process is utilized when migrating to WebSphere for z/OS V4.0.1 from WebSphere for z/OS V4.0. Existing application and server definitions will be preserved across the migration installation, and existing applications will run as is. However, some changes are required, in the run time and in the applications, to exploit new function introduced in WebSphere for z/OS V4.0.1. These changes are documented in the line item information provided in the following sections. For each function that you plan to exploit, carefully review the line item information for:

- Additional prerequisite products
- · Additional configuration tasks
- Interface changes

Use an application development environment such as WebSphere Studio Application Developer Integration Edition for new application development. Also, some functions introduced in WebSphere for z/OS V4.0.1 require the use of the Application Assembly tool level available on the WebSphere for z/OS download Web-site at General Availability, located at:

http://www.ibm.com/software/webservers/appserv/

## Upgrading applications that are already installed in a WebSphere for z/OS J2EE server

The following notes apply to applications that you have previously installed in a WebSphere for z/OS J2EE server:

#### Notes:

- 1. You may install multiple versions of the same application in the same J2EE server, as long as each application version is uniquely named, separately packaged and installed through the WebSphere for z/OS Application Assembly tool. If each version of the application requires a different database schema, you may define a separate J2EE resource connection for each application.
- 2. If you make changes to an already installed application, you may:
  - a. Create a new conversation in the Administration application tool
  - b. Replace the existing application EAR file
  - c. Validate, commit, and activate the conversation with the Administration application tool

Use this process as a replacement for the Standard Edition servlet reloading function. The servlet reloading function that existed in previous versions of the Application Server is no longer supported. WLM commands are now used to refresh servlets without causing an interruption of service.

#### Chapter 11. New function in WebSphere for z/OS V4.0.1

This chapter discusses new functions delivered in WebSphere V4.0.1.

The new WebSphere V4.0.1 functions will contain the following:

- Description
- Summary of the WebSphere for z/OS tasks or interfaces that might be affected
- Coexistence considerations, if any, that are associated with the item
- Migration procedures, if any, that are associated with the item
- References to other publications that contain additional detailed information

WebSphere for z/OS is designed in compliance with the Sun Microsystems Java<sup>TM</sup> 2 Platform, Enterprise Edition (J2EE<sup>TM</sup>) 1.2 specifications. This compliance has been verified by successful execution of Sun's J2EE 1.2 Compatibility Test Suite (CTS) against the V4.0.1 product.

The CTS verifies J2EE 1.2 compliance, and also checks that a product does not support application programming interfaces (APIs) that are outside the J2EE 1.2 specifications. To pass the CTS, a product must ship the J2EE 1.2 APIs— nothing more, nothing less. A consequence of this testing is that it also "flags" when a vendor ships J2EE capabilities that are beyond the J2EE 1.2 specifications.

One such capability is the ability to connect to existing IMS and CICS applications resident on the z/OS or S/390 platform. The J2EE Connection Architecture (JCA), which is part of the more advanced J2EE 1.3 specifications, provides this capability. WebSphere for z/OS does not currently support J2EE 1.3 or the JCA subset. However, WebSphere for z/OS V4.0.1 delivers an IBM implementation within its run-time, referred to as "connection management", that supports access to IMS and CICS connectors optimized for the z/OS and S/390 platform. Customers will need to activate this capability. Activation of this capability does not compromise the J2EE 1.2 function delivered by WebSphere for z/OS V4.0.1 nor does it compromise the scapability provides function beyond the J2EE 1.2 specifications, if you elect to activate this capability, the presence of this run-time extension will be detected and flagged by J2EE 1.2 CTS. Customers who wish to run the CTS against WebSphere for z/OS V4.0.1 to verify IBM's compatibility, or who want to maintain a pure J2EE 1.2 environment, should not activate the run-time extension.

"WebSphere for z/OS-supported connectors" on page 151 describes WebSphere for z/OS connection management in more detail.

#### WebSphere V4.0.1 Release Summary

The following list summarizes the WebSphere updates that were introduced with WebSphere Application Server V4.0.1 for z/OS and OS/390. For more information, refer to the detailed section for each item.

Table 16. Summary of WebSphere updates for WebSphere Application Server V4.0.1 for z/OS and OS/390.

For Information About:	Refer to :
Accessibility	75
Batch compiling JSPs	76

Table 16. Summary of WebSphere updates for WebSphere Application Server V4.0.1 for z/OS and
OS/390. (continued)

T

For Information About:	Refer to :
Buffer limits	77
Classloader diagnostics	78
Client certificate support when using the HTTPS Transport Handler	81
Client container	82
Concurrency control management	85
Container Managed Persistence (CMP) Connection and Prepared Statement Pooling	87
Customization panels	88
Custom user registry	91
Direct Deployment Tool/390fy	95
Distributed exceptions	99
Dynamic fragment caching	103
HTTP and HTTPS Transport Handlers	105
JAVA Mail/JAVA Beans Activation Framework	107
Java Message Service (JMS)	109
Java Naming and Directory Interface (JNDI) caching	111
Maintaining session data in a DB2 database	112
Modify command	115
Multiple nodes in a sysplex	117
Peer restart and recovery	119
RunAs	122
SMF record type 80	124
SMF recording: Support of EJB container	125
SMF recording: Support of WebContainer	127
SQLID for managed datasources	129
TDBM database for LDAP	131
TRACESPECIFIC environment variable	133
Trust association interceptor support	135
Type 4 JDBC Connectors in WebSphere for z/OS V4.0.1	137
Warm start	139
Web: Application Assembly tool WebSphere Application and XDD support	141
Web container security collaborator	143
Web Security	145
Web services for V4.0.1 (SOAP)	147
WebSphere plug-ins for Web servers Support	149
WebSphere for z/OS-supported connectors	151
WebSphere Studio Application Developer Integration Edition support for z/OS Connectors	155

#### Accessibility

#### **Description**

Successful access to information and use of information technology by people who have disabilities is known as "accessibility".

#### What this change affects

This support might affect the following areas of processing:

Area	Considerations
Administration	The changes will be effective after the reinstall of the Administration application.
Application development	None
Auditing	None
Customization	None
General user	Short cut changes were made (for example; save is now on Ctrl+s and no longer on F3).
Operations	None
Interfaces	None

#### Dependencies

There are no software or functional dependencies associated with this support.

#### **Coexistence considerations**

There are no coexistence considerations associated with this support.

#### **Migration tasks**

Review the following high-level migration tasks to better understand the impacts to your environment. **Required** tasks apply to all installations enabling the function. **Optional** tasks apply to only specified operating environments or to situations where there is more than one way to set up or enable the function. For more details on the procedures associated with a task, see the reference listed.

Table 17. Accessibility migration tasks

Task	Condition	Procedure reference
Reinstall the Administration application by doing a warmstart to WebSphere V4.0.1.	Required	WebSphere Application Server V4.0.1 for z/OS and OS/390: Installation and Customization, GA22-7834

#### For more information

For more detailed information about accessibility, refer to the following:

- WebSphere Application Server V4.0.1 for z/OS and OS/390: Installation and Customization, GA22-7834
- See also, the online help in the Administration application.

#### **Batch compiling JSPs**

#### Description

As an IBM enhancement to JSP support, WebSphere for z/OS provides a batch JSP compiler tool called the JspBatchCompiler tool. Use this tool to batch compile your JSP files.

Batch compiling JSP files makes the J2EE server's response to the first request for a JSP file much faster because the JSP is translated and compiled into a servlet before any request is received. Batch compiling is also useful as a fast way to resynchronize all of the JSP files for an application.

#### What this change affects

Area	Considerations
Administration	The MVS user ID that will be used to execute the JSP precompile script should be defined with an OMVS segment which specifies the same UID and GID as the user ID used to start the server regions in which the compiled JSPs will be used.
Application development	None
Auditing	None
Customization	None
General user	None
Operations	None
Interfaces	None

This support might affect the following areas of processing:

#### **Dependencies**

There are no software or functional dependencies associated with this support.

#### **Coexistence considerations**

There are no coexistence considerations associated with this support.

#### Migration tasks

Review the following high-level migration tasks to better understand the impacts to your environment. **Required** tasks apply to all installations enabling the function. **Optional** tasks apply to only specified operating environments or to situations where there is more than one way to set up or enable the function. For more details on the procedures associated with a task, see the reference listed.

Table 18. Batch compiling of JSPs migration tasks

Task	Condition	Procedure reference
Set up proper ID authorizations	Required	WebSphere Application Server V4.0.1 for z/OS and OS/390: Assembling J2EE Applications

#### For more information

For more detailed information about batch compiling JSPs, refer to *WebSphere Application Server V4.0.1 for z/OS and OS/390: Assembling J2EE Applications* 

#### **Buffer limits**

#### Description

The Server has been enhanced to reject requests greater than 10MB (local and remote). The 10MB limit is a GIOP message size limit, so the effective limit for application parameters will be slightly less than 10MB. Precisely how much less is dependent on the size of service contexts which are also passed with the request.

#### What this change affects

This support might affect the following areas of processing:

Area	Considerations
Administration	None
Application development	The 10M GIOP message limit should be taken into account when developing applications that flow large quantities of data. If your application flows data in pieces below this limit, this new functionality will not affect you. Check your applications and make appropriate changes if necessary.
Auditing	None
Customization	None
General user	None
Operations	None
Interfaces	None

#### **Dependencies**

There are no software or functional dependencies associated with this support.

#### **Coexistence considerations**

There are no coexistence considerations associated with this support.

#### **Migration tasks**

Review the following high-level migration tasks to better understand the impacts to your environment. **Required** tasks apply to all installations enabling the function. **Optional** tasks apply to only specified operating environments or to situations where there is more than one way to set up or enable the function. For more details on the procedures associated with a task, see the reference listed.

Table 19. Buffer limits migration tasks

Task	Condition	Procedure reference
When developing applications that flow large quantities of data the 10M GIOP message limit should be taken into account. Check your applications and make appropriate changes if necessary. If your application flows data in pieces below this limit, this new functionality will not affect you.	Optional	See WebSphere Application Server V4.0.1 for z/OS and OS/390: Assembling J2EE Applications, SA22-7836 for more information on buffer limits.

#### For more information

For more detailed information about buffer limits, refer to the following:

• WebSphere Application Server V4.0.1 for z/OS and OS/390: Assembling J2EE Applications, SA22-7836

#### **Classloader diagnostics**

#### Description

WebSphere for z/OS uses several different class loaders to install different application components in a J2EE server. The interactions of these class loaders and application packaging can affect the successful initialization of your applications in the WebSphere for z/OS run-time environment.

You can successfully use WebSphere for z/OS classloader defaults for most applications. WebSphere for z/OS now uses application mode as the default mode for its application class loaders. This change means that the default mode is now the same for WebSphere for z/OS class loaders and the class loaders in WebSphere Application Server environments on other platforms (such as Windows NT). In other words, when you port applications from those other environments to WebSphere for z/OS, you should not need to alter classloader operation.

If you do, however, encounter classloader errors on WebSphere for z/OS, you might need to alter classloader operation or repackage application components. To help you diagnose and correct errors related to class loaders and application packaging, WebSphere for z/OS now issues new error or warning messages for reporting specific conditions related to loading application classes. These new messages are issued at application run-time, and their explanations provide diagnostic procedures for correcting the reported condition.

#### What this change affects

Area	Considerations
Administration	None
Application development and deployment	Because of the changed default value for classloader mode, you might want to review the information about classloader operation on WebSphere for z/OS, which appears in <i>WebSphere Application Server V4.0.1 for z/OS and OS/390: Assembling J2EE Applications</i> , SA22-7836.
Auditing	None
Customization	Because of the changed default value for classloader mode, you might want to review the information about classloader operation on WebSphere for z/OS, which appears in WebSphere Application Server V4.0.1 for z/OS and OS/390: Assembling J2EE Applications, SA22-7836.
General user	None
Operations	Operators might see the new WebSphere for z/OS error or warning messages related to loading classes; these new messages are issued to the console as well as the job log for the affected J2EE server. Correcting the possible errors might require the assistance of system or application programmers, because the corrective procedures sometimes involve repackaging applications, resetting J2EE server properties, and restarting the server, or a combination of these activities.

This support might affect the following areas of processing:

Area	Considerations
Interfaces	<ul> <li>WebSphere for z/OS provides the following J2EE server settings to control classloader operation:</li> <li>JVM properties: <ul> <li>com.ibm.ws.classloader.ejbDelegationMode</li> <li>com.ibm.ws.classloader.J2EEApplicationMode</li> <li>com.ibm.ws.classloader.warDelegationMode</li> <li>com.ibm.ws390.server.classloadermode</li> </ul> </li> <li>Environment variables APP EXT DIR and WS EXT DIRS</li> </ul>
	<ul> <li>WebSphere for z/OS issues new error or warning messages related to classloader operation:</li> <li>BBOJ0036E</li> <li>BBOJ0037E</li> <li>BBOJ0038E</li> <li>BBOJ0039W</li> <li>BBOJ0040W</li> <li>BBOJ0041E</li> <li>BBOJ0042E</li> </ul>

#### **Dependencies**

There are no software or functional dependencies associated with this support.

#### **Coexistence considerations**

There are no coexistence considerations associated with this support.

#### **Migration tasks**

Review the following high-level migration tasks to better understand the impacts to your environment. **Required** tasks apply to all installations enabling the function. **Optional** tasks apply to only specified operating environments or to situations where there is more than one way to set up or enable the function. For more details on the procedures associated with a task, see the reference listed.

Table 20. Classloader diagnostics migration tasks

Task	Condition	Procedure reference
To get this new function, install service level W401400 according to warmstart procedures	Required	WebSphere Application Server V4.0.1 for z/OS and OS/390: Installation and Customization, GA22-7834
Review information about classloader operation on WebSphere for z/OS to determine whether you need to repackage application components or reset classloader properties for existing J2EE servers	Optional	WebSphere Application Server V4.0.1 for z/OS and OS/390: Assembling J2EE Applications, SA22-7836
<b>Recommendation:</b> If any existing J2EE servers use 0 (module mode) as the value for JVM property com.ibm.ws390.server.classloadermode, IBM recommends changing this property setting to 2 (application mode), which is the new default mode.		

Task	Condition	Procedure reference
<b>Recommendation:</b> Test your applications in a J2EE server that uses the new JVM property com.ibm.ws.classloader.J2EEApplicationMode set to true. This new mode complies with the Sun Microsystems J2EE 1.3 specification for classloader operation.	Optional	WebSphere Application Server V4.0.1 for z/OS and OS/390: Assembling J2EE Applications SA22-7836

Table 20. Classloader diagnostics migration tasks (continued)

#### For more information

The following resources provide additional information:

- WebSphere Application Server V4.0.1 for z/OS and OS/390: Assembling J2EE Applications, SA22-7836 contains the following:
  - Information about how WebSphere for z/OS class loaders interact, and how that interaction affects application component packaging
  - Instructions for setting system properties to control classloader operation
- WebSphere Application Server V4.0.1 for z/OS and OS/390: Messages and Diagnosis, GA22-7837 documents the new error or warning messages for reporting, and diagnostic procedures for correcting, specific classloader errors.
- The integrated WebSphere Application Server Advanced Edition and WebSphere Application Server Enterprise Edition InfoCenter provides general information about classpaths and search orders. The InfoCenter is available at: http://www.ibm.com/software/webservers/appserv/infocenter.html

#### Client certificate support when using the HTTPS Transport Handler

#### Description

Using SSL, WebSphere for z/OS allows you to:

- Set up and administer your own certificate authority (CA), and administer your own certificates.
- Set up client authentication using client certificates signed by an internal CA. Using an internal CA to sign your client certificates is independent of whether you used an internal or external CA to sign your server certificate.
- Set up client authentication using a server certificate signed by an external CA .
- Set up client authentication using client certificates that are signed by an external CA.

#### What this change affects

This support might affect the following areas of processing:

Area	Considerations		
Administration	Client and server certificates must be properly set up for use with the WebSphere for z/OS HTTPS Transport Handler.		
Application development	None		
Auditing	None		
Customization	None		
General user	None		
Operations	None		
Interfaces	None		

#### **Dependencies**

The J2EE server instance must be configured for SSL.

#### **Coexistence considerations**

There are no coexistence considerations associated with this support.

#### **Migration tasks**

#### For more information

For more detailed information about setting up client certificate support, refer to *WebSphere Application Server V4.0.1 for z/OS and OS/390: Installation and Customization* 

#### **Client container**

#### Description

The client container is a Windows-based implementation of the J2EE Application Client Container, which provides an execution environment for Java application client programs. Applications are launched, within their own JVM, from an ear file containing a fully-deployed application client jar. The application client program then executes within the container, using resources and services provided by the container. JNDI services allow the application client program to lookup EJB services executing in the WebSphere for z/OS EJB container, and other J2EE application client container API's such as JDBC and RMI provide access to additional local and distributed services.

Application clients are first tier client programs that execute in their own Java virtual machines. Application clients follow the model for Java technology-based applications - they are invoked at their main method and run until the virtual machine is terminated. Like other J2EE application components, application clients depend on a container to provide system services.

An application client container includes several services such as security, transaction, naming, application programming interfaces, and packaging and deployment. A minimal implementation must include security and packaging and deployment, and the supported J2EE APIs must include JDBC, RMI-IIOP, JNDI, and client-side EJB.

#### What this change affects

This support might affect the following areas of processing:

Area	Considerations
Administration	None
Application development	None
Auditing	None
Customization	None
General user	None
Operations	None
Interfaces	None

#### **Dependencies**

There are no software or functional dependencies associated with this support.

#### **Coexistence considerations**

The WebSphere for z/OS Application Client Container, as installed on Windows NT/2000, provides J2EE interoperability with the WebSphere for z/OS Application Server running on z/OS. Installation of this product will replace the default JVM for the workstation - the user is notified during the installation.

#### **Migration tasks**

Review the following high-level migration tasks to better understand the impacts to your environment. **Required** tasks apply to all installations enabling the function. **Optional** tasks apply to only specified operating environments or to

situations where there is more than one way to set up or enable the function. For more details on the procedures associated with a task, see the reference listed.

Table 21. Client container migration tasks

Task		Condition	Procedure reference	
20	stall the Application Client container on a Windows NT or 00 platform: Use FTP binary to download the self-extracting zip file containing the installation from the HFS where WebSphere	Required	See WebSphere Application Serve V4.0.1 for z/OS and OS/390: Assembling J2EE Applications, SA22-7836 for details.	
	for $z/OS$ is installed to the Windows workstation where you want to install the Application Client container. The file on the $z/OS$ HFS is named			
	/usr/lpp/WebSphere/bin/J2EEClient_NT.zip			
2.	Run the self-extracting zip file on your workstation to extract all of the files to a new work directory.			
3.	From the work directory, run the extracted setup.exe program. The defaults will generally be acceptable, and will result in the creation of a new directory named C:\WebSphere\AppClient, which is the installation root directory. All of the tools are supplied as batch files, and are located in the bin subdirectory under the installation root directory.			
4.	You will need to create a text file named jndi.properties, and place it in the \properties subdirectory within the installation root directory (e.g., c:\WebSphere\AppClient\properties\jndi.properties). This file overrides the property in com/ibm/websphere/naming/jndiprovider.properties (loaded from ns.jar in the app client lib) and should contain the following line:			
co	m.ibm.websphere.naming.namespaceroot=bootstraphostroot			
file z/ we	eploy a J2EE Application containing an Application Client jar e. This requires the use of the Application Assembly tool for OS with Application Client Support (packaged separately), as ell as the Application Client Resource Configuration Tool ackaged with the Application Client Container).	Optional	See WebSphere Application Server V4.0.1 for z/OS and OS/390: Assembling J2EE Applications, SA22-7836 for details.	
1.	Use the Application Assembly tool with Application Client support to build an EAR file with an Application Client jar file.			
2.	Take the EAR file and run it through Application Client Resource Configuration Tool (WebSphere\AppClient\bin\clientConfig.bat) to define/add client resources.			

Table 21. Client container migration tasks (continued)

Task	Condition	Procedure reference
Run an Application Client. This requires the use of the Client Container Launcher (packaged with the Application Client Container). This tool can be invoked using the following command line: c:> C:\WebSphere\AppClient\bin\launchClient <i>earFileName args</i>	Optional	See WebSphere Application Server V4.0.1 for z/OS and OS/390: Assembling J2EE Applications, SA22-7836 for details.
where <i>earFileName</i> is the fully qualified name of the deployed ear file from the preceding task and <i>args</i> are any additional Java arguments, e.g. special client container and/or application arguments, etc If the tool is invoked without any arguments, it will display a screen of help text, including optional client container arguments.		
If you need to modify the address of the WebSphere for z/OS Application Server to which your application client container connects, you can modify the following property in the setupCmdLine.bat file (found in the \bin subdirectory of the installation root directory): set COMPUTERNAME=yourWebSphereAppServerOrbHost		
where <i>yourWebSphereAppServerOrbHost</i> is a valid ip host address.		

#### For more information

For more detailed information about client container, refer to the following:

- WebSphere Application Server V4.0.1 for z/OS and OS/390: Assembling J2EE Applications, SA22-7836
- See the readme.html file included in the root installation directory of the Application Client Container. This page includes links to several useful online resources concerning the Application Client Container.

#### **Concurrency control management**

#### Description

WebSphere for z/OS concurrency control management provides flexibility that might improve transaction throughput for new or existing Java<sup>TM</sup> 2 Platform, Enterprise Edition (J2EE<sup>TM</sup>) applications. Application assemblers can specify one of two concurrency control options, pessimistic or optimistic, for Enterprise beans that use container-managed persistence (CMP beans). These concurrency control options specify, to some degree, how WebSphere for z/OS and relational database resource managers handle concurrent access to data by CMP beans.

This WebSphere for z/OS concurrency control management support is equivalent to the concurrency control management available through WebSphere Application Server Advanced Edition Version 4.0 FixPak 2 (also known as Version 4.0.2).

**Restriction:** With the WebSphere for z/OS concurrency control management support only, you cannot use optimistic concurrency control for Enterprise beans that have CMP fields of type float or double because there is a loss of precision when storing these fields into a DB2 database. The loss of precision occurs because Java floating point is IEEE format, whereas DB2 stores only zSeries Hex floating point. While DB2 performs conversions to or from IEEE and Hex floating point format during database load or store operations, an inherent round-off error occurs. The resulting change in precision interferes with the correct operation of the "over-qualified update" programming technique used for optimistic concurrency control.

#### What this change affects

This support might affect the following areas of processing:

Area	Considerations		
Administration	None		
Application development	Existing applications do not require any changes to code or deployment specifications; however:		
	<ul> <li>Application throughput might improve if existing CMP beans are reassembled with different deployment specifications, and are reinstalled in a WebSphere for z/OS J2EE server.</li> </ul>		
	• Beans that manage their own persistence (BMP beans) may need to change the SELECT FOR UPDATE statement by adding a WITH RR KEEP UPDATE LOCKS or WITH RS KEEP UPDATE LOCKS clause. Adding the appropriate WITH clause prevents DB2 from demoting update (U) locks to share (S) locks when the resultset returned by executing the SELECT statement is closed.		
Auditing	None		
Customization	None		
General user	None		
Operations None			
Interfaces	<ul> <li>The WebSphere for z/OS Application Assembly tool has new bean properties that can be selected through the IBM Extensions tabs.</li> <li>WebSphere for z/OS issues new warning messages: BBOJ0019W and BBOJ0020W</li> </ul>		

#### **Dependencies**

There are no software or functional dependencies associated with this support.

#### **Coexistence considerations**

Applications that use concurrency control can be hosted only on J2EE servers running at service level W401030. If your installation is using replicated servers, you must make sure that each server replica is running at this or a higher service level.

#### **Migration tasks**

Review the following high-level migration tasks to better understand the impacts to your environment. **Required** tasks apply to all installations enabling the function. **Optional** tasks apply to only specified operating environments or to situations where there is more than one way to set up or enable the function. For more details on the procedures associated with a task, see the reference listed.

Table 22. Concurrency control management migration tasks

Task	Condition	Procedure reference
To get this new function, install service level W401030 according to warmstart procedures	Required	WebSphere Application Server V4.0.1 for z/OS and OS/390: Installation and Customization, GA22-7834
Reassemble applications containing CMP beans to select the appropriate concurrency control option, and reinstall the application in a WebSphere for z/OS J2EE server.	Required	WebSphere Application Server V4.0.1 for z/OS and OS/390: Assembling J2EE Applications, SA22-7836
If you are porting applications from WebSphere servers on the workstation to a WebSphere for z/OS J2EE server: Recode BMP beans to use a WITH RR KEEP UPDATE LOCKS or WITH RS KEEP UPDATE LOCKS clause on the SELECT FOR UPDATE statement. Adding the appropriate WITH clause prevents DB2 from demoting update locks to share locks.	Required only for BMP beans that use specific isolation levels.	WebSphere Application Server V4.0.1 for z/OS and OS/390: Assembling J2EE Applications, SA22-7836
After recoding, reassemble and install the BMP bean in a WebSphere for z/OS J2EE server.		

#### For more information

For more detailed information about concurrency control management, refer to *WebSphere Application Server V4.0.1 for z/OS and OS/390: Assembling J2EE Applications*, SA22-7836.

# Container Managed Persistence (CMP) Connection and Prepared Statement Pooling

#### Description

WebSphere Container Managed Persistence (CMP) Connection and Prepared Statement Pooling, aids in the management of CMP Bean performance. It does so by pooling and reusing both JDBC connections and prepared statements, and allowing reliable across-transaction pooling. The two-tier structure pools prepared statements with their corresponding connections. This in turn is associated with a thread (across transactions) or transaction (within a transaction).

In order for a CMP Bean to persist its data, the EJB container must utilize a database connection and a set of prepared statements. The database to which it connects may be accessed several times, so it is redundant to create a new connection and a new set of prepared statements with each access.

#### What this change affects

Area	Considerations
Administration	None
Application development	None
Auditing	None
Customization	You now have the option to change your CMP connection pooling policy or modify your CMP connection pooling configuration values.
General user	None
Operations	None
Interfaces	None

This support might affect the following areas of processing:

#### Dependencies

There are no software or functional dependencies associated with this support.

#### **Coexistence considerations**

There are no coexistence considerations associated with this support.

#### **Migration tasks**

There are no migration tasks associated with this support.

#### For more information

For more detailed information about "Container Managed Persistence (CMP) Connection and Prepared Statement Pooling" refer to the following:

- WebSphere Application Server V4.0.1 for z/OS and OS/390: Operations and Administration, SA22-7835
- WebSphere Application Server V4.0.1 for z/OS and OS/390: Assembling J2EE Applications, SA22-7836

#### **Customization panels**

#### **Description**

The customization dialog is intended for the system programmer or administrator responsible for installing and customizing WebSphere for z/OS. The customization dialog was added in WebSphere for z/OS through a Small Programming Enhancement (SPE) PTF, and has been extended in WebSphere for z/OS Version 4.0.1 to provide support for migration from previous releases of WebSphere for z/OS Version 4. The dialog covers a portion of WebSphere for z/OS customization. Specifically, it creates tailored jobs to:

- Copy the generated jobs into your system libraries.
- Create the system management HFS structure and the initial environment file.
- Create and customize the LDAP server
- Set up WebSphere for z/OS security controls (RACF)
- Define the WebSphere for z/OS runtime configuration (systems management server, naming server, interface repository server, daemon server)
- Run the installation verification programs (IVPs)

#### What this change affects

This support might affect the following areas of processing:

Area	Considerations
Administration	<ul> <li>If you used the customization dialog in configuring V4.0 then go to the sections named "Warm start" and "Steps for performing a warm start from WebSphere for z/OS V4.0 to V4.0.1" in <i>WebSphere Application Server V4.0.1 for z/OS and OS/390: Installation and Customization,</i> GA22-7834.</li> <li>Note: The customization dialog allows you to load the V4.0 variables you used.</li> </ul>
	<ul> <li>If you did not use the customization dialog but want the advantages the customization dialog brings, see the sections named "Warm start" and "Steps for performing a warm start from WebSphere for z/OS V4.0 to V4.0.1" in <i>WebSphere Application Server V4.0.1 for z/OS and OS/390: Installation and Customization</i>, GA22-7834.</li> <li>Note: You may need to modify the jobs created by the customization dialog according to your specific environment. For example, you may have updated a STEPLIB that did not appear in the V4.0 samples.</li> </ul>
	• If you did not use the customization dialog and prefer to use the sample jobs instead, then see the section called "Migrating from WebSphere for z/OS V4.0 to V4.0.1 without the customization dialog" in the appendix of <i>WebSphere Application Server V4.0.1 for z/OS and OS/390: Installation and Customization,</i> GA22-7834.
Application development	None
Auditing	None

Area	Considerations
Customization	<ul> <li>If you used the customization dialog in configuring V4.0 then go to the sections named "Warm start" and "Steps for performing a warm start from WebSphere for z/OS V4.0 to V4.0.1" in WebSphere Application Server V4.0.1 for z/OS and OS/390: Installation and Customization, GA22-7834.</li> <li>Note: The customization dialog allows you to load the V4.0 variables you used.</li> </ul>
	<ul> <li>If you did not use the customization dialog but want the advantages the customization dialog brings the sections the sections named "Warm start" and "Steps for performing a warm start from WebSphere for z/OS V4.0 to V4.0.1" in <i>WebSphere Application Server V4.0.1 for z/OS and OS/390: Installation and Customization,</i> GA22-7834.</li> <li>Note: You may need to modify the jobs created by the customization dialog according to your specific environment. For example, you may have updated a STEPLIB that did not appear in the V4.0 samples.</li> </ul>
	• If you did not use the customization dialog and prefer to use the sample jobs instead then see the section called "Migrating from WebSphere for z/OS V4.0 to V4.0.1 without the customization dialog" in the appendix of <i>WebSphere Application Server V4.0.1 for z/OS and OS/390: Installation and Customization,</i> GA22-7834.
General user	None
Operations	None
Interfaces	None

#### Dependencies

There are no software or functional dependencies associated with this support.

#### **Coexistence considerations**

There are no coexistence considerations associated with this support.

#### **Migration tasks**

Review the following high-level migration tasks to better understand the impacts to your environment. **Required** tasks apply to all installations enabling the function. **Optional** tasks apply to only specified operating environments or to situations where there is more than one way to set up or enable the function. For more details on the procedures associated with a task, see the reference listed.

Table 23. Customization panels migration tasks

Task	Condition	Procedure reference
Run the customization dialog if you installed/configured your V4.0 system with the customization dialog.	Recommended	See the sections named "Warm start" and "Steps for performing a warm start from WebSphere for z/OS V4.0 to V4.0.1" in WebSphere Application Server V4.0.1 for z/OS and OS/390: Installation and Customization, GA22-7834.
Run the customization dialog if you did not use the customization dialog but want the advantages the customization dialog brings.	Recommended	See the sections named "Warm start" and "Steps for performing a warm start from WebSphere for z/OS V4.0 to V4.0.1" in WebSphere Application Server V4.0.1 for z/OS and OS/390: Installation and Customization, GA22-7834.
Run the sample jobs included in V4.0.1 if you did not use the customization dialog and prefer to use the sample jobs instead.	Optional	See the section called "Migrating from WebSphere for z/OS V4.0 to V4.0.1 without the customization dialog" in the appendix of <i>WebSphere Application</i> <i>Server V4.0.1 for z/OS and OS/390: Installation and</i> <i>Customization,</i> GA22-7834

#### For more information

For more detailed information about this support, refer to the following:

• WebSphere Application Server V4.0.1 for z/OS and OS/390: Installation and Customization, GA22-7834

## Custom user registry

|

1

1

1

1

I

1

|

I

I

1

1

1

1

I

|

Т

#### Description

WebSphere for z/OS provides a built-in authentication and authorization mechanism for Web clients. This mechanism, WAS390WebAuthMechanism, provides support for:

- Challenging Web clients for inputs according to the rules described by the J2EE v1.2 and the Servlet v2.2 specifications.
- Enabling single sign-on support to be provided among WebSphere v4.0.1 for z/OS or higher Application Servers, which are configured to use the same user registry and SSO values.
- Providing Trust Association Interceptor support, which allows the use of a third party's authentication support.

WebSphere for z/OS J2EE servers that are to service requests from Web clients can be configured as follows:

1. SAF based configuration

This is the default configuration in which WebSphere authenticates clients to a SAF (RACF) security system. J2EE permissions are described via SAF EJBROLE resource profiles within the SAF system. This configuration enables you to retain client level authorization for access to z/OS Resource Managers.

2. Custom user registry configuration

This configuration option allows a third party client registry to be provided for use with WebSphere for z/OS. In this configuration, J2EE permissions are not configured within the SAF system. Instead they are provided via an XML file containing an authorization table. Custom user registry user names and group names can be used to provide authorization on a by-Web-application basis.

**Note:** Authenticating remote EJB clients using a custom user registry is not supported. EJBs that are accessed from a Web application that is deployed in the same J2EE server as these EJBs can be administered within the domain of a custom user registry.

See "Using a custom user registry with WebSphere for z/OS" in *WebSphere Application Server V4.0.1 for z/OS and OS/390: Assembling J2EE Applications* for a summary of the options WebSphere for z/OS provides for setting up registries and the mechanisms for defining permissions within these registries.

The CustomRegistry interface, which is described in "Implementing the CustomRegistry interface" in *WebSphere Application Server V4.0.1 for z/OS and OS/390: Assembling J2EE Applications,* defines a set of very general methods that are called to perform security operations for applications configured to use a custom registry. A developer must implement these methods using calls to the desired registry.

## What this change affects

|

Т

T

This support might affect the following areas of processing:

Considerations
Use the information provided in "Implementing the CustomRegistry interface" in WebSphere Application Server V4.0.1 for z/OS and OS/390: Assembling J2EE Applications to:
• Add the WebAuth.CustomRegistry properties to the webcontainer.conf file to support a custom user registry. (The WebAuth.CustomRegistry.SAFPrincipal property is optional and only needs to be included if you want to use an MVS ID instead of the J2EE server ID for establishing resource connections.)
<ul> <li>Update the following environment variables in the current.env file</li> <li>WS_EXT_DIRS</li> <li>ENABLE_TRUSTED_APPLICATIONS</li> </ul>
<ul> <li>Add the following two properties to the properties to the jvm.properties file.</li> </ul>
WEB_SECURITY_VERSION=2 com.ibm.websphere.security.AuthorizationTable
WEB_SECURITY_VERSION=2

Application development	Applications must use the methods in the CustomRegistry interface to initiate calls to the desired custom user registry.
Auditing	None
Customization	Add the custom registry implementation to your system.
General user	None
Operations	<ul> <li>Add the following files to your system:</li> <li>The XML files containing the authorization tables.</li> <li>The XML file containing the fully qualified names of the XML files containing the authorization tables to you system. The fully qualified name of this file must be specified on the WebAuth.CustomRegistry.authorizationTableXML webcontainer.conf file property.</li> </ul>
Interfaces	The CustomRegistry interface must be used to enable WebSphere for z/OS to interact with a custom user registry.

## **Dependencies**

There are no software or functional dependencies associated with this support.

#### **Coexistence considerations**

There are no coexistence considerations associated with this support.

#### Migration tasks

Review the following high-level migration tasks to better understand the impacts to your environment. **Required** tasks apply to all installations enabling the function. **Optional** tasks apply to only specified operating environments or to situations where there is more than one way to set up or enable the function. For more details on the procedures associated with a task, see the reference listed.

Task	Condition	Procedure reference
Set the ENABLE_TRUSTED_APPLICATIONS= environment variable to 1.	Required if using a custom user registry.	See "Implementing the CustomRegistry interface" in WebSphere Application Server V4.0.1 for z/OS and OS/390: Assembling J2EE Applications
Update the WS_EXT_DIRS environment variable.	Required if using a custom user registry.	See "Implementing the CustomRegistry interface" in WebSphere Application Server V4.0.1 for z/OS and OS/390: Assembling J2EE Applications
Include the WebAuth.CustomRegistry properties to the webcontainer.conf configuration file.	Required if using a custom user registry.	See "Implementing the CustomRegistry interface" in WebSphere Application Server V4.0.1 for z/OS and OS/390: Assembling J2EE Applications
Add the WEB_SECURITY_VERSION=2 and com.ibm.websphere.security. AuthorizationTable properties to the jvm.properties file.	Required if using a custom user registry or a trust association interceptor.	See "Implementing the CustomRegistry interface" in WebSphere Application Server V4.0.1 for z/OS and OS/390: Assembling J2EE Applications

#### Table 24. Custom user registry migration tasks

L

T

1

1

1

1

T

T

|

L

#### For more information

When using a custom user registry in a WebSphere for z/OS environment, you should be aware of the following:

- 1. The WebAuth.CustomRegistry.SAFPrincipal webcontainer.conf file property is optional. It is only required if you want to use an MVS ID instead of the J2EE server ID for establishing resource connections.
- 2. A custom user registry can only be used to authenticate Web clients. Remote EJB clients are not able to be authenticated against a custom user registry. It is recommended that EJBs not be exposed to remote clients from a J2EE server which is configured to make use of a non-SAF registry.
- **3.** Access to EJBs that are part of the same Enterprise Application and are deployed in the same J2EE server (i.e., are collocated with the Web application that triggered the client authentication and authorization) can be accessed under the identity defined in the custom user registry. Attempts to access remote EJBs does not cause the identity from the custom user registry to be propagated downstream. Instead, the default SAF identity will be propagated for downstream requests.
- 4. Single sign-on capability for an application does not span operating environments. Each J2EE server must have its own registry (i.e., a SAF User Registry or a custom user registry). Multiple J2EE servers can, however, have identical registries.
- 5. Identities associated as a result of the EJB methods runAs server and runAs RoleName will not support custom user registry identities. Instead, they will use a SAF identity and subsequent authorizations will be done using the SAF EJBROLE profile.

For more detailed information about how to set up WebSphere for z/OS so it can be used with a custom user registry, see "Implementing the CustomRegistry interface" in *WebSphere Application Server V4.0.1 for z/OS and OS/390: Assembling J2EE Applications*.

I

|

L

### **Direct Deployment Tool/390fy**

#### Description

Direct Deployment Tool/390fy is a command line processor that allows the user to do reference and resource resolution and assign JNDI names (mapping). This functionality will allow the users who are starting to move their development environment from Visual Age Java and WebSphere Studio to a new integrated J2EE development environment tooling, WebSphere Studio Application Developer. This new tooling will enable a user to directly import and deploy their J2EE applications (EAR files) without requiring a trip through an application assembly tool. As WebSphere Studio Application Developer starts to dominate developers' popularity in building and testing J2EE applications, the need for separate application assembly will slowly be diminishing. It is designed to close the gap between the WebSphere for Distributed and WebSphere Application Server V4.0.1 for z/OS and OS/390.

Direct Deployment Tool is also meant to provide a command line utility tool which can be used to allow advanced deployers to scriptify their deployment process without requiring a GUI based deployment tool, WebSphere for z/OS Administration application, for resolving their J2EE applications. This function will allow users to take a J2EE compliant EAR file and directly feed it into their customized scripts to resolve and deploy them onto WebSphere for z/OS and OS/390 directly. The new command line direct deployment tool, called 390fy, can be called on the input ear file to generate or replace the input ear file, and the resulting ear file can then be fed into the SM Scripting API's earfile processing call for deployment onto a selected target J2EE server.

The objective of this section is to describe the new command line utility for direct deployment, 390fy, and how it can be used to deploy J2EE enterprise applications (EAR) without requiring a trip through an Application Assembly Tool for 390 specific assembly and deployment tasks. It also introduces options for allowing users to resolve (assign JNDI names and resolve ejb-refs and resource-refs) an ear file for direct deployment capability without requiring the use of WebSphere for z/OS Administration application's *Reference and Resource Resolution* panel to create a resolved ear file.

If you use the Administration and Operations Applications to deploy your applications, the Administration and Operations Applications automatically run the 390fy program to resolve your ear files. In this situation you have no need to run the 390fy command. However, if you deploy your applications through some other method, typically through the System Management Scripting API, you must run the 390fy command to resolve your ear files for use on z/OS and OS/390.

The same 390fy command ships with both the Administration and Operations applications and the WebSphere Application Server for z/OS and OS/390 runtime.

- **Note:** The preferred method of deploying applications is to use WebSphere Studio Application Developer and 390fy. If you are using the following two IBM extensions you still need to use the Application Assembly tool:
  - **SyncToOSThread:** See the section, "Using security roles and RunAs identities with Enterprise beans" in *WebSphere Application Server V4.0.1 for z/OS and OS/390: Assembling J2EE Applications*, SA22-7836 for more information on this extension.

- **Connection Management Policy:** See the following for more information on the Connection Management Policy extension:
  - WebSphere Application Server V4.0.1 for z/OS and OS/390: Assembling J2EE Applications, SA22-7836
  - The Application Assembly tool's built-in Help
  - The Beta Connector Guide located at:

http://www.ibm.com/software/webservers/appserv/download\_v4z.html

# What this change affects

This support might affect the following areas of processing:

Area	Considerations
Administration	None
Application development	The preferred method of deploying applications is to use WebSphere Studio Application Developer and 390fy. If you are using the following two IBM extensions you still need to use the Application Assembly tool:
	• <b>SyncToOSThread:</b> See the section, "Using security roles and RunAs identities with Enterprise beans" in <i>WebSphere Application Server V4.0.1 for z/OS and OS/390: Assembling J2EE Applications</i> , SA22-7836 for more information on this extension.
	<ul> <li>Connection Management Policy: See the following for more information on the Connection Management Policy extension:</li> </ul>
	<ul> <li>WebSphere Application Server V4.0.1 for z/OS and OS/390: Assembling J2EE Applications, SA22-7836</li> </ul>
	<ul> <li>The Application Assembly tool's built-in Help</li> </ul>
	- The Beta Connector Guide located at:
	http://www.ibm.com/software/webservers/appserv/download_v4z.h

Auditing	None
Customization	Use the new 390fy tool. Directions on how to take advantage of these new features are described in <i>WebSphere Application Server V4.0.1 for z/OS and OS/390: System Management Scripting API</i> , SA22-7839, and can also be found in the HELP within the 390fy tool.
General user	If new function is to be utilized, then you would take advantage of these new functions during the Assembly process of the new Application Assembly tool. See <i>WebSphere Application Server V4.0.1 for z/OS and OS/390: Assembling J2EE Applications</i> , SA22-7836 for more information.
Operations	To use the 390fy command line tool, see <i>WebSphere Application Server V4.0.1 for z/OS and OS/390: Assembling J2EE Applications</i> , SA22-7836 and 390fy's built-in HELP for more information.
Interfaces	Runtime interfaces do not change. Only new interfaces are in the new version of the 390fy tool, which provide a WebSphere Application's Deployment Descriptor modification via GUI and provides eXtendedDeploymentDescriptor modification via GUI.

### **Dependencies**

There are no software or functional dependencies associated with this support.

## **Coexistence considerations**

The preferred method of deploying applications is to use WebSphere Studio Application Developer and 390fy. If you are using the following two IBM extensions you still need to use the Application Assembly tool:

- SyncToOSThread: See the section, "Using security roles and RunAs identities with Enterprise beans" in *WebSphere Application Server V4.0.1 for z/OS and OS/390: Assembling J2EE Applications*, SA22-7836 for more information on this extension.
- **Connection Management Policy:** See the following for more information on the Connection Management Policy extension:
  - WebSphere Application Server V4.0.1 for z/OS and OS/390: Assembling J2EE Applications, SA22-7836
  - The Application Assembly tool's built-in Help
  - The Beta Connector Guide located at:

http://www.ibm.com/software/webservers/appserv/download v4z.html

## **Migration tasks**

Review the following high-level migration tasks to better understand the impacts to your environment. **Required** tasks apply to all installations enabling the function. **Optional** tasks apply to only specified operating environments or to situations where there is more than one way to set up or enable the function. For more details on the procedures associated with a task, see the reference listed.

Table 25. "Direct Deployment Tool/390fy" migration tasks

Task	Condition	Procedure reference
If you use the Administration and Operations Applications to deploy your applications, the Administration and Operations Applications automatically run the 390fy program to resolve your ear files. In this situation you have no need to run the 390fy command. However, if you deploy your applications through some other method, typically through the System Management Scripting API, you must run the 390fy command to resolve your ear files for use on z/OS and OS/390. <b>Note:</b> The preferred method of deploying applications is to use WebSphere Studio Application Developer and 390fy. If you are using the following two IBM extensions you still need to use the Application Assembly tool: • SyncToOSThread	Required	<ul> <li>For SyncToOSThread, see the section, "Using security roles and RunAs identities with Enterprise beans" in WebSphere Application Server V4.0.1 for z/OS and OS/390: Assembling J2EE Applications, SA22-7836 for more information on this extension.</li> <li>For Connection Management Policy, see the following for more information on the Connection Management Policy extension: <ul> <li>WebSphere Application Server V4.0.1 for z/OS and OS/390: Assembling J2EE Applications, SA22-7836</li> <li>The Application Server V4.0.1 for z/OS and OS/390: Assembling J2EE Applications, SA22-7836</li> <li>The Application Assembly tool's built-in Help</li> <li>The Beta Connector Guide located at: http://www.ibm.com/software/webservers/appserv/download_v4z.html</li> </ul> </li> </ul>
<ul> <li>Connection Management Policy</li> </ul>		

### For more information

For more detailed information about "Direct Deployment Tool/390fy" refer to the following:

- WebSphere Application Server V4.0.1 for z/OS and OS/390: System Management Scripting API, SA22-7839
- WebSphere Application Server V4.0.1 for z/OS and OS/390: Assembling J2EE Applications, SA22-7836
- 390fy's built-in HELP

## **Distributed exceptions**

## **Description**

Distributed Exceptions are enhanced Java exceptions which allow for exception chaining which eases debugging. Distributed Exceptions are part of the extended WebSphere programming model, which goes beyond the J2EE programming model. As such, they can be used by WebSphere applications. DistributedException classes are integrated into the WebSphere for z/OS runtime but not used by the runtime.

## What this change affects

This support might affect the following areas of processing:

Area	Considerations
Administration	None
Application development	Distributed Exceptions have been shipped with WebSphere AE 3.5. On WebSphere for $z/OS$ these classes ship with Version 4.0.1. Applications can use these classes now, cross-familiy, without running into a portability problem when deploying code using these classes on WebSphere for $z/OS$ .
Auditing	None
Customization	None
General user Application programmers are now able to use Distributed Exceptions, cross-fami extended WebSphere Programming Model .	
Operations	None

Area	Considerations
Interfaces	The following are the descriptions of the new interfaces , classes, exceptions are copied from the AE Documentation, located at:
	http://www.ibm.com/software/webservers/appserv/doc/v40/ae/apidocs/index.html
	Interface DistributedExceptionEnabled
	com.ibm.websphere.exception Interface DistributedExceptionEnabled
	All Known Implementing Classes:
	DistributedEJBCreateException, DistributedEJBRemoveException, DistributedException
	public interface DistributedExceptionEnabled
	Enables an exception to be treated as a distributed exception. This interface should be used by an exception that is not a subclass of DistributedException.
	In addition to implementing the required methods, the implementing class should create an attribute, a DistributedExceptionInfo object, in each constructor, after it has done it's other worl This object will do most of the work for the methods. For all of the examples in the Javadoc of the methods, it is assumed that the name of this attribute is distributedExceptionInfo.
	Typically, the implementor of this interface will have multiple constructors. See com.ibm.websphere.DistributedException for examples.
	See Also: com.ibm.websphere.DistributedException, com.ibm.websphere.DistributedExceptionInfo
	Class DistributedExceptionInfo
	com.ibm.websphere.exception Class DistributedExceptionInfo java.lang.Object
	 +com.ibm.websphere.exception.DistributedExceptionInfo
	public class DistributedExceptionInfo extends java.lang.Object implements java.io.Serializable
	Does the work for exception classes that implement the DistributedExceptionEnabled interface. See Also: Serialized Form

#### Considerations

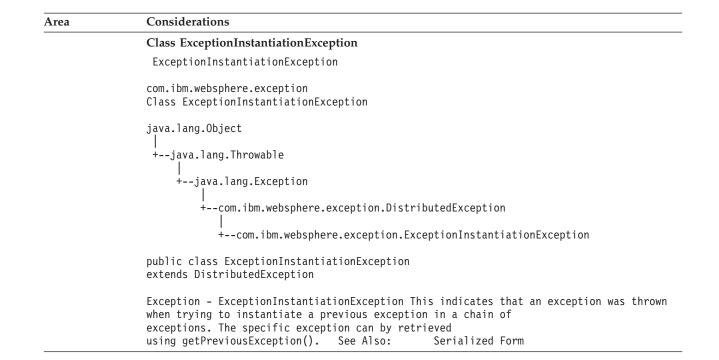
Area

```
    Class DistributedEJBCreateException

  com.ibm.websphere.exception
  Class DistributedEJBCreateException
  java.lang.Object
      +--java.lang.Throwable
            +--java.lang.Exception
                  +--javax.ejb.CreateException
                        +--com.ibm.websphere.exception.DistributedEJBCreateException
  public class DistributedEJBCreateException
  extends javax.ejb.CreateException
  implements DistributedExceptionEnabled
  A subclass of javax.ejb.CreateException that provides exception functions
  desirable in a distributed environment. This includes the following:
  Support to allow exceptions to be chained, in the situation where multiple
  exceptions are thrown during a series of method calls.
  Saving stack trace information so that printStackTrace() will provide the stack trace of all
  chained exceptions.
 Methods to retrieve specific exceptions in the chain.
  Support for localized messages. See Also: Serialized Form

    Class DistributedEJBRemoveException

  Class DistributedEJBRemoveException
  com.ibm.websphere.exception
  Class DistributedEJBRemoveException
  java.lang.Object
   +--java.lang.Throwable
       +--java.lang.Exception
      +--javax.ejb.RemoveException
       +--com.ibm.websphere.exception.DistributedEJBRemoveException
  public class DistributedEJBRemoveException
  extends javax.ejb.RemoveException
  implements DistributedExceptionEnabled
  A subclass of javax.ejb.RemoveException that provides exception functions desirable in a distributed
  environment. This includes the following:
  Support to allow exceptions to be chained, in the situation where multiple exceptions are
  thrown during a series of method calls.
  Saving stack trace information so that printStackTrace() will provide the
  stack trace of all chained exceptions.
 Methods to retrieve specific exceptions in the chain.
  Support for localized messages.
  See Also:
                  Serialized Form
```



## Dependencies

There are no software or functional dependencies associated with this support.

### **Coexistence considerations**

### **Migration tasks**

Review the following high-level migration tasks to better understand the impacts to your environment. **Required** tasks apply to all installations enabling the function. **Optional** tasks apply to only specified operating environments or to situations where there is more than one way to set up or enable the function. For more details on the procedures associated with a task, see the reference listed.

Table 26. Distributed exceptions migration tasks

Task	Condition	Procedure reference
Use Distributed Exceptions, cross-familiy, as part of the extended WebSphere Programming Model.	Optional	See the AE Documentation, located at: http://www.ibm.com/software/webservers/appserv /doc/v40/ae/apidocs/index.html

## For more information

For more detailed information about distributed exceptions, refer to the following:

 See the AE Documentation, located at: http://www.ibm.com/software/webservers/appserv/doc/v40/ae/apidocs/index.html

## **Dynamic fragment caching**

### Description

A WebSphere for z/OS performance enhancement is the ability to cache the output of dynamic servlets and JSP files. Working within an application server's Java Virtual Machine (JVM), this technology intercepts calls to a servlet's service method, and checks whether the invocation can be served from a cache. Because J2EE applications have such high read-write ratios and can tolerate a small degree of latency in the freshness of their data, fragment caching creates an opportunity for significant gains in server response time, throughput, and scalability, thus improving overall performance.

## What this change affects

This support might affect the following areas of processing:

Area	Considerations	
Administration	Add the following JVM properties to the jvm.properties file (see <i>WebSphere Application Server V4.0.1 for z/OS and OS/390: Assembling J2EE Applications</i> for a description of these properties):	
	<pre>com.ibm.ws390.wc.config.dynxmlfilename=     path.dynacache.xml com.ibm.ws390.wc.config.dynsrvxmlfilename=     path/servletcache.xml</pre>	
Application developmentDevelopers can replace the configuration function of the servletcache.xml file by adding cache policies to an XMI file i WAR file using a WebSphere Application Server for Distribut Platforms version of the Application Assembly Tool. They car use the WebSphere for z/OS Application Assembly Tool to co the application for deployment on a z/OS or OS/390 system, the WebSphere for z/OS Administration application to install application on a WebSphere for z/OS J2EE server.		
Auditing	None	
Customization Copy the dynacache.sample.xml and the servletcache.sample.xm provided with the product, rename them dynacache.xml and servletcache.xml respectively, and update them as necessary for installation.		
General user	None	
Operations	None	
Interfaces	com.ibm.websphere.servlet.cache API package	
	A full description of this API is available at URL:	
	<pre>http://www.ibm.com/software/webservers/appserv/doc/v40/aee/ wasa_common/apidocs/index.html</pre>	

## **Dependencies**

There are no software or functional dependencies associated with this support.

### **Coexistence considerations**

You can port dynacache.xml files and servletcache.xml files from a WebSphere Application Server for Distributed Platforms system and use them unchanged on a WebSphere for z/OS system.

You can also port applications from a WebSphere Application Server for Distributed Platforms system. However, you should note that:

- 1. The dynacache.xml file cannot be configured using the WebSphere for z/OS Administration application.
- 2. The WebSphere for z/OS Application Assembly Tool can not be used to define cache policies in an XMI file for a Web application. However, this tool will preserve the cache policies generated by a Distributed Platform Application Assembly Tool when it converts an EAR file for use on a WebSphere for z/OS system.
- **Note:** If you are porting applications from a WebSphere Application Server for Distributed Platforms system, there is one restriction: the Servlet Cache Monitor application can only be used in a J2EE server instance environment with a single server region defined.

WebSphere for z/OS provides the Servlet Cache Monitor application as a tool for verifying that your servlets and JSPs are being properly cached. This tool enables you to inspect the contents and behavior of the fragment cache. However, if this tool is used in an environment that has more more than one server region configured (using MIN\_SRS=nn) for a J2EE server instance, it may provide invalid results.

#### **Migration tasks**

Review the following high-level migration tasks to better understand the impacts to your environment. **Required** tasks apply to all installations enabling the function. **Optional** tasks apply to only specified operating environments or to situations where there is more than one way to set up or enable the function. For more details on the procedures associated with a task, see the reference listed.

Table 27. Dynamic fragment caching migration tasks

Task	Condition	Procedure reference
Use the WebSphere for z/OS Application Assembly tool to create a WebSphere for z/OS version of an EAR file for a Web application that is coded to take advantage of dynamic caching.	Required	WebSphere Application Server V4.0.1 for z/OS and OS/390: Assembling J2EE Applications
Enable dynamic fragment caching.	Optional	WebSphere Application Server V4.0.1 for z/OS and OS/390: Assembling J2EE Applications
Install the Servlet Cache Monitor.	Optional	WebSphere Application Server V4.0.1 for z/OS and OS/390: Assembling J2EE Applications

#### For more information

For more detailed information about dynamic fragment caching refer to *WebSphere Application Server V4.0.1 for z/OS and OS/390: Assembling J2EE Applications* 

### **HTTP and HTTPS Transport Handlers**

#### **Description**

The HTTP and HTTPS Transport Handlers can be used to handle HTTP(S) requests for applications residing in a Web container on a J2EE server.

## What this change affects

This support might affect the following areas of processing:

Area	Considerations	
Administration	There are several new environment variables that need to be set if you want to enable the HTTP and/or HTTPS Transport Handlers. The port number specified in the environment variables determines whether the HTTP Transport Handler or the HTTPS Transport Handler will handle a request for a Web application residing in a Web container. SSL security will only be provided for Web applications accessed using the HTTPS Transport Handler.	
Application development	None	
Auditing	None	
Customization	None	
General user	None	
Operations	None	
Interfaces	None	

#### Dependencies

Your system environment must be set up to support System SSL if you are going to be using an HTTPS Transport Handler to handle Web application requests to the Web container.

### **Coexistence considerations**

There are no coexistence considerations associated with this support.

#### **Migration tasks**

Review the following high-level migration tasks to better understand the impacts to your environment. **Required** tasks apply to all installations enabling the function. **Optional** tasks apply to only specified operating environments or to situations where there is more than one way to set up or enable the function. For more details on the procedures associated with a task, see the reference listed.

Task	Condition	Procedure reference
Set the HTTP and/or HTTPS Transport Handler environment variables. This includes setting the security environment variables for the HTTPS Transport Handler to enable the appropriate security level for your applications.	Required.	See WebSphere Application Server V4.0.1 for z/OS and OS/390: Installation and Customization, GA22-7834 and WebSphere Application Server V4.0.1 for z/OS and OS/390: Assembling J2EE Applications, SA22-7836 for a description of these environment variables.

Table 28. HTTP and HTTPS Transport Handler migration tasks

## For more information

For more detailed information about the HTTP and HTTPS Transport Handlers, refer to *WebSphere Application Server V4.0.1 for z/OS and OS/390: Assembling J2EE Applications*, SA22-7836.

## **JAVA Mail/JAVA Beans Activation Framework**

### Description

JavaMail provides a framework for developing and supporting Java applications that send, store, and receive mail. According to the Sun Microsystems J2EE specification, a JavaMail configuration consists of the following:

- The JavaMail API implementation, which provides general facilities for reading and sending E-mail.
- The JavaBeans Activation Framework (JAF), another Java API that handles mail in forms that are more elaborate than plain text (in other words, MIMEs, URL pages, file attachments, and so on).
- Service providers, which implement protocols for mail transport and storage. In other words, these service providers allow applications to send mail through mail servers and to access stored mail.

The WebSphere for z/OS JavaMail package supports the use of the JavaMail API by all types of application components: Servlets, JavaServer Pages (JSPs), Enterprise JavaBeans, and application clients. This package contains:

- The JavaMail API implementation
- The JAF API
- Two service providers: An SMTP service provider and an IMAP service provide

## What this change affects

This support might affect the following areas of processing:

Area	Considerations
Administration	Administrators who support this function would potentially need to define J2EE mail session resources. See <i>WebSphere Application Server V4.0.1 for z/OS and OS/390: Assembling J2EE Applications</i> , SA22-7836 for details.
Application development	Developers who write applications using mail services should reference the Sun Specifications for JavaMail. Deployers of applications using JavaMail should review data in <i>WebSphere Application Server V4.0.1 for z/OS and OS/390: Assembling J2EE Applications,</i> SA22-7836.
Auditing	None
Customization	See "Using the JavaMail API in J2EE application components" in WebSphere Application Server V4.0.1 for z/OS and OS/390: Assembling J2EE Applications, SA22-7836 for details.
General user	None
Operations	None
Interfaces	The Java API's supported are as defined in the Sun specification for JavaMail and JAF.

## **Dependencies**

To have a functional mail system on z/OS or OS/390, your installation also needs to have the appropriate mail servers and mail stores installed.

## **Coexistence considerations**

There are no coexistence considerations associated with this support.

## **Migration tasks**

Review the following high-level migration tasks to better understand the impacts to your environment. **Required** tasks apply to all installations enabling the function. **Optional** tasks apply to only specified operating environments or to situations where there is more than one way to set up or enable the function. For more details on the procedures associated with a task, see the reference listed.

Table 29. JAVA Mail/JAVA Beans Activation Framework migration tasks

Task	Condition	Procedure reference
Define J2EE mail session resources if you're an administrator who supports the JAVA Mail/JAVA Beans Activation Framework.	Optional	WebSphere Application Server V4.0.1 for z/OS and OS/390: Assembling J2EE Applications, SA22-7836

## For more information

For more detailed information about JavaMail/JAVA Beans Activation, refer to the following:

- Sun specifications for javamail and JAF out on the javasoft site, located at: http://java.sun.com
- WebSphere Application Server V4.0.1 for z/OS and OS/390: Assembling J2EE Applications, SA22-7836

## Java Message Service (JMS)

### Description

The Java Message Service (JMS) provides a framework for developing and supporting Java software components that communicate by creating, sending, and receiving messages. This method of communication, known as messaging, allows components to interact asynchronously and reliably, without knowing more about their communication partners than message formats and destinations.

The Java Message Service is a Java API for asynchronous messaging.

IBM has made an implementation of the Java Message Service (JMS) over MQSeries Version 5 Release 2 (with PTFs UQ67401 and UQ59338) available as support pack MA88. The OS/390 version of JMS over MQ should behave like the workstation counterpart except it can exploit RRS for local and global transactions. This is a requirement for transactional operation within WebSphere for z/OS. Support of publish/subscribe requires WebSphere MQ Integrator for z/OS 2.1 which became available 12/2001.

In addition to adding transactional support, the WebSphere for z/OS Administration application and Application Assembly Tool have been enhanced to add support for the configuration and deployment of JMS administered objects and their declaration as resource references in J2EE enterprise archives.

### What this change affects

This support might affect the following areas of processing:

Area	Considerations
Administration	The only install requirement for JMS support is that bbomcfg needs to be run. The bbomcfg script will move the resource-ref templates into the appropriate places for the installation so that the EUI can find them. For more information on bbomcfg, see <i>WebSphere Application Server V4.0.1 for z/OS and OS/390: Installation and Customization,</i> GA22-7834.
Application development	JMS Administered objects should be declared as J2EE resource references in the deployment descriptor. Support was added to the Application Assembly tool and Administration application to help with this. Utilize the latest Application Assembly tool level that is available at: http://www.ibm.com/software/webservers/appserv/download_v4z.html
	See WebSphere Application Server V4.0.1 for z/OS and OS/390: Assembling J2EE Applications, SA22-7836 for more information.
Auditing	None
Customization	None
General user	None
Operations	None
Interfaces	MQSeries Version 5 Release 2 (with PTFs UQ67401 and UQ59338) available as support pack MA88 is a functional prereq.

### **Dependencies**

MQSeries Version 5 Release 2 (with PTFs UQ67401 and UQ59338) available as support pack MA88 is a functional prereq.

## **Coexistence considerations**

There are no coexistence considerations associated with this support.

## **Migration tasks**

Review the following high-level migration tasks to better understand the impacts to your environment. **Required** tasks apply to all installations enabling the function. **Optional** tasks apply to only specified operating environments or to situations where there is more than one way to set up or enable the function. For more details on the procedures associated with a task, see the reference listed.

Table 30. Java Message Service (JMS) migration tasks

Task	Condition	Procedure reference
Run the bbomcfg script. The bbomcfg script will move the resource-ref templates into the appropriate places for the installation so that the EUI can find them. For more information on bbomcfg, see .	Required	WebSphere Application Server V4.0.1 for z/OS and OS/390: Installation and Customization, GA22-7834
Declare JMS Administered objects as J2EE resource references in the deployment descriptor. Support was added to the Application Assembly tool and Administration application to help with this.	Optional	WebSphere Application Server V4.0.1 for z/OS and OS/390: Assembling J2EE Applications, SA22-7836
Ensure that MQSeries Version 5 Release 2 (with PTFs UQ67401 and UQ59338) and support pack MA88 are installed. You also need APAR number (PQ52271).	Required	Are a functional prereq.

## For more information

For more detailed information about this support, refer to the following:

- WebSphere Application Server V4.0.1 for z/OS and OS/390: Installation and Customization, GA22-7834
- WebSphere Application Server V4.0.1 for z/OS and OS/390: Assembling J2EE Applications, SA22-7836
- MQSeries Family SupportPacs located at: http://www.ibm.com/software/ts/mqseries/txppacs/txpm2.html
- MQSeries Using Java (SC34-5456)

## Java Naming and Directory Interface (JNDI) caching

## Description

The Java Naming and Directory Interface (JNDI) supports caching global name space lookups. This capability already exists in WebSphere AE 3.5/4.0 and introduces proprietary features in the EJB programming model that must be matched by 390. Additionally, this capability is a much needed performance boost for EJB home lookups.

### What this change affects

This support might affect the following areas of processing:

Area	Considerations
Administration	None
Application development	JNDI caching is turned on by default in WebSphere for z/OS version 4.0.1. If caching is not a valid option for namespace lookups, you must turn caching off for those lookups.
Auditing	None
Customization	See WebSphere Application Server V4.0.1 for z/OS and OS/390: Assembling J2EE Applications, SA22-7836 for details.
General user	None
Operations	None
Interfaces	None

## **Dependencies**

There are no software or functional dependencies associated with this support.

# **Coexistence considerations**

There are no coexistence considerations associated with this support.

## **Migration tasks**

Review the following high-level migration tasks to better understand the impacts to your environment. **Required** tasks apply to all installations enabling the function. **Optional** tasks apply to only specified operating environments or to situations where there is more than one way to set up or enable the function. For more details on the procedures associated with a task, see the reference listed.

Table 31. Java Naming and Directory Interface (JNDI) migration tasks

Task	Condition	Procedure reference
You must turn caching off for lookups if caching is not a valid option for namespace lookups. JNDI caching is turned on by default in WebSphere for z/OS version 4.0.1.	Required	WebSphere Application Server V4.0.1 for z/OS and OS/390: Assembling J2EE Applications, SA22-7836

## For more information

For more detailed information about JNDI, refer to the following:

• WebSphere Application Server V4.0.1 for z/OS and OS/390: Assembling J2EE Applications, SA22-7836

### Maintaining session data in a DB2 database

### **Description**

WebSphere for z/OS provides two versions of session persistence for maintaining session data in a DB2 database.

- Version 1, which can be used with either:
  - The WebSphere for z/OS local redirector plug-in, working in conjunction with a Web server installed on z/OS or OS/390 sysplex, or
  - An HTTP(S) Transport Handler

This version is provided for backward compatibility. It uses the DB2 database, tablespace, and table definitions that were used in V3.5, V4.0 and V4.0.1 prior to the availability of PTFs UQ90051, UQ90052, and UQ70037.

Version 2, which can only be used with an HTTP(S) Transport Handler. It requires new DB2 session database, tablespace, and table definitions. (See WebSphere Application Server V4.0.1 for z/OS and OS/390: Assembling J2EE Applications for a description of these definitions.) (The name of the new table must be specified on the webcontainer.conf session.dbtablename property.)

If you want to maintain session data across multiple J2EE server instances, this version requires you to have a supported Web server and WebSphere plug-in for Web servers installed on a distributed platform workstation and configured to communicate with the appropriate WebSphere for z/OS J2EE server instances

One of the benefits of using Version 2 is performance improvements.

## What this change affects

This support might affect the following areas of processing:

Area	Considerations
Administration	If DB2 Session Persistence Version 1 is going to be used, no changes need to be made. If DB2 Session Persistence Version 2 is going to be used:
	• Redefine your DB2 session database, tablespace, and table.
Application	<ul> <li>If you want to maintain session data across multiple J2EE server instances, install a supported Web server and WebSphere plug-in for Web servers on a distributed platform workstation and configure them to communicate with the appropriate WebSphere for z/OS J2EE server instances.</li> </ul>
development	None
Auditing	None
Customization	Update DB2 session properties contained in the webcontainer.conf file, as necessary to your installation's requirements.
General user	None
Operations	None
Interfaces	None

## **Dependencies**

None

#### **Coexistence considerations**

DB2 Session Persistence Version 1 is used to maintain backward compatibility. DB2 Session Persistence Version 2 is used to improve performance.

## **Migration tasks**

Review the following high-level migration tasks to better understand the impacts to your environment. **Required** tasks apply to all installations enabling the function. **Optional** tasks apply to only specified operating environments or to situations where there is more than one way to set up or enable the function. For more details on the procedures associated with a task, see the reference listed.

Task	Condition	Procedure reference
Set the session.persistenceversion property in the webcontainer.conf file to 2.	Required if DB2 Session Persistence Version 2 is going to be used. Version 1 is the default value for this property.	WebSphere Application Server V4.0.1 for z/OS and OS/390: Assembling J2EE Applications
Define a new session database, tablespace, and table, and update the session.dbtablename property in the webcontainer.conf file with the name of this newly defined table.	Required if DB2 Session Persistence Version 2 is going to be used.	WebSphere Application Server V4.0.1 for z/OS and OS/390: Assembling J2EE Applications
Change the default values of other session properties in the webcontainer.conf file as required to fit your installation's needs.	Optional	WebSphere Application Server V4.0.1 for z/OS and OS/390: Assembling J2EE Applications
Install a supported Web server and IBM WebSphere plug-in for Web servers on a supported workstation platform and configure the plug-in to communicate with the appropriate WebSphere for z/OS J2EE server instances.	Required if DB2 Session Persistence Version 2 is going to be used and you want to maintain session data across multiple J2EE server instances.	WebSphere Application Server V4.0.1 for z/OS and OS/390: Assembling J2EE Applications

Table 32. Maintaining session data in a DB2 database Migration Tasks

## For more information

For more detailed information about using DB2 to maintain session data, refer to *WebSphere Application Server V4.0.1 for z/OS and OS/390: Assembling J2EE Applications* 

#### Modify command

#### Description

New function has been added to the modify command in order to to cancel a server instance, alter trace variables for a server instance dynamically, and display server instance status.

WebSphere for z/OS enables you to use the modify command from the MVS console to specify or modify various trace options dynamically to alter trace variables while the trace function is running. These options allow you to modify or override established "levels" of tracing. Details of this operator command are provided in *WebSphere Application Server V4.0.1 for z/OS and OS/390: Operations and Administration*, SA22-7835. Many of the keywords are identical to keywords described in "Specifying WebSphere for z/OS trace options through environment variables" in *WebSphere Application Server V4.0.1 for z/OS and OS/390: Messages and Diagnosis*, GA22-7837, where you can find more detailed explanations.

### What this change affects

This support might affect the following areas of processing:

Area	Considerations
Administration	None
Application development and deployment	None
Auditing	None
Customization	None
General user	None
Operations	If you use the modify command from the MVS console to specify or modify various trace options dynamically, see "Modify command" orWebSphere Application Server V4.0.1 for z/OS and OS/390: Operations and Administration, SA22-7835 for more information on the modify command.
Interfaces	WebSphere for z/OS provides enhancements for the modify command and has added the new TRACESPECIFIC environment variable.
	WebSphere for z/OS also issues new error or warning messages related to the TRACESPECIFIC environment variable. See <i>WebSphere Application</i> <i>Server V4.0.1 for z/OS and OS/390: Messages and Diagnosis</i> for more information on these new error and warning messages.:

#### **Dependencies**

There are no software or functional dependencies associated with this support.

#### **Coexistence considerations**

There are no coexistence considerations associated with this support.

### **Migration tasks**

Review the following high-level migration tasks to better understand the impacts to your environment. **Required** tasks apply to all installations enabling the function. **Optional** tasks apply to only specified operating environments or to

situations where there is more than one way to set up or enable the function. For more details on the procedures associated with a task, see the reference listed.

Table 33. Classloader diagnostics migration tasks

Task	Condition	Procedure reference
To get this new function, install service level W401400 according to warmstart procedures	Required	WebSphere Application Server V4.0.1 for z/OS and OS/390: Installation and Customization, GA22-7834
Review information about the modify command and the TRACESPECIFIC environment variable found at "TRACESPECIFIC environment variable" on page 133 for more information on how to use the new tracing option.	Optional	WebSphere Application Server V4.0.1 for z/OS and OS/390: Operations and Administration

#### For more information

The following resources provide additional information:

- WebSphere Application Server V4.0.1 for z/OS and OS/390: Installation and *Customization*, GA22-7834 provides information on how to get this new function, and install service level W401400 according to warmstart procedures
- WebSphere Application Server V4.0.1 for z/OS and OS/390: Operations and Administration, SA22-7835contains information on how to use the TRACESPECIFIC environment variable and the modify command
- WebSphere Application Server V4.0.1 for z/OS and OS/390: Messages and Diagnosis, GA22-7837 documents the new error or warning messages for reporting, and diagnostic procedures for correcting, specific modify command errors.

### Multiple nodes in a sysplex

#### Description

Support has been added to WebSphere for z/OS V4.0.1 to allow multiple WebSphere for z/OS nodes (host clusters) within the same sysplex. Though **not recommended**, you can use this configuration to do production and test processing within the same sysplex.

**Recommendation:** Sharing resources between a production workload and a test workload potentially can expose the production workload to a set of error conditions to which it would not be exposed if the production and test workloads ran in different sysplexes. For this reason, it is IBM's recommendation that production and test workloads be run in separate sysplexes. For more information about the risks involved when sharing resources between a production workload and a test workload, see *WebSphere Application Server V4.0.1 for z/OS and OS/390: Installation and Customization*, GA22-7834.

### What this change affects

This support might affect the following areas of processing:

Area	Considerations
Administration	None
Application development	None
Auditing	None
Customization	<ul> <li>For testing, the system programmer must create a new WebSphere for z/OS run time and application servers that do not share resources with the production WebSphere for z/OS node.</li> <li>WebSphere for z/OS has support that detects duplicate server names on different WebSphere for z/OS nodes in the same sysplex. You must create a WebSphere for z/OS run time and application servers with unique server names on a system in the sysplex that is currently not running WebSphere for z/OS.</li> </ul>
General user	None
Operations	None
Interfaces	<ul> <li>One new message, BBOU0758W.</li> <li>The DATASHARING environment variable must be set to 0 so that the test node does not share system management data with the production node.</li> </ul>

#### **Dependencies**

There are no new software or functional dependencies associated with this support.

#### **Coexistence considerations**

There are no coexistence considerations associated with this support.

### **Migration tasks**

Review the following high-level migration tasks to better understand the impacts to your environment. **Required** tasks apply to all installations enabling the function. **Optional** tasks apply to only specified operating environments or to situations where there is more than one way to set up or enable the function. For more details on the procedures associated with a task, see the reference listed.

Table 34. Multiple nodes in a sysplex migration tasks

Task	Condition	Procedure reference
To get this new function, install service level W401014 according to hot start procedures.	Required	WebSphere Application Server V4.0.1 for z/OS and OS/390: Installation and Customization, GA22-7834
To implement this new function, create separate run time and application servers with unique server names on a system in the sysplex that is not currently running WebSphere for $z/OS$ .	Required	WebSphere Application Server V4.0.1 for z/OS and OS/390: Installation and Customization, GA22-7834

# For more information

For more detailed information about production and test system configurations, including multiple nodes in a sysplex, refer to the following:

• WebSphere Application Server V4.0.1 for z/OS and OS/390: Installation and Customization, GA22-7834

#### Peer restart and recovery

#### Description

The goal of every system is to have as little downtime as possible. Sometimes, however, system failures are inevitable (like if the power unexpectedly goes out in your main system). When this happens, a course of restart action you can take is to restart on a peer system in the sysplex—a function called peer restart and recovery.

If you experience a main system failure that results in indoubt transactions with unknown outcomes, you need to obtain those intended transactional outcomes (ideally correctly) before the data can be utilized again. Peer restart and recovery provides an automated means of accomplishing this by restarting the control region on a peer system so that the "locks" that block the data can be dropped and the outcomes determined. This is in contrast to how a system usually handles a failure by automatically rolling back.

**Note:** Starting a server on a system to which it was not configured will implicitly place it into peer restart and recovery mode.

In this environment, the work is transactional in nature and is distributed across the sysplex. The work accesses one or more resource managers which manage access to shared data. New work is not accepted while recovery takes place. Processing instead continues on servers that are running on the configured system of the original control region—the sysplex, replicated control regions, and data sharing.

### What this change affects

Area	Considerations
Administration	None
Application development	None
Auditing	None
Customization	ARM policy updates
General user	None
Operations	New messages
Interfaces	None

This support might affect the following areas of processing:

Make sure each server instance has its own port specification. If multiple instances have the same port specification, the recovering server will not function correctly (especially when moving one server instance to a system where another instance is running and bound to the same port). Only one server instance (control region) can bind to a single port. If you have multiple server instances all configured to listen on the same port, you could run into problems during peer restart and recovery.

**Example:** If server BBOASR1A (home on system SY1) and server BBOASR2B (home on system SY2) are both configured to listen to port 4000, in the event of a SY1 or SY2 failure, the server that was running on the failing system will be restarted on the alternate system. If another server is already bound and listening

to the TCP/IP port for which the recovering server is configured, the recovering server will terminate without completing the restart.

#### **Dependencies**

You can actually install this RRS APAR on any level of OS/390 or z/OS that is supported by the product, but peer restart and recovery will not work without the functional prerequisites listed below. So, you will need to apply the functional prerequisites if you do want to use peer restart and recovery, but you can forgo the functional prerequisites if you do not intend to use peer restart and recovery. Installations that are not on z/OS 1.2 **must** continue to use restart in place.

#### **Coexistence considerations**

The products listed in table Table 35 on page 121 must be installed on the working system **as well as** any system on which you plan to do recovery prior to running peer restart and recovery in order for it to work. Please see *WebSphere Application Server V4.0.1 for z/OS and OS/390: Installation and Customization,* GA22-7834 for more information.

#### Migration tasks

Review the following high-level migration tasks to better understand the impacts to your environment. **Required** tasks apply to all installations enabling the function. **Optional** tasks apply to only specified operating environments or to situations where there is more than one way to set up or enable the function. For more details on the procedures associated with a task, see the reference listed.

Task	Condition	Procedure reference	
<ul> <li>Make sure every system (your original system as well as any systems intended for recovery) has the following installed:</li> <li>z/OS v1.2</li> <li>WebSphere Application Server V4.0.1 for z/OS and OS/390</li> <li>RRS APAR OW51091</li> <li>DB2 APAR PQ57123</li> </ul>	Required	WebSphere Application Server V4.0.1 for z/OS and OS/390: Installation and Customization, GA22-7834	
To allow WebSphere for z/OS to restart on an alternate system, the prerequisites must be met on every participating system in the sysplex <b>before</b> reconfiguring the ARM policies to enable peer restart and recovery. Installing the SPE on all your systems will not hinder your current running atmosphere if you want to continue to only restart in place. If this is not done, there is a possibility that the control region will not be able to move back—OTS will attempt to restart on the alternate system and fail. If there are any URs that are unresolved with RRS once this happens, the control region will not be allowed to restart on the home system until RRS is cancelled on the alternate system. In a nutshell, you'll be stuck, so make sure your prerequisites are met beforehand! For more information on OTS and RRS, see <i>z/OS MVS Programming: Resource Recovery</i> , SA22-7616. <b>Note:</b> If you do not plan to use peer restart, you do not need to abide by these functional prerequisites. Your system will instead use the restart in place function that already exists.			

Table 35. Peer restart and recovery migration tasks

#### For more information

For more detailed information about Peer restart and recovery, refer to the following:

- WebSphere Application Server V4.0.1 for z/OS and OS/390: Operations and Administration, SA22-7835
- WebSphere Application Server V4.0.1 for z/OS and OS/390: Installation and Customization, GA22-7834
- WebSphere Application Server V4.0.1 for z/OS and OS/390: Messages and Diagnosis, GA22-7837
- WebSphere Application Server V4.0.1 for z/OS and OS/390: System Management User Interface, SA22-7838

### RunAs

#### Description

EJB RunAs is the mechanism defined by J2EE for determining the identity under which an EJB method will run. This support does not directly implement any of the J2EE specification levels, but is a composite of these levels, along with enhanced function. The composite part is that there are three RunAs settings defined, caller, server, and role. The enhanced function is that, RunAs is set at the method level, rather than the J2EE suggested bean level, and there is an option to force the operating system identity to match that of the RunAs setting. The RunAs settings are controlled using the latest Application Assembly tool, and the synchronization of the operating system identity is controlled using a combination of the SMGUI, and the Application Assembly tool.

### What this change affects

This support might affect the following areas of processing:

Area	Considerations
Administration	None
Application development	None
Auditing	None
Customization	None
General user	None
Operations	None
Interfaces	See the RunAs section found in <i>WebSphere Application Server V4.0.1 for z/OS and OS/390: Assembling J2EE Applications</i> , SA22-7836

#### **Dependencies**

This support requires the installation of APAR PQ53621.

### **Coexistence considerations**

There are no coexistence considerations associated with this support.

### **Migration tasks**

Review the following high-level migration tasks to better understand the impacts to your environment. **Required** tasks apply to all installations enabling the function. **Optional** tasks apply to only specified operating environments or to situations where there is more than one way to set up or enable the function. For more details on the procedures associated with a task, see the reference listed.

Table 36. RunAs migration tasks

Task	Condition	Procedure reference
None for migration	N/A	None

## For more information

For more detailed information about this support, refer to the following:

• WebSphere Application Server V4.0.1 for z/OS and OS/390: Assembling J2EE Applications, SA22-7836

#### SMF record type 80

#### Description

As WebSphere becomes more capable of authentication and setting or changing the identity on a thread, so arises the need for the ability to audit these changes. Along with this also comes the need to audit the accompanying authorization requests made through EJBRoles checking, intending to produce audit records that include the original authenticated identity. This auditing in WebSphere is managed not through WebSphere itself, but through its External Security Manager (RACF or equivalent), where the SMF records are cut.

### What this change affects

This support might affect the following areas of processing:

Area	Considerations
Administration	None
Application development	None
Auditing	EJB Role authorization is now able to cut an audit record for failed as well as successful authorization checks.
Customization	None
General user	None
Operations	None
Interfaces	None

### **Dependencies**

There are no software or functional dependencies associated with this support.

#### **Coexistence considerations**

There are no coexistence considerations associated with this support.

#### **Migration tasks**

There are no migration tasks associated with this support.

#### For more information

For more detailed information about "SMF record type 80" refer to the following:

- WebSphere Application Server V4.0.1 for z/OS and OS/390: Operations and Administration, SA22-7835
- WebSphere Application Server V4.0.1 for z/OS and OS/390: Messages and Diagnosis, GA22-7837

### SMF recording: Support of EJB container

### Description

The System Management Facilities (SMF) collects and records system and job related information on the OS/390 system. This information can be used to: bill users, report reliability, analyze the configuration, scheduling of work, profiling system resource use, and many others.

SMF Recording will produce additional SMF record subtypes (subtypes 5 and 6). They contain data which describe the specifics of EJB containers and the activities therein.

## What this change affects

This support might affect the following areas of processing:

Area	Considerations	
Administration	To enable SMF recording, you must define the J2EE server to create SMF records, and perform other administration tasks; for further details, start with the SMF topic in <i>WebSphere Application Server V4.0.1 for z/OS and OS/390: Operations and Administration</i> , SA22-7835.	
Application development	There is no impact on WebSphere Application Server applications. There is an impact or SMF browsers, There are 2 new record subtypes, and 4 modified records (with new Version numbers).	
Auditing	None	
Customization	Definitions in Administration application:	
	Conversation->Sysplex->J2EE Server:	
	New J2EE Server properties (Write Server Activity SMF Records, Write Container Activity SMF Records, Write Server Interval SMF Records, Write Container Interval SMF Records, SMF Interval Length)	
General user	None	
Operations	None	
Interfaces	Definitions in Administration application:	
	Conversation->Sysplex->J2EE Server:	
	New J2EE Server properties (Write Server Activity SMF Records, Write Container Activity SMF Records, Write Server Interval SMF Records, Write Container Interval SMF Records, SMF Interval Length)	

### **Dependencies**

There are no software or functional dependencies associated with this support.

## **Coexistence considerations**

There are 2 new record subtypes, and 4 modified records (with new Version numbers). The back level version of browsers will not be able to evaluate the new and modified records. The browsers will have to be migrated (either use the new browser shipped via the WebSphere Application Server Web site, located at: http://www.ibm.com/software/webservers/appserv/

or modify the custom built browsers).

## **Migration tasks**

Review the following high-level migration tasks to better understand the impacts to your environment. **Required** tasks apply to all installations enabling the function. **Optional** tasks apply to only specified operating environments or to situations where there is more than one way to set up or enable the function. For more details on the procedures associated with a task, see the reference listed.

Table 37. SMF recording: Support of EJB container migration tasks

Task	Condition	Procedure reference
Migrate to the new browser	Optional	Shipped via the WebSphere Application Server Web site, located at:
version.		http://www.ibm.com/software/webservers/appserv/

## For more information

For more detailed information about this support, refer to the following:

- WebSphere Application Server V4.0.1 for z/OS and OS/390: Operations and Administration, SA22-7835 which describes the new SMF Record types.
- WebSphere Application Server V4.0.1 for z/OS and OS/390: Assembling J2EE Applications, SA22-7836
- WebSphere Application Server V4.0.1 for z/OS and OS/390: Messages and Diagnosis, GA22-7837

#### SMF recording: Support of WebContainer

#### Description

The System Management Facilities (SMF) collects and records system and job related information on the z/OS and OS/390 system. This information can be used for billing users, reporting reliability, analyzing the configuration, scheduling work, profiling system resource use, and many other uses.

SMF Recording will produce additional SMF record subtypes (subtypes 7 and 8). They contain data that describe the specifics of web containers and the activities therein.

#### What this change affects

This support might affect the following areas of processing:

Area	Considerations
Administration	To enable SMF recording, you must define the J2EE server to create SMF records, and perform other administration tasks; for further details, start with the SMF topic in <i>WebSphere Application Server V4.0.1 for z/OS and OS/390: Operations and Administration</i> , SA22-7835.
Application development	There is no impact on WebSphere Application Server applications. There is an impact on SMF browsers. There are 2 new record subtypes defined: WebContainer Activity record and WebContainer Interval record.
Auditing	None
Customization	None
General user	None
Operations	None
Interfaces	None

#### **Dependencies**

There are no software or functional dependencies associated with this support.

#### **Coexistence considerations**

There are 2 new record subtypes. The back level version of browsers will not be able to evaluate the new records. The browsers will have to be migrated (either use the new browser shipped via the WebSphere for z/OS download site, located at: http://www6.software.ibm.com/dl/websphere20/zosos390-p

or modify the custom built browsers).

#### **Migration tasks**

Review the following high-level migration tasks to better understand the impacts to your environment. **Required** tasks apply to all installations enabling the function. **Optional** tasks apply to only specified operating environments or to situations where there is more than one way to set up or enable the function. For more details on the procedures associated with a task, see the reference listed.

Table 38. SMF recording: Support of WebContainer migration tasks

Task	Condition	Procedure reference
Define SMF recording for existing Web applications	Optional	WebSphere Application Server V4.0.1 for z/OS and OS/390: System Management User Interface, SA22-7838
Migrate to the new browser version.	Optional	Shipped via the WebSphere for z/OS download site, located at: http://www6.software.ibm.com/dl/websphere20/zosos390-p

#### SQLID for managed datasources

#### Description

SQLID for managed datasources is the WebSphere for z/OS equivalent of userid/password.

WebSphere for z/OS applications that access relational data are frequently implemented with SQL statements containing unqualified table references. These unqualified table references must be resolved at runtime. CMP entity beans and J2EE components that perform direct JDBC access may be constructed with unqualified table references. The use of unqualified table references promotes application portability by not constraining the implementation to the name space conventions of a particular database environment.

WebSphere Application Server enables an application deployer to control the table qualifier used by the database at runtime. This resolves unqualified table references by defining a qualifier as part of a managed datasource definition through the Administration application. This qualifier is specified as a userid/password pair as part of a datasource definition on all WebSphere platforms except z/OS and OS/390. On z/OS and OS/390, the qualifier is specified as an SQLID.

SQLID for managed datasources is a technique used to control effective qualifier references in DB2 unqualified database table references. These references take the form of <qualifier>.<tablename> where the <qualifier> exists so that tables with the same name can exist in the same database.

Example: Here are two examples of database table references:

- test.customer
- prod.customer

The full SQLID statement would therefore take the following form: SELECT \* FROM [qualifier].ATABLE

The technique, which is based on the SQL SET CURRENT SQLID statement, was developed as an alternative to the WebSphere Application Server Advanced Edition userid/password function.

**Note:** See *WebSphere Application Server V4.0.1 for z/OS and OS/390: Installation and Customization*, GA22-7834 for more information.

#### What this change affects

This support might affect the following areas of processing:

Area	Considerations
Administration	None
Application development	You may need to define secondary authorization IDs through RACF and specify them as SQLIDs on datasource definitions.
Auditing	None
Customization	None
General user	You may need to configure DB2 for secondary authorization IDs.
Operations	None

Area	Considerations
Interfaces	None

#### **Dependencies**

There are no software or functional dependencies associated with this support.

#### **Coexistence considerations**

There are no coexistence considerations associated with this support.

#### **Migration tasks**

There are no migration tasks associated with this support.

#### For more information

For more detailed information about SQLID for Managed Datasources refer to the following:

- WebSphere Application Server V4.0.1 for z/OS and OS/390: Assembling J2EE Applications, SA22-7836
- WebSphere Application Server V4.0.1 for z/OS and OS/390: Installation and Customization, GA22-7834
- DB2 Administration Guide, SC26-9931

#### **TDBM database for LDAP**

#### Description

The customization dialog has been updated to include creation of jobs necessary for creating a TDBM database (backend) for the LDAP server used by WebSphere for z/OS. If you already have the LDAP server set up with an RDBM backend, the customization dialog has a migration option that helps you create jobs to migrate the RDBM backend to a TDBM backend.

**Recommendation:** Use the TDBM backend for your LDAP server. The TDBM backend improves performance of your LDAP server and IBM has announced that RDBM will not be supported after z/OS V1R3.

#### What this change affects

Area	Considerations
Administration	None
Application development	None
Auditing	None
Customization	The system programmer or database administrator must run the customization dialog to choose the desired LDAP backend:
	• If this is an initial installation of WebSphere for z/OS, follow option 1 in the customization dialog and specify "TDBM" on the LDAP Customization panel. The customized instructions produced by the customization dialog specify how to run the necessary jobs to install the TDBM backend for LDAP.
	• If this is a migration from RDBM to TDBM, follow option 4 in the customization dialog. This option is specifically designed for the migration to TDBM and produces customized instructions about how to run the necessary jobs to migrate to a TDBM backend.
General user	None
Operations	None
Interfaces	None

This support might affect the following areas of processing:

#### **Dependencies**

This support has the following software requirements.

To use TDBM, you must have OS/390 V2R10 or z/OS V1R1 (or later).

• If you have OS/390 V2R10 or z/OS V1R1, you need the following service:

- APAR OW47125, PTF UW76457
- APAR OW47330, PTF UW79934
- APAR OW51996, PTF UW84685
- APAR OW53596, PTF UW87092
- If you have z/OS V1R2 or V1R3, you need the following service:
  - APAR OW50714, PTF UW82076
  - APAR OW51996, PTF UW84686
  - APAR OW53596, PTF UW87093

#### **Coexistence considerations**

There are no coexistence considerations associated with this support.

#### **Migration tasks**

Review the following high-level migration tasks to better understand the impacts to your environment. **Required** tasks apply to all installations enabling the function. **Optional** tasks apply to only specified operating environments or to situations where there is more than one way to set up or enable the function. For more details on the procedures associated with a task, see the reference listed.

Table 39. Creating a TDBM database for LDAP

Task	Condition	Procedure reference
To get this new function, install PTF UQ90048 (service level W401038) according to hot start procedures.	Required	WebSphere Application Server V4.0.1 for z/OS and OS/390: Installation and Customization, GA22-7834
To implement this function, use the WebSphere for z/OS customization dialog.	Required	WebSphere Application Server V4.0.1 for z/OS and OS/390: Installation and Customization, GA22-7834

#### For more information

For more detailed information about creating a TDBM database for LDAP refer to the following:

- WebSphere Application Server V4.0.1 for z/OS and OS/390: Installation and Customization, GA22-7834
- z/OS Security Server LDAP Server Administration and Use, SC24-5923

#### **TRACESPECIFIC** environment variable

#### Description

The TRACESPECIFIC environment variable specifies tracing overrides for specific WebSphere for z/OS trace points. Trace points are specified by 8-digit, hexadecimal numbers. To specify more than one trace point, use parentheses and separate the numbers with commas. You can also specify an environment variable name by enclosing the name in single quotes. The value of the environment variable will be handled as if you had specified that value on TRACESPECIFIC. Do not use TRACESPECIFIC unless directed by IBM service personnel.

WebSphere for z/OS enables you to use the modify command (see "Modify command" on page 115 for more information) from the MVS console to specify or modify various trace options dynamically. These options allow you to modify or override established "levels" of tracing. Details of this operator command are provided in *WebSphere Application Server V4.0.1 for z/OS and OS/390: Operations and Administration*, SA22-7835. Many of the keywords are identical to keywords described in "Specifying WebSphere for z/OS trace options through environment variables" in *WebSphere Application Server V4.0.1 for z/OS and OS/390: Messages and Diagnosis*, GA22-7837, where you can find more detailed explanations.

#### What this change affects

This support might affect the following areas of processing:

Area	Considerations	
Administration	If you use trace options with environment variables, see the section "Specifying WebSphere for z/OS trace options through environment variables" in <i>WebSphere Application Server V4.0.1 for z/OS and OS/390: Operations and Administration</i> , SA22-7835.	
	If you use the modify command from the MVS console to specify or modify various trace options dynamically, see "Modify command" on page 115 or <i>WebSphere Application Server V4.0.1 for z/OS and OS/390: Operations and Administration</i> , SA22-7835 for more information on the modify command.	
Application development and deployment	None	
Auditing	None	
Customization	None	
General user	None	
Operations	If you use trace options with environment variables, see the section "Specifying WebSphere for z/OS trace options through environment variables" in <i>WebSphere Application Server V4.0.1 for z/OS and OS/390: Operations and Administration</i> , SA22-7835.	
	If you use the modify command from the MVS console to specify or modify various trace options dynamically, see "Modify command" or page 115 or <i>WebSphere Application Server V4.0.1 for z/OS and OS/390: Operations and Administration</i> , SA22-7835 for more information on the modify command.	

Area	Considerations
Interfaces	WebSphere for z/OS provides enhancements for the modify command and has added the new TRACESPECIFIC environment variable.
	WebSphere for z/OS also issues new error or warning messages related to the TRACESPECIFIC environment variable. See <i>WebSphere Application Server V4.0.1 for z/OS and OS/390: Messages and Diagnosis</i> for more information on these new error and warning messages.:

#### **Dependencies**

There are no software or functional dependencies associated with this support.

#### **Coexistence considerations**

There are no coexistence considerations associated with this support.

#### **Migration tasks**

Review the following high-level migration tasks to better understand the impacts to your environment. **Required** tasks apply to all installations enabling the function. **Optional** tasks apply to only specified operating environments or to situations where there is more than one way to set up or enable the function. For more details on the procedures associated with a task, see the reference listed.

Table 40. Classloader diagnostics migration tasks

Task	Condition	Procedure reference
To get this new function, install service level W401400 according to warmstart procedures	Required	WebSphere Application Server V4.0.1 for z/OS and OS/390: Installation and Customization, GA22-7834
Review information about the TRACESPECIFIC environment variable and the modify command found at "Modify command" on page 115 for more information on how to use the new tracing option.	Optional	WebSphere Application Server V4.0.1 for z/OS and OS/390: Operations and Administration

#### For more information

The following resources provide additional information:

- WebSphere Application Server V4.0.1 for z/OS and OS/390: Installation and Customization, GA22-7834 provides information on how to get this new function, and install service level W401400 according to warmstart procedures
- WebSphere Application Server V4.0.1 for z/OS and OS/390: Operations and Administration, SA22-7835contains information on how to use the TRACESPECIFIC environment variable and the modify command.
- WebSphere Application Server V4.0.1 for z/OS and OS/390: Messages and Diagnosis, GA22-7837 documents the new error or warning messages for reporting, and diagnostic procedures for correcting, specific TRACESPECIFIC errors.

#### Trust association interceptor support

#### Description

WebSphere for z/OS is capable of performing both the authentication of Web clients and the validation that these requestors have been granted access to the appropriate role before allowing access to the requested URL. This processing, which is handled by the Web container in the J2EE server, is based on the security constraints specified by the deployment descriptor contained in the the target Web application's web.xml file.

In addition to the authentication and authorization processing the Web container provides, your installation might want to use an external security product to perform authentication. WebSphere for z/OS enables the use of this type of external product through its trust association interceptor (TAI) support.

A trust association interceptor is Java code that can be configured for use by WebSphere for z/OS at run time. When WebSphere for z/OS determines that it needs to perform authentication processing, it sends the input request to a configured trust association interceptor. The interceptor examines the content of the request and returns a string, containing the name of a user within the configured user registry. WebSphere for z/OS then treats the user as authenticated and makes that user name the principal of the current request. Any necessary access checks will be performed based on the permissions that have been granted to the authenticated user in this environment. If a trust interceptor does not indicate it has authenticated a user, WebSphere for z/OS will perform authentication according to the rules specified by the deployment descriptor in the web.xml file for the requested application.

Your installation might want to use a trust association interceptor if it has a third party security product acting as a reverse proxy in a DMZ. This third party product performs authentication of the Web clients within the DMZ and then forwards the request to WebSphere for z/OS for processing. The trust association interceptor that the third party security product provides must implement the TrustAssociationInterceptor class required by WebSphere for z/OS. This class, which is located in the Java package com.ibm.websphere.security, enables the third party product to indicate to WebSphere for z/OS that authentication processing has already been performed and to identify the authenticated user to WebSphere for z/OS. This prevents WebSphere for z/OS from redundantly trying to authenticate the client.

WebSphere for z/OS does not know how the interceptor authenticates a user. It also doesn't know how the trust association interceptor determines that the request has been forwarded by a trusted proxy server. The method by which the trust association interceptor determines that the request has been forwarded by a trusted proxy server is determined by the trust association interceptor provider.

Trust association interceptors are defined to the WebSphere for z/OS run-time environment using properties in the webcontainer.conf file. Multiple versions of these properties can be included in the webcontainer.conf file if you need to define multiple interceptors to the WebSphere for z/OS run-time environment. This capability makes it possible to set up configurations with multiple reverse proxy vendors that can all forward requests to the same WebSphere for z/OS instance for processing. When multiple interceptors are configured, WebSphere for z/OS calls them in the order in which they are defined. Once an interceptor indicates that it has authenticated a client, WebSphere for z/OS will not call any subsequent interceptors.

The implementation class for the trust association interceptor must be be defined to WebSphere for z/OS before it can be utilized at run time. Consult with the provider of your trust association interceptor for any special instructions for setting up or configuring their interceptor within a WebSphere for Z/OS run-time environment. (See "Steps for configuring trust association" in *WebSphere Application Server V4.0.1 for z/OS and OS/390: Assembling J2EE Applications* for a description of how to define a TAI to WebSphere for z/OS.

#### What this change affects

Area	Considerations	
Administration	If your installation wants to use an alternate authentication mechanism for Web Clients, the administrator must configure the trust association interceptor that provides that support so it can function in a WebSphere for z/OS run-time environment. See "Step for configuring trust association" in <i>WebSphere Application Server</i> V4.0.1 for z/OS and OS/390: Assembling J2EE Applications.	
Application development	None	
Auditing	None	
Customization	One or more third party trust association interceptors (TAIs) can be configured in the WebSphere for z/OS run-time environment. These TAIs supplement the Web container authentication support. See the TrustAssociationInterceptor class contained in the Java package com.ibm.websphere.security for information on how to implement a Trust Association Interceptor.	
General user	None	
Operations	None	
Interfaces	WebSphere for z/OS provides the TrustAssociationInterceptor class for implementing a trust association interceptor. This class is included in the Java package com.ibm.websphere.security.	

This support might affect the following areas of processing:

#### **Dependencies**

There are no software or functional dependencies associated with this support.

#### **Coexistence considerations**

There are no coexistence considerations associated with this support.

#### For more information

For more detailed information about how to set up a trust association between a third party server and WebSphere for z/OS, see "Steps for configuring trust association" in *WebSphere Application Server V4.0.1 for z/OS and OS/390: Assembling J2EE Applications*.

#### Type 4 JDBC Connectors in WebSphere for z/OS V4.0.1

#### Description

PTF UQ90050 introduces the capability to define Type 4 JDBC connector datasources with the WebSphere z/OS Systems Management Enhanced User Interface tool and provides a sample resource factory class that you can customize for a particular Type 4 JDBC connector resource.

#### What this change affects

This support might affect the following areas of processing:

Area	Considerations
Administration	None
Application development	<ul> <li>Understanding the concepts related to using Type 4 JDBC Connectors with WebSphere for z/OS Version 4.0.1.</li> </ul>
	<ul> <li>Adding an XML definition for a Type 4 JDBC Connector to WebSphere for z/OS</li> </ul>
	• Creating a Resource Factory for the Type 4 JDBC Connector
	<ul> <li>Developing and deploying WebSphere for z/OS applications using Type 4 JDBC Connectors</li> </ul>
Auditing	None
Customization	None
General user	None
Operations	None
Interfaces	None

#### **Dependencies**

There are no software or functional dependencies associated with this support.

#### **Coexistence considerations**

There are no coexistence considerations associated with this support.

#### **Migration tasks**

Review the following high-level migration tasks to better understand the impacts to your environment. **Required** tasks apply to all installations enabling the function. **Optional** tasks apply to only specified operating environments or to situations where there is more than one way to set up or enable the function. For more details on the procedures associated with a task, see the reference listed.

Table 41. Using Type 4 JDBC Connectors with WebSphere for z/OS V4.0.1 migration tasks

Task	Condition	Procedure reference
Understanding the concepts related to using Type 4 JDBC Connectors with WebSphere for z/OS Version 4.0.1.	Required	Refer to the product documentation associated with the specific Type 4 JDBC connector you plan to use.

Condition	Procedure reference
Required	See the section "Adding an XML Definition for a Type 4 JDBC Connector to WebSphere for z/OS" in WebSphere Application Server V4.0.1 for z/OS and OS/390: Assembling J2EE Applications.
Required	See the section "Steps for creating a Resource Factory for the Type 4 JDBC Connector" in WebSphere Application Server V4.0.1 for z/OS and OS/390: Assembling J2EE Applications.
Required	See the section "Steps for developing and deploying applications" in WebSphere Application Server V4.0.1 for z/OS and OS/390: Assembling J2EE Applications.
Optional	See the section "Sample Datasource XML Template" in WebSphere Application Server V4.0.1 for z/OS and OS/390: Assembling J2EE Applications.
Optional	See the section "Sample NLS Properties File" in WebSphere Application Server V4.0.1 for z/OS and OS/390: Assembling J2EE Applications.
Optional	See the section "Sample Type 4 JDBC Connector Application" in WebSphere Application Server V4.0.1 for z/OS and OS/390: Assembling J2EE Applications.
Optional	See the section "Sample Resource Factory Class" in WebSphere Application Server V4.0.1 for z/OS and OS/390: Assembling J2EE Applications.
	Required Required Required Optional Optional Optional

Table 41. Using Type 4 JDBC Connectors with WebSphere for z/OS V4.0.1 migration tasks (continued)

#### For more information

For more detailed information about "Using Type 4 JDBC Connectors with WebSphere for z/OS V4.0.1 refer to the following:

• WebSphere Application Server V4.0.1 for z/OS and OS/390: Assembling J2EE Applications

#### Warm start

#### Description

Warm start is a method to move from one functional level of WebSphere for z/OS to another (V4.0 to V4.0.1) that requires changes to persistent data (for example, the system management database). If performed in a sysplex with the proper HFS structure, the method does not disrupt WebSphere for z/OS service to clients.

#### What this change affects

This support might affect the following areas of processing:

Area	Considerations
Administration	To be non-disruptive for your running applications, the warm start method requires that you have WebSphere for z/OS set up in a sysplex as explained in "Enabling WebSphere for z/OS on a sysplex" in the <i>WebSphere Application Server V4.0.1 for z/OS and OS/390: Installation and Customization,</i> GA22-7834. In particular, you need to have a shared HFS with two mount points, each holding a level of WebSphere for z/OS. The method allows you to bring down one clustered host instance at a time, then switch the HFS for that instance to the new level. Because other clustered host instances are operating when one is down, clients still get service from WebSphere for z/OS.

Application development	None
Auditing	None
Customization	None
General user	None
Operations	None
Interfaces	Capability and function levels are properties for servers and server instances visible on the Systems Management Operation Application EUI. The Operations Application flags servers ready for warm start with a green bullet. Warm start readiness is also indicated by the console message BBOU0579I for each server. Warm starts for server instances are initiated from the console via the additional start command parameter parms='-ORBCBI WARM'. Warm starts for application servers and server instances can also be initiated via the Operations application.

#### **Dependencies**

In order to have a non-disruptive rolling warmstart in a sysplex, you need to have a shared HFS with two mount points, each holding a level of WebSphere for z/OS. The method allows you to bring down one clustered host instance at a time, then switch the HFS for that instance to the new level. Because other clustered host instances are operating when one is down, clients still get service from WebSphere for z/OS.

#### **Coexistence considerations**

For WAS server side functional levels, the related and matching Administration and Operation application EUI functional levels have to be installed as described in *WebSphere Application Server V4.0.1 for z/OS and OS/390: Installation and Customization*, GA22-7834.

#### **Migration tasks**

Review the following high-level migration tasks to better understand the impacts to your environment. **Required** tasks apply to all installations enabling the function. **Optional** tasks apply to only specified operating environments or to situations where there is more than one way to set up or enable the function. For more details on the procedures associated with a task, see the reference listed.

Table 42.	Warm	start	migration	tasks
rubio iz.	, and	orun	ingiadori	laono

Task	Condition	Procedure reference
<ul> <li>Backup your current system.</li> <li>If performing a rolling warm start, create the proper HFS structures</li> <li>Install the required service level. <ul> <li>If you are on a sysplex and want to do a rolling warmstart, you need the following WebSphere 4.0 APARs/PTFs:</li> <li>APAR PQ48857 (PTF UQ90027)</li> <li>APAR PQ49276 (PTF UQ55643)</li> <li>APAR PQ53552</li> <li>IBM Developer Kit for OS/390, Java 2 Technology</li> </ul> </li> </ul>	Optional	See "Steps for performing a warm start from WebSphere for z/OS V4.0 to V4.0.1" in the WebSphere Application Server V4.0.1 for z/OS and OS/390: Installation and Customization, GA22-7834.
Edition indicated: APAR PQ52841 (PTF UQ99325) <b>Note:</b> The above service information is current with this edition. See the latest PTF information in the PSP bucket. PSP Buckets are identified by UPGRADEs, which specify product levels, and SUBSETs, which specify the FMIDs for a product level. The <b>UPGRADE</b> and <b>SUBSET</b> values for WebSphere Application Server V4.0.1 for z/OS and OS/390 are: – <b>Upgrade:</b> WASAS401, <b>Subset:</b> WAS401, for the		
<ul> <li>Application Server</li> <li>Upgrade: JAVAOS390, Subset:HJVA130, for the IBM Developer Kit for OS/390 Java 2 Technology Edition</li> </ul>		
Use the customization dialog to install V4.0.1.	Recommended	See "Running the customization dialog" in the WebSphere Application Server V4.0.1 for z/OS and OS/390: Installation and Customization, GA22-7834.

#### For more information

For more detailed information about this support, refer to the following:

• WebSphere Application Server V4.0.1 for z/OS and OS/390: Installation and Customization, GA22-7834

### Web: Application Assembly tool WebSphere Application and XDD support

#### Description

To assemble an application for installation on WebSphere for z/OS, you must use the WebSphere for z/OS Application Assembly tool, which:

- Generates code for z/OS or OS/390, including remote interfaces, home interfaces, ties and stubs, keys, handles, finder helpers, and code related to persistence.
- Converts the deployment descriptors for V1.0 Enterprise beans to match the V1.1 specification level. This capability enables WebSphere for z/OS to support V1.0 beans.

The Application Assembly tool is compatible between V4.0 and V4.0.1 releases. XDD support is a new function for the new version, exploiting new runtime extensions via a GUI providing modifications to the runtime extensions.

The new Application Assembly tool level is backward compatible. It can import EAR files that were exported by the previous version of Application Assembly tool.

Download the latest copy from the WebSphere Application Server Web site (go to http://www.ibm.com/software/webservers/appserv/ and click Download on the left frame).

#### What this change affects

This support might affect the following areas of processing:

Area	Considerations
Administration	None
Application development	None
Auditing	None
Customization	Use the new Application Assembly tool. Directions on how to take advantage of these new features are described in the HELP within the Application Assembly tool.
General user	If new function is to be utilized, then you would take advantage of these new functions during Assembly process of the new Application Assembly tool. See <i>WebSphere Application Server V4.0.1 for z/OS and OS/390: Assembling J2EE Applications</i> , SA22-7836 for more information.
Operations	See WebSphere Application Server V4.0.1 for z/OS and OS/390: Assembling J2EE Applications, SA22-7836 and the Application Assembly tool's built-in HELP for more information.
Interfaces	Runtime interfaces do not change. Only new interfaces are in the new version of the Application Assembly tool, which provide a WebSphere Application's Deployment Descriptor modification via GUI and provides eXtendedDeploymentDescriptor modification via GUI.

#### **Dependencies**

There are no software or functional dependencies associated with this support.

#### **Coexistence considerations**

The previous version of the Application Assembly tool used the default values for the runtime extensions. There are no changes required for existing applications as they will be running with the default settings. In order to take advantage of the new XDD features, you would have to redeploy only those applications that require new XDD features to be set to something other than the default after making changes to the XDD via the new version of the Application Assembly tool.

#### **Migration tasks**

Review the following high-level migration tasks to better understand the impacts to your environment. **Required** tasks apply to all installations enabling the function. **Optional** tasks apply to only specified operating environments or to situations where there is more than one way to set up or enable the function. For more details on the procedures associated with a task, see the reference listed.

Table 43. Web: Application Assembly tool WebSphere Application and XDD support migration tasks

Task	Condition	Procedure reference
Redeploy only those Applications that require new XDD features to be set to something other than the default. Do this after making changes to the XDD via the new version of the Application Assembly tool in order to take advantage of the new XDD features.	Optional	WebSphere Application Server V4.0.1 for z/OS and OS/390: Assembling J2EE Applications, SA22-7836

#### For more information

For more detailed information about this support, refer to the following:

- WebSphere Application Server V4.0.1 for z/OS and OS/390: Assembling J2EE Applications, SA22-7836
- Application Assembly tool's built-in HELP

#### Web container security collaborator

#### **Description**

A new version of the Web container security collaborator is now available that enables security to be applied to requests that are received via the HTTP/HTTPS Transport Handlers. It also enables a trust association interceptor to be used with WebSphere for z/OS.

#### What this change affects

This support might affect the following areas of processing:

Area	Considerations
Administration	There is a new JVM property, WEB_SECURITY_VERSION, that must be added to the jvm.properties file for the J2EE server and set to 2 if you want to enable the new version of the Web container security collaborator. This version must be used if you intend to enable security for requests being received via the an HTTP/HTTPs Transport handler, or if you intend to use a trust association interceptor with WebSphere for z/OS.
Application development	None
Auditing	None
Customization	None
General user	None
Operations	None
Interfaces	None

#### Dependencies

Integrated Cryptographic Service Facility (ICSF), at the level that is appropriate for the release of the OS/390 or z/OS system on which you are running WebSphere for z/OS, must be installed on that system if you intend to use Form-Based security authentication or single sign-on capability.

#### **Coexistence considerations**

There are no coexistence considerations associated with this support.

#### **Migration tasks**

Review the following high-level migration tasks to better understand the impacts to your environment of using Version 2 of the Web container security collaborator. **Required** tasks apply to all installations enabling the function. **Optional** tasks apply to only specified operating environments or to situations where there is more than one way to set up or enable the function. For more details on the procedures associated with a task, see the reference listed.

Table 44. Security collaborator migration tasks

Task	Condition	Procedure reference
Create an ICSF key (preferably a triple-DES key) and give the appropriate server regions access to this key.	Required if you intend to use Form-Based authentication or single sign-on capablility.	See OS/390 V2R10.0 ICSF Overview, GC23-3972-06, or z/OS V1R1.0 ICSF Overview, SA22-7519, for a description of this facility.
Add the ENABLE_TRUSTED_APPLICATIONS=1 environment variable to your J2EE server's current.env file.	Required if you intend to use Form-Based authentication or single sign-on capablility.	See the "Environment and JVM properties files" appendix in WebSphere Application Server V4.0.1 for z/OS and OS/390: Installation and Customization, GA22-7834 for a description of this property.
Specify the label of the cryptographic key that is going to be used on the WebAuth.EncryptionKeyLabel property in the webcontainer.conf file.	Required if you intend to use Form-Based authentication or single sign-on capablility.	See the update in "Appendix B" in WebSphere Application Server V4.0.1 for z/OS and OS/390: Assembling J2EE Applications, SA22-7836 for a description of this new property.
Add the new JVM property, WEB_SECURITY_VERSION, to the jvm.properties file for the J2EE server and set it to 2 if you want to enable the new version of the Web container security collaborator.	Required if you intend to use Form-Based authentication or single sign-on capablility.	See the "Environment and JVM properties files" appendix in WebSphere Application Server V4.0.1 for z/OS and OS/390: Installation and Customization, GA22-7834 for a description of this new property.

#### For more information

For more detailed information about the new version of the Web container security collaborator, refer to *WebSphere Application Server V4.0.1 for z/OS and OS/390: Installation and Customization*, GA22-7834.

#### Web Security

#### Description

Similar to EJBs, access to Web Applications is controlled by setting up Roles. Application Assemblers are able to specify what Roles are allowed to access a particular URL by specifying security-constraints in the deployment descriptor of the Web application. (For complete information on specifying security constraints in Web applications see the JAVA Servlet Specification V2.2.)

The Application Assembly Tool is used to set up a correlation between the Roles specified in the deployment descriptor and the Roles recognized by RACF prior to installing the application in a Web container.

#### What this change affects

This support might affect the following areas of processing:

Area	Considerations	
Administration	Administrators who are responsible for installing Web applications into a Web container will have to reinstall any V4.0 Web applications for which security needs to be provided. See Chapters 4 and 11 in <i>WebSphere Application Server V4.0.1 for z/OS and OS/390: Assembling J2EE Applications,</i> SA22-7836 for additional information.	
Application development	Developers who write applications may want to add security role deployment descriptors, as defined in the JAVA Servlet Specification V2.2, to their applications.	
Auditing	None	
Customization	None	
General user	None	
Operations	None	
Interfaces	None	

#### **Dependencies**

There are no software or functional dependencies associated with this support.

#### **Coexistence considerations**

There are no coexistence considerations associated with this support.

#### **Migration tasks**

Review the following high-level migration tasks to better understand the impacts to your environment. **Required** tasks apply to all installations enabling the function. **Optional** tasks apply to only specified operating environments or to situations where there is more than one way to set up or enable the function. For more details on the procedures associated with a task, see the reference listed.

Table 45. Web security

Task	Condition	Procedure reference
Re-install Web applications for which you want to include Web security.	Optional	WebSphere Application Server V4.0.1 for z/OS and OS/390: Assembling J2EE Applications, SA22-7836

#### For more information

For more detailed information about Web security, refer to the *WebSphere Application Server V4.0.1 for z/OS and OS/390: Assembling J2EE Applications*, SA22-7836

#### Web services for V4.0.1 (SOAP)

#### Description

WebSphere for z/OS uses SOAP (Simple Object Access Protocol) as its framework for supporting the creation and deployment of Web services implemented using Stateless Session beans.

For more information on "Using Web services" see WebSphere Application Server V4.0.1 for z/OS and OS/390: Assembling J2EE Applications, SA22-7836.

#### What this change affects

This support might affect the following areas of processing:

Area	Considerations
Administration	None
Application development	See "Deploying an Enterprise application as a SOAP-accessible Web service", "Creating a SOAP client", and "Using XML-SOAP for Remote Procedure Calls" in the WebSphere Application Server V4.0.1 for z/OS and OS/390: Assembling J2EE Applications, SA22-7836.
Auditing	WebSphere for $z/OS$ includes three options for providing security for SOAP services when using HTTP as the transport:
	1. HTTP basic authentication
	2. SSL (HTTPS) connections
	3. SOAP signature
	See "Securing SOAP Services" in WebSphere Application Server V4.0.1 for z/OS and OS/390: Assembling J2EE Applications, SA22-7836 for more information.
Customization	None
General user	None
Operations	None
Interfaces	None

#### Dependencies

There are no software or functional dependencies associated with this support.

#### **Coexistence considerations**

There are no coexistence considerations associated with this support.

#### **Migration tasks**

Review the following high-level migration tasks to better understand the impacts to your environment. **Required** tasks apply to all installations enabling the function. **Optional** tasks apply to only specified operating environments or to situations where there is more than one way to set up or enable the function. For more details on the procedures associated with a task, see the reference listed.

Table 46. Web services for V4.0.1 (SOAP) migration tasks

Task	Condition	Procedure reference
There are no migration tasks in order to use this new function. See the reference for more information on "Deploying an Enterprise application as a SOAP-accessible Web service", "Creating a SOAP client", "Using XML-SOAP for Remote Procedure Calls", and "Securing SOAP Services".	Required	WebSphere Application Server V4.0.1 for z/OS and OS/390: Assembling J2EE Applications, SA22-7836

#### For more information

For more detailed information about Web services (SOAP/UDDI support), refer to the following:

- WebSphere Application Server V4.0.1 for z/OS and OS/390: Assembling J2EE Applications, SA22-7836
- There are several SOAP clients available for most programming languages. The Web Services Toolkit, available at the following alphaWorks Web site includes a SOAP client:

http://www.alphaworks.ibm.com/

#### WebSphere plug-ins for Web servers Support

#### Description

IBM WebSphere plug-ins for Web servers (also called Web server plug-ins) are provided with the WebSphere for z/OS product. They provide a means of redirecting servlet and JSP requests from a Web server installed on a workstation to WebSphere for z/OS where J2EE Web container functions are supported. Use of this type of plug-in allows the HTTP Web server function to execute on a separate platform, directing only those requests requiring Web container services to the z/OS platform.

**Note:** The WebSphere plug-ins for Web servers shipped with the WebSphere Application Server Advanced Edition Version 4.2 or higher product can also be used with the WebSphere for z/OS product. If you obtain a plug-in from the Advanced Edition product, you do not have to perform any additional set-up of the Advanced Edition product in order to use the plug-in and Web server with WebSphere for z/OS. Just follow the set-up instructions provided in *WebSphere Application Server V4.0.1 for z/OS and OS/390: Assembling J2EE Applications* 

Once you are set up to use the WebSphere plug-ins for Web servers, you can use private headers as a mechanism for forwarding proxy information from these plug-ins to WebSphere for z/OS. If private headers are not used, this information can not be included with the HTTP requests. The private headers can include such information as the remote (client) user, the remote (client) host name, or an SSL client certificate. Because they conform to a naming standard, there is no namespace collision with the architected HTTP header fields (hence the name "private").

#### What this change affects

This support might affect the following areas of processing:

Area	Considerations
Administration	None
Application development	None
Auditing	None
Customization	None
General user	None
Operations	None
Interfaces	None

#### **Dependencies**

A Web server and IBM WebSphere plug-in for Web servers must be installed on a workstation, and configured to communicate with the appropriate WebSphere for z/OS J2EE server instance.

#### **Coexistence considerations**

Used to redirect servlet and JSP requests from a Web server installed on a workstation to WebSphere for z/OS.

#### **Migration tasks**

Review the following high-level migration tasks to better understand the impacts to your environment. **Required** tasks apply to all installations enabling the function. **Optional** tasks apply to only specified operating environments or to situations where there is more than one way to set up or enable the function. For more details on the procedures associated with a task, see the reference listed.

Table 47. IBM WebSphere plug-in for Web servers support migration tasks

Task	Condition	Procedure reference
Install a supported Web server and IBM WebSphere plug-in for Web servers on a supported workstation platform and configure the plug-in to communicate with the appropriate WebSphere for z/OS J2EE server instance.	Required	WebSphere Application Server V4.0.1 for z/OS and OS/390: Assembling J2EE Applications

#### For more information

For more detailed information about using WebSphere plug-ins for Web servers, refer to *WebSphere Application Server V4.0.1 for z/OS and OS/390: Assembling J2EE Applications* 

#### WebSphere for z/OS-supported connectors

#### **Description**

WebSphere for z/OS supports the following CICS or IMS connectors, which are designed to use the Sun Microsystems Corporation's Java 2 Platform, Enterprise Edition (J2EE) Connector Architecture:

- CICS Transaction Gateway External Call Interface (ECI) Connector
- IMS Connector for Java
- IMS JDBC Connector

These connectors, which are also known as resource adaptors, not only implement the J2EE connector interfaces but also are RRS-compliant; in other words, they are designed specifically to work with the resource recovery services (RRS) component of z/OS or OS/390. Resource recovery consists of the protocols and program interfaces that allow WebSphere for z/OS, the RRS component of z/OS or OS/390, and CICS or IMS to work together to make consistent changes to multiple protected resources. Protected resources are considered so critical to a company's work that the integrity of these resources must be guaranteed.

Because of their design, WebSphere for z/OS, the RRS component of z/OS or OS/390, CICS or IMS subsystems and these RRS-compliant connectors can participate in two-phase commit processing, which enables z/OS or OS/390 to restore critical resources to their original state if they become corrupted because of a hardware or software failure, human error, or a catastrophe. These J2EE connectors are shipped as part of separate CICS or IMS products, and are considered the strategic connectors for connecting to CICS and IMS.

For its supported connectors, WebSphere for z/OS also provides additional advantages:

- The ability for system administrators to define connection management at a sysplex level, so that all WebSphere for z/OS J2EE servers benefit from efficient use of the system resources associated with connections. Connection management support is a configuration extension available through the WebSphere for z/OS Administration application.
- The ability for application assemblers to specify:
  - Connection management policy, which is a quality of service issue for applications using connectors. This ability allows finer control of the management of valuable back-end resources, which is especially useful to prevent a misbehaving application from tying up system-wide resources, thereby making the system unusable.
  - Resource authentication for applications using connectors. This ability determines which user identities WebSphere for z/OS will pass to back-end products (such as CICS and IMS) through connectors.

Connection management policies and resource authorization are set through the WebSphere for z/OS Application Assembly tool.

These configuration and application extensions are functions that WebSphere for z/OS provides in addition to the implementation of the J2EE interfaces. Use of these extensions does not cause any loss of function provided for J2EE compliance at the current level.

WebSphere for z/OS also extends its connection management capabilities to its JDBC resources, so J2EE application components that use JDBC to access DB2 also benefit from additional qualities of service. Although WebSphere for z/OS treats

DB2 JDBC datasources as managed connections, it does not treat DB2 JDBC connections exactly the same as CICS and IMS managed connections. For example, WebSphere for z/OS enforces resource authentication and connection reuse for DB2 JDBC connections, even when connection management support is not explicitly selected through the WebSphere for z/OS Administration application. When these differences affect how your installation uses a specific connector, further details are provided in the appropriate procedures.

WebSphere Application Server V4.0.1 for z/OS and OS/390 also provides "beta" CICSEXCI and IMSAPPC connectors, which are available as a download at: http://www.ibm.com/software/webservers/appserv/

WebSphere for z/OS also treats these connectors as managed connections; these connectors also are J2EE-compliant and RRS-compliant.

To determine which connector to use, based on the requirements of your J2EE application components or the network configuration at your installation, see *WebSphere Application Server V4.0.1 for z/OS and OS/390: Installation and Customization*, GA22-7834.

#### What this change affects

This support might affect the following areas of processing:

Area	Considerations		
Administration	To use any of the CICS and IMS connectors, administrators must configure connection management into the sysplex, using the WebSphere for z/OS Administration application. This explicit selection, however, is not required for DB2 JDBC connections. With this new support for connectors, WebSphere for z/OS always treats DB2 JDBC connections as managed, such that resource authentication and connection reuse are supported.		
Application development	IBM recommends moving to WebSphere for z/OS-supported connectors that are designed to implement the Sun Microsystems Corporation's J2EE Connector Architecture.		
	WebSphere for z/OS now enforces resource authentication for all DB2 JDBC resources except those used by the J2EE server for Enterprise beans that use container-managed persistence (CMP beans).		
	<ul> <li>If you have any existing application components that specify a user ID and password on the getConnection method for a DB2 connection, you must reassemble these components with a resource authentication property of Application to maintain the applications' current behavior. Otherwise, the J2EE server ignores the user ID passed on the method.</li> </ul>		
	• For additional information about resource authentication, see the topic "Determining the user ID for resource authentication" in <i>WebSphere Application Server V4.0.1 for z/OS and OS/390: Assembling J2EE Applications</i> , SA22-7836.		
Auditing	None		
Customization	Installations must adhere to specific configuration requirements for WebSphere for z/OS, the CICS or IMS subsystem, and the CICS or IMS connectors.		
General user	None		
Operations	None		

Area	Considerations
throug exploit • New o WebSp – Sysp – J2EF – J2EF • New J – com. – com. • A new Manag • New in	<ul> <li>New deployment descriptor elements or values that can be set through the WebSphere for z/OS Application Assembly tool to exploit IBM extensions.</li> </ul>
	<ul> <li>New or changed properties and values that can be set through the WebSphere for z/OS Administration application:</li> <li>Sysplex configuration extension for connection management</li> <li>J2EE server environment variable values</li> <li>J2EE resource types for CICS and IMS connectors</li> </ul>
	<ul> <li>New JVM properties for the J2EE server:         <ul> <li>com.ibm.websphere.preconfiguredCustomServices</li> <li>com.ibm.ws390.ConnectionUsageScopeDefault</li> </ul> </li> </ul>
	<ul> <li>A new attribute for connection management on the System Management Scripting API: CB390CFG action "changesysplex"</li> </ul>
	<ul> <li>New informational, error and warning messages: BB0J0021E–BB0J0029E</li> </ul>

#### Dependencies

For a complete description of software or functional dependencies associated with this support, see the software requirements topic in *WebSphere Application Server V4.0.1 for z/OS and OS/390: Installation and Customization,* GA22-7834.

#### **Coexistence considerations**

There are no coexistence considerations associated with this support.

#### **Migration tasks**

Review the following high-level migration tasks to better understand the impacts to your environment. **Required** tasks apply to all installations enabling the function. **Optional** tasks apply to only specified operating environments or to situations where there is more than one way to set up or enable the function. For more details on the procedures associated with a task, see the reference listed.

Task	Condition	Procedure reference
To get this new function, install service level W401030 according to warmstart procedures	Optional	WebSphere Application Server V4.0.1 for z/OS and OS/390: Installation and Customization, GA22-7834
Run the BBOMCFG job to update the system management HFS structure with new xml files for the CICS and IMS connectors	Optional	WebSphere Application Server V4.0.1 for z/OS and OS/390: Installation and Customization, GA22-7834

Table 48. CICS and IMS RRS-compliant connectors migration tasks

Task	Condition	Procedure reference
<ul> <li>To use this new function instead of the Common Connector</li> <li>Framework (CCF) connectors or</li> <li>WebSphere for z/OS "beta"</li> <li>CICSEXCI and IMSAPPC</li> <li>connectors:</li> <li>Check the installed CICS or IMS subsystems against configuration requirements.</li> <li>Install and configure the new connectors.</li> <li>Modify the J2EE server property and environment variable values, JVM property values, and J2EE resource definitions.</li> <li>Recode, reassemble, and reinstall existing applications to work with the RRS-compliant connectors.</li> </ul>	Optional	<ul> <li>WebSphere Application Server V4.0.1 for z/OS and OS/390: Installation and Customization, GA22-7834 contains configuration requirements and instructions for setting up the run-time environment and the connectors.</li> <li>WebSphere Application Server V4.0.1 for z/OS and OS/390: Assembling J2EE Applications, SA22-7836 contains a checklist for creating an Enterprise bean that uses RRS-compliant connectors.</li> </ul>
<ul> <li>If your installation is using and will continue to use the WebSphere for z/OS "beta" CICSEXCI or IMSAPPC connector after installing this service level:</li> <li>Remove the file bboaxrt.jar from the CLASSPATH of all WebSphere for z/OS J2EE servers.</li> <li>Re-install and configure the WebSphere for z/OS "beta" CICSEXCI or IMSAPPC connector from the Web site, using file WS390Connectors V4.01.002.zip</li> </ul>	Optional	The WebSphere for z/OS "beta" connectors and associated documentation are available at: http://www.ibm.com/software/ webservers/appserv/

Table 48. CICS and IMS RRS-compliant connectors migration tasks (continued)

#### For more information

For more detailed information about the CICS and IMS RRS-compliant connectors, refer to the following:

- WebSphere Application Server V4.0.1 for z/OS and OS/390: Installation and Customization, GA22-7834 for software requirements, and instructions for configuring the CICS and IMS subsystems and connectors for use with WebSphere for z/OS.
- WebSphere Application Server V4.0.1 for z/OS and OS/390: Assembling J2EE Applications, SA22-7836 for application assembly and deployment instructions, and guidelines for the use of connection management policies.
- WebSphere Application Server V4.0.1 for z/OS and OS/390: Operations and Administration, SA22-7835 for information about managing CICS and IMS products when they are configured to work with WebSphere for z/OS J2EE servers.

### WebSphere Studio Application Developer Integration Edition support for z/OS Connectors

#### Description

WebSphere Studio Application Developer Integration Edition support for z/OS Connectors adds support for deploying applications developed from within WebSphere Studio Application Developer Integration Edition using the CICS or IMS J2EE Connectors, and running these applications on the WebSphere Application Server V4.0.1 for z/OS and OS/390 platform. This allows developers using WebSphere Studio Application Developer Integration Edition to develop J2EE application components which access back-end resources such as CICS or IMS transactions.

**Restriction:** Please note that applications which are developed using the Service Flow tooling within WebSphere Studio Application Developer Integration Edition are not supported and thus are not guaranteed to run on the WebSphere Application Server V4.0.1 for z/OS and OS/390 platform. Only simple services consisting of one interaction with a back-end resource such as a CICS or IMS transaction are supported on the WebSphere Application Server V4.0.1 for z/OS and OS/390 platform, while composite services composed using the Service Flow tooling are not supported.

#### What this change affects

This support might affect the following areas of processing:

Area	Considerations
Administration	None
Application development	Using a WebSphere Studio Application Developer Integration Edition environment for deploying applications using the CICS or IMS J2EE Connectors, and running these applications on the WebSphere Application Server V4.0.1 for z/OS and OS/390 platform.
Auditing	None
Customization	
General user	None
Operations	None
Interfaces	None

#### Dependencies

Users of the IMS Connector for Java will need to install IMS Connect APAR PQ65982 in order to run applications which are developed within WebSphere Studio Application Developer Integration Edition using IMS Connector for Java.

#### **Coexistence considerations**

There are no coexistence considerations associated with this support. The preferred method of deploying applications is to use WebSphere Studio Application Developer Integration Edition.

#### **Migration tasks**

Review the following high-level migration tasks to better understand the impacts to your environment. **Required** tasks apply to all installations enabling the

function. **Optional** tasks apply to only specified operating environments or to situations where there is more than one way to set up or enable the function. For more details on the procedures associated with a task, see the reference listed.

Table 49. "WebSphere Studio Application Developer Integration Edition support for z/OS Connectors" migration tasks

Task	Condition	Procedure reference
Using a WebSphere Studio Application Developer Integration Edition environment for deploying applications using the CICS or IMS J2EE Connectors, and running these applications on the WebSphere Application Server V4.0.1 for z/OS and OS/390 platform.	Optional	See WebSphere Application Server V4.0.1 for z/OS and OS/390: Assembling J2EE Applications, SA22-7836 for more information.
Users of the IMS Connector for Java will need to install IMS Connect APAR PQ65982 in order to run applications which are developed within WebSphere Studio Application Developer Integration Edition using IMS Connector for Java.	Required	See WebSphere Application Server V4.0.1 for z/OS and OS/390: Installation and Customization, GA22-7834 for more information.

#### For more information

For more detailed information about "WebSphere Studio Application Developer Integration Edition for z/OS Connectors" refer to the following:

- WebSphere Application Server V4.0.1 for z/OS and OS/390: Assembling J2EE Applications, SA22-7836
- WebSphere Studio Application Developer Integration Edition Help

## Part 4. Migrating applications from WebSphere AE to WebSphere for z/OS V4.0.1

Chapter 12. Migrating applications from WebSphere AE to WebSphere for z/OS V4.0.1 . 159 Understanding database differences between WebSphere AE and WebSphere for z/OS and	Moving applications from an AE 3.5x level to any WebSphere 4.0.x product	
OS/390	Managing connectivity to IMS and CICS applications between WebSphere AE and	
Database (UDB) applications to DB2 390 160 Understanding differences in specification levels and programming interfaces between WebSphere	WebSphere for z/OS and OS/390	164
AE and WebSphere for z/OS and OS/390 162 WebSphere differences within the J2EE 1.2	z/OS and OS/390 Managing JVM differences between AE and	165
specification level	WebSphere for z/OS and OS/390   Migrating user registry mappings from WebSphere	
specification level	Advanced Edition	166

This part of the book is intended for those who are migrating to WebSphere V4.0.1 from WebSphere AE and contains the above sections.

### Chapter 12. Migrating applications from WebSphere AE to WebSphere for z/OS V4.0.1

This part of the book is intended for those who may desire to move applications, that are currently running on WebSphere Application Server Advanced Edition (WebSphere AE), over to WebSphere for z/OS V4.0.1. You may have a desire to develop and test an application on the distributed platform in preparation for moving it into production on z/OS. You might also wish to move a production application running on distributed over to z/OS in order to take advantage of z/OS qualities of service. In either situation, you will need to understand any changes that would need to be made to move the application. For new applications slated to eventually move to z/OS, it would be helpful to understand how to develop the application in such a way as to make the movement to z/OS as simple as possible. The high level tasks associated with porting an application from AE to V4.0.1 can be viewed as:

- 1. Upgrade application development software on your workstation, if necessary. We recommend that you use WebSphere Studio Application Developer (WSAD).
- 2. Using the application development tool you've chosen, make necessary modifications to your code. Then:
  - Rewrite code to eliminate functions that are deprecated because of new SDK levels or component specification levels. For additional information on required changes, see:

http://java.sun.com

- For entity beans, review requirements for container-managed or bean-managed persistence.
- If your Web components use J2EE resources, such as DB2, review the code and make any appropriate changes.
- We recommend that you change your application to use **java:comp**. See the section on java:comp in "Moving applications from an AE 3.5x level to any WebSphere 4.0.x product" on page 163 for more information.
- **3**. Package your application by creating a WAR file for Web applications or JAR file for Enterprise beans.
- 4. Use the WebSphere for z/OS Application Assembly tool to package the WAR and JAR files into an Enterprise archive (EAR) file.
- 5. Use the WebSphere for z/OS Administration application to install the EAR file.

Some of the items that should be considered before porting your application are:

- Understanding database differences between WebSphere AE and WebSphere for z/OS and OS/390
- Understanding differences in specification levels and programming interfaces between WebSphere AE and WebSphere for z/OS and OS/390
- Managing connectivity to IMS and CICS applications between WebSphere AE and WebSphere for z/OS and OS/390
- Moving WebSphere AE platform applications with the Application Assembly tool

The following sections will start to highlight some changes that may be required in moving applications from WebSphere AE to WebSphere for z/OS. It will not cover the infrastructure required to install and operate WebSphere for z/OS. For this information, refer to *WebSphere Application Server V4.0.1 for z/OS and OS/390: Installation and Customization*, GA22-7834. It should be also noted that there is no

support in WebSphere Application Server 4.0.1 family to move configuration data between different platforms. Servers must be redefined on the platform that applications are being moved to, using the Administration Application that runs there. This part is organized into the following sections:

### Understanding database differences between WebSphere AE and WebSphere for z/OS and OS/390

WebSphere for z/OS and OS/390 utilizes the DB2/JDBC capability provided by DB2 7.1. If new applications are being developed on a distributed platform with 390 as the production target, it is considered best practice to use DB2 Connect to minimize the changes that are required. Existing applications being moved from the distributed platform will be utilizing a different resource manager (Oracle, DB2 UDB, etc.).

Moving the application will involve understanding the differences between DB2 7.1 and the resource manager being used by the application running on a distributed platform.

### Considerations when moving DB2 Universal Database (UDB) applications to DB2 390

Test experience to date has involved moving applications utilizing DB2 Universal Database (UDB) to the 390 platform. The following list of database differences encountered by the test team might be helpful, although it is not intended to be a complete list.

- DB2 390 is limited to 18 characters for table/column names.
- Primary key lengths on DB2 7.1 for S/390 are restricted to less then 256 columns.
- Although DB2 390 does not support 8 byte integers, the JDBC 390 driver will automatically convert 8 byte integer requests to Decimal (19,0), allowing the porting of JDBC application code without change. This does require a change in the associated CREATE TABLE statement to use Decimal(19,0).
- DDL must be modified for use on DB2 390. DB2 390 requires the addition of a **CREATE UNIQUE INDEX** on the DB2 table specifying the primary key. In addition, most customers will choose not to use defaults related to storage groups and VSAM datasets, and will need to make VCAT changes, etc. See the appropriate DB2 documentation for more information.
- LOB support on DB2 requires the addition of a rowid column.
- There are differences in the SQL features provided by DB2 UDB and DB2 390, but most applications can port between the two products without difficulty.
- Ensure that you use the correct JDBC *setter methods*, as per the JDBC specifications, that correspond to the target database SQL type. For example, if the SQL type of a column is INTEGER, use the setInt() method to set input parameter data. If the SQL type is DATE, then use the setDate() method, etc.. The reason for this recommendation is that some JDBC driver implementations may perform input conversions beyond the JDBC specification requirements. For example, some JDBC drivers might provide additional automatic data conversion that would allow you to use the setString() method to set input parameter data for an INTEGER column. If you write an application that relies on those additional automatic conversions your application may not be portable across JDBC driver implementations.
- When porting applications from distributed that involve large number of iterations over EJBs within a global transaction, you should be aware that

distributed and 390 WAS have different behaviors with respect to reuse of DB2 connections. Distributed reuses DB2 connections, while 390 default behavior is to not reuse DB2 connections to ensure data integrity. Porting such applications without changes can result in DB2 thread exhaustion. With the introduction of UQ99329, 390 has provided the capability for customers to reuse connections. Use of this capability assumes that the application is written in a way to avoid loss of data integrity issues. See how to set the JVM property to the value "serially reusable" in the "Connection pooling and reused" section in *WebSphere Application Server V4.0.1 for z/OS and OS/390: Assembling J2EE Applications* 

- When developing applications that are intended to port to 390, customers should ensure all the Entity Beans and all the JDBC calls in the application specify the schema name (qualifier or SQLID) for tables, views, etc. created during the development process.
- Currently there is no support for UDFs in Java for DB2 on 390.
- You need to make sure the JNDI names you give your EJBs (given during installation) match your application's requirements. The best practice is to use java:comp and the default JNDI names as specified by the Administration application.
- There are differences between DB2 Windows and DB2 390 when you use SELECT ... FOR UPDATE.

On DB2 Windows, you use SELECT ... FOR UPDATE

On z/OS and OS/390 you must use SELECT ... FOR UPDATE WITH {RR|RS} KEEP UPDATE LOCKS

Where RR is repeatable read isolation and RS is read stability isolation.

- DB2 390 does not support IEEE floating point column types. DB2 390 supports hexadecimal floating point only. The z/OS and 390 JDBC driver converts IEEE floating bidirectionally and automatically to/from hex floating point. However, small round-off errors occur, resulting in a small loss of precision. This loss of precision may or may not be acceptable to your application design. Java decimal types are recommended for any application involving currency.
  - **Note:** The floating point precision loss interferes with the correct operation of optimistic concurrency control for CMP entity beans. Therefore, optimistic concurrency control cannot not be used for CMP entity beans that have float/double cmp fields.
- Check if you have done any of the following with your WebSphere Application Server applications:
  - Used different qualifiers in different environments (for example, test versus production).
  - Built applications with unqualified table references.
  - Assigned userids with passwords to you datasources (an Administration Console task).
    - **Note:** The userid becomes the qualifier for applications bound to that datasource. This provides flexibility to manage your WebSphere Application Server application's database qualifiers.

When deploying, on WebSphere for z/OS, applications that were initially developed on another WebSphere platform, be sure to specify an SQLID on your

WebSphere for z/OS managed datasource definition for each case in which you specified a userid/password on non-z/OS WebSphere platform managed datasource definitions.

For a high level comparison of DB2 function on 390 and distributed platforms, see "DB2 Universal Databases for iSeries", located at:

http://www.as400.ibm.com/developer/db2/db2common.html

# Understanding differences in specification levels and programming interfaces between WebSphere AE and WebSphere for z/OS and OS/390

The following sections describe the various differences in specification levels and programming interfaces between WebSphere AE and WebSphere for z/OS and OS/390:

- WebSphere differences within the J2EE 1.2 specification level
- WebSphere differences outside the J2EE 1.2 specification level
- Moving applications from an AE 3.5x level to any WebSphere 4.0.1 product

#### WebSphere differences within the J2EE 1.2 specification level

All members of the WebSphere Application Server 4.0 family support the J2EE 1.2 specification level. Applications written to this level running on the distributed platform should move easily to the z/OS platform. However, it should be noted that WebSphere Application Server V4.0.1 for z/OS and OS/390, consistent with the J2EE 1.2 specification, does not support the spawning of threads in the application server. Spawning of threads should be avoided when developing applications. Existing applications that do this need to be changed.

### WebSphere differences outside the J2EE 1.2 specification level

There are several differences between the distributed platform and WebSphere Application Server V4.0.1 for z/OS and OS/390 outside of the realm of the J2EE specifications that should be noted:

- WebSphere AE 4.0 uses a proprietary authentication protocol, LightWeight Third Party Authentication (LTPA) for security interoperability. WebSphere Application Server V4.0.1 for z/OS and OS/390 supports a variety of industry standard authentication protocols, including SSL Digital Certificates and Kerberos. The common secure interoperability that can be used from the AE platform to z/OS and OS/390, is the use of basic authentication over a Secured Sockets Layer (SSL) pipe. Customers moving applications from AE to z/OS and OS/390 may need to make changes in this area. For more information on this topic see:
  - WebSphere Application Server Infocenter migration documentation at: http://www.ibm.com/software/webservers/appserv/doc/v40/ae/infocenter
  - WebSphere Application Server V4.0.1 for z/OS and OS/390: Installation and Customization, GA22-7834
- WebSphere Application Server V4.0.1 for z/OS and OS/390 has a GIOP message size limit of 10 MB. Applications moving from WebSphere AE may require change.
- WebSphere Application Server V4.0.1 for z/OS and OS/390 does not include support for Inheritance or Associations.

# Moving applications from an AE 3.5x level to any WebSphere 4.0.x product

Additional changes are required to move an application from an AE 3.5.x level to any WebSphere 4.0.x product (AE or z/OS and OS/390) and are contained in the list below. It may be useful to review the migration documentation provided on infocenter for the WebSphere AE 4.0 product at:

http://www.ibm.com/software/webservers/appserv/doc/v40/ae/infocenter

- If starting development of a new application that is targeted to move to z/OS and OS/390, you can minimize the changes required if you're using WebSphere AE 4.0 as the development platform and you're using tooling that supports the J2EE specification levels/packaging.
- The J2EE 1.2 specification requires Servlets/JSP be developed to the Servlet 2.2/JSP 1.1 specification level. Changes may be required in existing applications. The differences in specification levels are documented at: http://java.sun.com

- The J2EE 1.2 specification also requires that Web applications be packaged as a WAR file. Since some levels of WebSphere AE 3.5.x did not support the use of a WAR file, and none of the levels mandated its use, it is likely that most Web applications will need to be repackaged.
- The J2EE 1.2 specification requires servers to support Enterprise JavaBeans (EJBs) written to an EJB 1.1 specification level, while WebSphere AE 3.5 supports EJB 1.0 specification levels. For migration purposes, the WebSphere 4.0 family will support deployment of EJB 1.0 beans into the server, automatically adding the necessary metadata. It should be noted that the JNDI direct reference lookup that was supported in AE 3.5, is not supported by the J2EE 1.2 specification. It is best practice to change your application to use **java:comp**. If you are moving applications from an AE 3.5 environment and don't wish to use java:comp there are two items to be considered:
  - 1. You need to make sure the JNDI names you give your EJBs (given during installation) match your application's requirements.
  - 2. Currently, we do not support JNDI lookup for datasources. With the availability of PQ54774 you will be able to register datasources in the global namespace when you define a J2EE Datasource Resource through the Administration application. This will allow the existing applications with direct JNDI lookups to be supported.

You won't be able to specify the JNDI lookup name. The JNDI lookup name is

/jdbc/J2EE datasource resource name

where *J2EE datasource resource name* is the name you give the resource when you define it with the Administration application.

Until the availability of PQ54774, applications must be changed to use java:comp.

• In WebSphere AE 3.5, APIs providing transactional support was provided by a set of WebSphere provided classes. Applications that took advantage of this support must change to utilize the JTA provided functionality. See the infocenter for WebSphere AE 4.0 at:

http://www.ibm.com/software/webservers/appserv/doc/v40/ae/infocenter

for more details.

 AE 3.5 and WebSphere Application Server V4.0.1 for z/OS and OS/390 do not interoperate. We recommend that you uplift AE 3.5 JAVA clients to the AE 4.0.X level. Alternatively, AE 3.5 Win2000/NT JAVA client interoperability to WebSphere Application Server V4.0.1 for z/OS and OS/390 is supported "as is" by the WebSphere for z/OS Java Technology Client available as a download at: http://www.ibm.com/software/webservers/appserv/

However, if you chose to use the WebSphere for z/OS Java Technology Client, it should be noted that secured interoperability with WebSphere Application Server V4.0.1 for z/OS and OS/390 is not supported at the WebSphere AE 3.5.x product level. It should also be noted that there is no support provided to allow WebSphere Application Server V4.0.1 for z/OS and OS/390 to interoperate to an AE 3.5 server.

**Note:** WebSphere ships an XML parser for its own use. This is not part of the J2EE programming model and applications should not be built dependent on the XML parser level shipped with the server. When developing applications, the XML parser required by the application should be packaged with the application ensuring that the application can be ported to different servers.

# Moving applications from an AE 4.0.x level to a WebSphere for z/OS 4.0.1 product

Applications that run on a WebSphere AE Version 4.0.x or higher product, for the most part can be ported to the WebSphere for z/OS product unchanged. One exception is if you want to use dynamic caching. For dynamic caching, you can port dynacache.xml files and servletcache.xml files, as well as applications that use dynamic caching from a WebSphere AE system and use them unchanged on a WebSphere for z/OS system. However, you should note that

- 1. The dynacache.xml file cannot be configured using the WebSphere for z/OS Administration application.
- 2. The WebSphere for z/OS Application Assembly Tool can not be used to define cache policies in an XMI file for a Web application. However, this tool will preserve the cache policies generated by a Distributed Platform Application Assembly Tool when it converts an EAR file for use on a WebSphere for z/OS system.
- **3**. The Servlet Cache Monitor application can only be used in a J2EE server instance environment with a single server region defined.

## Managing connectivity to IMS and CICS applications between WebSphere AE and WebSphere for z/OS and OS/390

In addition to JMS and JDBC support, WebSphere Application Server V4.0.1 for z/OS and OS/390 provides the capability to connect to IMS and CICS applications.

WebSphere for z/OS supports the following connectors, which are designed to implement the J2EE Connector architecture:

- CICS Transaction Gateway (CTG) product V4.0.2 provides a J2EE connector that allows access to CommArea based CICS transaction programs.
- IMS Connect for z/OS V1.2 provides a J2EE connector that allows access to IMS transaction programs.
- IMS V7.1 provides a J2EE connector that allows access to IMS databases through JDBC.

These J2EE connectors are designed specifically to work with the resource recovery (RRS) component of z/OS or OS/390, so applications can benefit from two-phase commit capability for transactions. Additional benefits of WebSphere for z/OS connection management include connection pooling and reuse.

In addition, J2EE applications can use the IMS Connector for Java to connect to IMS on a remote system image, using TCP/IP communication. In this case, however, the IMS Connector for Java is a non-transactional connector; that is, the connector does not work with RRS or participate in two-phase commit processing.

**Recommendation:** Customers should recode, reassemble, and reinstall existing applications to work with WebSphere for z/OS-supported connectors that are designed to implement the J2EE Connector Architecture. Applications being moved from the WebSphere AE platform that connect to CICS or IMS need to change to use these connectors. See "WebSphere for z/OS-supported connectors" on page 151 for more information.

Consistent with the WebSphere 4.0 family, WebSphere Application Server V4.0.1 for z/OS and OS/390 supports Common Connection Framework (CCF) access out of Servlets for migration purposes. It should be noted that WebSphere Application Server V4.0.1 for z/OS and OS/390 requires the use of CICS Transaction Gateway (CTG) 4.0, while WebSphere AE 3.5.x supported earlier levels. An application change may be required.

## Moving WebSphere AE platform applications with the Application Assembly tool to WebSphere for z/OS and OS/390

WebSphere Application Server V4.0.1 for z/OS and OS/390 provides an Application Assembly tool available as a download at: http://www.ibm.com/software/webservers/appserv/

This tool must be used for applications being moved from the WebSphere AE platform. The Application Assembly tool has an option to invoke the EJBDeploy tool as part of its processing. Ensure this option is enabled when moving applications.

If using VAJ as the development tool, it should be noted that VAJ provides utility classes (above the J2EE architecture) to support functions such as the test client. For these items to function on WebSphere Application Server V4.0.1 for z/OS and OS/390, these utility classes must be packaged with the application EAR.

# Managing JVM differences between AE and WebSphere for z/OS and OS/390

When porting applications from distributed to 390, the customer should be aware that default codepage for 390 is different from distributed (codepage 1047 versus UTF-8). Applications being ported from distributed to 390 that use streams and readers/writers may need to be modified to explicitly specify UTF-8 codepage.

```
The following example shows an ACSCII — EBCIDIC codepage conversion:
```

```
public void doGet(HttpServletRequest req, HttpServletResponse res)
    throws ServletException, IOException
    {
        res.setContentType("text/html");
```

```
ServletOutputStream out = res.getOutputStream();
```

```
PrintWriter printWriter = new PrintWriter(new OutputStreamWriter(out, "8859_1"));
StringBuffer buff = ("This is an example of EBCDIC data from OS/390 translated magically to ASCII.");
printWriter.println(new String(buff));
printWriter.flush();
printWriter.close();
}
```

The above example works for InputStreams as well.

The next example shows how to include OS/390 specific code at runtime:

All text files, such as properties files, should be packaged as a .jar file.

Ι	Migrating user	registry mappings from WebSphere Advanced Edition
   		If you previously used a user registry on a WebSphere Application Server Advanced Edition V4 system, you have already defined security mappings for your enterprise applications. If you are going to be:
Ι		1. Using the same custom user registry with WebSphere for z/OS, and
Ι		2. Running the same applications on your WebSphere for z/OS system,
 		you can manually migrate these mappings to the XML file containing your authorization tables.
   		Issue the WebSphere Application Server Advanced Edition SecurityRoleAssignment command to obtain a list of the roles assigned to an application on your WebSphere Application Server Advanced Edition V4 system.
   		For example, you might have a banking application for which roles have been defined. You would issue the following command to get a list of these roles and the users assigned to each role:
Ι		wscp> SecurityRoleAssignment getUserRoleMapping /EnterpriseApp:Banking/
   		The following response to this command indicates that the user Bob has been assigned to the roles Teller and WebTeller, the user Mary has been assigned to the role Clerk, and the user Supervisor has been assigned to the role Supervisor:
I		<pre>{Teller {Bob}} {Clerk {Mary}} {Supervisor {Supervisor}} {WebTeller {Bob}}</pre>
 		You can also issue the following command to get a list groups that have been assigned to these roles:
Ι		<pre>wscp&gt; SecurityRoleAssignment getGroupRoleMapping /EnterpriseApp:Banking//</pre>
     		The following response to this command indicates that the group TellerGroup has been assigned to the roles Teller and WebTeller, the group ClerkGroup has been assigned to the role Clerk, and no group has been assigned to the role Supervisor. {Teller {TellerGroup}} {Clerk {ClerkGroup}} {Supervisor {}} {WebTeller {TellerGroup}}

Using this information, you can add the following authorization table to an XML file containing authorization tables for the custom user registry being used for the WebSphere for z/OS J2EE server on which the Banking application has been deployed:

```
<authorizationTable>
<application appName="Banking">
   <authorizations>
      <role roleName="Teller">
        <group groupName= "TellerGroup"/>
        <user userName="Bob"/>
      </role>
      <role roleName="Clerk">
        <group groupName= "ClerkGroup"/>
         <user userName="Mary"/>
      </role>
      <role roleName="Supervisor">
         <user userName="Supervisor"/>
      </role>
      <role roleName="WebTeller">
        <group groupName= "TellerGroup"/>
         <user userName="Bob"/>
      </role>
   </authorizations>
</application>
</authorizationTable>
```

L

|

|

L

|

L

L

|

|

1

|

I

# **Appendix A. Migration Considerations**

## Migrating from V3.5 SE

WebSphere for z/OS V4.0.1 includes a plug-in similar to the WebSphere Application Server V3.5 plug-in. If you have Web applications that you were previously running on WebSphere Application Server Standard Edition V3.5 that are not J2EE compliant, you can install them in the V3.5 runtime shipped with the V4.0.1 product, and then migrate them over time, while creating new applications in a WAR file format that can be installed into the V4.0.1 Web container.

If you prefer to continue using WebSphere Application Server Standard Edition V3.5, it is possible for V3.5 to co-exist on the same z/OS or OS/390 system with WebSphere for z/OS V4.0.1 as long as the V3.5 HFS is mounted on a different mount point than the V4.0.1 HFS. The ability to have both the V3.5 and V4.0.1 Application Server on the same system also enables you to migrate existing V3.5 Web applications to your Web container over time, while creating new applications in a WAR file format that can be installed into the V4.0.1 Web container.

You can also install and configure the V3.5 runtime that is shipped with the V4.0.1 product to serve as the execution environment for Web applications residing within the hosting HTTP Server's address space. This configuration is referred to as the Alternate Configuration Option and is described in more detail in *WebSphere Application Server Version 4.0.1 for z/OS and OS/390: Assembling J2EE Applications.* Once you have configured your J2EE server environment, you can then also use the HTTP Server, along with the V3.5 runtime to direct requests to Web applications residing in the J2EE server's Web container. However, at this point you should start using the HTTP Transport Handler to handle non-SSL requests to the Web container.

Regardless of which migration strategy you select, both sets of applications (the ones installed in the plug-in and the ones installed in the Web container) can be accessed, using HTTP protocol, from a browser. This capability enables you to:

- Continue to run existing V3.5 Web applications while becoming familiar with V4.0.1
- Develop new Web applications at the Java Servlet Specification Version 2.2 level, package them as WAR files, and install them in a Web container on the J2EE server.
- Slowly migrate existing V3.5 Web applications to a Web container. (These applications must be packaged into WAR files before you can use the Application Assembly Tool to install them into the Web container.)

**Note:** Servlets can no longer be served by using their class name. Class names must be mapped to a servlet in a WAR file.

• Continue to run Web applications that do not comply with the Java Servlet Specification Version 2.2, that or require JavaServer Pages (JSPs) written at a 0.91 or 1.0 specification level, using either the V3.5 Application Server or the V3.5 runtime shipped with the V4.0.1 product.

To use the V3.5 runtime shipped with the V4.0.1 product, you must:

• Specify the fully qualified name of the V3.5 runtime shipped with the V4.0.1 product's was.conf file as the second parameter on the ServerInit directive in the

HTTP server's httpd.conf configuration file that indicates the entry point to the V3.5 runtime shipped with the V4.0.1 product's initialization routine.

• Copy the contents of your V3.5 was.conf file, except for the appserver.version property, to the V3.5 runtime shipped with the V4.0.1 product's was.conf file. Be sure to include all of the **webapp** and **deployedwebapp** properties defining these applications.

If the HTTP Server detects a value in this second position of the ServerInit directive when it receives a request from a browser, it:

- Searches the V3.5 runtime shipped with the V4.0.1 product's was.conf file for a deployedwebapp property for the requested application. If a match is found, processing will be handled by the V3.5 Application Server.
- 2. If a matching **deployedwebapp** property is not found, the HTTP server communicates with WebSphere for z/OS to determine which J2EE server contains the Web and EJB containers for the requested application. The HTTP server then sends the request to the appropriate J2EE server for processing.

If a second parameter is not specified on the ServerInit directive, all requests will be sent directly to a J2EE server for processing.

When you are ready to migrate your Web applications to a Web container, you must:

- 1. Ensure that all of the servlets and JSPs contained in your Web applications conform to the Javasoft Servlet Specification V2.2 and the JavaServer Pages 1.1 specification level.
- 2. For each application, package all of the Web components into a WAR file, using standard Java Archive tools.
- **3.** Using the Application Assembly Tool for z/OS and OS/390, convert each WAR file to an EAR file. Should you then wish to enable the EJBs and/or the Web Applications in the EAR as Web Services run the SoapEAREnabler tool. For information on how to use these tools, see *WebSphere Application Server V4.0.1 for z/OS and OS/390: Assembling J2EE Applications*, SA22-7836.
- 4. Using the WebSphere for z/OS System Management User Interface, install the EAR file into a Web container on the V4.0.1 J2EE server. (For information on how to use this interface, see *WebSphere Application Server Version 4.0.1 for z/OS and OS/390: System Management User Interface.*)

#### Migrating from V3.02 SE

You have two options for migrating from V3.02SE:

- 1. You can first migrate to V3.5 and then to V4.0.1.
  - Migrating to V3.5 and then to V4.0.1 enables you to continue using Web applications written to the V2.1 Javasoft Servlet Specification and JavaServer Pages written to the 0.91 and 1.0 specification levels, provided you configure your V3.5 Application Server to run in compatibility mode. (See the *WebSphere Application Server for OS/390 Planning, Installing and Using, Version 3.5,* GC34–4835 for more information about how to migrate from V3.02 and how to set up your V3.5 Application Server to run in compatibility mode.)

Once you have your V3.5 Application Server running, you can follow the instructions in the previous section, "Migrating from V3.5 SE" on page 169, and add V4.0.1 to the same z/OS or OS/390 system.

The **appserver.compliance.mode** was.conf file property, that was added for V3.5, enables you to continue to use most of your V3.02 applications, while

simultaneously supporting the Java Servlet API 2.2 specification. To ensure compatibility, this new property enables you to indicate to the Application Server whether the Web applications you are running comply with the Java Servlet API 2.1 or 2.2 specification. If the components in a Web application comply with the Java Servlet API 2.1 specification, you specify **false** to indicate to the Application Server that you want it to run in compatibility mode; if they comply with the Java Servlet API 2.2 specification, you specify **true** for this property. **false** is the default value for this property.

The following table describes how the **appserver.compliance.mode** property setting affects Servlet API classes and methods, and various application functions. In this table, "Compatibility Mode" indicates that the applications comply with the Java Servlet API 2.1 specification, and "Compliance Mode" indicates that the applications comply with the Java Servlet API 2.2 specification. Make sure you understand all of the application processing implications noted in this table before changing the setting of this property to **true**.

Method or function	Compatibility mode	Compliance mode
Error-page tags in the .webapp file	The >error-page< contains a string that is the relative path to the Web application's default error page.	The >error-page< contains the following tags: • >location< • >exception-type< • >error-code< These tags are only available in a .webapp file. Since there is no corresponding property in the was.conf file, this function is only available when a .webapp file is used to define a Web application.
getCharacter Encoding() method	If the client request did not send any character encoding data, the default encoding of the server JVM is returned.	If the client request did not send any character encoding data, <b>null</b> is returned.
Default content type on response buffer reset	On <i>response buffer reset</i> , the content type of the request is reset to <b>text/html</b> .	On <i>response buffer reset</i> , the content type is cleared and not set to a default value.
getMimeType() method	If the file extension does not map to a valid mime type, the mime type <b>www/unknown</b> is returned.	If the file extension does not map to a valid mime type, <b>null</b> is returned.
HTTP Session scoping	Values placed in the HTTP Session object have a <b>global scope</b> , across all Web applications.	Values placed in the HTTP Session object have a <b>scope limited to the Web</b> <b>application</b> that created the value.

Method or function	Compatibility mode	Compliance mode
Request mapping behavior	<ul> <li>Exact mapping is not supported.</li> <li>Wildcard mapping is an implied wildcard. That is, /Servlet really means /Servlet*.</li> <li>Any URL pattern specified without /* on the end is assumed to be a wildcard rule, and /* is added in the Servlet runtime environment.</li> <li>Any URL pattern provided with /* on the end is accepted and used as is.</li> </ul>	<ul> <li>The servlet specification pattern mapping logic is followed, including support for exact matches.</li> <li>To specify the URL, the Servlet 2.2 specification allows the following syntax: <ul> <li>a. A string beginning with / and ending with /* specifies a wildcard match.</li> <li>b. A string beginning with *. specifies an extension mapping.</li> <li>c. All other strings are used as exact matches.</li> </ul> </li> <li>The Servlet 2.2 specification indicates how requests for resources are mapped to the appropriate resources. Mapping occurs in the following order: <ul> <li>a. exact match</li> <li>b. longest wildcard match</li> <li>c. matching extension</li> <li>d. default servlet (defined by / URL)</li> </ul> </li> </ul>

- 2. You can migrate directly to V4.0.1. To migrate directly to V4.0.1, you must:
  - a. Ensure that all of the servlets and JSPs contained in your Web applications conform to the Javasoft Servlet Specification V2.2 and the JavaServer Pages 1.1 specification level.
  - b. For each application, package all of the Web components into a WAR files, using standard Java Archive tools.
  - c. Using the Application Assembly Tool for z/OS and OS/390, convert each WAR file to an EAR file. Should you then wish to enable the EJBs and/or the Web Applications in the EAR as Web Services run the SoapEAREnabler tool. For information on how to use these tools, see WebSphere Application Server V4.0.1 for z/OS and OS/390: Assembling J2EE Applications, SA22-7836.
  - d. Using the WebSphere for z/OS System Management User Interface, install the EAR file into a Web container on the V4.0.1 J2EE server. (For information on how to use this interface, see *WebSphere Application Server Version 4.0.1 for z/OS and OS/390: System Management User Interface.*)

## Migrating from JDK 1.1x to SDK 1.3

Regardless of whether you migrate directly to V4.0.1 or migrate to V3.5 first, both the V4.0.1 and V3.5 Application Server run-time environments are built on SDK 1.3. You should be able to run most programs that ran under JDK 1.1x with little or no modification. However, the following list summarizes some minor potential incompatibilities that may require your applications to be modified:

- 1. There are now two Timer classes:
  - java.util.Timer (new)
  - javax.swing.Timer (existed in V1.1x)

If an application has the following two import statements: import java.util.\*; import javax.swing.\*; and refers to javax.swing.Timer by its unqualified name, the following import statement must be added in order for the ambiguous reference to class Timer to be correctly resolved:

import javax.swing.Timer;

- 2. The implementation of method **java.lang.Double.hashcode** has been changed to conform to the API specification. This change should not affect the behavior of existing applications because hashcode returns a truncated integer value.
- 3. A new Permission class, **java.sql.SQLPermission**, has been added in version 1.3. WebSphere Application Server V3.5 on MultiPlatforms supports this new class; WebSphere Application Server for OS/390 V3.5 does not.
- 4. The internal implementation of the Java Sound APIs (in class com.sun.media.sound.SimpleInputDevice) now checks javax.sound.sampled.AudioPermission. This new check means that, under 1.3, applets must now be given the appropriate AudioPermission to access audio system resources.
- 5. JInternalFrames are no longer visible by default. Developers must set the visibility of each JInternalFrame to true in order to have it show up on the screen.
- 6. The **TableColumn.getHeaderRenderer** method returns null by default. Therefore, you must use the new **JTableHeader.getDefaultRenderer** method instead to get the default header renderer.
- 7. The JTable's default text editor now gives setValueAt objects of the appropriate type, instead of always specifying strings. For example, if setValueAt is invoked for an Integer cell, then the value is specified as an Integer instead of a String. If you implemented a table model, you might have to change its **setValueAt** method to take the new data type into account. If you implemented a class that is used as a data type for cells, make sure that your class has a constructor that takes a single String argument.
- 8. It is no longer possible for sufficiently trusted code to modify final fields by first calling **Field.setAccessible(true)** and then calling **Field.set()**. An IllegalArgumentException will be thrown when an attempt is made to modify a final field. The JNI Set<Field> routines can be used to set non-static final fields.
- 9. The specification and behavior of the constructors BasicPermission(String name) and BasicPermission(String name, String actions) in class java.security.BasicPermission have been modified. When the name parameter is null, the constructors now throw a NullPointerException. When name is an empty string, the constructors now throw an IllegalArgumentException. This change of behavior is inherited by subclasses of BasicPermission. The change also affects the behavior of java.lang.System.getProperty() and java.lang.System.setProperty() whose implementations construct an instance of PropertyPermission, a subclass of BasicPermission. Because of this change, a call to getProperty or setProperty with an empty property name (that is, getProperty("") or setProperty("", value)) will result in an IllegalArgumentException. When using JDK instead of SDK, such a call would return quietly with no exception.
- 10. The behavior of **java.net.URL** has changed for cases where a URL instance is constructed from a String. A final slash ('/') is not automatically added to a URL when the URL is constructed without one. For example, the following code:

```
URL url = new URL("http://www.xxx.yyy");
System.out.println(url.toString());
```

now results in the following output:

http://www.xxx.yyy

- **11**. The javac complier has a new implementation with the following implications:
  - · Inherited members of an enclosing class are now accessible.
  - A local variable or catch clause parameter can be hidden when it is declared within the scope of a like-named method parameter, local variable, or catch clause parameter.
  - It is now illegal for a package to contain a class or interface type and a subpackage with the same name. A package, class, or interface is presumed to exist if there is a corresponding directory, source file, or class file accessible on the classpath or the sourcepath, regardless of its content.
  - A qualified name in a constant expression must be of the form TypeName.identifier.
  - · Member classes of interfaces are inherited by implementing classes
- 12. java.io.ObjectInputStream has been optimized to buffer incoming data. This change should improve performance. This change causes ObjectInputStream to more frequently call the multi-byte read(byte[], int, int) method of the underlying stream. If underlying stream classes incorrectly implement this method, serialization failures may occur.
- **13.** A public input method engine SPI as been included so that a client side adapter can be developed and distributed as a separate product and installed into any implementation of the Java 2 platform. Environments that are currently set up to allow text entry using a server-based input method should updated to use a different solution, such as host input methods.

For the most current Java for OS/390 documentation, go to URL: http://www.ibm.com/s390/java/

#### Setting runtime properties

In V3.5 of the Application Server, runtime settings, such as the location of the JVM properties file, the level of logging that is to be performed, and the location of the working directory, were set in the was.conf file. In V4.0.1, the runtime settings established for the J2EE server configuration apply to the containers within that server. Therefore, properties, such as the **appserver.jvmpropertiesfile** and **appserver.loglevel** properties, do not exist in the webcontainer.conf file.

#### Setting Session properties

You can continue to use most of the session settings you had in effect in V3.x of the Application Server. The following session properties can be copied from your V3.x was.conf file and added to the V4.0.1 Web container configuration file, webcontainer.conf:

- session.enable
- session.urlrewriting.enable
- session.cookies.enable
- session.protocolswitchrewriting.enable
- session.cookie.name
- session.cookie.comment
- session.cookie.maxage
- session.cookie.path
- session.cookie.secure

- session.tablesize
- session.invalidationtime
- session.tableoverflowenable
- session.dbenable
- session.dbtablename
- session.domain

### **Accessing services**

In V3.5 of the Application Server, access to services such as JDBC and JNDI, was established through settings in the was.conf file. In V4.0.1, access to these tools is provided by the J2EE server. Therefore, properties, such as the **jdbcconnpool** properties, do not exist in the webcontainer.conf file, which contains the Web container's configuration settings. (See *WebSphere Application Server Version 4.0.1 for z/OS and OS/390: Assembling J2EE Applications* for more information about the webcontainer.conf file.)

**Note:** WebSphere for z/OS does not require a was.conf file unless you are using Web applications that are installed in the V3.5 runtime shipped with the V4.0.1 product instead of in the Web container. Even if you continue to use a was.conf file, the property settings within this file only affect the plug-in and the Web applications that are installed in the plug-in. They do not affect the Web container configuration settings or the Web applications that are installed in the Web container.

## **Appendix B. Notices**

This information was developed for products and services offered in the U.S.A. IBM may not offer the products, services, or features discussed in this document in other countries. Consult your local IBM representative for information on the products and services currently available in your area. Any reference to an IBM product, program, or service is not intended to state or imply that only that IBM product, program, or service may be used. Any functionally equivalent product, program, or service that does not infringe any IBM intellectual property right may be used instead. However, it is the user's responsibility to evaluate and verify the operation of any non-IBM product, program, or service.

IBM may have patents or pending patent applications covering subject matter described in this document. The furnishing of this document does not give you any license to these patents. You can send license inquiries, in writing, to:

IBM Director of Licensing IBM Corporation North Castle Drive Armonk, NY 10504-1785 USA

For license inquiries regarding double-byte (DBCS) information, contact the IBM Intellectual Property Department in your country or send inquiries, in writing, to:

IBM World Trade Asia Corporation Licensing 2-31 Roppongi 3-chome, Minato-ku Tokyo 106, Japan

The following paragraph does not apply to the United Kingdom or any other country where such provisions are inconsistent with local law: INTERNATIONAL BUSINESS MACHINES CORPORATION PROVIDES THIS PUBLICATION "AS IS" WITHOUT WARRANTY OF ANY KIND, EITHER EXPRESS OR IMPLIED, INCLUDING, BUT NOT LIMITED TO, THE IMPLIED WARRANTIES OF NON-INFRINGEMENT, MERCHANTABILITY OR FITNESS FOR A PARTICULAR PURPOSE. Some states do not allow disclaimer of express or implied warranties in certain transactions, therefore, this statement may not apply to you.

This information could include technical inaccuracies or typographical errors. Changes are periodically made to the information herein; these changes will be incorporated in new editions of the publication. IBM may make improvements and/or changes in the product(s) and/or the program(s) described in this publication at any time without notice.

Any references in this information to non-IBM Web sites are provided for convenience only and do not in any manner serve as an endorsement of those Web sites. The materials at those Web sites are not part of the materials for this IBM product and use of those Web sites is at your own risk.

IBM may use or distribute any of the information you supply in any way it believes appropriate without incurring any obligation to you.

Licensees of this program who wish to have information about it for the purpose of enabling: (i) the exchange of information between independently created programs and other programs (including this one) and (ii) the mutual use of the information which has been exchanged, should contact:

IBM Corporation Mail Station P300 2455 South Road Poughkeepsie, NY 12601-5400 USA

Such information may be available, subject to appropriate terms and conditions, including in some cases, payment of a fee.

The licensed program described in this information and all licensed material available for it are provided by IBM under terms of the IBM Customer Agreement, IBM International Program License Agreement, or any equivalent agreement between us.

Any performance data contained herein was determined in a controlled environment. Therefore, the results obtained in other operating environments may vary significantly. Some measurements may have been made on development-level systems and there is no guarantee that these measurements will be the same on generally available systems. Furthermore, some measurement may have been estimated through extrapolation. Actual results may vary. Users of this document should verify the applicable data for their specific environment.

Information concerning non-IBM products was obtained from the suppliers of those products, their published announcements or other publicly available sources. IBM has not tested those products and cannot confirm the accuracy of performance, compatibility or any other claims related to non-IBM products. Questions on the capabilities of non-IBM products should be addressed to the suppliers of those products.

All statements regarding IBM's future direction or intent are subject to change or withdrawal without notice, and represent goals and objectives only.

This information is for planning purposes only. The information herein is subject to change before the products described become available.

#### Examples in this book

The examples in this book are samples only, created by IBM Corporation. These examples are not part of any standard or IBM product and are provided to you solely for the purpose of assisting you in the development of your applications. The examples are provided "as is." IBM makes no warranties express or implied, including but not limited to the implied warranties of merchantability and fitness for a particular purpose, regarding the function or performance of these examples. IBM shall not be liable for any damages arising out of your use of the examples, even if they have been advised of the possibility of such damages.

These examples can be freely distributed, copied, altered, and incorporated into other software, provided that it bears the above disclaimer intact.

### **Programming Interface information**

This publication documents information that is NOT intended to be used as Programming Interfaces of WebSphere for z/OS.

#### Trademarks

The following terms are trademarks or registered trademarks of International Business Machines Corporation in the United States, other countries, or both:

CICS	RAMAC
DB2	RMF
IBM	SecureWay
IMS	S/390
IMS/ESA	VTAM
MVS	WebSphere
OS/390	z/OS
RACF	

Connect JDBC is a trademark of DataDirect, Technologies

The term CORBA used throughout this book refers to Common Object Request Broker Architecture standards promulgated by the Object Management Group, Inc..

Lotus, Notes, Domino, and Lotus Go Webserver, are trademarks of the Lotus Development Corporation in the United States, other countries, or both.

Java and all Java-based trademarks are trademarks of Sun Microsystems, Inc. in the United States, other countries, or both.

Microsoft, ActiveX, Visual Basic, Visual C++, Windows, Windows NT, and the Windows logo are trademarks or registered trademarks of Microsoft Corporation in the United States, other countries, or both.

Other company, product, or service names may be trademarks or service marks of others.

# Glossary

For more information on terms used in this book, refer to one of the following sources:

- Sun Microsystems Glossary of Java Technology-Related Terms, located on the Internet at: http://java.sun.com/docs/glossary.html
- *IBM Glossary of Computing Terms,* located on the Internet at:
  - http://www.ibm.com/ibm/terminology/
- The Sun Web site, located on the Internet at: http://www.sun.com/

# Index

## **Numerics**

390fy 95

# Α

Accessibility 75 accessing CICS 44 accessing DB2 for OS/390 through JDBC 50 accessing IMS 47 administration considerations 5 application assembly and deployment 35 Application Assembly tool 141 application development considerations 5 Application Server V3.02, migrating from 170 Application Server V3.5SE, migrating from 169 auditing considerations 5

# B

Batch compiling JSPs 76 buffer limits 77

# С

Classloader diagnostics 78, 115 classloader system property 78, 115 Client certificate support 81 Client container 82 coexistence with V3.5SE 169 coexistence, definition 3 Common Connector Framework 42 concurrency control management 85 connector CICSEXCI (beta) 151 WebSphere for z/OS-supported CICS Transaction Gateway ECI connector 151 IMS Connector for Java 151 IMS JDBC Connector 151 IMSAPPC (beta) 151 migration tasks 151 Container Managed Persistence (CMP) Connection and Prepared Statement Pooling 87 custom user registry interface 91 customization general considerations 5 Customization panels 88 CustomRegistry interface 91

## D

DB2 connections 112 developing a migration strategy 4 Distributed exceptions 99

# F

function 137

# G

general user considerations 6

# Η

HTTP session state database 37 HTTPS Transport Handler 105

#### Improving performance 112 interface considerations 6

#### J

J2EE services for Web applications 55 JAVA Mail/JAVA Beans Activation Framework 107 Java Message Service (JMS) 109 java:comp 163 JDBC, accessing 175 JDNI, accessing 175 JNDI 111 JRas support 53 JVM property for classloader mode 78, 115

# Μ

migrating from V3.02 170 migrating from V3.5SE 169 migration overview 3 roadmap 7 strategy 4 terminology 3 migration considerations 169 multiple nodes in a sysplex 117

# 0

operating system and database 28 operational considerations 6 overview, migration 3

### Ρ

Peer restart and recovery 119 performance improvements 112 planning for migration 4 process/execution model 32 processing considerations 5

# R

release overview 27, 159 reloading servlets 72 resource adaptor *See* connector 151 roadmap, migration 7 RunAs 56, 122 runtime properties 174

# S

security mechanism 39 servlet reloading 72 session affinity 65 session in-memory 65 SMF record type 80 124 SMF recording: Support of EJB container 125 SMF recording: Support of Web container 127 SMF records 127 SQLID for managed datasources 129 storing session data in-memory 65 strategy, migration 4 supported migration paths 7 system property for classloader mode 78, 115 system tools, accessing 175

# Т

TAI support 135
task considerations 5
tasks

migration considerations for
connectors 151

TDBM database for LDAP 131
TRACESPECIFIC environment
variable 133
trust association interceptor support 135

# V

visibility mode for class loaders 78, 115

### W

Warm start 139 Web container security collaborator 143 Web Security 145 Web services for V4.0.1 (SOAP) 147 Web: Application Assembly tool WebSphere Application and XDD support 141 WebSphere for z/OS V4.0.1 new function CICSEXCI (beta) 151 connectors CICS Transaction Gateway ECI connector 151 IMS Connector for Java 151 IMS JDBC Connector 151 IMSAPPC (beta) 151 WebSphere plug-ins for Web servers 149 WebSphere Studio Application Developer Integration Edition for z/OS Connectors 155 WebSphere updates Common Connector Framework 42 J2EE services for Web applications 55 JRas support 53 operating system and database 28 RunAs 56 WebSphere V4.0.1 dynamic fragment caching dynamic fragment caching 103 WebSphere V4.0.1 new function 390fy 95 Accessibility 75 Batch compiling JSPs 76 buffer limits 77 Classloader diagnostics 78, 115 client certificate support 81 Client container 82 concurrency control management 85 Container Managed Persistence (CMP) Connection and Prepared Statement Pooling 87 custom user registry 91 Customization panels 88 DB2 connections 112 Distributed exceptions 99 HTTP Transport Handler 105 HTTPS Transport Handler 105 JAVA Mail/JAVA Beans Activation Framework 107 Java Message Service (JMS) 109 JNDI 111 multiple nodes in a sysplex 117 Peer restart and recovery 119 RunAs 122 SMF record type 80 124 SMF recording: Support of EJB container 125 SMF recording: Support of Web container 127 SQLID for managed datasources 129 TDBM database for LDAP 131 TRACESPECIFIC environment variable 133 trust association interceptor support 135 Type 4 JDBC Connectors 137 Warm start 139 Web container security collaborator 143 Web security 145

WebSphere V4.0.1 new function (continued)
Web services for V4.0.1 (SOAP) 147
Web: Application Assembly tool
WebSphere Application and XDD
support 141
WebSphere plug-ins for Web
servers 149
WebSphere Studio Application
Developer Integration Edition for
z/OS Connectors 155

# IBW ®

Program Number: 5655-F31

Printed in the United States of America

GA22-7860-04

